

## UNIVERSITY OF COLORADO SYSTEM

Boulder • Colorado Springs • Denver and Health Sciences Center

Office of the Vice President for Academic Affairs and Research

# University of Colorado 2006 Diversity Report

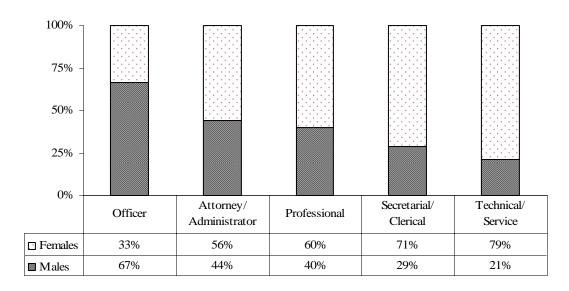
System Administration

Prepared by the University of Colorado System Office of Information & Analysis

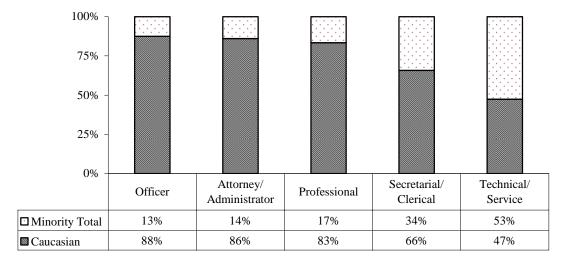
March 2006

# University of Colorado System Administration Fall 2005

#### Occupational Categories by Gender



## **Occupational Categories by Ethnicity**

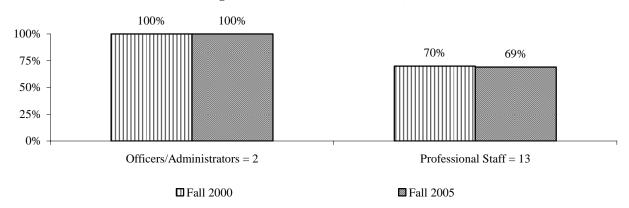


				Secretarial/	Service/
Ethnicity	Officer	Administrator	Professional	Clerical	Technical
African American	4.2%	0.0%	1.9%	14.3%	21.1%
Asian American	0.0%	0.0%	4.3%	0.0%	15.8%
Latino	8.3%	12.0%	9.0%	14.3%	15.8%
American Indian	0.0%	2.0%	1.4%	5.7%	0.0%

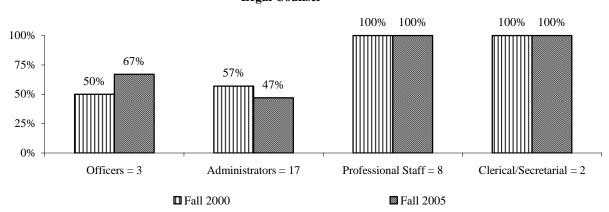
Source: CU System Office of Information & Analysis, March 2006

# University of Colorado System Administration Percent Females by Occupational Category

#### **Regents Office (incl. Internal Audit)**



#### **Legal Counsel**



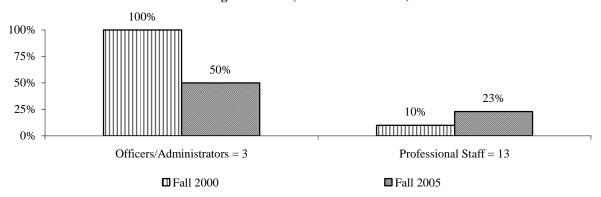
#### Offices of the President



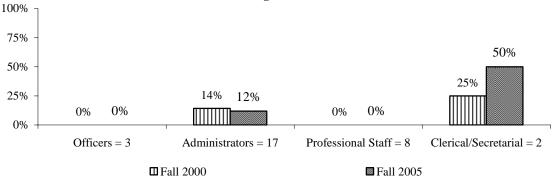
Source: CU System Office of Information & Analysis, March 2006

# **University of Colorado System Administration Percent Ethnic Minorities by Occupational Category**

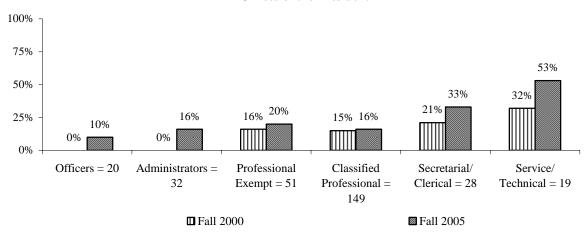
#### Regents Office (incl. Internal Audit)



# **Legal Counsel**



#### Offices of the President



Source: CU System Office of Information & Analysis, March 2006