

## UNIVERSITY OF COLORADO SYSTEM

Boulder • Colorado Springs • Denver • Health Sciences Center

Office of the Vice President for Academic Affairs and Research

# **University of Colorado 2004 Report on Diversity**

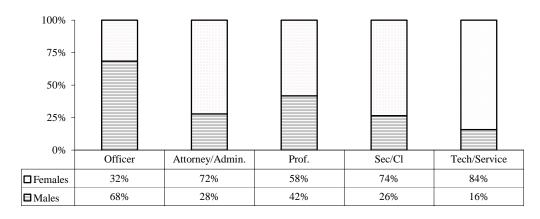
System Administration

Prepared by the University of Colorado System Office of Information & Analysis

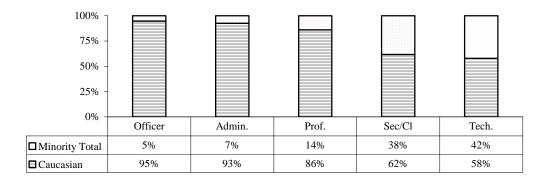
March 2004

# University of Colorado System 2003 – 2004

# **Occupational Categories by Gender**



## **Occupational Categories by Ethnicity**



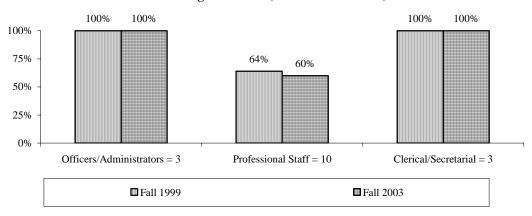
Minority Breakdown	Officer	Admin.	Prof.	Sec/Cl	Tech.
African American	0.0%	0.0%	1.5%	11.8%	15.8%
Asian American	0.0%	1.9%	2.0%	2.9%	26.3%
Latino	5.3%	5.6%	9.0%	14.7%	0.0%
Native American	0.0%	0.0%	1.5%	8.8%	0.0%

Source: PeopleSoft Warehouse, February 2004

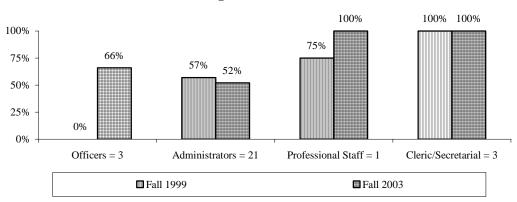
Prepared by: CU System Office of Information & Analysis, February 2004

# University of Colorado System Administration Percent Females by Occupational Category Five-Year Change

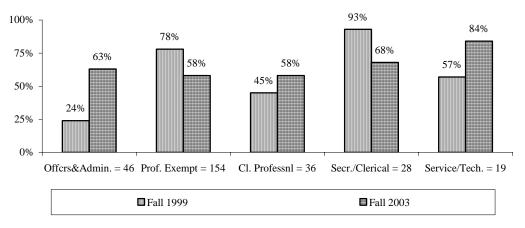
#### Regents Office (incl. Internal Audit)



#### **Legal Counsel**



#### Offices of the President

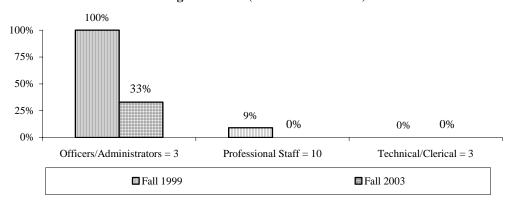


Source: CU Human Relations, February 2004

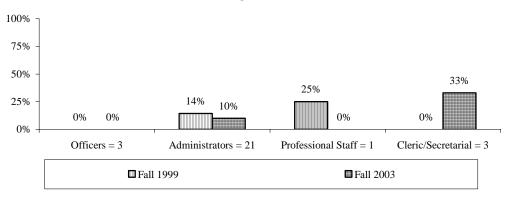
Prepared by: CU System Office of Information & Analysis, February 2004

# University of Colorado System Administration Percent Ethnic Minorities by Occupational Category Five-Year Change

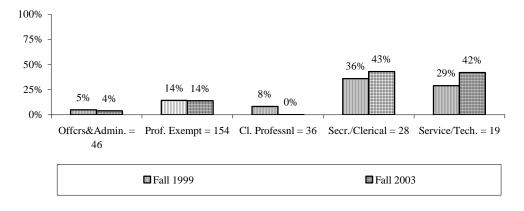
#### Regents Office (incl. Internal Audit)



#### **Legal Counsel**



#### Offices of the President



Source: CU Human Relations, February 2004

Prepared by: CU System Office of Information & Analysis, February 2004