LOCAL VICTIM ASSISTANCE AND LAW ENFORCEMENT (VALE)

FUND ACTIVITY



2006 ANNUAL REPORT

January 1, 2006 – December 31, 2006

Department of Public Safety Division of Criminal Justice Office for Victims Programs 700 Kipling Street, Suite 1000 Denver, CO 80215

Phone: 303-239-5719 Fax: 303-239-5743 http://dcj.state.co.us/ovp/

TABLE OF CONTENTS

		<u>PAGE</u>
Introduction		1 – 2
Map of Colorado	o's 22 Judicial Districts	3
Section I – State	ewide Totals	4 – 7
∻Table 1 &	Graph 1: Statewide Grant Award and Scholarship Totals by Category of Award	5
∻ Graph 2:	Statewide Grant Award and Scholarship Totals by Year, 1996 – 2006	6
∻ Graph 3:	Statewide Number of Grant Awards and Scholarships by Year, 1996 – 2006	7
Section II – Stat	ewide Totals by Judicial District	8 – 16
* Table 2:	Grant Awards and Scholarships by Judicial District and Funding Category	9
→ Table 3:	Allocation of Awards by Type of Fund: Victim Assistance or Law Enforcement	10
	Grant Applications and Scholarships by Judicial District	11
∻ Table 5:	Grants/Scholarships Awarded from the Local VALE Fund – Law Enforcement Portion	12
∻ Table 6:	Funds Allocated to District Attorney's Offices for Administrative Expenses	13
* Table 7:	Administrative Fund Expenditures by Judicial District	14 – 16
Section III - Fina	ancial Report on the VALE Fund by Judicial District	17 – 19
∻ Table 8:	Collections, Administrative Expenses, Allocations to State, Other Revenue, and Funds for Grant Program	18
∻Table 9:	Historical Look at VALE Collections	19
	ividual Projects, Services, Training and Conferences arded by Judicial District	20 – 119
∻1st J.D.:	Gilpin & Jefferson Counties	21 – 27
∻2nd J.D. :	Denver County	28 – 31
∻3rd J.D.:	Huerfano & Las Animas Counties	32 – 34
∻4th J.D.:	El Paso & Teller Counties	35 – 38
∻ 5th J.D.:	Clear Creek, Eagle, Lake & Summit Counties	39 – 41
∻6th J.D.:	Archuleta, La Plata & San Juan Counties	42 – 44
∻7th J.D.:	Delta, Gunnison, Hinsdale, Montrose, Ouray & San Miguel Counties	45 – 48

∻8th J.D.:	Jackson & Larimer Counties	49 – 52
∻ 9th J.D.:	Garfield, Pitkin & Rio Blanco Counties	53 – 56
∻10th J.D.:	Pueblo County	57 – 59
∻11th J.D.:	Chaffee, Custer, Fremont & Park Counties	60 – 63
∻12th J.D.:	Alamosa, Conejos, Costilla, Mineral, Rio Grande & Saguache Counties	64 – 66
∻13th J.D.:	Kit Carson, Logan, Morgan, Phillips, Sedgwick, Washington & Yuma Counties	67 – 69
∻ 14th J.D.:	Grand, Moffat & Routt Counties	70 – 72
∻15th J.D.:	Baca, Cheyenne, Kiowa & Prowers Counties	73 – 75
∻16th J.D.:	Bent, Crowley & Otero Counties	76 – 78
∻17th J.D.:	Adams & Broomfield Counties	79 – 83
∻18th J.D.:	Arapahoe, Douglas, Elbert & Lincoln Counties	84 – 91
∻19th J.D.:	Weld County	92 – 95
∻20th J.D.:	Boulder County	96 – 98
∻21st J.D.:	Mesa County	99 – 101
* 22nd J.D.:	Dolores & Montezuma Counties	102 – 104
 \$9th J.D.: Garfield, Pitkin & Rio Blanco Counties \$10th J.D.: Pueblo County \$11th J.D.: Chaffee, Custer, Fremont & Park Counties \$12th J.D.: Alamosa, Conejos, Costilla, Mineral, Rio Grande & Saguache Counties \$13th J.D.: Kit Carson, Logan, Morgan, Phillips, Sedgwick, Washington & Yuma Counties \$14th J.D.: Grand, Moffat & Routt Counties \$15th J.D.: Baca, Cheyenne, Kiowa & Prowers Counties \$16th J.D.: Bent, Crowley & Otero Counties \$17th J.D.: Adams & Broomfield Counties \$18th J.D.: Arapahoe, Douglas, Elbert & Lincoln Counties \$19th J.D.: Weld County \$20th J.D.: Boulder County \$21st J.D.: Mesa County \$22nd J.D.: Dolores & Montezuma Counties \$105 - 100 \$105	105 – 107	
	E Administrators	106
	trict Administrators	107

2006 ANNUAL LOCAL VALE REPORT (January 1 – December 31, 2006)

In 1984, the General Assembly approved legislation to establish the Assistance to Victims of and Witnesses to Crimes and Aid to Law Enforcement Act (VALE). As currently enacted, the Act mandates a surcharge on fines imposed for felonies, misdemeanors, juvenile offenses, class 1 and 2 traffic offenses, and certain traffic infractions. A flat fee, rather than a surcharge, is collected on cases where fines are not imposed. The funds collected are used for grants to agencies that provide services to crime victims within the local judicial district in which the monies are collected. The Act has been amended several times since its original passage in 1984.

In 2003, the Colorado Legislature passed Senate Bill 271 (SB 03-271), which increased the surcharge that may be imposed for individuals convicted of felony, misdemeanor, and traffic offenses. The surcharge for the following class of criminal convictions was increased as follows: felony convictions rose from \$125.00 to \$162.50, misdemeanor convictions rose from \$60.00 to \$78.00, class 1 misdemeanor traffic offenses rose from \$35.00 to \$45.50, and class 2 misdemeanor traffic offenses rose from \$25.00 to \$32.50. The portion of the surcharge attributable to the increase enacted in 2003 was deposited into the General Fund.

Section 24-4.2-108 of the VALE statute mandates that each of the local VALE boards shall submit to the Division of Criminal Justice an annual report detailing: the amount of funds granted to agencies; the number of agencies applying for funds; and the projects and services for which grants were awarded. This is the twentieth year that such a summary has been completed by the Division of Criminal Justice.

The graphs and summarizing data in this report provide an overview of the types of grants that were awarded by local VALE boards. The report also breaks down the percentage of funds supporting each victim service and law enforcement category. A detailed chart of each judicial district's awards is also included in the report.

LOCAL VALE BOARDS

The Act provides for a five-member board (appointed by the Chief Judge) in each judicial district. Each local board accepts applications and makes decisions regarding the use of VALE funds in that judicial district.

FUNDING SOURCE

Of the total fees collected by each local VALE program, a maximum of 10% may be used in each district for costs related to the administration of the Act and for preparation of victim impact statements. After allocation of administrative expenses, 13% of remaining collections are deposited with the State Treasurer for state administrative expenses and for the State VALE competitive grant application process.

GRANT AWARDS

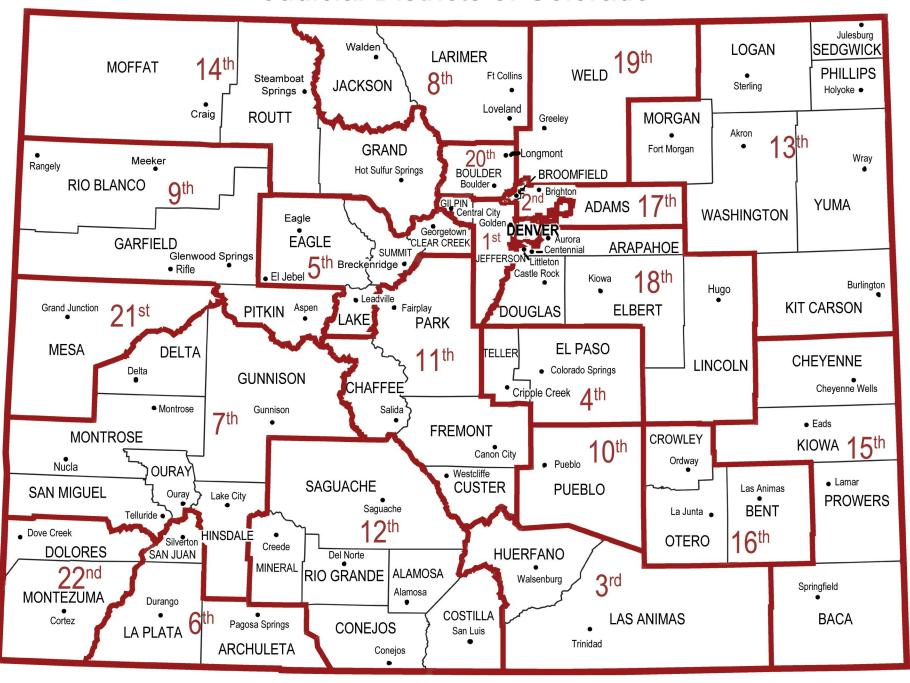
During 2006, 347 grants and 505 scholarships were approved by local Victim Assistance and Law Enforcement boards. These grant awards and training scholarships totaled \$9,333,377.

Since 1986, 12,100 grants and scholarships totaling \$122,934,809 have been approved for funding by local VALE boards.

PRIORITY FUNDING AREAS

There are two areas of equal priority for VALE funding. One priority established funding for programs that implement the Victim Rights Act (CRS 24-4.1-302.5; 24-4.1-303; and 24-4.1-304). The other priority is funding for victim and witness services which are listed in the CRS 24-4.2-105(4). These include, but are not limited to, crisis intervention services, referrals of victims to appropriate community services and victim compensation programs, translator services, and counseling.

Judicial Districts of Colorado



SECTION I

Statewide Totals

Table 1 & Graph 1: Statewide Grant Award and Scholarship Totals by

Category of Award

Graph 2: Statewide Grant Award and Scholarship Totals by

Year, 1996 – 2006

Graph 3: Statewide Number of Grant Awards and

Scholarships by Year, 1996 – 2006

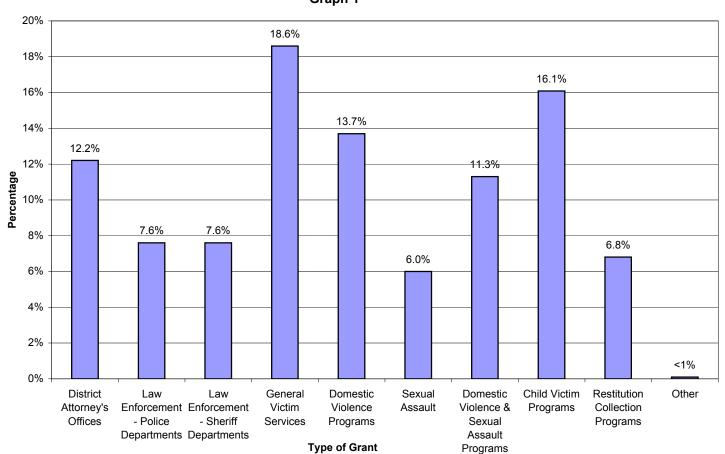
Table 1 and Graph 1 provide current year totals for grant awards and expenditures, followed by Graph 2 and Graph 3, which illustrate historical information for the period 1996 – 2006.



2006 Local VALE Grant Awards and Scholarships Statewide Total by Category of Award Table 1

PERCENTAGE OF TOTAL	CATEGORY OF AWARD	ТО	ΓAL AWARDS
12.2%	District Attorney's Offices	\$	1,136,031
7.6%	Law Enforcement - Police Departments	\$	714,835
7.6%	Law Enforcement - Sheriff Departments	\$	705,919
18.6%	General Victim Services	\$	1,736,798
13.7%	Domestic Violence Programs	\$	1,280,150
6.0%	Sexual Assault	\$	560,066
11.3%	Domestic Violence & Sexual Assault Programs	\$	1,051,588
16.1%	Child Victim Programs	\$	1,500,996
6.8%	Restitution Collection Programs	\$	630,924
0.1%	Other	\$	16,070
100%		\$	9,333,377

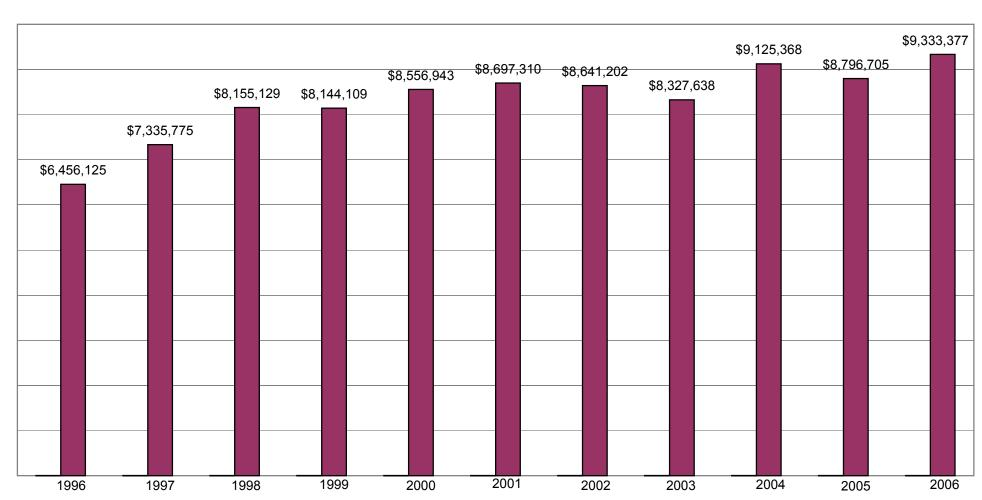
2006 Local VALE Grant Awards and Scholarships Percent of Grand Total Graph 1



2006 Local VALE GRANT AWARDS AND SCHOLARSHIPS

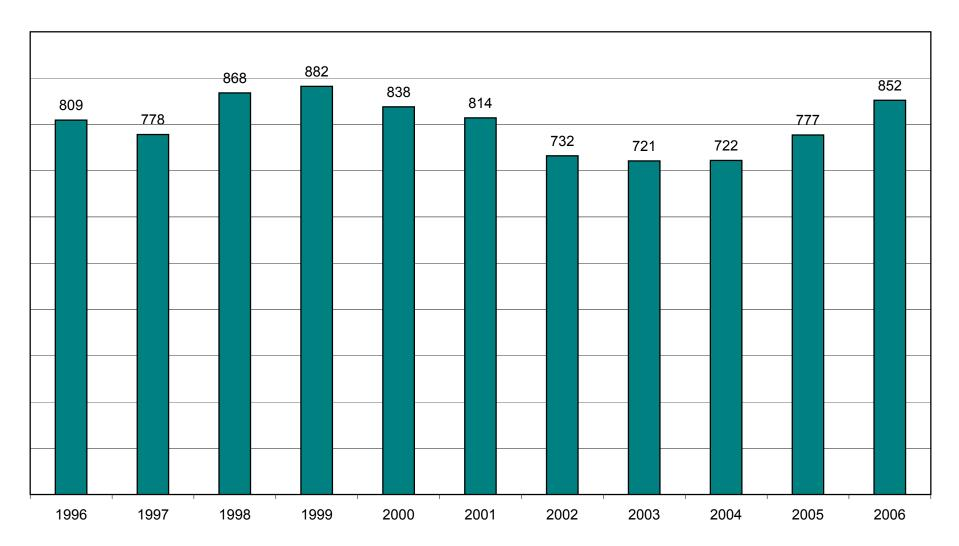
Statewide Total Awards by Year Graph 2

This graph provides an overview of Local VALE grant award activity since 1996.



2006 Local VALE NUMBER OF GRANT AND SCHOLARSHIP AWARDS BY YEAR Graph 3

The following graph provides an overview of Local VALE activity since 1995.



SECTION II

Statewide Totals by Judicial District

The following tables provide statewide information on both administrative and grant program funds, broken down by Judicial District.

- Table 2: Grant Awards and Scholarships by Judicial District and Funding Category
- Table 3: Allocation of Awards by Type of Fund: Victim Assistance or Law Enforcement
- Table 4: Grant Applications and Scholarships by Judicial District
- Table 5: Grants/Scholarships Awarded from the Local VALE Fund Law Enforcement Portion
- Table 6: Administrative Funds by Judicial District
- Table 7: Administrative Fund Expenditures by Judicial District



Grant Awards and Scholarships* by Judicial District and Funding Category January 1 - December 31, 2006 Table 2

Judicial	D.A.'s		Vio	aw Enforce ctim Servic Equip	ces, 7 omen	Training it	General Domestic Victim Violence		Domestic Violence & Sexual Sexual Assault		Child Victim		Restitution Collection		0.11	Total Project		
District	Office			Police		Sheriff		Services	Programs		Assault	rograms		rograms		Programs	Other	Award
1st	\$	-	\$	74,559	\$	130,325	\$	182,521	\$ 134,864	\$	58,607	\$ 63,931	\$	277,997	\$	31,275	\$ 12,020	\$ 966,099
2nd	,		\$	-	\$	-	\$	533,961	\$ 57,630	\$	86,260	\$ 46,000		106,520	\$	-	\$ -	\$ 833,230
3rd			\$	-	\$	-	\$	-	\$ -	\$	-	\$ 80,885	· ·	-	\$	-	\$ -	\$ 84,245
4th	\$ 95,	944	\$	141,551	\$	79,344	\$	253,810	\$ 40,000	\$	-	\$ 166,976	\$	190,435	\$	221,249	\$ -	\$ 1,189,309
5th	\$ 65,		\$	-	\$	19,373	\$	-	\$ -	\$	8,000	\$ 168,470	\$	13,000	\$	-	\$ -	\$ 273,978
6th	\$ 12,	000	\$	-	\$	-	\$	26,120	\$ 24,970	\$	13,900	\$ 20,200	\$	13,750	\$	-	\$ -	\$ 110,940
7th	\$ 41,	400	\$	15,500	\$	12,995	\$	17,000	\$ 15,000	\$	-	\$ 52,888	\$	34,990	\$	-	\$ -	\$ 189,773
8th	\$ 82,	000	\$	24,233	\$	20,000	\$	33,000	\$ 81,267	\$	34,233	\$ -	\$	331,233	\$	65,027	\$ -	\$ 670,993
9th	\$ 100,	500	\$	9,127	\$	19,359	\$	11,710	\$ 26,167	\$	27,167	\$ 55,479	\$	6,000	\$	12,802	\$ -	\$ 268,311
10th	\$ 54,	475	\$	-	\$	21,373	\$	49,159	\$ 93,842	\$	30,845	\$ -	\$	40,000	\$	-	\$ -	\$ 289,694
11th	\$ 59,	950	\$	16,646	\$	54,867	\$	31,368	\$ 16,820	\$	-	\$ 35,969	\$	-	\$	-	\$ -	\$ 215,620
12th	\$ 44,	000	\$	-	\$	12,000	\$	19,250	\$ -	\$	5,250	\$ 7,500	\$	-	\$	26,000	\$ -	\$ 114,000
13th	\$ 70,	667	\$	23,133	\$	57,847	\$	10,073	\$ 13,500	\$	13,580	\$ 23,610	\$	5,000	\$		\$ -	\$ 217,410
14th	\$ 84,	147	\$	7,439	\$	-	\$	8,000	\$ 16,500	\$	-	\$ 141,200	\$	15,940	\$		\$ -	\$ 273,226
15th	\$ 13,	000	\$	10,520	\$	1,660	\$	-	\$ -	\$	-	\$ 83,699	\$	-	\$	-	\$ -	\$ 108,879
16th	\$ 45,	426	\$	-	\$	-	\$	15,638	\$ 34,000	\$	_	\$ -	\$	-	\$	1	\$ _	\$ 95,064
17th	\$ 41,	834	\$	117,905	\$	43,977	\$	170,464	\$ 197,432	\$	92,179	\$ 13,442	\$	48,815	\$	97,866	\$ 4,050	\$ 827,964
18th	\$ 106,	423	\$	186,469	\$	124,690	\$	307,561	\$ 277,505	\$	105,851	\$ -	\$	147,682	\$	80,620	\$ _	\$ 1,336,801
19th	\$ 86,	605	\$	34,058	\$	67,666	\$	14,481	\$ 83,968	\$	24,391	\$ -	\$	50,917	\$	33,910	\$ _	\$ 395,996
20th	\$ 95,	114	\$	25,886	\$	38,443	\$	-	\$ 120,268	\$	59,803	\$ -	\$	57,484	\$	-	\$ -	\$ 396,998
21st	\$ 9,	192	\$		\$	-	\$	52,182	\$ 43,917	\$	-	\$ 66,339	\$	151,233	\$	62,175	\$ -	\$ 390,847
22nd	\$ 22,	000	\$	22,000	\$	2,000	\$	500	\$ 2,500	\$	_	\$ 25,000	_	10,000	<u> </u>	-	\$ _	\$ 84,000
TOTAL AWARDED	\$ 1,136,0	31	\$	714,835	\$	705,919	\$	1,736,798	\$	\$	560,066	\$ 1,051,588	\$	1,500,996	\$	630,924	\$ 16,070	\$ 9,333,377

^{*}Awards have been rounded to the nearest dollar, and represent the amount <u>awarded.</u> Actual expenditures may be slightly lower.

ALLOCATION OF AWARDS BY TYPE OF FUND

Table 3

Judicial District	Victim Assistance ¹	Law Enforcement ¹	Total Amount Awarded ²
1	\$ 966,099	\$ -	\$ 966,099
2	\$ 833,230	\$ -	\$ 833,230
3	\$ 84,245	\$ -	\$ 84,245
4	\$ 1,189,309	\$ -	\$ 1,189,309
5	\$ 273,978	\$ -	\$ 273,978
6 ³	\$ 110,940	\$ -	\$ 110,940
7	\$ 186,778	\$ 2,995	\$ 189,773
8	\$ 670,993	\$ -	\$ 670,993
9	\$ 261,184	\$ 7,127	\$ 268,311
10 ⁴	\$ 289,694	\$ -	\$ 289,694
11 ⁵	\$ 214,325	\$ 1,295	\$ 215,620
12	\$ 114,000	\$ -	\$ 114,000
13	\$ 214,230	\$ 3,180	\$ 217,410
14	\$ 273,226	\$ -	\$ 273,226
15 ⁶	\$ 108,879	\$ -	\$ 108,879
16	\$ 95,064	\$ -	\$ 95,064
17	\$ 827,964	\$ -	\$ 827,964
18	\$ 1,336,801	\$ -	\$ 1,336,801
19	\$ 392,076	\$ 3,920	\$ 395,996
20 ⁷	\$ 396,998	\$ -	\$ 396,998
21	\$ 385,963	\$ 4,884	\$ 390,847
22 ⁸	\$ 84,000	\$ -	\$ 84,000
TOTAL:	\$ 9,309,976	\$ 23,401	\$ 9,333,377

¹ Each VALE board decides whether a specific grant should be taken from the "Victim Assistance" or "Law Enforcement" portion of the fund. Some boards designate any grant monies that relate to services for victims of crime be drawn from the Victim Assistance portion of the fund. Victim Assistance includes grants to law enforcement agencies for victim service related activities.

- 2 The amount of money awarded was not necessarily disbursed during this time period.
- 3 An additional \$2,993 in training scholarships was provided from the District Attorney's Office administrative fund.
- 4 An additional \$4,730 in training scholarships was provided from the District Attorney's Office administrative fund.
- 5 An additional \$2,791 in training scholarships was provided from the District Attorney's Office administrative fund.
- 6 An additional \$14,392 in training scholarships was provided from the District Attorney's Office administrative fund.
- 7 An additional \$7,430 in training scholarships was provided from the District Attorney's Office administrative fund.
- 8 An additional \$2,045 in training scholarships was provided from the District Attorney's Office administrative fund.

GRANT APPLICATIONS AND SCHOLARSHIPS BY JUDICIAL DISTRICT

Table 4

				Gr	ants	
Judicial District	Number of VALE Applications Submitted	Number of VALE Grants Approved	Number of Separate Scholarships Awarded ¹	Denied	Appealed	Number of Grant Cycles ²
1	30	30	73	0	0	(1) July 05 - June 06
					-	(2) July 06 - June 07
2	22	22	33	0	0	(1) Jan 06 - Dec 06
3	2	2	0	1	1	(1) Jan 06 - Dec 06
4	31	28	34	4	1	(1) Jan 06 - Dec 06
5	9	9	21	0	0	(1) Jan 06 - Dec 06
6	12	12	9 4	0	0	(1) Jan 06 - Dec 06
7	23	19	3	4	0	(1) Jan 06 - Dec 06 (2) July 06 - Dec 06
8	23	21	3	2	0	(1) Jan 05 - Dec 06
9	19	17	14	2	2	(1) July 05 - Dec 06
10	11	11	29 ⁵	0	0	(1) Jan 06 - Dec 06
11	16	16	43 ⁶	0	0	(1) Jan 06 - Dec 06
12	9	9	0	0	0	(1) Jan 06 - Dec 06
13	14	14	0	0	0	(1) July 05 - Dec 06
14	11	10 ³	7	0	0	(1) Jan 06 - Dec 06
15	3	3	18 ⁷	0	0	(1) Jan 06 - Dec 06
16	3	3	0	0	0	(1) July 05 - June 06 (2) July 06 - Dec 07
17	29	26	22	3	0	(1) Jan 06 - Dec 06
18	42	42	100	0	0	(1) July 05 - June 06 (2) July 06 - June 07
19	22	20	18	2	0	(1) Jan 05 - June 06 (2) July 06 - June 07
20	10	10	51 ⁸	0	0	(1) July 05 - Dec 06
21	14	13	23	1	0	(1) July 05 - June 06 (2) July 06 - June 07
22	11	10	4 ⁹	1	0	(1) Jan 06 - Dec 06
TOTAL:	366	347	505	20	4	

- 1 Conference expenses may also have been provided as part of the grant award.
- 2 There were some instances when shorter grant cycles were combined, therefore counted as one application & grant.
- Although 11 grants were initially approved, one agency closed before receiving the funds.
- 4 All scholarships, totalling \$2,993 were provided from the District Attorney's Administrative Fund.
- 5 7 of the 29 scholarships, totalling \$4,730 were provided from the District Attorney's Administrative Fund.
- 6 4 of the 43 scholarships, totalling \$2,791 were provided from the District Attorney's Administrative Fund.
- 7 A portion of all scholarships totalling \$14,392 were provided from the District Attorney's Administative Fund
- 8 14 of the 51 scholarships, totalling \$7,430 were provided from the District Attorney's Administrative Fund
- 9 All scholarships, totalling \$2,045 were provided from the District Attorney's Administrative Fund.

2006 GRANTS/SCHOLARSHIPS AWARDED FROM THE LOCAL VALE FUND Law Enforcement Portion

Table 5

This report provides additional detail on the types of expenditures that Judicial Districts are allocating from the law enforcement

Judicial	- · · · · · · · · · · · · · · · · · · ·			
District	Agency	Grants/Scholarships	Amount	Total
1	no law enfor	cement grants/scholarships reported	\$ -	\$ -
2	no law enfor	cement grants/scholarships reported	\$ -	\$ -
3	no law enfor	cement grants/scholarships reported	\$ -	\$ -
4	no law enfor	cement grants/scholarships reported	\$ -	\$ -
5	no law enfor	cement grants/scholarships reported	\$ -	\$ -
6	no law enfor	cement grants/scholarships reported	\$ -	\$ -
7	Hindsdale County Sheriff's Office	Digital Cameras & recorder	\$ 2,000	
	Montrose County Sheriff's Office	Digital Cameras	\$ 995	\$ 2,995
8	no law enfor	cement grants/scholarships reported	\$ -	\$ -
9	Glenwood Springs Police Dept.	School Violence Prevention Training	\$ 3,990	
	New Castle Police Department	Investigative Equipment Upgrade	\$ 944	
	Snowmass Village Police Dept.	Victim Rights Brochures	\$ 2,193	\$ 7,127
10	no law enfor	cement grants/scholarships reported	\$ -	\$ -
11	Freemont County Sheriff's Office	Investigators Helping Victims	\$ 1,295	\$ 1,295
12	no law enfor	cement grants/scholarships reported	\$ -	\$ -
13	Sterling Police Department	Digital Cameras	\$ 1,333	
	Wray Police Department	Investigative Training	\$ 1,847	\$ 3,180
14	no law enfor	cement grants/scholarships reported	\$ -	\$ -
15	no law enfor	cement grants/scholarships reported	\$ -	\$ -
16	no law enfor	cement grants/scholarships reported	\$ -	\$ -
17	no law enfor	cement grants/scholarships reported	\$ -	\$ -
18	no law enfor	cement grants/scholarships reported	\$ -	\$ -
19	Kersey Police Department	Victim/Witness Interview Room	\$ 3,920	\$ 3,920
20	no law enfor	cement grants/scholarships reported	\$ -	\$ -
21	District Attorney	Child Maltreatment Training	\$ 550	
	Fruita Police Department	Child Maltreatment Training	\$ 467	
	Grand Junction Police Dept.	Sex Crimes Conference	\$ 1,015	
	Grand Junction Police Dept.	Child Maltreatment Training	\$ 684	
	Grand Junction Police Dept.	Internet Safety Training	\$ 374	
	Grand Junction Police Dept.	Rape Invesigation Training	\$ 522	
	Grand Junction Police Dept.	Robbery Conference	\$ 712	
	Palisade Polce Department	Child Maltreatment Training	\$ 560	\$ 4,884
22	no law enfor	cement grants/scholarships reported		\$ -
		GRAND TO	TAL:	\$ 23,401

FUNDS ALLOCATED TO DISTRICT ATTORNEY'S OFFICES FOR ADMINISTRATIVE EXPENSES

Table 6

By statute, District Attorneys may expend up to 10% of collections to the fund to administer the VALE program, and provide victim assistance services and Victim Impact Statements.

	Admir	nistrative Funds	S	Amount of dministrative Funds pent by the District attorney's Office for
Judicial	Dist	ributed to the		Expenses under
District	District	Attorney's Office		the VALE Statute
1	\$	189,571	\$	137,099
2	\$	124,507	\$	124,507
3 ¹	\$	10,276	\$	7,313
4	\$	147,702	\$	147,702
5	\$	31,770	\$	31,770
6 ²	\$	23,785	\$	23,785
7	\$	20,322	\$	19,932
8	\$	104,833	\$	104,833
9	\$	38,101	\$	38,101
10 ³	\$	40,386	\$	39,364
11 4	\$	22,100	\$	22,685
12	\$	13,000	\$	13,000
13	\$	30,900	\$	38,995
14	\$	26,961	\$	17,141
15 ⁵	\$	16,956	\$	17,522
16	\$	10,657	\$	10,657
17	\$	100,522	\$	100,522
18	\$	179,707	\$	184,149
19	\$	52,941	\$	54,870
20 ⁶	\$	62,508	\$	50,128
21	\$	60,108	\$	60,108
22 ⁷	\$	14,345	\$	13,722
TOTAL:	\$	1,321,958	\$	1,257,905

¹ Total Funds distrubuted includes an \$861 deposit/reinbursement for unspent 2005 COVA Conference Funds

² All scholarships totalling \$2,993 was paid from the District Attorney's Administrative Fund.

³ All scholarships totalling \$4,730 was paid from the District Attorney's Administrative Fund.

⁴ An additional \$2,791 in scholarships was paid from the District Attorney's Administrative Fund.

⁵ A portion of all scholarships totalling \$14,392 was paid from the District Attorney's Administrative Fund.

⁶ An additional \$7,430 in scholarships was paid from the District Attorney's Administrative Fund.

⁷ All scholarships totalling \$2,045 was paid from the District Attorney's Administrative Fund.

2006 VALE ADMINISTRATIVE FUND EXPENDITURES BY JUDICIAL DISTRICT

 Table 7

 This supplemental information provides a detailed list of the ways in which VALE administrative funds were expended in 2006.

Judicial					
District	Expenditure Item		Amount		Total
1	Victim/Witness Personnel	\$	58,154		
	Victim/Witness Staff Training	\$	9,154		
	VALE Board Expenses	\$	4,408		
	Victim/Witness Special Events	\$	1,102		
	Victim/Witness Printing	\$	4,437		
	Grant Evaluator Expenses	\$	11,029		
	Interpretation Expenses	\$	12,166		
	Victim/Witness Equipment & Maintenance	\$	33,037		
	Miscellaneous, Dues, VW Center	\$	3,612	\$	137,099
2	Salaries and Benefits for Two Victim Advocates	\$	124,507	\$	124,507
3	VALE Administrator's Salary	\$	4,200	<u> </u>	1=1,001
	Office Supplies/Phone/Copying	\$	600		
	Mileage	\$	407		
	VALE Meeting Meals	\$	434		
	Conferences / Training	\$	1,360		
	Postage & Advertising	\$	312	\$	7,313
4	25% Coordinator Salary	\$	14,569	Ψ	7,010
4	Salaries for 4.5 FTE (VIS and Restitution)	\$	119,147		
	COVA & VALE Conference for board members	\$	3,649		
		\$			
	Supplies Audit	\$	1,602 735		
	Postage - Victim Impact Statements	\$	7,526		
	Deaf Interpreter for DOVE	\$	45		
	Board Expenses	\$	429	\$	147,702
5	·			Ψ	147,702
5	Project Director Salary Victim Advocate - Lake County	\$	6,354 6,354		
	Victim Advocate - Eagle County	\$	6,354		
	Victim Advocate - Eagle County Victim Advocate - Summit County	\$	6,354		
	Victim Advocate - Clear Creek County	\$	6,354	\$	31,770
				Ψ	31,770
6	Victim Witness Salaries	\$	17,618		
	Dues/Subscriptions	\$	325		
	Advertising	\$	163		
	Board Meals	\$	236		
	Conference/Training	\$	4,254		
	Mileage	\$	514		
	Copying Microllandous	\$	267	¢.	23,786
	Miscellaneous *Some COVA scholarships were paid from administrative funds in this district.	φ	409	φ	23,700
		T &	10.000		
7	Secretarial Victim Assistance Expenses	\$	10,289		
	Meals	\$	278		
	Advertising	\$	818		
	Conferences	\$	110		
	Mileage	\$	222		
	Copying/postage	\$	2,364		
	Administrative Costs (phone, fax, etc)	\$	5,202	¢	10.022
	Misc. (pagers, equipment, dues)		649	\$	19,932
8	Salary Expenses	\$	82,395		
	Postage	\$	12,693		
	Phone	\$	5,556		
	Board Meals	\$	250		
	Printing	\$	1,260	•	404.000
	Equipment & Supplies	\$	2,679	\$	104,833

2006 VALE ADMINISTRATIVE FUND EXPENDITURES BY JUDICIAL DISTRICT

Table 7

Judicial	Table /	1	
	Evn anditure Itam	Amount	Total
District 9	Expenditure Item Board Meals	Amount 807	Total
9	Board Mileage	\$ 1,510	
		\$ 1,510	
	Postage	'	
	Dues Board Training/Conferences	\$ 150 \$ 5,678	
		\$ 5,676	
	Supplies & Printing Advertising	\$ 201	
			¢ 20.404
	Staff Salary		\$ 38,101
10	Board Expenses	\$ 424	
	Community Development & Education	\$ 718	
	Equipment	\$ 3,319	
	Rent/Phone/Occupancy	\$ 5,400	
	Copying/Supplies/Postage	\$ 1,000	
	Conferences	\$ 5,003	
	Salaries/Benefits	\$ 20,750	
	Victim Impact Statements	\$ 2,750	\$ 39,364
	*Some COVA scholarships were paid from administrative funds in this district.		
11	Personnel/Administer VALE Program	\$ 1,705	
	Personnel/Victim Witness Services	\$ 12,129	
	VALE Board Expenses	\$ 2,000	
	Equipment	\$ 815	
	Brochures - Victim Witness Services	\$ 320	
	Postage - Victim Witness Services and VALE	\$ 700	
	Telephone - Victim Witness Services and VALE	\$ 475	
	Paper, Copies, Letterhead, Envelopes	\$ 1,000	
	Training Victim Witness Services Staff	\$ 1,291	
	Audit - Victim Witness Services	\$ 500	
	Bookkeeping - Victim Witness Services	\$ 1,750	\$ 22,685
	*Some COVA scholarships were paid from administrative funds in this district.	1,7.00	<u> </u>
12	Coordinator's Salary and Benefits	\$ 8,615	
12	Preparation of Victim Impact Statements	\$ 4,385	\$ 13,000
40	<u> </u>		ιψ 13,000 1
13	Equipment Rent/Repairs/Maintenance	\$ 2,395	
	Office Supplies	\$ 2,328	
	Telephone	\$ 2,755	
	Printing/Postage	\$ 877	
	Education/Seminars	\$ 1,284	
	Accounting & Auditing	\$ 3,996	
	Office and Rent/Utilities/Cleaning	\$ 4,186	
	Professional Fees	\$ 2,850	
	Meals and Lodging	\$ 1,919	
	Travel	\$ 2,703	
	Advertising	\$ 19	
	Insurance & Bonds	\$ 726	
	Miscellaneous Expense	\$ 518	
	Salary, FICA, Unemployment, Medicare, Retirement expenses	\$ 12,439	\$ 38,995

2006 VALE ADMINISTRATIVE FUND EXPENDITURES BY JUDICIAL DISTRICT

Table 7

	Table 7				
Judicial	Francis diame		A		Total
District 14	Expenditure Item	œ	Amount 975		Total
14	Personnel Office Supplies	\$ \$	2,320		
	Office Equipment/Maintenance/Repair	\$	1,300		
	Printing and Postage	\$	3,569	1	
	Phone	\$	1,667	1	
	Computer	\$	570	1	
	Travel	\$	2,555		
	Tranining	\$	926		
	Board meals	\$	521		
	Insurance	\$	1,352	1	
	Professional dues & publications	\$	738		
	Audit	\$	648	\$	17,141
15	Board Member COVA Expenses	\$	3,130		
.0	COVA Scholarships (18)	\$	14,392	\$	17,522
	*Some COVA scholarships were paid from administrative funds in this district.	ĮΨ	1 1,002	Ť	11,022
16	Salary & Benefits	\$	5,684	j	
10	Training/Conferences	\$	2,802	1	
	Awards	\$	2,602 155		
	Mileage	\$	344		
	Office Supplies	\$	957		
	Rent	\$	666		
	Printing	\$	49	\$	10,657
47	-			lΨ	10,007
17	Victim & Witness Unit Personnel	\$	77,647		
	Office Equipment and Maintenance	\$	413		
	Postage/Printing	\$ \$	10,252		
	Mileage Reimbursement Travel & Lodging	\$	520 6,763		
	Victim Rights Week Reception	\$	4,245	1	
	Document Conversion Services	\$	4,245 85	1	
	Board Expenses	\$	597	\$	100,522
40				<u>Ψ</u>	100,322
18	Personnel - VALE Board Administration	\$	175,633		
	Supplies & Operating Travel	\$ \$	195		
	Dues & Conferences	\$	883 592		
	Professional Services	\$	6,845	\$	184,148
- 10				Ι Ψ	104,140
19	Victim/Witness Salaries	\$	49,707	ļ	
	Supplies	\$	1,942		
	Board Expenses and Meals	\$	742		
	Phone Services	\$	140		
	Printing Paged Conferences	\$	400	Φ.	E4.070
	Board Conferences	\$	1,939	Þ	54,870
20	Salary	\$	40,489		
	Conference Expenses and Scholarships	\$	7,430		
	Postage/Printing	\$	566		
	Advertising	\$	105		
	Board Meeting Expenses	\$	169	Φ.	F0 100
	Professional Services	\$	1,369	\$	50,128
	*Some COVA scholarships were paid from administrative funds in this district.	1 -			
21	Personnel Expenses	\$	47,080		
	Victim Impact Statements	\$	10,854		
	VALE & COVA Conference Expenses	\$	1,991		20.12=
	Board Meeting Expenses and Mileage	\$	183	\$	60,108
22	Victim Impact Statements	\$	6,204		
	Salary to Administer VALE Program	\$	4,519		
	Board Meeting Meals	\$	322		
	VALE & COVA Conference Expenses	\$	2,045		
	Advertising & Dues	\$	632	\$	13,722
	*Some COVA scholarships were paid from administrative funds in this district.				
		GE	RAND TOTAL:	\$	1,257,905
		J'	UNID IOIAL.	Ψ	1,201,000

SECTION III

Financial Report on the VALE Fund by Judicial District

Table 8: Collections, Administrative Expenses, Allocations to State, Other Revenue, and Funds for Grant Program

The Judicial District financial report that follows is a snapshot of a single year of revenue to the VALE fund, with the statutory allocations for administrative funds and the state treasury included. The State Court Administrator's Office supplies revenue information.

The financial report has additional limitations that should be acknowledged in the review of the information. The report does not fully describe the status of the VALE fund in each district; it does not record fund balances, actual expenditures of administrative funds, or any refunds to the fund (e.g. a grant award that is not fully expended).

Despite these limitations, the financial report offers a statewide look at collections to the VALE fund during the period of a single year that may be useful to VALE Boards- and Administrators.

Table 9: Historical Look at VALE Collections

Due to the increasing demand on VALE funds, we have included a table that reflects the amount of VALE dollars collected in each Judicial District since 1999. This table clearly illustrates that collections have increased over the last three years.

Collections, Administrative Expenses, Allocations to State, Other Revenue, and Funds for Grant Program

January 1 - December 31, 2006 Projections Table 8

	COURT FINES & SURCHARGES [1]	DEPT. OF REVENUE [2]	WILDLIFE [3]	MODEL TRAFFIC CODE [4]	CC ESCAPEE(S) [5]	INTEREST	TOTAL REVENUE [7]	AMOUNT TO DA ADMIN FUND [8]	AMOUNT TO STATE TREASURER [9]	REVENUE AFTER DEDUCTIONS [10]	UNCLAIMED RESTITUTION [11]	DONATIONS [12]	AMOUNT TO GRANT FUND [13]
FORMULA:							[1]+[2]+[3] + [4]+[5]+[6]	[7] x 10%	[7] x 11.7%	[7]-([8]+[9])			[10]+[11]+[12]
1st	\$ 1,505,527.70	\$ 31.531.50	\$ 2.767.00	\$ 371,505.60	\$ -	\$ 24.834.27	\$ 1,936,166.07			\$ 1,516,018.03	\$ 2,436.51	\$ -	\$ 1,518,454.54
2nd	\$ 1,215,410.25				\$ 5,483.12	\$ 197.32	\$ 1,229,227.89		\$ 143,819.66		\$ 102,571.16	\$ -	\$ 1,065,056.60
3rd	\$ 85,114.33	\$ 3,418.00	\$ 5,065.00	\$ -	\$ -	\$ 163.06	\$ 93,760.39	\$ 9,376.04	\$ 10,969.97	\$ 73,414.39	\$ 221.85	\$ -	\$ 73,636.24
4th	\$ 1,308,782.69	\$ 96,467.37	\$ 2,500.00	\$ -	\$ -	\$ 18,604.35	\$ 1,426,354.41	\$ 142,635.44	\$ 166,883.47	\$ 1,116,835.50	\$ -	\$ -	\$ 1,116,835.50
5th	\$ 236,372.36	\$ 92,294.80	\$ 8,381.20	\$ 1,550.00	\$ -	\$ 1,377.55	\$ 339,975.91	\$ 33,997.59	\$ 39,777.18	\$ 266,201.14	\$ 15,819.64	\$ -	\$ 282,020.78
6th	\$ 166,809.59	\$ 18,380.60	\$ 5,837.00	\$ -	\$ -	\$ 390.31	\$ 191,417.50	\$ 19,141.75	\$ 22,395.85	\$ 149,879.90	\$ 1,779.22	\$ -	\$ 151,659.12
7th	\$ 203,223.20	\$ 28,890.90	\$ 16,507.50	\$ -	\$ -	\$ 92.32	\$ 248,713.92	\$ 24,871.39	\$ 29,099.53	\$ 194,743.00	\$ 26,514.69	\$ -	\$ 221,257.69
8th	\$ 847,145.70	\$ 96,545.30	\$ 14,848.00	\$ 42,135.60	\$ -	\$ 22,905.46	\$ 1,023,580.06	\$ 102,358.01	\$ 119,758.87	\$ 801,463.19	\$ 101,310.54	\$ -	\$ 902,773.73
9th	\$ 278,930.58	\$ 47,634.80	\$ 31,872.45	\$ 1,070.00	\$ -	\$ 263.38	\$ 359,771.21	\$ 35,977.12	\$ 42,093.23	\$ 281,700.86	\$ 4,485.80	\$ -	\$ 286,186.66
10th	\$ 374,533.12	\$ 16,586.70	\$ 2,626.75	\$ 3,062.00	\$ 797.52	\$ 255.96	\$ 397,862.05	\$ 39,786.21	\$ 46,549.86	\$ 311,525.99	\$ 4,213.90	\$ -	\$ 315,739.89
11th	\$ 224,094.48	\$ 48,600.50	\$ 11,159.20	\$ -	\$ -	\$ -	\$ 283,854.18	\$ 28,385.42	\$ 33,210.94	\$ 222,257.82	\$ 30,480.34	\$ -	\$ 252,738.16
12th	\$ 144,748.81	\$ 37,827.00	\$ 5,033.00	\$ 4,910.00	\$ -	\$ 1,856.27	\$ 194,375.08	\$ 19,437.51	\$ 22,741.88	\$ 152,195.69	\$ 2,140.00	\$ -	\$ 154,335.69
13th	\$ 225,593.94	\$ 74,906.60	\$ 4,676.60	\$ -	\$ -	\$ 1,582.44	\$ 306,759.58	\$ 30,675.96	\$ 35,890.87	\$ 240,192.75	\$ 295.00	\$ -	\$ 240,487.75
14th	\$ 192,858.37	\$ 40,658.30	\$ 17,525.72	\$ 2,659.08	\$ -	\$ 896.68	\$ 254,598.15	\$ 25,459.82	\$ 29,787.98	\$ 199,350.35	\$ 1,174.12	\$ -	\$ 200,524.47
15th	\$ 112,451.88	\$ 54,714.90	\$ 1,193.00	\$ -	\$ -	\$ 2,036.40	\$ 170,396.18	\$ 17,039.62	\$ 19,936.35	\$ 133,420.21	\$ 3,336.30	\$ -	\$ 136,756.51
16th	\$ 95,952.13	\$ 33,838.50	\$ 465.00	\$ -	\$ -	\$ 1,358.78	\$ 131,614.41	\$ 13,161.44	\$ 15,398.89	\$ 103,054.08	\$ 3,683.90	\$ -	\$ 106,737.98
17th	\$ 1,052,400.20	\$ 62,023.70	\$ 5,609.00	\$ -	\$ -	\$ 12,876.50	\$ 1,132,909.40	\$ 113,290.94	\$ 132,550.40	\$ 887,068.06	\$ 58,263.55	\$ -	\$ 945,331.61
18th	\$ 1,608,435.25	\$ 121,011.10	\$ 1,853.30	\$ 65,766.10	\$ 2,120.77	\$ 28,394.31	\$ 1,827,580.83	\$ 182,758.08	\$ 213,826.96	\$ 1,430,995.79	\$ 52,428.09	\$ -	\$ 1,483,423.88
19th	\$ 591,629.80	\$ 33,544.20	\$ 5,328.90	\$ -	\$ -	\$ 14,874.98	\$ 645,377.88	\$ 64,537.79	\$ 75,509.21	\$ 505,330.88	\$ -	\$ -	\$ 505,330.88
20th	\$ 589,228.74	\$ 33,990.58	\$ 1,805.00	\$ -	\$ -	\$ 273.78	\$ 625,298.10	\$ 62,529.81	\$ 73,159.88	\$ 489,608.41	\$ 18,638.73	\$ -	\$ 508,247.14
21st	\$ 454,996.36	\$ 77,980.80	\$ 9,123.00	\$ -	\$ 114.12	\$ 395.80	\$ 542,610.08	\$ 54,261.01	\$ 63,485.38	\$ 424,863.69	\$ 36,576.73	\$ 500.00	\$ 461,940.42
22nd	*		\$ 3,891.00			\$ 258.99	, , , , , , , , , , , , , , , , , , , ,	,	,	,	,		\$ 84,189.40
TOTAL:	\$ 11,595,015.09	\$1,079,128.65	\$158,229.62	\$ 493,511.98	\$ 8,515.53	\$133,888.91	\$13,468,289.78	\$ 1,346,828.98	\$ 1,575,789.90	\$ 10,545,670.90	\$ 467,493.74	\$ 500.00	\$ 11,013,664.64

This chart represents an estimate of interest and administrative expenses. The chart is formated based on the 10% administrative costs not on actual expenses. District Administrators have the discretion to include interest figures in the total revenue.

A Historical Look at VALE Fund Collections

Table 9

The revenue figures include Court Fines and Surcharges, Model Traffic Code, monies from the Department of Revenue, the Department of Wildlife, Community Corrections Escapees, and Interest. The revenue figures do **NOT** include unclaimed restitution and donations, nor do they reflect monies disbursed to the D.A.'s Administrative Fund, The State Treasurer, or to grantees. These figures are compiled from information submitted by the State Court Administrator to the Division of Criminal Justice.

													_	V I	XXXXXXXXX
						% Increase				% Increase				% Increase	***************************************
		T-4-1		Takal		or Decrease		T-4-1	c	or Decrease		Takal	0	r Decrease	************
		Total		Total		from		Total		from		Total		from	\$\$\$\$\$\$\$\$
Judicial		Revenue		Revenue		Previous		Revenue		Previous		Revenue		Previous	***********
District		CY 1999		CY 2000		Year		CY 2001		Year		CY 2002		Year	***************************************
1st	\$	826,309	\$	800,493		-3.12%	\$	893,926		11.67%	\$	964,958		7.95%	*********
2nd	\$	1,086,065	\$	1,023,686		-5.74%	\$	1,188,491		16.10%	\$	1,061,081		-10.72%	******
3rd	\$	85,041	\$	103,789		22.05%	\$	95,663		-7.83%	\$	107,677		12.56%	***********
4th	\$	1,136,649	\$	1,222,346		7.54%	\$	1,232,218		0.81%	\$	1,195,523		-2.98%	***********
5th	\$	250,583	\$	281,638		12.39%	\$	223,379		-20.69%	\$	243,482		9.00%	***************************************
6th	\$	151,055	\$	178,997		18.50%	\$	165,196		-7.71%	\$	163,017		-1.32%	**********
7th	\$	215,269	\$	189,558		-11.94%	\$	206,143		8.75%	\$	207,778		0.79%	**********
8th	\$	576,376	\$	606,954		5.31%	\$	618,592		1.92%	\$	659,506		6.61%	***************************************
9th	\$	223,488	\$	245,194		9.71%	\$	249,207		1.64%	\$	246,165		-1.22%	***********
10th	\$	409,740	\$	340,576		-16.88%	\$	321,656		-5.56%	\$	338,317		5.18%	***************************************
11th	\$	195,268	\$	162,283		-16.89%	\$	187,903		15.79%	\$	187,515		-0.21%	**********
12th	\$	157,090	\$	172,303		9.68%	\$	154,436		-10.37%	\$	132,723		-14.06%	***************************************
13th	\$	244,803	\$	297,427		21.50%	\$	275,602		-7.34%	\$	294,844		6.98%	XXXXXXXXXXXXXXXXXXXXXXXXXXXXXXXXXXXXXX
14th	\$	224,896	\$	218,795	_	-2.71%	\$	219,849		0.48%	\$	231,389		5.25%	XXXXXXXXXXXXXX
15th 16th	\$	127,015	\$	129,026		1.58%	\$	139,186		7.87%	\$	148,803		6.91%	XXXXXXXXXXXXXXXXXXXXXXXXXXXXXXXXXXXXXX
17th	\$	109,964 842,839	\$	115,343 851.920		4.89% 1.08%	\$	107,567 950,952		-6.74% 11.62%	\$	108,626 898,903		0.98% - 5.47%	XXXXXXXX
18th	\$	1,364,055	\$	1,430,241		4.85%	\$	1,383,038		-0.18%	\$	1,566,483		4.85%	**********
19th	\$	405.259	\$	416,641		2.81%	\$	381,423		-8.45%	\$	379,572		-0.49%	************
20th	\$	512,411	\$	573,193		11.86%	\$	501.654		-4.49%	\$	502,356	L	0.14%	***********
21st	\$	471,481	\$	429,670		-8.87%	\$	428,407		11.49%	\$	445,420		3.97%	***************************************
22nd	\$	102,348	\$	91,591		-10.51%	\$	127,539		27.25%	\$	121,043	L	-5.09%	XXXXXXXXX
							Ė				_		_		***********
TOTAL:	\$ XX	9,718,004	\$	9,881,664	XX	1.68%	\$	10,052,027	oo	1.72%	\$	10,205,181	OO.	1.52%	\$\$\$\$\$\$\$\$
				% Increase				% Increase				% Increase			% Increase
		T-4-1	C	or Decrease		T-4-1		or Decrease		T-4-1	(or Decrease			or Decrease
1		Total	C	from		Total		from		Total	0	from		.t-! D	from
Judicial		Revenue	C	from Previous		Revenue		from Previous		Revenue	·	from Previous	То	otal Revenue	from Previous
District	•	Revenue CY 2003	C	from Previous Year	•	Revenue CY 2004		from Previous Year	•	Revenue CY 2005	•	from Previous Year		CY 2006	from Previous Year
District 1st	\$	Revenue CY 2003 943,883	Ċ	from Previous Year -2.18%	\$	Revenue CY 2004 1,052,392		from Previous Year 11.50%	\$	Revenue CY 2005 1,314,857	(from Previous Year 24.94%	\$	CY 2006 1,936,166	from Previous Year 47.25%
District 1st 2nd	\$	Revenue CY 2003 943,883 1,062,555	C	from Previous Year -2.18% 0.14%	\$	Revenue CY 2004 1,052,392 1,007,275		from Previous Year 11.50% -5.20%	\$	Revenue CY 2005 1,314,857 999,658	(from Previous Year 24.94% -0.76%	\$	CY 2006 1,936,166 1,229,228	from Previous Year 47.25% 22.96%
District 1st 2nd 3rd	\$	Revenue CY 2003 943,883 1,062,555 92,994	C	from Previous Year -2.18% 0.14% -13.64%	\$	Revenue CY 2004 1,052,392 1,007,275 111,452		from Previous Year 11.50% -5.20% 19.85%	\$	Revenue CY 2005 1,314,857 999,658 99,092		from Previous Year 24.94% -0.76% -11.09%	\$ \$ \$	CY 2006 1,936,166 1,229,228 93,760	from Previous Year 47.25% 22.96% -5.38%
District 1st 2nd	\$ \$ \$	Revenue CY 2003 943,883 1,062,555	0	from Previous Year -2.18% 0.14%	\$	Revenue CY 2004 1,052,392 1,007,275		from Previous Year 11.50% -5.20%	\$	Revenue CY 2005 1,314,857 999,658		from Previous Year 24.94% -0.76%	\$	CY 2006 1,936,166 1,229,228	from Previous Year 47.25% 22.96%
District 1st 2nd 3rd	\$	Revenue CY 2003 943,883 1,062,555 92,994		from Previous Year -2.18% 0.14% -13.64%	\$	Revenue CY 2004 1,052,392 1,007,275 111,452		from Previous Year 11.50% -5.20% 19.85%	\$	Revenue CY 2005 1,314,857 999,658 99,092		from Previous Year 24.94% -0.76% -11.09%	\$ \$ \$	CY 2006 1,936,166 1,229,228 93,760	from Previous Year 47.25% 22.96% -5.38%
District 1st 2nd 3rd 4th	\$ \$ \$	Revenue CY 2003 943,883 1,062,555 92,994 1,229,975		from Previous Year -2.18% 0.14% -13.64% 2.88%	\$	Revenue CY 2004 1,052,392 1,007,275 111,452 1,306,080		from Previous Year 11.50% -5.20% 19.85% 6.19%	\$	Revenue CY 2005 1,314,857 999,658 99,092 1,474,184		from Previous Year 24.94% -0.76% -11.09% 12.87%	\$ \$ \$	CY 2006 1,936,166 1,229,228 93,760 1,426,354	from Previous Year 47.25% 22.96% -5.38% -3.24%
District 1st 2nd 3rd 4th 5th	\$ \$ \$	Revenue CY 2003 943,883 1,062,555 92,994 1,229,975 239,059		from Previous Year -2.18% 0.14% -13.64% 2.88% -1.82%	\$ \$ \$	Revenue CY 2004 1,052,392 1,007,275 111,452 1,306,080 397,373		from Previous Year 11.50% -5.20% 19.85% 6.19% 66.22%	\$ \$ \$	Revenue CY 2005 1,314,857 999,658 99,092 1,474,184 327,729		from Previous Year 24.94% -0.76% -11.09% 12.87% -17.53%	\$ \$ \$ \$	CY 2006 1,936,166 1,229,228 93,760 1,426,354 339,976	from Previous Year 47.25% 22.96% -5.38% -3.24% 3.74%
District 1st 2nd 3rd 4th 5th 6th	\$ \$ \$ \$	Revenue CY 2003 943,883 1,062,555 92,994 1,229,975 239,059 176,886		from Previous Year -2.18% 0.14% -13.64% 2.88% -1.82% 8.51%	\$ \$ \$ \$	Revenue CY 2004 1,052,392 1,007,275 111,452 1,306,080 397,373 190,518		from Previous Year 11.50% -5.20% 19.85% 6.19% 66.22% 7.71%	\$ \$ \$ \$	Revenue CY 2005 1,314,857 999,658 99,092 1,474,184 327,729 175,892		from Previous Year 24.94% -0.76% -11.09% 12.87% -17.53% -7.68%	\$ \$ \$ \$	CY 2006 1,936,166 1,229,228 93,760 1,426,354 339,976 191,418	from Previous Year 47.25% 22.96% -5.38% -3.24% 3.74% 8.83%
District 1st 2nd 3rd 4th 5th 6th 7th	\$ \$ \$ \$ \$	Revenue CY 2003 943,883 1,062,555 92,994 1,229,975 239,059 176,886 211,245		from Previous Year -2.18% 0.14% -13.64% 2.88% -1.82% 8.51% 1.67%	\$ \$ \$ \$ \$ \$	Revenue CY 2004 1,052,392 1,007,275 111,452 1,306,080 397,373 190,518 208,672		from Previous Year 11.50% -5.20% 19.85% 6.19% 66.22% 7.71% -1.22%	\$ \$ \$ \$ \$	Revenue CY 2005 1,314,857 999,658 99,092 1,474,184 327,729 175,892 237,065		from Previous Year 24.94% -0.76% -11.09% 12.87% -17.53% -7.68% 13.61%	\$ \$ \$ \$ \$ \$ \$ \$	CY 2006 1,936,166 1,229,228 93,760 1,426,354 339,976 191,418 248,714	from Previous Year 47.25% 22.96% -5.38% -3.24% 3.74% 8.83% 4.91%
District 1st 2nd 3rd 4th 5th 6th 7th 8th	\$ \$ \$ \$ \$	Revenue CY 2003 943,883 1,062,555 92,994 1,229,975 239,059 176,886 211,245 693,370		from Previous Year -2.18% 0.14% -13.64% 2.88% -1.82% 8.51% 1.67% 5.13%	\$ \$ \$ \$ \$	Revenue CY 2004 1,052,392 1,007,275 111,452 1,306,080 397,373 190,518 208,672 817,226		from Previous Year 11.50% -5.20% 19.85% 6.19% 66.22% 7.71% -1.22% 17.86%	\$ \$ \$ \$ \$ \$ \$ \$	Revenue CY 2005 1,314,857 999,658 99,092 1,474,184 327,729 175,892 237,065 878,509		from Previous Year 24.94% -0.76% -11.09% 12.87% -17.53% -7.68% 13.61% 7.50%	\$ \$ \$ \$ \$ \$ \$ \$	CY 2006 1,936,166 1,229,228 93,760 1,426,354 339,976 191,418 248,714 1,023,580	from Previous Year 47.25% 22.96% -5.38% -3.24% 3.74% 8.83% 4.91% 16.51%
1st 2nd 3rd 4th 5th 6th 7th 8th 9th 10th	\$ \$ \$ \$ \$ \$	Revenue CY 2003 943,883 1,062,555 92,994 1,229,975 239,059 176,886 211,245 693,370 246,118 339,124		from Previous Year -2.18% 0.14% -13.64% 2.88% -1.82% 8.51% 1.67% 5.13% -0.02% 0.24%	\$ \$ \$ \$ \$ \$ \$ \$ \$ \$	Revenue CY 2004 1,052,392 1,007,275 111,452 1,306,080 397,373 190,518 208,672 817,226 292,447 352,179		from Previous Year 11.50% -5.20% 19.85% 6.19% 66.22% 7.71% -1.22% 17.86% 18.82% 3.85%	\$ \$ \$ \$ \$ \$ \$ \$ \$ \$	Revenue CY 2005 1,314,857 999,658 99,092 1,474,184 327,729 175,892 237,065 878,509 316,849 369,650		from Previous Year 24.94% -0.76% -11.09% 12.87% -17.53% -7.68% 13.61% 7.50% 8.34% 4.96%	\$ \$ \$ \$ \$ \$ \$ \$ \$ \$	CY 2006 1,936,166 1,229,228 93,760 1,426,354 339,976 191,418 248,714 1,023,580 359,771 397,862	from Previous Year 47.25% 22.96% -5.38% -3.24% 3.74% 8.83% 4.91% 16.51% 13.55% 7.63%
District 1st 2nd 3rd 4th 5th 6th 7th 8th 9th 10th 11th	\$ \$ \$ \$ \$ \$ \$	Revenue CY 2003 943,883 1,062,555 92,994 1,229,975 239,059 176,886 211,245 693,370 246,118 339,124 213,045		from Previous Year -2.18% 0.14% -13.64% 2.88% -1.82% 8.51% 1.67% 5.13% -0.02% 0.24% 13.62%	\$ \$ \$ \$ \$ \$ \$ \$ \$ \$ \$ \$	Revenue CY 2004 1,052,392 1,007,275 111,452 1,306,080 397,373 190,518 208,672 817,226 292,447 352,179 217,630		from Previous Year 11.50% -5.20% 19.85% 6.19% 66.22% 7.71% -1.22% 17.86% 18.82% 3.85% 2.15%	\$ \$ \$ \$ \$ \$ \$ \$ \$ \$ \$	Revenue CY 2005 1,314,857 999,658 99,092 1,474,184 327,729 175,892 237,065 878,509 316,849 369,650 255,749		from Previous Year 24.94% -0.76% -11.09% 12.87% -7.68% 13.61% 7.50% 8.34% 4.96% 17.52%	\$ \$ \$ \$ \$ \$ \$ \$ \$ \$ \$	CY 2006 1,936,166 1,229,228 93,760 1,426,354 339,976 191,418 248,714 1,023,580 359,771 397,862 283,854	from Previous Year 47.25% 22.96% -5.38% -3.24% 3.74% 8.83% 4.91% 16.51% 13.55% 7.63% 10.99%
District 1st 2nd 3rd 4th 5th 6th 7th 8th 9th 10th 11th 12th	\$ \$ \$ \$ \$ \$ \$ \$	Revenue CY 2003 943,883 1,062,555 92,994 1,229,975 239,059 176,886 211,245 693,370 246,118 339,124 213,045 121,617		from Previous Year -2.18% 0.14% -13.64% 2.88% -1.82% 8.51% 1.67% 5.13% -0.02% 0.24% 13.62% -8.37%	\$ \$ \$ \$ \$ \$ \$ \$ \$ \$ \$ \$	Revenue CY 2004 1,052,392 1,007,275 111,452 1,306,080 397,373 190,518 208,672 817,226 292,447 352,179 217,630 153,403		from Previous Year 11.50% -5.20% 19.85% 6.19% 66.22% 7.71% -1.22% 17.86% 18.82% 3.85% 2.15% 26.14%	\$ \$ \$ \$ \$ \$ \$ \$ \$ \$ \$ \$ \$ \$ \$	Revenue CY 2005 1,314,857 999,658 99,092 1,474,184 327,729 175,892 237,065 878,509 316,849 369,650 255,749 198,932		from Previous Year 24.94% -0.76% -11.09% 12.87% -7.68% 13.61% 7.50% 8.34% 4.96% 17.52% 29.68%	\$ \$ \$ \$ \$ \$ \$ \$ \$ \$ \$ \$ \$ \$ \$ \$ \$ \$ \$	CY 2006 1,936,166 1,229,228 93,760 1,426,354 339,976 191,418 248,714 1,023,580 359,771 397,862 283,854 194,375	from Previous Year 47.25% 22.96% -5.38% -3.24% 3.74% 8.83% 4.91% 16.51% 13.55% 7.63% 10.99% -2.29%
District 1st 2nd 3rd 4th 5th 6th 7th 8th 9th 10th 11th 12th 13th	\$ \$ \$ \$ \$ \$ \$ \$ \$	Revenue CY 2003 943,883 1,062,555 92,994 1,229,975 239,059 176,886 211,245 693,370 246,118 339,124 213,045 121,617 267,016		from Previous Year -2.18% 0.14% -13.64% 2.88% -1.82% 8.51% 1.67% 5.13% -0.02% 0.24% 13.62% -8.37% -9.44%	\$ \$ \$ \$ \$ \$ \$ \$ \$ \$ \$ \$ \$ \$ \$	Revenue CY 2004 1,052,392 1,007,275 111,452 1,306,080 397,373 190,518 208,672 817,226 292,447 352,179 217,630 153,403 340,285		from Previous Year 11.50% -5.20% 19.85% 6.19% 66.22% 7.71% -1.22% 17.86% 18.82% 3.85% 2.15% 26.14% 27.44%	\$ \$ \$ \$ \$ \$ \$ \$ \$ \$ \$ \$ \$ \$ \$ \$ \$ \$ \$	Revenue CY 2005 1,314,857 999,658 99,092 1,474,184 327,729 175,892 237,065 878,509 316,849 369,650 255,749 198,932 328,794		from Previous Year 24.94% -0.76% -11.09% 12.87% -7.68% 13.61% 7.50% 8.34% 4.96% 17.52% 29.68% -3.38%	\$ \$ \$ \$ \$ \$ \$ \$ \$ \$ \$ \$ \$ \$ \$ \$ \$ \$ \$	CY 2006 1,936,166 1,229,228 93,760 1,426,354 339,976 191,418 248,714 1,023,580 359,771 397,862 283,854 194,375 306,760	from Previous Year 47.25% 22.96% -5.38% -3.24% 3.74% 8.83% 4.91% 16.51% 13.55% 7.63% 10.99% -2.29% -6.70%
District 1st 2nd 3rd 4th 5th 6th 7th 8th 9th 10th 11th 12th 13th 14th	\$ \$ \$ \$ \$ \$ \$ \$ \$ \$ \$ \$ \$ \$ \$ \$ \$ \$ \$	Revenue CY 2003 943,883 1,062,555 92,994 1,229,975 239,059 176,886 211,245 693,370 246,118 339,124 213,045 121,617 267,016 226,103		from Previous Year -2.18% 0.14% -13.64% 2.88% -1.82% 8.51% 1.67% 5.13% -0.02% 0.24% 13.62% -8.37% -9.44% -2.28%	\$ \$ \$ \$ \$ \$ \$ \$ \$ \$ \$ \$ \$ \$ \$ \$ \$ \$ \$	Revenue CY 2004 1,052,392 1,007,275 111,452 1,306,080 397,373 190,518 208,672 817,226 292,447 352,179 217,630 153,403 340,285 222,601		from Previous Year 11.50% -5.20% 19.85% 6.19% 66.22% 7.71% -1.22% 17.86% 18.82% 3.85% 2.15% 26.14% 27.44% -1.55%	\$ \$ \$ \$ \$ \$ \$ \$ \$ \$ \$ \$ \$ \$ \$ \$ \$ \$ \$	Revenue CY 2005 1,314,857 999,658 99,092 1,474,184 327,729 175,892 237,065 878,509 316,849 369,650 255,749 198,932 328,794 265,311		from Previous Year 24.94% -0.76% -11.09% 12.87% -7.53% -7.68% 13.61% 7.50% 8.34% 4.96% 17.52% 29.68% -3.38% 19.19%	\$ \$ \$ \$ \$ \$ \$ \$ \$ \$ \$ \$ \$ \$ \$ \$ \$ \$ \$	CY 2006 1,936,166 1,229,228 93,760 1,426,354 339,976 191,418 248,714 1,023,580 359,771 397,862 283,854 194,375 306,760 254,598	from Previous Year 47.25% 22.96% -5.38% -3.24% 3.74% 8.83% 4.91% 16.51% 7.63% 10.99% -2.29% -6.70%
District 1st 2nd 3rd 4th 5th 6th 7th 8th 9th 10th 11th 12th 13th 14th 15th	\$ \$ \$ \$ \$ \$ \$ \$ \$ \$ \$ \$ \$ \$ \$ \$ \$ \$ \$	Revenue CY 2003 943,883 1,062,555 92,994 1,229,975 239,059 176,886 211,245 693,370 246,118 339,124 213,045 121,617 267,016 226,103 131,319		from Previous Year -2.18% 0.14% -13.64% 2.88% -1.82% 8.51% 1.67% 5.13% -0.02% 0.24% 13.62% -8.37% -9.44% -2.28% -11.75%	\$ \$ \$ \$ \$ \$ \$ \$ \$ \$ \$ \$ \$ \$ \$ \$ \$ \$ \$	Revenue CY 2004 1,052,392 1,007,275 111,452 1,306,080 397,373 190,518 208,672 817,226 292,447 352,179 217,630 153,403 340,285 222,601 188,673		from Previous Year 11.50% -5.20% 19.85% 6.19% 66.22% 7.71% -1.22% 17.86% 18.82% 3.85% 2.15% 26.14% 27.44% -1.55% 43.68%	\$ \$ \$ \$ \$ \$ \$ \$ \$ \$ \$ \$ \$ \$ \$ \$ \$ \$ \$	Revenue CY 2005 1,314,857 999,658 99,092 1,474,184 327,729 175,892 237,065 878,509 316,849 369,650 255,749 198,932 328,794 265,311 151,524		from Previous Year 24.94% -0.76% -11.09% 12.87% -17.53% -7.68% 13.61% 7.50% 8.34% 4.96% 17.52% 29.68% -3.38% 19.19% -19.69%	\$ \$ \$ \$ \$ \$ \$ \$ \$ \$ \$ \$ \$ \$ \$ \$ \$ \$ \$	CY 2006 1,936,166 1,229,228 93,760 1,426,354 339,976 191,418 248,714 1,023,580 359,771 397,862 283,854 194,375 306,760 254,598 170,396	from Previous Year 47.25% 22.96% -5.38% -3.24% 3.74% 8.83% 4.91% 16.51% 13.55% 7.63% 10.99% -2.29% -6.70% -4.04%
District 1st 2nd 3rd 4th 5th 6th 7th 8th 9th 10th 11th 12th 13th 14th 15th 16th	\$ \$ \$ \$ \$ \$ \$ \$ \$ \$ \$ \$ \$ \$ \$ \$ \$ \$ \$	Revenue CY 2003 943,883 1,062,555 92,994 1,229,975 239,059 176,886 211,245 693,370 246,118 339,124 213,045 121,617 267,016 226,103 131,319 97,254		from Previous Year -2.18% 0.14% -13.64% 2.88% -1.82% 8.51% 1.67% 5.13% -0.02% 0.24% 13.62% -8.37% -9.44% -2.28% -11.75% -10.47%	\$ \$ \$ \$ \$ \$ \$ \$ \$ \$ \$ \$ \$ \$ \$ \$ \$ \$ \$	Revenue CY 2004 1,052,392 1,007,275 111,452 1,306,080 397,373 190,518 208,672 817,226 292,447 352,179 217,630 153,403 340,285 222,601 188,673 125,540		from Previous Year 11.50% -5.20% 19.85% 6.19% 66.22% 7.71% -1.22% 17.86% 18.82% 3.85% 2.15% 26.14% 27.44% -1.55% 43.68% 29.09%	\$ \$ \$ \$ \$ \$ \$ \$ \$ \$ \$ \$ \$ \$ \$ \$ \$ \$ \$	Revenue CY 2005 1,314,857 999,658 99,092 1,474,184 327,729 175,892 237,065 878,509 316,849 369,650 255,749 198,932 328,794 265,311 151,524 151,088		from Previous Year 24.94% -0.76% -11.09% 12.87% -7.68% 13.61% 7.50% 8.34% 4.96% 17.52% 29.68% -3.38% 19.19% -19.69% 20.35%	\$ \$ \$ \$ \$ \$ \$ \$ \$ \$ \$ \$ \$ \$ \$ \$ \$ \$ \$	CY 2006 1,936,166 1,229,228 93,760 1,426,354 339,976 191,418 248,714 1,023,580 359,771 397,862 283,854 194,375 306,760 254,598 170,396 131,614	from Previous Year 47.25% 22.96% -5.38% -3.24% 3.74% 8.83% 4.91% 16.51% 13.55% 7.63% 10.99% -2.29% -6.70% -4.04% 12.45% -12.89%
1st 2nd 3rd 4th 5th 6th 7th 8th 9th 12th 13th 14th 15th 16th 17th 15th 16th 17th	\$ \$ \$ \$ \$ \$ \$ \$ \$ \$ \$ \$ \$ \$ \$ \$ \$ \$ \$	Revenue CY 2003 943,883 1,062,555 92,994 1,229,975 239,059 176,886 211,245 693,370 246,118 339,124 213,045 121,617 267,016 226,103 131,319 97,254 874,206		from Previous Year -2.18% 0.14% -13.64% 2.88% -1.82% 8.51% 1.67% 5.13% -0.02% 0.24% 13.62% -8.37% -9.44% -2.28% -11.75% -10.47% -2.75%	\$ \$ \$ \$ \$ \$ \$ \$ \$ \$ \$ \$ \$ \$ \$ \$ \$ \$ \$	Revenue CY 2004 1,052,392 1,007,275 111,452 1,306,080 397,373 190,518 208,672 817,226 292,447 352,179 217,630 153,403 340,285 222,601 188,673 125,540 1,024,718		from Previous Year 11.50% -5.20% 19.85% 6.19% 66.22% 7.71% -1.22% 17.86% 18.82% 3.85% 2.15% 26.14% 27.44% -1.55% 43.68% 29.09% 17.22%		Revenue CY 2005 1,314,857 999,658 99,092 1,474,184 327,729 175,892 237,065 878,509 316,849 369,650 255,749 198,932 328,794 265,311 151,524 151,088 1,044,058		from Previous Year 24.94% -0.76% -11.09% 12.87% -7.68% 13.61% 7.50% 8.34% 4.96% 17.52% 29.68% -3.38% 19.19% -19.69% 20.35% 1.89%	\$ \$ \$ \$ \$ \$ \$ \$ \$ \$ \$ \$ \$ \$ \$ \$ \$ \$ \$	CY 2006 1,936,166 1,229,228 93,760 1,426,354 339,976 191,418 248,714 1,023,580 359,771 397,862 283,854 194,375 306,760 254,598 170,396 131,614 1,132,909	from Previous Year 47.25% 22.96% -5.38% -3.24% 3.74% 8.83% 4.91% 16.51% 7.63% 7.63% 10.99% -2.29% -6.70% -4.04% 12.45% -12.89%
District 1st 2nd 3rd 4th 5th 6th 7th 8th 9th 10th 11th 12th 13th 14th 15th 16th 17th 18th	\$ \$ \$ \$ \$ \$ \$ \$ \$ \$ \$ \$ \$ \$ \$ \$ \$ \$ \$	Revenue CY 2003 943,883 1,062,555 92,994 1,229,975 239,059 176,886 211,245 693,370 246,118 339,124 213,045 121,617 267,016 226,103 131,319 97,254 874,206 1,590,065		from Previous Year -2.18% 0.14% -13.64% 2.88% -1.82% 8.51% 1.67% 5.13% -0.02% 0.24% 13.62% -8.37% -9.44% -2.28% -11.75% -10.47% -2.75% 1.51%	\$ \$ \$ \$ \$ \$ \$ \$ \$ \$ \$ \$ \$ \$ \$ \$ \$ \$ \$	Revenue CY 2004 1,052,392 1,007,275 111,452 1,306,080 397,373 190,518 208,672 817,226 292,447 352,179 217,630 153,403 340,285 222,601 188,673 1,024,718 1,649,234		from Previous Year 11.50% -5.20% 19.85% 6.19% 66.22% 7.71% -1.22% 17.86% 18.82% 3.85% 2.15% 26.14% 27.44% -1.55% 43.68% 29.09% 17.22% 3.72%	\$ \$ \$ \$ \$ \$ \$ \$ \$ \$ \$ \$ \$ \$ \$ \$ \$ \$ \$	Revenue CY 2005 1,314,857 999,658 99,092 1,474,184 327,729 175,892 237,065 878,509 316,849 369,650 255,749 198,932 328,794 265,311 151,524 151,088 1,044,058 1,838,250		from Previous Year 24.94% -0.76% -11.09% 12.87% -7.68% 13.61% 7.50% 8.34% 4.96% 17.52% 29.68% -3.38% 19.19% -19.69% 20.35% 1.89% 11.46%	\$ \$ \$ \$ \$ \$ \$ \$ \$ \$ \$ \$ \$ \$ \$ \$ \$ \$ \$	CY 2006 1,936,166 1,229,228 93,760 1,426,354 339,976 191,418 248,714 1,023,580 359,771 397,862 283,854 194,375 306,760 254,598 170,396 131,614	from Previous Year 47.25% 22.96% -5.38% -3.24% 3.74% 8.83% 4.91% 16.51% 13.55% 7.63% 10.99% -2.29% -6.70% -4.04% 12.45% -12.89% 8.51% -0.58%
1st 2nd 3rd 4th 5th 6th 7th 8th 9th 12th 13th 14th 15th 16th 17th 15th 16th 17th	\$ \$ \$ \$ \$ \$ \$ \$ \$ \$ \$ \$ \$ \$ \$ \$ \$ \$ \$	Revenue CY 2003 943,883 1,062,555 92,994 1,229,975 239,059 176,886 211,245 693,370 246,118 339,124 213,045 121,617 267,016 226,103 131,319 97,254 874,206		from Previous Year -2.18% 0.14% -13.64% 2.88% -1.82% 8.51% 1.67% 5.13% -0.02% 0.24% 13.62% -8.37% -9.44% -2.28% -11.75% -10.47% -2.75%	\$ \$ \$ \$ \$ \$ \$ \$ \$ \$ \$ \$ \$ \$ \$ \$ \$ \$ \$	Revenue CY 2004 1,052,392 1,007,275 111,452 1,306,080 397,373 190,518 208,672 817,226 292,447 352,179 217,630 153,403 340,285 222,601 188,673 125,540 1,024,718		from Previous Year 11.50% -5.20% 19.85% 6.19% 66.22% 7.71% -1.22% 17.86% 18.82% 3.85% 2.15% 26.14% 27.44% -1.55% 43.68% 29.09% 17.22% 3.72% 20.82%		Revenue CY 2005 1,314,857 999,658 99,092 1,474,184 327,729 175,892 237,065 878,509 316,849 369,650 255,749 198,932 328,794 265,311 151,524 151,088 1,044,058		from Previous Year 24.94% -0.76% -11.09% 12.87% -7.68% 13.61% 7.50% 8.34% 4.96% 17.52% 29.68% -3.38% 19.19% -19.69% 20.35% 1.89%	\$ \$ \$ \$ \$ \$ \$ \$ \$ \$ \$ \$ \$ \$ \$ \$ \$ \$ \$	CY 2006 1,936,166 1,229,228 93,760 1,426,354 339,976 191,418 248,714 1,023,580 359,771 397,862 283,854 194,375 306,760 254,598 170,396 131,614 1,132,909	from Previous Year 47.25% 22.96% -5.38% -3.24% 3.74% 8.83% 4.91% 16.51% 13.55% 7.63% 10.99% -2.29% -6.70% -4.04% 12.45% -12.89% 8.51% -0.58% 23.51%
District 1st 2nd 3rd 4th 5th 6th 7th 8th 9th 10th 11th 12th 13th 14th 15th 16th 17th 18th	\$ \$ \$ \$ \$ \$ \$ \$ \$ \$ \$ \$ \$ \$ \$ \$ \$ \$ \$	Revenue CY 2003 943,883 1,062,555 92,994 1,229,975 239,059 176,886 211,245 693,370 246,118 339,124 213,045 121,617 267,016 226,103 131,319 97,254 874,206 1,590,065		from Previous Year -2.18% 0.14% -13.64% 2.88% -1.82% 8.51% 1.67% 5.13% -0.02% 0.24% 13.62% -8.37% -9.44% -2.28% -11.75% -10.47% -2.75% 1.51%	\$ \$ \$ \$ \$ \$ \$ \$ \$ \$ \$ \$ \$ \$ \$ \$ \$ \$ \$	Revenue CY 2004 1,052,392 1,007,275 111,452 1,306,080 397,373 190,518 208,672 817,226 292,447 352,179 217,630 153,403 340,285 222,601 188,673 1,024,718 1,649,234		from Previous Year 11.50% -5.20% 19.85% 6.19% 66.22% 7.71% -1.22% 17.86% 18.82% 3.85% 2.15% 26.14% 27.44% -1.55% 43.68% 29.09% 17.22% 3.72%	\$ \$ \$ \$ \$ \$ \$ \$ \$ \$ \$ \$ \$ \$ \$ \$ \$ \$ \$	Revenue CY 2005 1,314,857 999,658 99,092 1,474,184 327,729 175,892 237,065 878,509 316,849 369,650 255,749 198,932 328,794 265,311 151,524 151,088 1,044,058 1,838,250		from Previous Year 24.94% -0.76% -11.09% 12.87% -7.68% 13.61% 7.50% 8.34% 4.96% 17.52% 29.68% -3.38% 19.19% -19.69% 20.35% 1.89% 11.46%	\$ \$ \$ \$ \$ \$ \$ \$ \$ \$ \$ \$ \$ \$ \$ \$ \$ \$ \$	CY 2006 1,936,166 1,229,228 93,760 1,426,354 339,976 191,418 248,714 1,023,580 359,771 397,862 283,854 194,375 306,760 254,598 170,396 131,614 1,132,909 1,827,581	from Previous Year 47.25% 22.96% -5.38% -3.24% 3.74% 8.83% 4.91% 16.51% 13.55% 7.63% 10.99% -2.29% -6.70% -4.04% 12.45% -12.89% 8.51% -0.58%
District 1st 2nd 3rd 4th 5th 6th 7th 8th 9th 10th 11th 12th 13th 14th 15th 16th 17th 18th 19th	\$ \$ \$ \$ \$ \$ \$ \$ \$ \$ \$ \$ \$ \$ \$ \$ \$ \$ \$	Revenue CY 2003 943,883 1,062,555 92,994 1,229,975 239,059 176,886 211,245 693,370 246,118 339,124 213,045 121,617 267,016 226,103 131,319 97,254 874,206 1,590,065 385,383		from Previous Year -2.18% 0.14% -13.64% 2.88% -1.82% 8.51% 1.67% 5.13% -0.02% 0.24% 13.62% -8.37% -9.44% -2.28% -11.75% -10.47% -2.75% 1.51% 1.53%	\$ \$ \$ \$ \$ \$ \$ \$ \$ \$ \$ \$ \$ \$ \$ \$ \$ \$ \$	Revenue CY 2004 1,052,392 1,007,275 1111,452 1,306,080 397,373 190,518 208,672 817,226 292,447 352,179 217,630 153,403 340,285 222,601 188,673 125,540 1,024,718 1,649,234 465,619		from Previous Year 11.50% -5.20% 19.85% 6.19% 66.22% 7.71% -1.22% 17.86% 18.82% 3.85% 2.15% 26.14% 27.44% -1.55% 43.68% 29.09% 17.22% 3.72% 20.82%		Revenue CY 2005 1,314,857 999,658 99,092 1,474,184 327,729 175,892 237,065 878,509 316,849 369,650 255,749 198,932 328,794 265,311 151,524 151,088 1,044,058 1,838,250 522,532		from Previous Year 24.94% -0.76% -11.09% 12.87% -7.68% 13.61% 7.50% 8.34% 4.96% 17.52% 29.68% -3.38% 19.19% -19.69% 20.35% 1.89% 11.46% 12.22%	\$ \$ \$ \$ \$ \$ \$ \$ \$ \$ \$ \$ \$ \$ \$ \$ \$ \$ \$	CY 2006 1,936,166 1,229,228 93,760 1,426,354 339,976 191,418 248,714 1,023,580 359,771 397,862 283,854 194,375 306,760 254,598 170,396 131,614 1,132,909 1,827,581 645,378	from Previous Year 47.25% 22.96% -5.38% -3.24% 3.74% 8.83% 4.91% 16.51% 13.55% 7.63% 10.99% -2.29% -6.70% -4.04% 12.45% -12.89% 8.51% -0.58% 23.51%
District 1st 2nd 3rd 4th 5th 6th 7th 8th 9th 10th 11th 12th 13th 14th 15th 16th 17th 18th 19th 20th	\$ \$ \$ \$ \$ \$ \$ \$ \$ \$ \$ \$ \$ \$ \$ \$ \$ \$ \$	Revenue CY 2003 943,883 1,062,555 92,994 1,229,975 239,059 176,886 211,245 693,370 246,118 339,124 213,045 121,617 267,016 226,103 131,319 97,254 874,206 1,590,065 385,383 466,639		from Previous Year -2.18% 0.14% -13.64% 2.88% -1.82% 8.51% 1.67% 5.13% -0.02% 0.24% 13.62% -8.37% -9.44% -2.28% -11.75% -10.47% -2.75% 1.51% 1.53% -7.11%	\$ \$ \$ \$ \$ \$ \$ \$ \$ \$ \$ \$ \$ \$ \$ \$ \$ \$ \$	Revenue CY 2004 1,052,392 1,007,275 1111,452 1,306,080 397,373 190,518 208,672 817,226 292,447 352,179 217,630 153,403 340,285 222,601 188,673 125,540 1,024,718 1,649,234 465,619 502,804		from Previous Year 11.50% -5.20% 19.85% 6.19% 66.22% 7.71% -1.22% 17.86% 18.82% 3.85% 2.15% 26.14% 27.44% -1.55% 43.68% 29.09% 17.22% 3.72% 20.82% 7.75%	\$ \$ \$ \$ \$ \$ \$ \$ \$ \$ \$ \$ \$ \$ \$ \$ \$ \$ \$	Revenue CY 2005 1,314,857 999,658 99,092 1,474,184 327,729 175,892 237,065 878,509 316,849 369,650 255,749 198,932 328,794 265,311 151,524 151,088 1,044,058 1,838,250 522,532 596,786		from Previous Year 24.94% -0.76% -11.09% 12.87% -7.68% 13.61% 7.50% 8.34% 4.96% 17.52% 29.68% -3.38% 19.19% -19.69% 20.35% 1.89% 11.46% 12.22% 18.69%	\$ \$ \$ \$ \$ \$ \$ \$ \$ \$ \$ \$ \$ \$ \$ \$ \$ \$ \$	CY 2006 1,936,166 1,229,228 93,760 1,426,354 339,976 191,418 248,714 1,023,580 359,771 397,862 283,854 194,375 306,760 254,598 170,396 131,614 1,132,909 1,827,581 645,378 625,298	from Previous Year 47.25% 22.96% -5.38% -3.24% 3.74% 8.83% 4.91% 16.51% 13.55% 7.63% 10.99% -2.29% -6.70% -4.04% 12.45% -12.89% 8.51% -0.58% 23.51% 4.78%
District 1st 2nd 3rd 4th 5th 6th 7th 8th 9th 10th 11th 12th 13th 14th 15th 16th 17th 18th 19th 20th 21st	\$ \$ \$ \$ \$ \$ \$ \$ \$ \$ \$ \$ \$ \$ \$ \$ \$ \$ \$	Revenue CY 2003 943,883 1,062,555 92,994 1,229,975 239,059 176,886 211,245 693,370 246,118 339,124 213,045 121,617 267,016 226,103 131,319 97,254 874,206 1,590,065 385,383 466,639 404,215		from Previous Year -2.18% 0.14% -13.64% 2.88% -1.82% 8.51% 1.67% 5.13% -0.02% 0.24% 13.62% -8.37% -9.44% -2.28% -11.75% -10.47% -2.75% 1.51% 1.53% -7.11% -9.25%	\$ \$ \$ \$ \$ \$ \$ \$ \$ \$ \$ \$ \$ \$ \$ \$ \$ \$ \$ \$ \$ \$ \$ \$ \$ \$ \$ \$ \$ \$ \$ \$ \$ \$ \$ \$ \$ \$ \$ \$ \$ \$ \$ \$ \$ \$ \$ \$ \$ \$ \$ \$ \$ \$ \$ \$ \$ \$ \$ \$ \$ \$ \$ \$ \$ \$ \$ \$ \$ \$ \$ \$ \$ \$ \$ \$ \$ \$ \$ \$ \$ \$ \$ \$ \$ \$ \$ \$ \$ \$ \$ \$ \$ \$ \$ \$ \$ \$ \$ \$ \$ \$ \$ \$ \$ \$ \$ \$ \$ \$ \$ \$ \$ \$ \$ \$ \$ \$ \$ \$ \$ \$ \$ \$ \$ \$ \$ \$ \$ \$ \$ \$ \$ \$ \$ \$ \$ \$ \$ \$ \$ \$ \$ \$ \$ \$ \$ \$ \$ \$ \$ \$ \$ \$ \$ \$ \$ \$ \$ \$ \$ \$ \$ \$ \$ \$ \$ \$ \$ \$ \$ \$ \$ \$ \$ \$ \$ \$ \$ \$ \$ \$ \$ \$ \$ \$ \$ \$ \$ \$ \$ \$ \$ \$ \$ \$ \$ \$ \$ \$ \$ \$ \$ \$ \$ \$ \$ \$ \$ \$ \$ \$ \$ \$ \$ \$ \$ \$ \$ \$ \$ \$ \$ \$ \$ \$ \$ \$ \$ \$ \$ \$ \$ \$	Revenue CY 2004 1,052,392 1,007,275 111,452 1,306,080 397,373 190,518 208,672 817,226 292,447 352,179 217,630 153,403 340,285 222,601 188,673 125,540 1,024,718 1,649,234 465,619 502,804 471,279		from Previous Year 11.50% -5.20% 19.85% 6.19% 66.22% 7.71% -1.22% 17.86% 18.82% 3.85% 2.15% 26.14% 27.44% -1.55% 43.68% 29.09% 17.22% 3.72% 20.82% 7.75% 16.59%	\$ \$ \$ \$ \$ \$ \$ \$ \$ \$ \$ \$ \$ \$ \$ \$ \$ \$ \$	Revenue CY 2005 1,314,857 999,658 99,092 1,474,184 327,729 175,892 237,065 878,509 316,849 369,650 255,749 198,932 328,794 265,311 151,524 151,088 1,044,058 1,838,250 522,532 596,786 475,727		from Previous Year 24.94% -0.76% -11.09% 12.87% -17.53% -7.68% 13.61% 7.50% 8.34% 4.96% 17.52% 29.68% -3.38% 19.19% -19.69% 20.35% 1.89% 11.46% 12.22% 18.69% 0.94%	\$ \$ \$ \$ \$ \$ \$ \$ \$ \$ \$ \$ \$ \$ \$ \$ \$ \$ \$	CY 2006 1,936,166 1,229,228 93,760 1,426,354 339,976 191,418 248,714 1,023,580 359,771 397,862 283,854 194,375 306,760 254,598 170,396 131,614 1,132,909 1,827,581 645,378 625,298 542,610	from Previous Year 47.25% 22.96% -5.38% -3.24% 3.74% 8.83% 4.91% 16.51% 13.55% 7.63% 10.99% -2.29% -6.70% -4.04% 12.45% -12.89% 8.51% -0.58% 23.51% 4.78% 14.06%

SECTION IV

Individual Projects, Services, Training and Conferences Awarded by Judicial District

The following is a list of all grants, services, training and conferences awarded in each Judicial District. Funding is assigned to one of a series of categories to easily describe how grant funds are being allocated.

Each Judicial District VALE Board allocates grant funds in a manner which best meets the identified needs of the community and statutory requirements.

For each Judicial District, grant awards are listed before scholarships and trainings. For consistency, whenever possible, DCJ has recorded award amounts rather than final expenditures that may be slightly less in some cases.



1st Judicial District

Counties: Gilpin, Jefferson

Grant Awards Total: \$939,640

Training & Scholarships Total: \$26,459

GRAND TOTAL: \$966,099

Judicial District: 1 Counties: Gilpin, Jefferson

		i -			I					I	I				
						aw									
Agency Receiving	l				Enfor	cement				Domestic					
Funds/Project Title/	Fund	Date								Violence &					
Project Code (Victim	(VA	Grant	Duration				General	Domestic		Sexual		Restitution		Total	Drainat
Services VS, Training T,	or	Went into	of	D.A.'s			Victim	Violence	Sexual	Assault	Child Victim	Collection			Project
Equipment E)	LE)	Effect	Grant	Office	Police	Sheriff	Services	Programs	Assault	Programs	Programs	Programs	Other	A۱	ward
1st Judicial District Combined Courts/Judicial Collections															
Program/VS	VA	07/01/06	12 mos									\$30,150		\$	30,150
1st Judicial District Probation	٧, ١	01101100	12 11103									ψου, 1ου		۳	00,100
Dept./Victim Assistance															
Program/VS	VA	07/01/06	12 mos				\$39,821							\$	39,821
- 3							, , , ,							•	,-
AMEND/Victim Assistance for														_	
DV Victims/VS	VA	07/01/06	12 mos					\$13,753						\$	13,753
Asian Pacific Development															
Center/Victim Assistance															
Program/VS	VA	07/01/06	12 mos				\$5,525							\$	5,525
CASA of Jefferson and Gilpin															
Counties/Child Court	.,,	07/04/00	40								400 700				00.700
Advocacy Program/VS	VA	07/01/06	12 mos								\$82,788			\$	82,788
Colorado AntiViolence															
Program/Victim Services for															
GLBT victims/VS	VA	07/01/06	12 mos				\$6,917							\$	6,917
Colorado Organization for															
Victim Assistance/Victim Service Intern Project/VS	VA	07/04/06	12 mos				\$27,875							\$	07.075
Service Intern Projectivs	VA	07/01/06	12 mos				\$27,875							Þ	27,875
Denver Center for Crime															
Victims/ Interpretation and															
Translation/VS	VA	07/01/06	12 mos				\$23,200							\$	23,200
Domestic Violence															
Initiative/Victim Assistance for Women with Disabilities/VS	VA	07/01/06	12 mos					\$13,825						\$	13,825
WOMEN WILL DISABIlities/ VS	٧٨	01101100	12 11103					φ10,020						Ψ	13,025
DOVE/Victim Advocacy for															
the Hearing Impaired/VS	VA	07/01/06	12 mos				\$21,618							\$	21,618
Familia Tara da MC P. F. P.															
Family Tree, Inc./Karlis Family Center/KIDS															
CONNECTION/VS	VA	07/01/06	12 mos								\$22,717			\$	22,717
0011112011011/10	٧/١	3770 1700	12 11103								ΨΖΖ,111			Ψ	22,1 11

Judicial District: 1 Counties: Gilpin, Jefferson

			<i>.</i>										
Agency Receiving Funds/Project Title/ Project Code (Victim Services VS, Training T, Equipment E)	Fund (VA or LE)	Date Grant Went into Effect	Duration of Grant	D.A.'s Office	aw cement Sheriff	General Victim Services	Domestic Violence Programs	Sexual Assault	Domestic Violence & Sexual Assault Programs	Child Victim Programs	Restitution Collection Programs	Other	Project vard
Family Tree, Inc./Karlis Family Center/TIME OUT FOR KIDS/DV Services/VS	VA	07/01/06	12 mos							\$52,978			\$ 52,978
Family Tree, Inc./Women In Crisis/Legal Advocacy Program/VS	VA	07/01/06	12 mos				\$94,086						\$ 94,086
Gilpin County Victim Services/Victim Services Coordinator/VS	VA	07/01/06	12 mos		\$36,500								\$ 36,500
Healing from the Heart/Counseling Services for Adolescents/VS	VA	07/01/06	12 mos							\$11,164			\$ 11,164
HealthBridge Alliance/Secondary Trauma Resiliency Training/VS	VA	07/01/06	12 mos									\$5,270	\$ 5,270
Intervention/Victim Assistance Program/VS	VA	07/01/06	12 mos						\$38,210				\$ 38,210
Jeffco Children's Alliance/Jeffco Children's Alliance/VS	VA	07/01/06	12 mos							\$94,975			\$ 94,975
Jefferson County Sheriff's Office/Victim Assistance Program/VS	VA	07/01/06	12 mos		\$90,000								\$ 90,000
Mothers Against Drunk Driving/Victim Advocacy Program/VS	VA	07/01/06	12 mos			\$12,565							\$ 12,565
Outward Bound/Outdoor Survivors Program/VS	VA	07/01/06	12 mos						\$24,596				\$ 24,596
People Comforters/People Comforters/VS	VA	07/01/06	12 mos									\$6,750	\$ 6,750

Judicial District: 1 Counties: Gilpin, Jefferson

Judiciai District. 1	000	ies. Gilpiri	,	•										
Agency Receiving Funds/Project Title/ Project Code (Victim Services VS, Training T, Equipment E)	Fund (VA or LE)	Date Grant Went into Effect	Duration of Grant	D.A.'s Office		aw cement Sheriff	General Victim Services	Domestic Violence Programs	Sexual Assault	Domestic Violence & Sexual Assault Programs	Child Victim Programs	Restitution Collection Programs	Other	l Project ward
Project PAVE/Counseling for Adolescent DV Victims and Parents/VS	VA	07/01/06	12 mos								\$10,000			\$ 10,000
Project Safeguard/DV Legal Advocacy/VS	VA	07/01/06	12 mos					\$10,950						\$ 10,950
Rape Assistance and /VS Awareness Program/Rape Crisis Hot Line	VA	07/01/06	12 mos						\$22,424					\$ 22,424
Seniors' Resource Center/Victim Advocacy for the Elderly/VS	VA	07/01/06	12 mos				\$23,000							\$ 23,000
St. Anthony Health Foundation/Sexual Assault Nurse Examiner Program/VS	VA	07/01/06	12 mos						\$8,443					\$ 8,443
Victim Outreach Information/Victim Assistance Program/VS	VA	07/01/06	12 mos		\$70,000									\$ 70,000
Victim Outreach Information/Victim Subsidy Fund/VS	VA	07/01/06	12 mos				\$13,750							\$ 13,750
WINGS Foundation, Inc./WINGS Services for Survivors/VS	VA	07/01/06	12 mos						\$25,790					\$ 25,790
TOTAL BY CATEGORY				\$ -	\$ 70,000	\$ 126,500	\$ 174,271	\$ 132,614	\$ 56,657	\$ 62,806	\$ 274,622	\$ 30,150	\$ 12,020	\$ 939,640

PROJECTS AND SERVICES RECEIVING VICTIM ASSISTANCE AND LAW ENFORCEMENT (VALE) FUNDING 2006 TRAINING/CONFERENCES SUMMARY Counties: Gilpin, Jefferson January 1 - December 31, 2006

Judicial District: 1

		ico. Onpiri, co			T		T	T	T	1	1		T		
Agency Receiving Funds/Training or Conference Attended/ Number of Scholarships Awarded	Fund (VA or LE)	Dates of Conference or Training Program	Location of Training	D.A.'s Office	La Police	Sheriff	General Victim Services	Domestic Violence Programs	Sexual Assault	Domestic Violence & Sexual Assault Programs	Child Victim Programs	Restitution Collection Programs	Other	Pr	otal oject vard
1st JD Probation Dept./COVA Conference/5	VA	November 12-15, 2006	Keystone, CO				\$ 1,875							\$	1,875
Anchor Counseling/COVA Conference/1	VA	November 12-15, 2006	Keystone, CO				\$ 375							\$	375
Arvada Police Dept./COVA Conference/4	VA	November 12-15, 2006	Keystone, CO		\$ 1,500									\$	1,500
Asian Pacific Development Center/COVA Conference/2	VA	November 12-15, 2006	Keystone, CO				\$ 750							\$	750
CASA of Jefferson/Gilpin Counties/COVA Conference/3	VA	November 12 - 15, 2006	Keystone, CO								\$1,125			\$	1,125
Denver Center for Crime Victims/COVA Conference/1	VA	November 12-15, 2006	Keystone, CO				\$375							\$	375
Domestic Violence Initiative/COVA Conference/2	VA	November 12-15, 2006	Keystone, CO					\$ 750						\$	750
Families of Homicide Victims & Missing Persons/COVA Conference/2	VA	November 12-15, 2006	Keystone, CO				\$ 750							\$	750
Family Tree, Inc./COVA Conference/5	VA	November 12-15, 2006	Keystone, CO					\$ 1,125			\$ 750			\$	1,875
Gilpin Victim Services/COVA Conference/4	VA	November 12-15, 2006	Keystone, CO			\$ 1,500								\$	1,500
Healing from the Heart/COVA Conference/1	VA	November 12-15, 2006	Keystone, CO								\$ 375			\$	375

PROJECTS AND SERVICES RECEIVING VICTIM ASSISTANCE AND LAW ENFORCEMENT (VALE) FUNDING 2006 TRAINING/CONFERENCES SUMMARY Counties: Gilpin, Jefferson January 1 - December 31, 2006

Judicial District: 1

		ioo. Oiipiri, oc							I				I		
 					La	aw .									
Agency Receiving										Domestic					
Funds/Training or	Fund	Dates of								Violence &				_	
Conference Attended/	(VA	Conference	Location				General	Domestic	l	Sexual		Restitution			otal
Number of	or	or Training	of	D.A.'s			Victim	Violence	Sexual	Assault	Child Victim	Collection			oject
Scholarships Awarded	LE)	Program	Training	Office	Police	Sheriff	Services	Programs	Assault	Programs	Programs	Programs	Other	Av	vard
Intervention/COVA		November	Keystone,											_	
Conference/3	VA	12-15, 2006	CO							\$ 1,125				\$	1,125
Jeffco Children's															
Alliance/COVA		November	Keystone,											_	
Conference/3	VA	12-15, 2006	CO								\$ 1,125			\$	1,125
.															
Jefferson County Combined		November	Keystone,												4 405
Court/COVA Conference/3	VA	12-15, 2006	CO									\$ 1,125		\$	1,125
Jefferson County Sheriff's			1-#												
Dept./WINGS Conference/1	VA	09/26/06	Jefferson County, CO			\$ 75								e.	75
	VA	09/26/06	County, CO			\$ 75								\$	75
Jefferson County Sheriff's		November	Keystone,												
Office/COVA Conference/6	VA	12-15, 2006	CO			\$ 2,250								\$	2,250
Since/COVA Conterence/o	٧٨	12-13, 2000	00			Ψ 2,230								Ψ	2,230
Lakewood Police		November	Keystone,												
Dept./COVA Conference/5	VA	12-15, 2006	CO CO		\$ 1,875									\$	1,875
Dopt./20 V/ Comercines/5	• • • • • • • • • • • • • • • • • • • •	12 10, 2000	00		Ψ 1,070										1,010
Mile Hi Counseling/ COVA		November	Keystone,												
Conference/1	VA	12-15, 2006	CO				\$ 375							\$	375
Mothers Against Drunk		,					·								
Driving/COVA		November	Keystone,												
Conference/2	VA	12-15, 2006	co				\$ 750							\$	750
Project Safeguard/COVA		November	Keystone,												
Conference/1	VA	12-15, 2006	CO					\$ 375						\$	375
Seniors' Resource		November	Keystone,												
Center/COVA Conference/2	VA	12-15, 2006	CO				\$ 750							\$	750
St. Anthony Hospital		November	Keystone,												.=-
SANE/COVA Conference/1	VA	12-15, 2006	CO						\$ 375					\$	375
Victim Outreach															
Information/COVA	\/^	November	Keystone, CO				e 0.050							•	2.050
Conference/6	VA	12-15, 2006	CO				\$ 2,250							\$	2,250
Mostminator Police Dort /		November	Kovotono												
Westminster Police Dept./ COVA Conference/3	VA	November 12-15, 2006	Keystone, CO		\$ 1,125									\$	1,125
Westminster Police	v /\	12-13, 2000	00		ψ 1,123									φ	1,123
Dept./Jeffco Child			Jefferson												
Advocacy Training/1 *	VA	10/03/06	County, CO		\$ 59									\$	59
	•••		- 50,, 50		7 00				<u> </u>			<u> </u>	l .		50

PROJECTS AND SERVICES RECEIVING VICTIM ASSISTANCE AND LAW ENFORCEMENT (VALE) FUNDING 2006 TRAINING/CONFERENCES SUMMARY Counties: Gilpin, Jefferson January 1 - December 31, 2006

Judicial District: 1

					La	aw									
Agency Receiving										Domestic					
Funds/Training or	Fund	Dates of								Violence &				_	
Conference Attended/	(VA	Conference	Location	DAL			General	Domestic	0	Sexual		Restitution			otal
Number of	or or	or Training	of	D.A.'s	Dalias	Ol:	Victim	Violence	Sexual	Assault	Child Victim		O41		oject
Scholarships Awarded	LE)	Program	Training	Office	Police	Sneriff	Services	Programs	Assault	Programs	Programs	Programs	Other	A۱	ward
WINGS Foundation,		November	Keystone,												
Inc./COVA Conference/4	VA	12-15, 2006	CO						\$ 1,500					\$	1,500
WINGS Foundation, Inc./			Jefferson												
WINGS Conference/1 *	VA	10/12/06	County, CO						\$ 75					\$	75
TOTAL BY CATEGORY				\$ -	\$ 4,559	\$ 3,825	\$ 8,250	\$ 2,250	\$ 1,950	\$ 1,125	\$3,375	\$ 1,125	\$ -	\$	26,459

^{*} Miscellaneous Conference Scholarship Fund

2nd Judicial District

Counties: Denver

Grant Awards Total: \$825,356

Training & Scholarships Total: \$7,874

GRAND TOTAL: \$833,230

Judicial District: 2 Counties: Denver

Judicial District. 2		ics. Delive	,										
Agency Receiving Funds/Project Title/ Project Code (Victim Services VS, Training T, Equipment E)	Fund (VA or LE)	Date Grant Went into Effect	Duration of Grant	D.A.'s Office	aw cement Sheriff	General Victim Services	Domestic Violence Programs	Sexual Assault	Domestic Violence & Sexual Assault Programs	Child Victim Programs	Restitution Collection Programs	Other	Total Project Award
AMEND Victim Advocacy Project VS	VA	01/01/06	12 mos				\$22,800						\$22,800
Asian Pacific Development Center Asian Victim Assistance VS	VA	01/01/06	12 mos			\$15,000							\$15,000
Colorado Anti-Violence Program VS	VA	01/01/06	12 mos			\$7,500							\$7,500
COVA Intern Program VS	VA	01/01/06	12 mos			\$69,500							\$69,500
Curtis Park Community Ctr., Community Advocate Prg. VS	VA	01/01/06	12 mos			\$4,478							\$4,478
Denver CASA VS	VA	01/01/06	12 mos							\$ 12,000			\$12,000
Denver Center For Victims of Crime DCCV VS	VA	01/01/06	12 mos			\$390,000							\$390,000
Denver Children's Advocacy Center DCAC VS	VA	01/01/06	12 mos							\$54,500			\$54,500
Domestic Violence Initiative for Women with Disabilities VS	VA	01/01/06	12 mos				\$3,500						\$3,500
DOVE VS	VA	01/01/06	12 mos			\$26,208	,						\$26,208
FOHVAMP - VS	VA	10/01/06	4 mos			\$ 2,500							\$2,500
Maria Droste Services of Colorado VS	VA	01/01/06	12 mos			\$2,500							\$2,500

Judicial District: 2 Counties: Denver

Judiciai District: 2	Count	ies: Denve	:1											
Agency Receiving Funds/Project Title/	Fund	Date				aw cement				Domestic Violence &				
Project Code (Victim Services VS, Training T, Equipment E)	(VA or LE)	Grant Went into Effect	Duration of Grant	D.A.'s Office	Police	Sheriff	General Victim Services	Domestic Violence Programs	Sexual Assault	Sexual	Child Victim Programs	Restitution Collection Programs	Other	Total Project Award
Muslim Family Services, Community Advocate program VS	VA	01/01/06	12 mos		. 666	00	\$ 6,058		7.00001	· · · · · · · · · · · · · · · · · · ·	· · · · · · · · · · · · · · · · · · ·	. reg.ae		\$6,058
Outward Bound School - Survivors of Violence Recovery VS	VA	01/01/06	12 mos				, c, c c			\$8,000				\$8,000
Project PAVE Victim Family Intervention VS	VA	01/01/06	12 mos								\$38,500			\$38,500
Project Safeguard Emergency Legal Advocacy VS	VA	01/01/06	12 mos					\$30,000						\$30,000
RAAP Counseling Services VS	VA	01/01/06	12 mos						\$35,000					\$35,000
RAAP Sexual Assault Interagency Council VS/T	VA	01/01/06	12 mos						\$39,500					\$39,500
Safe House Denver, Inc. Advocacy to Victims of Violence VS	VA	01/01/06	12 mos							\$38,000				\$38,000
Seniors! Inc. Senior Companion Program VS	VA	01/01/06	12 mos				\$5,645							\$5,645
VS2000 VS	VA	01/01/06	12 mos				\$3,167							\$3,167
WINGS Foundation Peer	VA	01/01/06	12 mos						\$11,000					\$11,000
TOTAL BY CATEGORY				\$ -	\$ -	\$ -	\$ 532,556	\$ 56,300	\$ 85,500	\$ 46,000	\$ 105,000	\$ -	· \$	- \$ 825,356

Judicial District: 2 Counties: Denver

Agency Receiving					La Enforc	aw ement				Domestic					
Funds/Training or Conference Attended/ Number of Scholarships Awarded	Fund (VA or LE)	Dates of Conference or Training Program	Location of Training	D.A.'s Office	Police	Sheriff	General Victim Services	Domestic Violence Programs	Sexual Assault	Violence & Sexual Assault Programs	Child Victim Programs	Restitution Collection Programs	Other	Pro	otal oject vard
COVA Scholarships/ 26	VA	Nov 1114,	Keystone, CO				\$ 1,405		\$ 760		\$ 1,520			\$	5,015
Denver VALE staff & Board members / VALE/Comp conf./4	VA	May 17-19, 2006	Vail, CO	\$ 1,164										\$	1,164
Denver VALE Staff/ COVA Conference/3	VA	Nov 1114, 2006	Keystone, CO	\$ 1,695										\$	1,695
			rtoyotomo, c c	,,,,,										,	.,,,,,
TOTAL BY CATEGORY				\$ 2,859	\$ -	\$ -	\$ 1,405	\$ 1,330	\$ 760	\$ -	\$ 1,520	\$ -	- \$ -	\$ \$	7,874

3rd Judicial District

Counties: Huerfano, Las Animas

Grant Awards Total: \$84,245

Training & Scholarships Total: \$0

GRAND TOTAL: \$ 84,245

Judicial District: 3 Counties: Huerfano, Las Animas

Agency Receiving						aw cement				Domestic				
Funds/Project Title/ Project Code (Victim Services VS, Training T, Equipment E)	Fund (VA or LE)	Date Grant Went into Effect	Duration of Grant	D.A.'s Office	Police	Sheriff	General Victim Services	Domestic Violence Programs	Sexual Assault	Violence & Sexual Assault Programs	Child Victim Programs	Restitution Collection Programs	Other	Project ward
3rd District Attorney's Office/Victim Services/VS	VA	01/01/06	12 Months	\$ 3,360										\$ 3,360
Advocates Against Domestic Assault/VS	VA	01/01/06	12 Months							\$ 80,885				\$ 80,885
														\$ -
TOTAL BY CATEGORY				\$ 3,360	\$ -	\$ -	\$ -	\$ -	\$ -	\$ 80,885	\$ -	\$ -	\$ -	\$ 84,245

PROJECTS AND SERVICES RECEIVING VICTIM ASSISTANCE AND LAW ENFORCEMENT (VALE) FUNDING

Agency Receiving Funds/Training or Conference Attended/	Fund (VA	Dates of Conference	Location		La Enforc		General	Domestic	01	Domestic Violence & Sexual	01:1176:15	Restitution		Total
Number of Scholarships Awarded	or LE)	or Training Program	of Training	D.A.'s Office	Police	Sheriff	Victim Services	Violence Programs	Sexual Assault	Assault Programs	Child Victim Programs	Collection Programs	Other	Project Award
·	,	J	J											
None														\$0.00
None														φυ.υυ
														\$ -
												-		\$ -
														\$ -
														\$ -
														\$ -
														\$ -
														\$ -
														φ -
														\$ -
TOTAL BY CATEGORY				\$ -	\$ -	\$ -	\$ -	\$ -	\$ -	\$ -	\$ -	\$ -	\$ -	\$0.00

Counties: El Paso, Teller

Grant Awards Total: \$1,177,844

Training & Scholarships Total: \$11,465

GRAND TOTAL: \$1,189,309

Judicial District: 4 Counties: El Paso, Teller

Judiciai District. 4	Oodin	iles. El Fa	50, 101101												
Agency Receiving Funds/Project Title/	Fund	Date			La Enforc	aw ement				Domestic Violence &					
Project Code (Victim	(VA	Grant	Duration				General	Domestic		Sexual		Restitution			
Services VS, Training T,	or	Went into	of	D.A.'s			Victim	Violence	Sexual	Assault	Child Victim			Total	Project
Equipment E)	LE)	Effect	Grant	Office	Police	Sheriff	Services	Programs	Assault	Programs	Programs	Programs	Other		ward
Equipment E)	LL)	Lilect	Orani	Office	1 Olice	Sileilli	Services	1 Tograms	Assault	i rograms	1 Tograms	Tiograms	Other		varu
4th JD District Attorney's Office/ Video Link System/E	VA	01/01/06	12 mos	\$ 13,373	3									\$	13,373
4th JD District Attorney's Office/Fast Track Victim Advocate/VS	VA	01/01/06	12 mos	\$ 47,63										\$	47,631
4th JD District Attorney's Office/Notification Clerk/VS	VA	01/01/06	12 mos	\$ 32,885	5									\$	32,885
Asian Pacific Dev. Center/Asian Pacific Islander Victim Assistance Program/VS	VA	01/01/06	12 mos				\$ 24,000							\$	24,000
Big Brothers Big Sisters/ One to One Mentoring/VS	VA	01/01/06	12 mos				,				\$ 10,000			\$	10,000
CASA/ CASA of the Pikes Peak Region/VS	VA	01/01/06	12 mos								\$ 89,800			\$	89,800
Centro de la Familia/ Si Puedo/ VS	VA	01/01/06	12 mos				\$ 34,925							\$	34,925
Children's Advocacy Center/CAC Victim Support	VA	01/01/06	12 mos								\$ 52,250			\$	52,250
CO Nonprofit Development Center/Colorado Anti-Violence Program/VS, T,E	VA	01/01/06	12 mos				\$ 6,070							\$	6,070
Colorado Legal Services/Legal Services for Permanent Restraining Orders/VS	VA	01/01/06	12 mos					\$ 40,000						\$	40,000
Colorado Springs Police Dept./Victim Advocacy Program/VS, T	VA	01/01/06	12 mos		\$ 66,141									\$	66,141
Colorado Springs Police Dept/DVERT on call stipend/VS	VA	01/01/06	12 mos		\$ 5,000									\$	5,000
DOVE/ Community Advocacy Program/VS, T	VA	01/01/06	12 mos		÷ 5,500		\$ 17,500							\$	17,500
El Paso County Sheriff's Office/ Victim Assistance Program/ VS, T, E	VA	01/01/06	12 mos			\$ 76,304								\$	76,304

Judicial District: 4 Counties: El Paso, Teller

			,											
Agency Receiving Funds/Project Title/ Project Code (Victim Services VS, Training T, Equipment E)	Fund (VA or LE)	Date Grant Went into Effect	Duration of Grant	D.A.'s Office	La Enforc		General Victim Services	Domestic Violence Programs	Sexual Assault	Domestic Violence & Sexual Assault Programs	Child Victim Programs	Restitution Collection Programs	Other	Total Project Award
Familiies of Homicide Victims & Missing Persons, Inc./Helping 4th JD Cold Cases/VS	VA	01/01/06	12 mos				\$ 10,000							\$ 10,000
Fourth Judicial District/ 4th JD Victim Support Project/ VS	VA	01/01/06	12 mos									\$ 196,010		\$ 196,010
Franciscan Community Counseling/ Trauma Therapy Project/VS	VA	01/01/06	12 mos				\$ 18,500							\$ 18,500
Full Circle Alternatives/ Clean Slate Program/VS	VA	01/01/06	12 mos				\$ 12,000							\$ 12,000
Kidpower of Colorado Springs/Kidpower/VS	VA	01/01/06	12 mos								\$ 10,000			\$ 10,000
Lutheran Family Services/Foster Adopt Program/VS	VA	01/01/06	12 mos								\$ 7,500			\$ 7,500
Partners in Housing/Self Sufficiency Program/	VA	01/01/06	12 mos				\$ 43,000							\$ 43,000
Pikes Peak Family Connections/ Nurturing Parenting & KPC Kids Place/ VS	VA	01/01/06	12 mos								\$ 20,000			\$ 20,000
Switzer Counseling Center/ Mental Health Counseling for Victims/VS, T	VA	01/01/06	12 mos				\$ 70,800				,			\$ 70,800
TESSA/ Advocacy Program for DV and Sexual Assault/ VS	VA	01/01/06	12 mos							\$ 116,202				\$ 116,202
TESSA/ Children's and Safehouse Program/ VS	VA	01/01/06	12 mos							\$ 49,889				\$ 49,889
Woodland Park Police Dept. / Teller County Victim Assistance Program/ VS, T	VA	01/01/06	12 mos		\$ 69,825									\$ 69,825
Workout Ltd./ Restorative Justice Victim Advocate Program/ VS	VA	01/01/06	12 mos									\$ 25,239		\$ 25,239
Workout, Ltd./ Neighborhood Victim Assistance Program/ VS	VA	01/01/06	12 mos				\$ 13,000							\$ 13,000
TOTAL BY CATEGORY				\$ 93,889	\$ 140,966	\$ 76,304	\$ 249,795	\$ 40,000	\$ -	\$ 166,091	\$ 189,550	\$ 221,249	\$ -	\$ 1,177,844

PROJECTS AND SERVICES RECEIVING VICTIM ASSISTANCE AND LAW ENFORCEMENT (VALE) FUNDING 2006 TRAINING/CONFERENCES SUMMARY Counties: El Paso, Teller 2006 TRAINING/CONFERENCES SUMMARY Lanuary 1 - December 31, 2006

Judiciai District. 4	Count	es. El Paso,	TCIICI												
Agency Receiving Funds/Training or Conference Attended/ Number of Scholarships Awarded	Fund (VA or LE)	Dates of Conference or Training Program	Location of Training	D.A.'s Office		ement Sheriff	General Victim Services	Domestic Violence Programs	Sexual Assault	Domestic Violence & Sexual Assault Programs	Child Victim Programs	Restitution Collection Programs	Other	Pr	otal oject ward
4th Judicial Probation Dept./COVA/2	VA	Nov 12-15	Keystone, CO				\$ 1,170							\$	1,170
Asian Pacific Development Center/ COVA/2	VA	Nov 12-15	Keystone, CO				\$ 885							\$	885
CASA/COVA/2	VA	Nov 12-15	Keystone, CO								\$ 885			\$	885
Colorado Spgs PD/COVA/1	VA	Nov 12-15	Keystone, CO		\$ 585									\$	585
District Attorney's Office/ COVA/4	VA	Nov 12-15	Keystone, CO	\$ 2,055										\$	2,055
El Paso County Sheriff's Office/ COVA/16	VA	Nov 12-15	Keystone, CO			\$ 3,040								\$	3,040
MADD/COVA/1	VA	Nov 12-15	Keystone, CO				\$ 190							\$	190
Switzer Counseling Center/COVA/4	VA	Nov 12-15	Keystone, CO				\$ 1,770							\$	1,770
TESSA/COVA/2	VA	Nov 12-15	Keystone, CO							\$ 885				\$	885
TOTAL BY CATEGORY				\$ 2,055	\$ 585	\$ 3,040	\$ 4,015	\$ -	\$ -	\$ 885	\$ 885	\$ -	\$ -	\$	11,465

Counties: Clear Creek, Eagle, Lake, Summit

Grant Awards Total: \$269,988

Training & Scholarships Total: \$3,990

GRAND TOTAL: \$273,978

Judicial District: 5 Counties: Clear Creek, Eagle, Lake, Summit

Judiciai District. 3	-	ioo. Oioai	OTOOK, E	igie, Lake, c	Jannine				1					_	
					Lá	aw									
Agency Receiving					Enforc	ement				Domestic					
Funds/Project Title/	Fund	Date								Violence &		l			
Project Code (Victim	(VA	Grant	Duration	5.4.			General	Domestic		Sexual	01 11 11 11 11	Restitution		Tota	l Project
Services VS, Training T,	or or	Went into	of	D.A.'s	Dallas	OF:	Victim	Violence	Sexual	Assault	Child Victim		045		•
Equipment E)	LE)	Effect	Grant	Office	Police	Sheriff	Services	Programs	Assault	Programs	Programs	Programs	Other	A	ward
Advocates for Victims of															
Assault /Crisis Intervention/															
VS	VA	01/01/06	12 mos							\$ 47,000				\$	47,000
Advocates of Lake															
County/Advocate Program/VS	VA	01/01/06	12 mos							\$ 45,000				\$	45,000
oounty// taroouto : rogianiii ro		0 11 0 11 0 0								ψ .0,000		†		_	.0,000
C.A.S.A. of the Continental															
Divide/Same/VS	VA	01/01/06	12 mos								\$ 13,000)		\$	13,000
Clear Creek Cty															
Advocates/Same/VS	VA	01/01/06	12 mos							\$ 47,000				\$	47,000
District Atty's Office Resource															
Project/Victim Resource Project/VS	VA	01/01/06	12 mos	\$ 64,375										\$	64,375
1 Tojeda v o	٧/١	01/01/00	12 11103	Ψ 04,070										Ψ	04,070
Eagle County Sheriff's															
Office/Victim Services Unit/VS	VA	01/01/06	12 mos			\$ 18,613								\$	18,613
NW Colorado Legal Services/															
Kids At Risk/VS	VA	01/01/06	12 mos							\$ 10,000				\$	10,000
The Resource Center/Advocate Program/VS	VA	01/01/06	12 mos							\$ 17,000				\$	17,000
Contenauvocate r Togram/V3	٧٨	0 1/0 1/00	12 11103							Ψ 17,000				Ψ	17,000
Valley View															
Hospital/S.A.N.E./VS	VA	01/01/06	12 mos						\$ 8,000					\$	8,000
TOTAL BY CATEGORY				\$ 64,375	e	\$ 18,613	¢	\$ -	· \$ 8,000	\$ 166,000	\$ 13,000	•	. \$	- \$	269,988
TOTAL BY CATEGORY				φ 04,3/5	Ф -	Φ 10,013	ф -	Ф	- φ 8,000	φ 100,000	φ 13,000	Φ -	Φ	- Т	∠09,988

PROJECTS AND SERVICES RECEIVING VICTIM ASSISTANCE AND LAW ENFORCEMENT (VALE) FUNDING

			oon, Lagio,												
Agency Receiving						aw cement				Domestic					
Funds/Training or	Fund	Dates of					1			Violence &					
Conference Attended/ Number of	(VA or	Conference or Training	Location of	D.A.'s			General Victim	Domestic Violence	Sexual	Sexual Assault	Child Victim	Restitution Collection			otal oject
Scholarships Awarded	LE)	Program	Training	Office	Police	Sheriff		Programs		Programs	Programs	Programs	Other		vard
	,	- 0										- 3			
Advocates for Victims of		Nov 13-15,													
Assault/COVA Conf./4	VA	2006	Keystone							\$ 760				\$	760
Advocates of Lake		Nov 13-15,													
County/COVA Conf./1	VA	2006	Keystone			-				\$ 190				\$	190
Clear Creek County Advocates/COVA Conf./4	VA	Nov 13-15, 2006	Keystone							\$ 760				\$	760
Advocates/COVA Com./4	٧٨	2000	Reystone		+					Ψ 700				Ψ	700
Eagle County Sheriff's		Nov 13-15.													
Office/COVA conf./4	VA	2006	Keystone			\$ 760								\$	760
Office of the District							1								
Office of the District Attorney, 5JD/COVA		Nov 13-15,													
Conf./4	VA	2006	Keystone	\$ 760)									\$	760
The Resource Center for															
Eagle County/COVA		Nov 13-15,													
Conf./4	VA	2006	Keystone							\$ 760				\$	760
TOTAL BY CATEGORY				\$ 760	\$ -	\$ 760	\$ -	\$ -	\$ -	\$ 2,470	\$ -	\$ -	\$ -	\$	3,990

Counties: Archuleta, La Plata, San Juan

Grant Awards Total: \$110,940

Training & Scholarships Total: \$0 *

GRAND TOTAL: \$110,940

^{*} An additional \$2,993 in training/conference scholarships was awarded out of the District Attorney's administrative funds.

Judicial District: 6 Counties: Archuleta, La Plata, San Juan

Agency Receiving						aw cement				Domestic					
Funds/Project Title/	Fund	Date			EIIIOIC	ement				Violence &					
Project Code (Victim	(VA	Grant	Duration				General	Domestic		Sexual		Restitution			
Services VS, Training T,	or	Went into	of	D.A.'s			Victim	Violence	Sexual	Assault	Child Victim				l Project
Equipment E)	LE)	Effect	Grant	Office	Police	Sheriff	Services	Programs	Assault	Programs	Programs	Programs	Other	Α	ward
6th Judicial District Atty Office, Victim Witness Unit,															
VA	VA	01/01/06	12 month	\$ 12,000										\$	12,000
Alternative Horizons.				,,,,,,										·	,
Alternative Horizons Victims															
Services; VS, T	VA	01/01/06	12 month					\$ 9,320						\$	9,320
Archuleta County Victim															
Services, ACVA Program, VA, T	VA	01/01/06	12 month				\$ 13,120							\$	13,120
Restorative Group							, , ,							·	-, -
Conferencing, Volunteer														_	
Training, Victim /Offender	VA	01/01/06	12 month				\$ 5,000							\$	5,000
Durango Counseling, Victim															
Assistance Counselor, VA	VA	01/01/06	12 month					\$ 6,850						\$	6,850
La Plata Family Center, Safe Exchange, Supervcised															
Visitation Program, VA, T	VA	01/01/06	12 month								\$ 12,750			\$	12,750
<u> </u>															·
La Plata Youth Services,															
Juvenile Diversion, VS, T	VA	01/01/06	12 month				\$ 8,000							\$	8,000
Pathfinder Clinic,															
Considerations Program, VS	VA	01/01/06	12 month					\$ 8,800						\$	8,800
Sexual Assault Services								, ,,,,,,						Ť	2,222
Organization, Sexual Assault															
Victim Services, VA, T,	VA	01/01/06	12 month						\$ 13,900					\$	13,900
Violence Prevention Coalition, Violence Against Women															
Project, VA, T, E	VA	01/01/06	12 month							\$ 5,200				\$	5,200
, , , ,										,=				·	-, ,,
Volunteers of America,															
Southwest Safehouse, VA	VA	01/01/06	12 month							\$ 15,000				\$	15,000
Womens Resource Center,															
Girls to Women, Women to	VA	01/01/06	12 manth								¢ 1000			e e	1 000
Girls Conference, T	VA	01/01/06	12 month								\$ 1,000			\$	1,000
TOTAL BY CATEGORY				\$ 12,000	\$ -	\$ -	\$ 26,120	\$ 24.970	\$ 13,900	\$ 20,200	\$ 13,750	\$ -	\$ -	\$	110,940

PROJECTS AND SERVICES RECEIVING VICTIM ASSISTANCE AND LAW ENFORCEMENT (VALE) FUNDING 2005 TRAINING/CONFERENCES SUMMARY Counties: Archuleta, La Plata, San Juan 2005 TRAINING/CONFERENCES SUMMARY La Plata, San Juan 2005 TRAINING/CONFERENCES SUMMARY

Agency Receiving						aw ement				Domestic				
Funds/Training or Conference Attended/ Number of Scholarships Awarded	Fund (VA or LE)	Dates of Conference or Training Program	Location of Training	D.A.'s Office	Police	Sheriff	General Victim Services	Domestic Violence Programs	Sexual Assault	Violence & Sexual Assault Programs	Child Victim Programs	Restitution Collection Programs	Other	Total Project Award
None														\$ -
														\$ -
														\$ -
														\$ -
														\$ -
TOTAL BY CATEGORY				\$ -	\$ -	\$ -	\$ -	\$ -	\$ -	\$ -	\$ -	\$ -	\$ -	\$ -

Counties: Delta, Gunnison, Hinsdale, Montrose, Ouray, San Miguel

Grant Awards Total: \$188,273

Training & Scholarships Total: \$1,500

GRAND TOTAL: \$189,773

Judicial District: 7 Counties: Delta, Gunnison, Hinsdale, Montrose, Ouray, San Miguel

					1.0	aw									
Agency Receiving Funds/Project Title/ Project Code (Victim Services VS, Training T,	Fund (VA or	Date Grant Went into	Duration of	D.A.'s		ement	General Victim	Domestic Violence	Sexual	Domestic Violence & Sexual Assault	Child Victim	Restitution Collection		Total	Project
Equipment E)	LE)	Effect	Grant	Office	Police	Sheriff	Services	Programs	Assault	Programs	Programs	Programs	Other	Av	vard
7th JD Probation/Wages for Victim Services Coordinator/VS	VA	01/01/06	12 months				\$ 15,000							\$	15,000
CASA of the 7th JD/To fund a portion of the Volunteer Coordinator/VS	VA	01/01/06	12 months								\$ 8,000			\$	8,000
CASA of the 7th Judicial District - Voices for Children/Computer/E	VA	07/01/06	6 months								\$ 890			\$	890
Child Advocacy Ctr/ Personnel Costs & Supplies & Operating exp/VS	VA	01/01/06	12 months								\$ 15,000			\$	15,000
Delta Montrose Youth Services-Partners/ Mentoring/VS	VA	01/01/06	12 months								\$ 7,500			\$	7,500
Delta Police Dept./Victim Advocate Program/VS	VA	01/01/06	12 months		\$ 15,000									\$	15,000
Delta-Montrose Free Legal Services/Free Legal Services/VS	VA	01/01/06	12 months				\$ 2,000							\$	2,000
Gunnison County Sheriff's Office/Victim Services Project/VS	VA	01/01/06	12 months			\$ 9,000								\$	9,000
Hinsdale County Sheriff's Office/Digital Cameras and Digital Recorders/E	LE	07/01/06	6 months			\$ 2,000								\$	2,000
Jubilee House of Gunnison County/Ind. & Group Counseling/VS	VA	01/01/06	12 months							\$ 8,000				\$	8,000
Montrose County Sheriff's Office/Digital Cameras/E	LE	07/01/06	6 months			\$ 995								\$	995
NW Colorado Legal Services/DV Protection Project/VS	VA	01/01/06	12 months					\$ 7,500						\$	7,500

Judicial District: 7 Counties: Delta, Gunnison, Hinsdale, Montrose, Ouray, San Miguel

		,		i, i iiriodalo,		,		-							
Agency Receiving						aw cement				Domestic					
Funds/Project Title/ Project Code (Victim Services VS, Training T, Equipment E)	Fund (VA or LE)	Date Grant Went into Effect	Duration of Grant	D.A.'s Office	Police	Sheriff	General Victim	Domestic Violence	Sexual	Violence & Sexual Assault	Child Victim		Other		al Project Award
Office of the District Attorney, 7th Judicial District/Refreshments for	LE)	Ellect	Grant	Office	Police	Sheriii	Services	Programs	Assault	Programs	Programs	Programs	Other		Awaru
Training/T	VA	07/01/06	6 months	\$ 400										\$	400
Office of the District Attorney/Partial CVC & VALE Admin. Wages/VS	VA	01/01/06	12 months	\$ 41,000										\$	41,000
San Miguel Resource Center/Computers and Technical Assistance/E	VA	07/01/06	6 months							\$ 1,888				\$	1,888
San Miguel Resource Center/Direct Services/VS	VA	01/01/06	12 months							\$ 18,000				\$	18,000
Tri County Resource Ctr/Advocacy for Victims of DV and Sex Assault/VS	VA	01/01/06	12 months							\$ 25,000				\$	25,000
Uncompahgre Volunteer Legal Aid/DV Protection Project/VS	VA	01/01/06	12 months					\$ 7,500						\$	7,500
VA-06-023/Delta Montrose Youth Services - Partners of Delta, Montrose and Ouray/ Computers/E	VA	07/01/06	6 months								\$ 3,600			\$	3,600
TOTAL BY CATEGORY				\$ 41,400	\$ 15,000	\$ 11,995	\$ 17,000	\$ 15,000	\$ -	\$ 52,888	\$ 34,990	\$ -	- \$	- \$	188,273

PROJECTS AND SERVICES RECEIVING VICTIM ASSISTANCE AND LAW ENFORCEMENT (VALE) FUNDING

2006 TRAINING/CONFERENCES SUMMARY
Counties: Delta, Gunnison, Hinsdale, Montrose, Ouray, San Miguel

January 1 - December 31, 2006

Agency Receiving					Enfo	Law rcement				Domestic					
Funds/Training or Conference Attended/ Number of Scholarships Awarded	Fund (VA or LE)	Dates of Conference or Training Program	Location of Training	D.A.'s Office	Police	e Sheriff	General Victim Services	Domestic Violence Programs	Sexual Assault	Violence & Sexual Assault Programs	Child Victim Programs	Restitution Collection Programs	Other	Pr	Fotal roject ward
Montrose County Sheriff's Office/COVA Conference/2	VA	Nov. 12-15, 2006	Keystone, CO			\$ 1,000								\$	1,000
Montrose Police Dept./COVA Conference/1	VA	Nov. 12-15, 2006	Keystone, CO		\$ 5	00								\$	500
TOTAL BY CATEGORY				\$ -	\$ 5	00 \$ 1,00	0 \$ -	. \$ -	\$ -	\$ -	\$ -	\$ -	- \$	- \$	1,500

Counties: Jackson, Larimer

Grant Awards Total: \$669,193

Training & Scholarships Total: \$1,800

GRAND TOTAL: \$670,993

Judicial District: 8 Counties: Jackson, Larimer

		aoo. oaono	· · · · , _ · · · · · · · · · ·											
Agency Receiving Funds/Project Title/ Project Code (Victim Services VS, Training T, Equipment E)	Fund (VA or LE)	Date Grant Went into Effect	Duration of Grant	D.A.'s Office		aw cement Sheriff	General Victim Services	Domestic Violence Programs	Sexual Assault	Domestic Violence & Sexual Assault Programs	Child Victim Programs	Restitution Collection Programs	Other	Project vard
Alternatives to Violence, Inc./Domestic Violence Advocacy Project/VS,E	VA	07/01/05	18 mos.					\$ 38,400						\$ 38,400
Big Thompson Full Power/Victim Services/VS	VA	07/01/05	18 mos.				\$ 8,000							\$ 8,000
ChildSafe Sexual Abuse Treatment Center/ChildSafe Sexual Abuse Treatment Program (CSATP)/VS	VA	07/01/05	18 mos.								\$ 41,667			\$ 41,667
ChildSafe Sexual Abuse Treatment Center/Project for Healthy Adolescent Sexual Expression (PHASE)/VS	VA	07/01/05	18 mos.								\$ 31,066			\$ 31,066
Court Appointed Special Advocate, Inc. of Larimer County (CASA)/CASA/VS	VA	07/01/05	18 mos.								\$ 34,333			\$ 34,333
Court Appointed Special Advocate, Inc. of Larimer County (CASA)/Harmony House Visitation Centers/VS	VA	07/01/05	18 mos.								\$ 33,733			\$ 33,733
Crossroads Safehouse/Domestic Violence Legal Advocacy Project/VS	VA	07/01/05	18 mos.					\$ 26,867			, ,,,,,			\$ 26,867
Eighth Judicial District/Asst. Collections Investigator and Collection Clerk Positions/VS	VA	07/01/05	18 mos.									\$ 65,027		\$ 65,027
Estes Valley Victim Advocates, Inc./Crime Victim Crisis Advocacy and Supportive Services/VS	VA	07/01/05	18 mos.				\$ 25,000							\$ 25,000
Fort Collins Police Services/Victim Services Team/VS,T	VA	07/01/05	18 mos.		\$ 23,333									\$ 23,333
Larimer County Child Advocacy Center, Inc./Victim Advocacy/VS	VA	07/01/05	18 mos.								\$ 60,000			\$ 60,000

Judicial District: 8 Counties: Jackson, Larimer

Agency Receiving Funds/Project Title/ Project Code (Victim Services VS, Training T,	Fund (VA or	Date Grant Went into	Duration of	D.A.'s		aw cement	General Victim	Domestic Violence	Sexual	Domestic Violence & Sexual Assault	Child Victim	Restitution Collection		Total	Project
Equipment E)	LE)	Effect	Grant	Office	Police	Sheriff	Services	Programs	Assault	Programs	Programs	Programs	Other	A	ward
Larimer County Department of Human Services/Ongoing Child Protection/VS	VA	07/01/05	18 mos.								\$ 34,267			\$	34,267
Larimer County Partners, Inc./One-to-one Mentoring for "At-Risk" Youth/VS,E	VA	07/01/05	18 mos.								\$ 13,733			\$	13,733
Larimer County Sheriff's Office/Victim Response Assistant Coordinator Position and Benefits/	VA	07/01/05	18 mos.			\$ 20,000								\$	20,000
Lutheran Family Services of Colorado/Fostering Family Strengths Prevention of Child Abuse Program/VS,E,T	VA	07/01/05	18 mos.			Ψ 20,000					\$ 32,167			\$	32,167
Namaqua Center/Healing Arts Therapy Program/VS	VA	07/01/05	18 mos.								\$ 17,067			\$	17,067
Office of the District Attorney, 8th Judicial District/Felony Victim Witness Specialists/VS	VA	07/01/05	18 mos.	\$ 82,000										\$	82,000
Project Self-Sufficiency/ Services for Victims of Domestic Violence/VS	VA	07/01/05	18 mos.					\$ 16,000						\$	16,000
SAVA (Sexual Assault Victim Advocate) Center/Direct Service Program/VS,E	VA	07/01/05	18 mos.						\$ 33,333					\$	33,333
Thompson School District/Child Assault Protection Skills (CAPS)/VS	VA	07/01/05	18 mos.								\$ 9,867			\$	9,867
Turning Point Center for Youth and Family Development, Inc./Girls Residential Treatment Services/VS	VA	07/01/05	18 mos.								\$ 23,333			\$	23,333
TOTAL BY CATEGORY				\$ 82,000	\$ 23,333	\$ 20,000	\$ 33,000	\$ 81,267	\$ 33,333	\$ -	\$ 331,233	\$ 65,027	\$	- \$	669,193

Judicial District: 8 Counties: Jackson, Larimer

Agency Receiving						aw cement				Domestic					
Funds/Training or Conference Attended/ Number of Scholarships Awarded	Fund (VA or LE)	Dates of Conference or Training Program	Location of Training	D.A.'s Office	Police	Sheriff	General Victim Services	Domestic Violence Programs	Sexual Assault	Violence & Sexual Assault Programs	Child Victim Programs	Restitution Collection Programs	Other	To Proj Awa	ect
Fort Collins Police Services/COVA Conference/2	VA	Nov 12-15, 2006	Keystone, CO		\$ 900					Ţ.	Ţ			\$	900
Poudre School District, SART Peers/COVA Conference/1	VA	Nov 12-15, 2006	Keystone, CO						\$ 900					\$	900
TOTAL BY CATEGORY				\$ -	\$ 900	\$ -	\$ -	\$ -	\$ 900	\$ -	\$ -	\$ -	\$ -	\$	1,800

Counties: Garfield, Pitkin, Rio Blanco

Grant Awards Total: \$261,311

Training & Scholarships Total: \$7,000

GRAND TOTAL: \$268,311

Judicial District: 9 Counties: Garfield, Pitkin, Rio Blanco

		ioo. oaime	, r rerent,											
Agency Receiving Funds/Project Title/ Project Code (Victim Services VS, Training T, Equipment E)	Fund (VA or LE)	Date Grant Went into Effect	Duration of Grant	D.A.'s Office		aw cement Sheriff	General Victim Services	Domestic Violence Programs	Sexual Assault	Domestic Violence & Sexual Assault Programs	Child Victim Programs	Restitution Collection Programs	Other	Project ward
9th Judicial District/ Restitution Collections for Victims/VS	VA	07/01/05	18 months							<u> </u>	-	\$ 12,802		\$ 12,802
9th Judicial Probation Department/Victim Emphathy & Impact Training/T	VA	07/01/06	7 months				\$ 3,465							\$ 3,465
Advocate Safehouse Project/ASP Supplemental Victim Services Project/VS	VA	07/01/06	7 months							\$ 10,000				\$ 10,000
Advocate Safehouse Project/ASP Victim Services Project/VS	VA	07/01/05	18 months							\$ 26,667				\$ 26,667
Advocate Safehouse Project/Ending Violence Against Women's Act/T **	VA	07/01/06	7 months							\$ 8,312				\$ 8,312
Alpine Legal Services/ Legal Aide for Victims of DV Crimes and Others/VS	VA	07/01/05	18 months					\$ 21,667						\$ 21,667
Garfield County Sheriff Office/Victim Assistance Training and Services/T	VA	07/01/06	7 months			\$ 2,192								\$ 2,192
Garfield County Sheriff's Office/Victim Advocate Program/VS	VA	07/01/05	18 months			\$ 16,667								\$ 16,667
Garfield Probation Department/Victim Assistance Coordinator/VS	VA	07/01/05	18 months				\$ 7,745							\$ 7,745
Glenwood Springs Police Department/Preventing Violence in our Schools/T	LE	07/01/06	7 months		\$ 3,990									\$ 3,990
New Castle Police Department/Investigative Equipment Upgrade/E	LE	07/01/06	7 months		\$ 944									\$ 944
Office of the District Attorney/Victim Witness Assistance Program/VS	VA	07/01/05	18 months	\$ 100,000										\$ 100,000
Rangely Victim Services, Inc./Victim Services/ Safehouse/VS	VA	07/01/06	7 months					\$ 3,000						\$ 3,000

Judicial District: 9 Counties: Garfield, Pitkin, Rio Blanco

Agency Receiving					_	aw cement				Domestic					
Funds/Project Title/ Project Code (Victim Services VS, Training T, Equipment E)	Fund (VA or LE)	Date Grant Went into Effect	Duration of Grant	D.A.'s Office	Police	Sheriff	General Victim Services	Domestic Violence Programs	Sexual Assault	Violence & Sexual Assault Programs	Child Victim Programs	Restitution Collection Programs	Other		l Project ward
RESONSE Help for Battered Women/Victim Advocacy/VS	VA	07/01/05	18 months							\$ 10,000				\$	10,000
Snowmass Village Police Department/Victim Rights and Assistance Brochure Project/VS	LE	07/01/06	7 months		\$ 2,193									\$	2,193
Valley View Hospital/ Sexual Assault Nurse Examiner Program/VS	VA	07/01/05	18 months						\$ 26,667					\$	26,667
Yourth Zone/Adoclescent Assitance Program /VS	VA	07/01/06	7 months								\$ 5,000			\$	5,000
TOTAL BY CATEGORY				\$ 100,000	\$ 7,127	\$ 18,859	\$ 11,210	\$ 24,667	\$ 26,667	\$ 54,979	\$ 5,000	\$ 12,802	\$	- \$	261,311

PROJECTS AND SERVICES RECEIVING VICTIM ASSISTANCE AND LAW ENFORCEMENT (VALE) FUNDING 2006 TRAINING/CONFERENCES SUMMARY Counties: Garfield, Pitkin, Rio Blanco 2006 TRAINING/CONFERENCES SUMMARY

Judiciai District. 9		ico. Carnola,	FILKIII, KIU	Dianio											
A see see De seisie se						aw .				D					
Agency Receiving Funds/Training or	Fund	Dates of			Enforc	ement				Domestic Violence &					
Conference Attended/	(VA	Conference	Location				General	Domestic		Sexual		Restitution		To	otal
Number of	or	or Training	of	D.A.'s			Victim	Violence	Sexual	Assault	Child Victim	Collection			oject
Scholarships Awarded	LE)	Program	Training	Office	Police	Sheriff	Services	Programs	Assault	Programs	Programs	Programs	Other	Aw	/ard
Advocate Safehouse Project/COVA/1	VA	11/12/06	Keystone							\$ 500				\$	500
<u> </u>	VA	11/12/00	Reyslone							\$ 500				φ	500
Aspen Police Department/COVA/1	VA	11/12/06	Keystone		\$ 500									\$	500
Basalt Police															
Department/COVA/1	VA	11/12/06	Keystone		\$ 500									\$	500
Family Visitors															
Program/COVA/1	VA	11/12/06	Keystone								\$ 500			\$	500
		44440400													
Meeker Safhouse/COVA/1	VA	11/12/06	Keystone					\$ 500						\$	500
Office of the District															
Attorney/COVA/1	VA	11/12/06	Keystone	\$ 500										\$	500
Parachute Police Department/COVA/1	VA	11/12/06	Keystone		\$ 500									\$	500
	VA	11/12/00	Reystone		φ 500									φ	300
Pitkin County Sheriff's Office /COVA/1	VA	11/12/06	Keystone			\$ 500								\$	500
Rangely District	771	11/12/00	regotorie			Ψ 000								Ψ	000
Hospital/COVA/1	VA	11/12/06	Keystone				\$ 500							\$	500
Rangely Police															
Department/COVA/1 Rangely Victim Services/	VA	11/12/06	Keystone		\$ 500									\$	500
COVA/2	VA	11/12/06	Keystone					\$ 1,000						\$	1,000
Rio Blanco Dept of Social		444000	17												500
Services/COVA/1	VA	11/12/06	Keystone								\$ 500			\$	500
Sex Offense Resource	\/A	44/40/00	Kayatan -											_	500
Services/COVA/1	VA	11/12/06	Keystone						\$ 500	1				\$	500
TOTAL BY CATEGORY				\$ 500	\$ 2,000	\$ 500	\$ 500	\$ 1,500	\$ 500	\$ 500	\$ 1,000	\$ -	\$ -	\$	7,000

Counties: Pueblo

Grant Awards Total: \$277,443

Training & Scholarships Total: \$12,251*

GRAND TOTAL: \$289,694

^{*} An additional \$4,730 in training/conference scholarships was awarded out of the District Attorney's administrative funds.

Judicial District: 10 Counties: Pueblo

Judiciai District. 10	Oodin	ies. Puebi	<u> </u>												
Agency Receiving						aw cement				Domestic					
Funds/Project Title/	Fund	Date	.					- ··		Violence &		5			
Project Code (Victim	(VA	Grant	Duration				General	Domestic		Sexual		Restitution		T-4-	l Dania at
Services VS, Training T,	or	Went into	of	D.A.'s			Victim	Violence	Sexual	Assault	Child Victim	Collection			l Project
Equipment E)	LE)	Effect	Grant	Office	Police	Sheriff	Services	Programs	Assault	Programs	Programs	Programs	Other	A	ward
10th Judicial Probation (Victim															
Assistance Program) VS	VA	01/01/06	12 mos				\$28,759							\$	28,759
ACOVA (A Community	٧/١	0 1/0 1/00	12 11103				Ψ20,700							Ψ	20,700
Organization for Victim															
Assistance VS	VA	01/01/06	12 mos			\$21,373								\$	21,373
	٧٨	0 1/0 1/00	12 11103			φ21,373								Ψ	21,373
CASA of Pueblo (Court															
Appointed Special Advocates)															
VS	VA	01/01/06	12 mos								\$25,000			\$	25,000
0-410															
Catholic Charities (Counseling Services for Victims of Crime)															
VS	VA	01/01/06	12 mos					\$10,000						\$	10,000
VS	VA	0 1/0 1/06	12 11108					\$10,000						Ф	10,000
Child Advocacy Center (Child															
Abuse Advocacy) VS	VA	01/01/06	12 mos								\$15,000			\$	15,000
ribade riavedacy) ve	• • • • • • • • • • • • • • • • • • • •	01/01/00	12 11100								ψ10,000				10,000
Colorado Legal Services															
(Permanent Restraining															
Orders) VS	VA	01/01/06	12 mos					\$25,000						\$	25,000
District Attorney's Office															
(Victim Assistance)															
vs	VA	01/01/06	12 mos	\$52,075										\$	52,075
Pueblo Rape Crisis Services				,,,,,											,
(Victim Advocacy Program)															
VS	VA	01/01/06	12 mos						\$30,000					\$	30,000
***	٧,٠	0 170 1700	12 11100						ψ00,000					Ψ	00,000
Pueblo Senior Safety TRIAD															
(Senior Victim Program) VS	VA	01/01/06	12 mos				\$5,736							\$	5,736
	٧٨	3 1/3 1/00	12 11103				ψυ, ε ου							Ψ	3,730
Pueblo Suicide Prevention															
Center (Victims Outreach Program) VS	VA	01/01/06	12 mos				\$7,000							\$	7,000
i logialli) Vo	٧٨	01/01/00	12 11105				Ψ1,000							Ψ	1,000
YWCA Family Crisis Shelter															
(Emergency Shelter & Crisis															
Intervention for Battered															
Women & Children)															
vs	VA	01/01/06	12 mos					\$57,500						\$	57,500
TOTAL BY CATEGORY				\$ 52,075	\$ -	\$ 21,373	\$ 41,495	\$ 92,500	\$ 30,000	\$ -	\$ 40,000	\$ -	\$ -	\$	277,443
					•	, ,	. ,	,			,				, -

PROJECTS AND SERVICES RECEIVING VICTIM ASSISTANCE AND LAW ENFORCEMENT (VALE) FUNDING 2006 TRAINING/CONFERENCES SUMMARY Counties: Pueblo January 1 - December 31, 2006

Judicial District: 10 Counties: Pueblo

Agency Receiving Funds/Training or	Fund	Dates of				aw ement				Domestic Violence &					
Conference Attended/	(VA	Conference	Location				General	Domestic		Sexual		Restitution		Т	otal
Number of	or	or Training	of	D.A.'s			Victim	Violence	Sexual	Assault	Child Victim	Collection			roject
Scholarships Awarded	LE)	Program	Training	Office	Police	Sheriff	Services	Programs	Assault	Programs	Programs	Programs	Other	A	ward
10th Judicial Probation/COVA Conference/4	VA	11/12-15/06	Keystone, CO.				\$2,035							\$	2,035
Comerence/4	VA	11/12-13/00	CO.				φ2,033							φ	2,033
ACOVA (A Community Organization for Victim Asistance)/COVA Conference/2	VA	11/12-15/06	Keystone, CO.				\$700							\$	700
Catholic Charities/COVA Conference/2	VA	11/12-15/06	Keystone, CO.				\$665							\$	665
District Attorney/COVA Conference/4	VA	11/12-15/06	Keystone, CO.	\$2,400										\$	2,400
Rape Crisis Services/COVA Conference/2	VA	11/12-15/06	Keystone, CO.						\$845					\$	845
Senior Safety TRIAD/COVA Conference/6	VA	11/12-15/06	Keystone, CO.				\$4,264							\$	4,264
YWCA Family Crisis							, , ,							·	, -
Shelter/COVA Conference/2	VA	11/12-15/06	Keystone, CO.					\$ 1,342						\$	1,342
TOTAL BY CATEGORY				\$ 2,400	\$ -	\$ -	\$ 7,664	\$ 1,342	\$ 845	\$ -	\$ -	\$ -	\$ -	\$	12,251

Counties: Chaffee, Custer, Fremont, Park

Grant Awards Total: \$195,253

Training & Scholarships Total: \$20,367*

GRAND TOTAL: \$215,620

^{*} An additional \$2,791 in training/conference scholarships was awarded out of the District Attorney's administrative funds.

Judicial District: 11 Counties: Chaffee, Custer, Fremont, Park

Judicial District. 11	000	doo. Ondin	oo, oaotoi	, i icilioni,	uni.									
Agency Receiving Funds/Project Title/ Project Code (Victim Services VS, Training T, Equipment E)	Fund (VA or LE)	Date Grant Went into Effect	Duration of Grant	D.A.'s Office	-	ement Sheriff	General Victim Services	Domestic Violence Programs	Sexual Assault	Domestic Violence & Sexual Assault Programs	Child Victim Programs	Restitution Collection Programs	Other	l Project ward
11th JD DA Office - V/W Advocates for Fremont, Chaffee, Park/VS	VA	01/01/06	12 months	\$ 20,199										\$ 20,199
11th JD DA Office - V/W Coordinator/VS	VA	01/01/06	12 months	\$ 37,190										\$ 37,190
11th JD-Probation Dept Victim Services Program/VS	VA	01/01/06	12 months				\$ 6,005							\$ 6,005
Alliance Against Domestic Abuse/VS	VA	01/01/06	12 months							\$ 19,321				\$ 19,321
Canon City Police Department - Victim Assistance Unit/VS	VA	01/01/06	12 months		\$ 13,005									\$ 13,005
Chaffee County Sheriff's Office-Victim Assistance Program/VS	VA	01/01/06	12 months			\$ 11,486								\$ 11,486
Colorado Legal Services - Victims Legal Assistance Project/VS	VA	01/01/06	12 months					\$ 15,000						\$ 15,000
Custer County Sheriff's Office - Victim Advocate Support/VS	VA	01/01/06	12 months			\$ 3,020								\$ 3,020
Family Crisis Services, Inc Assist. victims of DV and SA /VS	VA	01/01/06	12 months							\$ 12,246				\$ 12,246
Fremont County Sheriff's Office - Victim Assistance Unit/VS	VA	01/01/06	12months			\$ 16,387								\$ 16,387
Fremont County Sheriff's Office- Investigators Helping Victims/E	LE	01/01/06	12 months			\$ 1,295								\$ 1,295
Park County Crisis Center VA Emergency Funds/VS	VA	11/01/06	12 months				\$ 6,030							\$ 6,030
Park County Crisis Center/VS	VA	01/01/06	12 months				\$ 12,433							\$ 12,433
Park County Sheriff's Office - VA Emergency Funds/VS	VA	11/01/06	12 months			\$ 3,200								\$ 3,200

Judicial District: 11 Counties: Chaffee, Custer, Fremont, Park

Agency Receiving					1	aw ement				Domestic				
Funds/Project Title/ Project Code (Victim Services VS, Training T, Equipment E)	Fund (VA or LE)	Date Grant Went into Effect	Duration of Grant	D.A.'s Office	Police	Sheriff	General Victim Services	Domestic Violence Programs	Sexual Assault	Violence & Sexual Assault Programs	Child Victim Programs	Restitution Collection Programs		al Project Award
Park County Sheriff's Office - Victim Services Program/VS	VA	01/01/06	12 months			\$ 13,436								\$ 13,436
Platte Canyon HS-VA Emergency Funds/VS	VA	11/01/06	12months				\$ 5,000							\$ 5,000
TOTAL BY CATEGORY				\$ 57,389	\$ 13,005	\$ 48,824	\$ 29,468	\$ 15,000	\$ -	\$ 31,567	\$ -	\$ -	\$ -	\$ 195,253

Judicial District: 11 Counties: Chaffee, Custer, Fremont, Park

Agency Receiving Funds/Training or Conference Attended/ Number of Scholarships Awarded	Fund (VA or LE)	Dates of Conference or Training Program	Location of Training	D.A.'s Office	La Enforce Police		General Victim Services	Domestic Violence Programs	Sexual Assault	Domestic Violence & Sexual Assault Programs	Child Victim Programs	Restitution Collection Programs	Other	Pr	otal oject vard
11th JD Probation Depart/COVA Conference/4	VA	11/12-15/06	Keystone, CO				\$ 1,900							\$	1,900
Alliance Against Domestic Abuse/COVA Conference/2	VA	11/12-15/06	Keystone, CO							\$ 1,263				\$	1,263
Canon City Police Department/COVA Conference/4	VA	11/12-15/06	Keystone, CO		\$ 2,240									\$	2,240
Chaffee County Sheriff's Department/COVA Conference/2	VA	11/12-15/06	Keystone, CO			\$ 1,160								\$	1,160
DA Office 11th JD/COVA Conference/4	VA	11/12-15/06	Keystone, CO	\$ 2,561										\$	2,561
Family Crisis Services, Inc./COVA Conference/2	VA	11/12-15/06	Keystone, CO							\$ 1,296				\$	1,296
Florence Police Department/COVA Conference/2	VA	11/12-15/06	Keystone, CO		\$ 1,401									\$	1,401
Fremont County Sheriff's Office/COVA Conference/3	VA	11/12-15/06	Keystone, CO			\$ 1,937								\$	1,937
Park County Crisis Center/ COVA Conference/ 4	VA	11/12-15/06	Keystone, CO							\$ 1,843				\$	1,843
Park County Sheriff's Office/COVA Conference/8	VA	11/12-15/06	Keystone, CO			\$ 2,946								\$	2,946
Rocky Mountain Behavioral Health/COVA Conference/4	VA	11/12-15/06	Keystone, CO					\$ 1,820						\$	1,820
TOTAL BY CATEGORY				\$ 2,561	\$ 3,641	\$ 6,043	\$ 1,900	\$ 1,820	\$ -	\$ 4,402	\$ -	\$ -	\$ -	\$	20,367

Counties: Alamosa, Conejos, Costilla, Mineral, Rio Grande, Saguache

Grant Awards Total: \$114,000

Training & Scholarships Total: \$0

GRAND TOTAL: \$114,000

Judicial District: 12 Counties: Alamosa, Conejos, Costilla, Mineral, Rio Grande, Saguache

			, C C C	jos, Costilia	,	rao Grane	io, cagaai	3110	T .			ī			
					La	aw									
Agency Receiving					Enford	cement				Domestic					
Funds/Project Title/	Fund	Date								Violence &					
Project Code (Victim	(VA	Grant	Duration				General	Domestic		Sexual		Restitution			
Services VS, Training T,	or	Went into	of	D.A.'s			Victim	Violence	Sexual	Assault	Child Victim			Tota	al Project
Equipment E)	LE)	Effect	Grant	Office	Police	Sheriff	Services	Programs	Assault	Programs	Programs	Programs	Other		Award
Equipment 2)		Liioot	Ordine	011100	1 01100	Crioriii	00111000	1 rogramo	71000011	rrogramo	rrogramo	rrogramo	0 11101	+	waia
12 JD Dristrict Courts,															
Collections Program VS	VA	01/01/06	12 mos									\$ 26,000	o l	\$	26,000
12JD Probation Dept., Victim															
Advocate Program VS	VA	01/01/06	12 mos				\$ 8,000							\$	8,000
	_														
Alamosa County Sheriif's															
Office, Victim Response Unit															
VS	VA	01/01/06	12 mos			\$ 12,000								\$	12,000
DA's Office, Victim/Witness															
Assistance Program VS	VA	01/01/06	12 mos	\$ 44,000										\$	44,000
Assistance Flogram v3	VA	01/01/00	12 11105	\$ 44,000									1	φ	44,000
SLV Immigrant Resource															
Center Por Ti Misma															
Program VS	VA	01/01/06	12 mos				\$ 5,250							\$	5,250
1 10g.u 10	• • • • • • • • • • • • • • • • • • • •	0.110.1100					Ψ 0,200							+	0,200
SLV Mental Health Center -															
Alternatives to Violence															
Program VS	VA	01/01/06					\$ 3,000							\$	3,000
SLV Regional Medical Center,															
SANE Program VS	VA	01/01/06	12 mos						\$ 5,250					\$	5,250
										1					
SLV Victim Offender										1					
Reconciliation Program VS	VA	01/01/06	12 mos				\$ 3,000							\$	3,000
reconciliation Program v5	٧A	01/01/06	12 11105				φ 3,000			-		-	1	φ	3,000
Tu Casa, Inc. DV & SA															
services VS	VA	01/01/06	12 mos							\$ 7,500			1	\$	7,500
										, ,,,,,,		1			.,,,,,
TOTAL BY CATEGORY				\$ 44,000	\$ -	\$ 12,000	\$ 19,250	\$ -	\$ 5,250	\$ 7,500	\$ -	\$ 26,000	\$ -	\$	114,000

PROJECTS AND SERVICES RECEIVING VICTIM ASSISTANCE AND LAW ENFORCEMENT (VALE) FUNDING

2006 TRAINING/CONFERENCES SUMMARY
Counties: Alamosa, Conejos, Costilla, Mineral, Rio Grande, Saguache

January 1 - December 31, 2006

Agency Receiving					La Enforc	aw ement				Domestic				
Funds/Training or	Fund	Dates of								Violence &				
Conference Attended/	(VA	Conference	Location				General	Domestic		Sexual		Restitution		Total
Number of	or	or Training	of	D.A.'s			Victim	Violence	Sexual	Assault	Child Victim	Collection		Project
Scholarships Awarded	LE)	Program	Training	Office	Police	Sheriff	Services	Programs	Assault	Programs	Programs	Programs	Other	Award
None														\$ -
														\$ -
														\$ -
														\$ -
														Ψ
														\$ -
														Φ -
														\$ -
TOTAL BY CATEGORY				\$ -	\$ -	\$ -	\$ -	\$ -	\$ -	\$ -	\$ -	\$ -	\$ -	\$ -

Counties: Kit Carson, Logan, Morgan, Phillips, Sedgwick, Washington, Yuma

Grant Awards Total: \$217,410

Training & Scholarships Total: \$0

GRAND TOTAL: \$217,410

Judicial District: 13 Counties: Kit Carson, Logan, Morgan, Phillips, Sedgwick, Washington, Yuma

Judiciai District. 13	0 0 0	100. 141. 00	iroon, Loge	ari, iviorgari,	i illinpo, c	ocagwion,	vvaoriirige	on, rama	<u> </u>	1	T	1	 	1	
					La	aw									
Agency Receiving					Enforcement					Domestic					
Funds/Project Title/	Fund	Date								Violence &					
Project Code (Victim	(VA	Grant	Duration				General	Domestic		Sexual		Restitution			
Services VS, Training T,	or	Went into	of	D.A.'s			Victim	Violence	Sexual	Assault	Child Victim	Collection		Tota	I Project
Equipment E)	LE)	Effect	Grant	Office	Police	Sheriff	Services	Programs	Assault	Programs	Programs	Programs	Other	Α	ward
13th JD Probation/VS															
	VA	07/01/05	18 months				\$ 10,073							\$	10,073
CASA/VS							. ,							1	
	VA	07/01/05	18 months								\$ 5,000			\$	5,000
DA - Victim Services/VS															
	VA	07/01/05	18 months	\$ 70,667										\$	70,667
Help for Abused Partners/VS	٧٨	07701703	10 111011(113	Ψ 10,001										Ψ	70,007
ricip for Abasea Farthers, vo															
	VA	07/01/05	18 months					\$ 13,500						\$	13,500
High Plains Sexual Assault	• • • •	0.70.700	10 111011110					ψ .σ,σσσ						+ -	.0,000
Ctr/VS															
	VA	07/01/05	18 months						\$ 13,580					\$	13,580
Kit Carson Co. Sheriff's									, ,,,,,,,					1	-,
Office/VS	١/٨	07/04/05	40			ф 0.477									0.477
Lacar Ca Chariffa Offica MC	VA	07/01/05	18 months			\$ 9,477								\$	9,477
Logan Co. Sheriff's Office/VS															
Manage On Objectifie	VA	07/01/05	18 months			\$ 19,843								\$	19,843
Morgan Co. Sheriff's Office/VS															
	VA	07/01/05	18 months			\$ 18,450								\$	18,450
Phillips Co. Sheriff's Office/VS															
	VA	07/01/05	18 months			\$ 10,077								\$	10,077
SHARE, Inc./VS															
	VA	07/01/05	18 months							\$ 23,610)			\$	23,610
Sterling P.D./Digital															
Cameras/E	LE	07/01/05	18 months		\$ 1,333									\$	1,333
Washington Co. Sheriff's				_		_									
Office/VS) / A	07/04/05	40 41		Φ 0.007										0.00
Wray P.D./DV/SA	VA	07/01/05	18 months		\$ 6,687						1			\$	6,687
Investigative Training/T															
	LE	07/01/05	18 months		\$ 1,847									\$	1,847
Yuma Co. Sheriff Office/VS															
	VA	07/01/05	18 months		\$ 13,266									\$	13,266
									l .	l .	1.	ĺ .	1.	1.	
TOTAL BY CATEGORY				\$ 70,667	\$ 23,133	\$ 57,847	\$ 10,073	\$ 13,500	\$ 13,580	\$ 23,610	\$ 5,000	\$	- \$	- \$	217,410

PROJECTS AND SERVICES RECEIVING VICTIM ASSISTANCE AND LAW ENFORCEMENT (VALE) FUNDING

2006 TRAINING/CONFERENCES SUMMARY January 1 - December 31, 2006 Counties: Kit Carson, Logan, Morgan, Phillips, Sedgwick, Washington, Yuma

Agency Receiving Funds/Training or	Fund	Dates of			La Enforc	aw ement				Domestic Violence &				
Conference Attended/	(VA	Conference	Location	D A I-			General	Domestic	0	Sexual	Obild Mistins	Restitution		Total
Number of Scholarships Awarded	or LE)	or Training Program	of Training	D.A.'s Office	Police	Sheriff	Victim Services	Violence Programs	Sexual Assault	Assault Programs	Child Victim Programs	Collection Programs	Other	Project Award
	·													
None														\$ -
														\$ -
														\$ -
														\$ -
														\$ -
				_	_									
														\$ -
TOTAL BY CATEGORY				\$ -	\$ -	\$ -	\$ -	\$ -	\$ -	\$ -	\$ -	\$ -	\$ -	\$ -

14th Judicial District

Counties: Grand, Moffat, Routt

Grant Awards Total: \$268,526

Training & Scholarships Total: \$4,700

GRAND TOTAL: \$273,226

Judicial District: 14 Counties: Moffat, Routt, Grand

		ico. Mone	-, ,												
						aw									
Agency Receiving Funds/Project Title/	Fund	Date			Enforc	ement				Domestic Violence &					
Project Code (Victim	(VA	Grant	Duration				General	Domestic		Sexual		Restitution			
Services VS, Training T,	or	Went into	of	D.A.'s			Victim	Violence	Sexual	Assault	Child Victim			Total	Project
Equipment E)	LE)	Effect	Grant	Office	Police	Sheriff	Services	Programs	Assault	Programs	Programs	Programs	Other		ward
14th Judidical District Attorney	VA	01/01/06	12 months	\$ 84,147										\$	84,147
Advocates Victim Assistance															
Team-Grand	VA	01/01/06	12 months							\$ 42,000				\$	42,000
Advocates Against Battering &															
Abuse- Routt	VA	01/01/06	12 months							\$ 33,000				\$	33,000
Advocates-Crisis Support															
Services-Craig	VA	01/01/06	12 months							\$ 46,000				\$	46,000
Granby Police DeptGrand	VA	01/01/06	12 months		\$ 5,309									\$	5,309
Handar Ballas Bank Bank		04/04/00	40		6 4000										4.000
Hayden Police Dept Routt	VA	01/01/06	12 months		\$ 1,630									\$	1,630
Mountain Family Center- Grand	VA	01/01/06	12 months				\$ 7,000							\$	7,000
Granu	VA	01/01/00	12 1110111115				\$ 7,000							φ	7,000
NW Co Visiting Nurses Assoc - Routt, Moffat	VA	01/01/06	12 months							\$ 18,000				\$	18,000
routt, Monat	*/*	01/01/00	12 monato							Ψ 10,000				<u> </u>	10,000
NW Colo Legal Services	VA	01/01/06	12 months					\$ 16,000						\$	16,000
<u> </u>								,						T .	-,
Partners in Paut County															
Partners in Routt County- Routt	VA	01/01/06	12 months								\$ 15,440			\$	15,440
															,
TOTAL BY CATEGORY				\$ 84,147	\$ 6,939	\$ -	\$ 7,000	\$ 16,000	\$ -	\$ 139,000	\$ 15,440	\$ -	\$ -	\$	268,526
									ı				<u> </u>	<u> </u>	

PROJECTS AND SERVICES RECEIVING VICTIM ASSISTANCE AND LAW ENFORCEMENT (VALE) FUNDING 2005 TRAINING/CONFERENCES SUMMARY Counties: Moffat, Routt, Grand January 1 - December 31, 2005

Judicial District: 14

Agency Receiving Funds/Training or	Fund	Dates of			La Enforc	aw ement				Domestic Violence &					
Conference Attended/ Number of	(VA or	Conference or Training	Location of	D.A.'s			General Victim	Domestic Violence	Sexual	Sexual Assault	Child Victim	Restitution Collection		Р	Γotal roject
Scholarships Awarded	LE)	Program	Training	Office	Police	Sheriff	Services	Programs	Assault	Programs	Programs	Programs	Other	Α	ward
Advocates Against Battering and Abuse	VA	11/1-3/06	Denver							\$ 1,000				\$	1,000
Advocates Crisis Support Services	VA	01/08/06	Craig							\$ 1,200				\$	1,200
Craig mental Health/COVA/1	VA	11/12/06	Keystone				\$ 500							\$	500
Craig Police Dept./COVA/1	VA	11/12/06	Keystone		\$ 500									\$	500
Mountain Family Center/COVA/1	VA	11/12/06	Keystone				\$ 500							\$	500
NW Colorado Legal Services/COVA/1	VA	11/12/06	Keystone					\$ 500						\$	500
Partners in Routt/COVA/1	VA	11/12/06	Keystone								\$ 500			\$	500
TOTAL BY CATEGORY				\$ -	\$ 500	\$ -	\$ 1,000	\$ 500	\$ -	\$ 2,200	\$ 500	\$ -	\$ -	\$	4,700

15th Judicial District

Counties: Baca, Cheyenne, Kiowa, Prowers

Grant Awards Total: \$103,528

Training & Scholarships Total: \$5,351*

GRAND TOTAL: \$108,879

^{*} An additional \$14,392 in training/conference scholarships was awarded out of the District Attorney's administrative funds.

Judicial District: 15 Counties: Baca, Cheyenne, Kiowa, Prowers

Agency Receiving						aw cement				Domestic				
Funds/Project Title/ Project Code (Victim Services VS, Training T, Equipment E)	Fund (VA or LE)	Date Grant Went into Effect	Duration of Grant	D.A.'s Office	Police	Sheriff	General Victim Services	Domestic Violence Programs	Sexual Assault	Violence & Sexual Assault Programs	Child Victim Programs	Restitution Collection Programs	Other	l Project ward
District Attorney's Office VS/T/E	VA	01/01/06	1 Year	\$ 13,000										\$ 13,000
Domestic Safety Resource/VS/T/E	VA	01/01/06	1 Year							\$ 82,393				\$ 82,393
Lamar Police Department/VS/T/E	VA	01/01/06	1 Year		\$ 8,135									\$ 8,135
TOTAL BY CATEGORY				\$ 13,000	\$ 8,135	\$ -	\$ -	\$ -	\$ -	\$ 82,393	\$ -	\$ -	\$ -	\$ 103,528

Judicial District: 15 Counties: Baca, Cheyenne, Kiowa, Prowers

		loo. Baoa, o	- , ,	1	1						I		ı	ı	1		
Agency Receiving		5				L Enfor	aw ceme	nt				Domestic					
Funds/Training or Conference Attended/	Fund (VA	Dates of Conference	Location						General	Domestic		Violence & Sexual		Restitution		To	tal
Number of	or	or Training	of	D.A.'s					Victim	Violence	Sexual	Assault	Child Victim	Collection		Pro	ject
Scholarships Awarded	LE)	Program	Training	Office	F	Police	SI	neriff	Services	Programs	Assault	Programs	Programs	Programs	Other	Awa	ard
Baca County Sheriff's		11/12/06 -	Keystone,														
Office/COVA/1	VA	11/15/06	CO				\$	265								\$	265
Cheyenne County Sheriff's		11/12/06 -	Keystone,														
Office/COVA/3	VA	11/15/06	CO				\$	825								\$	825
Domestic Safety	.,,	11/12/06 -	Keystone,													Φ.	4 000
Resource/COVA/2	VA	11/15/06	CO									\$ 1,306				\$	1,306
Kiowa County Sheriff's Office/COVA/3	\/A	11/12/06 - 11/15/06	Keystone, CO				_	570								•	F70
Office/COVA/3	VA	11/15/06	CO				\$	570								\$	570
Lamar Police Department/ COVA/9	VA	11/12/06 - 11/15/06	Keystone, CO		\$	2,385										\$:	2,385
-	,,,,				Ť	_,000											
TOTAL BY CATEGORY				\$ -	\$	2,385	\$	1,660	\$ -	\$ -	\$ -	\$ 1,306	\$ -	\$ -	\$ -	\$	5,351

16th Judicial District

Counties: Bent, Crowley, Otero

Grant Awards Total: \$95,064

Training & Scholarships Total: \$0

GRAND TOTAL: \$95,064

Judicial District: 16 Counties: Bent, Crowley, Otero

Agency Receiving						aw cement				Domestic				
Funds/Project Title/ Project Code (Victim Services VS, Training T, Equipment E)	Fund (VA or LE)	Date Grant Went into Effect	Duration of Grant	D.A.'s Office	Police	Sheriff	General Victim Services	Domestic Violence Programs	Sexual Assault	Violence & Sexual Assault Programs	Child Victim Programs	Restitution Collection Programs	Other	l Project ward
16th Judicial District/ District Attorney/Victim Assistance Program	VA	7/1/2006	18 Months	\$ 45,426				J			J	J		\$ 45,426
16th Judicial District/ Probation/Victim Witness Coordinator	VA	7/1/2006	18 Months				\$ 15,638							\$ 15,638
Arkansas Valley Resource Center	VA	7/1/2006	18 Months					\$ 34,000						\$ 34,000
TOTAL BY CATEGORY				\$ 45,426	\$ -	\$ -	\$ 15,638	\$ 34,000	\$ -	\$ -	\$ -	\$ -	\$ -	\$ 95,064

Judicial District: 16 Counties: Bent, Crowley, Otero

Agency Receiving Funds/Training or	Fund	Dates of				aw ement				Domestic Violence &				
Conference Attended/ Number of	(VA or	Conference or Training	Location of	D.A.'s	Dalias	Ch a wiff	General Victim	Domestic Violence	Sexual	Sexual Assault	Child Victim	Restitution Collection	Othor	Total Project
Scholarships Awarded	LE)	Program	Training	Office	Police	Sheriff	Services	Programs	Assault	Programs	Programs	Programs	Other	Award
None														\$ -
														\$ -
														\$ -
														\$ -
TOTAL BY CATEGORY				\$ -	\$ -	\$ -	\$ -	\$ -	\$ -	\$ -	\$ -	\$ -	\$ -	\$ -

17th Judicial District

Counties: Adams, Broomfield

Grant Awards Total: \$821,364

Training & Scholarships Total: \$6,600

GRAND TOTAL: \$827,964

Judicial District: 17 Counties: Adams, Broomfield

1779 Jud Dist Combined	oddiciai District. 17		ics. / taari	,											
Project Code (Victim Services No. Training T Capital Code (Victim Se		Fund	Date												
Services VS, Training T, Equipment Community Com	1			Duration				General	Domestic				Restitution		Total
Equipment S C C C C C C C		,			D A 'o					Sovual		Child Viotim			
1777 July Dist CASA Fregram VA						Dalias	Ch a wiff							Othor	
Program Various Program Various Vari		LE)	Епест	Grant	Опісе	Police	Sneriff	Services	Programs	Assault	Programs	Programs	Programs	Otner	Award
S															
17th Jud Dist Combined															
Count Clerk's Office: Collection Investigation VA O1/01/06 12 months \$ 97.866 \$97.	VS	VA	01/01/06	12 months								\$ 42,280			\$42,280
17th Jul Dist Probation Dept: VA	17th Jud Dist Combined Court Clerkf's Office: Collection Investigation														
Victim Services Program VS	Program VS	VA	01/01/06	12 months									\$ 97,866		\$97,866
Victim Services Program VS															
Pin Jud District - DA Office: Pate Valley Children's	17th Jud Dist Probation Dept: Victim Services Program VS	VA	01/01/06	12 months				\$ 4.738							\$4.738
Palet Valley Children's								,							, ,
Emergency Shelfer Services VA	Platte Valley Children's Alliance VS	VA	01/01/06	12 months	\$ 41,234										\$41,234
Emergency Shelfer Services VA	ACCESS Housing, Inc:														
VA															
Adams County Sheriff's Office: Victim Advocate Program VS Alternatives to Family Violence: Victim Services VA O1/01/06 12 months \$ 43,977 Alternatives to Family Violence: Victim Services VA O1/01/06 12 months \$ 92,800 \$ 90,000 \$ 90	vs	VA	01/01/06	12 months					\$ 32.145						\$32.145
Alternatives to Family	Adams County Sheriff's								-						4 - 1 · · · ·
Alternatives to Family //olence: Victim Services VS VA 01/01/06 12 months VA 01/01/06 VA 01/01/06 12 months VA 01/01/06 VA 01/			04/04/00	40 "											0.40.077
VA 01/01/06 12 months		VA	01/01/06	12 months			\$ 43,977								\$43,977
Asian Pacific Development Center: Victim Assistance Program VS VA 01/01/06 12 months \$ 10,000 \$10,0	Violence: Victim Services														
Center: Victim Assistance	VS	VA	01/01/06	12 months					\$ 92,800						\$92,800
Center: Victim Assistance	Asian Daoifia Davalanment														
Program VS	-														
Carbonified Police Department: Victim Services VA 01/01/06 12 months \$ 39,989		١/٨	01/01/06	12 months				\$ 10,000							\$10,000
Department: Victim Services		VA	0 1/0 1/00	12 1110111115				Φ 10,000							\$10,000
Unit VS															
Catholic Charities: Victim Assistance Program VS VA 01/01/06 12 months \$ \$54,391 \$ \$54,391 \$ \$ \$54,391 \$ \$ \$54,391 \$ \$ \$ \$54,391 \$ \$ \$ \$ \$54,391 \$ \$ \$ \$ \$ \$ \$ \$ \$ \$ \$ \$ \$ \$ \$ \$ \$ \$ \$		١/٨	04/04/06	10		ф 20.000									#20.000
Assistance Program VS	Unit VS	VA	01/01/06	12 months		\$ 39,989									\$39,989
Development Center: Coloardo Anti-Violence Program VS	Catholic Charities: Victim														
Coloardo Anti-Violence	Assistance Program VS	VA	01/01/06	12 months				\$ 54,391			<u> </u>				\$54,391
Program VS	Development Center:														
Commerce City Police Department: Victim Services Unit VS VA VA VA VA VA VA VA VA VA	Coloardo Anti-Violence														
Commerce City Police Department: Victim Services Unit VS VA VA VI/01/06 12 months \$ 2,300 Community Reach Center: Victim Counseling Program VS VA VA VA VA VA VA VI/01/06 12 months VA	Program VS	VA	01/01/06	12 months					\$ 4,827						\$4,827
Department: Victim Services	Commerce City Police														
Community Reach Center: Victim Counseling Program VS VA 01/01/06 12 months \$ 46,707 Comestic Violence Initiative for Women with Disabilities:	Department: Victim Services														
Community Reach Center: Victim Counseling Program VS VA 01/01/06 12 months \$ 46,707 Comestic Violence Initiative for Women with Disabilities:	Unit VS	VA	01/01/06	12 months		\$ 2,300									\$2,300
Victim Counseling Program VS VA 01/01/06 12 months \$ 46,707 Superitic Violence Initiative for Women with Disabilities:	Community Reach Center:					•									
VS VA 01/01/06 12 months \$ 46,707 \$ \$46,707 Domestic Violence Initiative for Women with Disabilities:	Victim Counseling Program														
for Women with Disabilities:	vs	VA	01/01/06	12 months				\$ 46,707							\$46,707
for Women with Disabilities:															
	Domestic Violence Initiative														
	for Women with Disabilities:														
Program Services VS VA 01/01/06 12 months \$5,000 \$5,000	Program Services VS	VA	01/01/06	12 months					\$ 5,000						\$5,000

Judicial District: 17 Counties: Adams, Broomfield

Judiciai District. 17	0 0 0	lies. Auaiii	0, 5,00,,,	no.a										
Agency Receiving Funds/Project Title/	Fund	Date			La Enforc					Domestic Violence &				-
Project Code (Victim	(VA	Grant	Duration				General	Domestic		Sexual		Restitution		Total
Services VS, Training T,	or	Went into	of	D.A.'s			Victim	Violence	Sexual	Assault	Child Victim	Collection		Project
Equipment E)	LE)	Effect	Grant	Office	Police	Sheriff	Services	Programs	Assault	Programs	Programs	Programs	Other	Award
Families of Homicide Victims & Missing Persons, Inc. : Cold Case Victim Assistance VS	VA	01/01/06	12 months				\$ 12,828							\$12,828
Federal Heights Police Department: Victim Services Unit VS	VA	01/01/06	12 months		\$ 23,816									\$23,816
Healthbridge Alliance: Secondary Trauma Resiliency Training Scholarships VS	VA	01/01/06	12 months										\$ 3,750	\$3,750
Project PAVE: Juvenile Victim Intervention Project VS	VA	01/01/06	12 months								\$ 6,235			\$6,235
Project Safeguard: 17th Jud Dist Domestic Violence Task Force VS	VA	01/01/06	12 months					\$ 800						\$800
Project Safeguard: Emergency Civicl Court Support Services VS	VA	01/01/06	12 months					\$ 60,960						\$60,960
Rape Assistance & Awareness Program: 17th Jud Dist Counseling Office VS	VA	01/01/06	12 months						\$ 28,332					\$28,332
Rape Assistance & Awareness Program: Rape Crisis Hotline Services VS	VA	01/01/06	12 months						\$ 15,600					\$15,600
St. Anthony Healthcare Foundation: 17th Jud Dist SANE Program VS	VA	01/01/06	12 months						\$ 47,347					\$47,347
The Denver Center for Crime Victims: Language Services for Victims VS	VA	01/01/06	12 months				\$ 40,000		,					\$40,000
Thornton / Northglenn Police Departments: Victim Services Unit VS	VA	01/01/06	12 months		\$ 50,000									\$50,000
WINGS Foundation, Inc.: Services for Survivors VS	VA	01/01/06	12 months							\$ 13,442				\$13,442
TOTAL BY CATEGORY				\$ 41,234	\$ 116,105	\$ 43,977	\$ 168,664	\$ 196,532	\$ 91,279	\$ 13,442	\$ 48,515	\$ 97,866	\$ 3,750	\$821,364

PROJECTS AND SERVICES RECEIVING VICTIM ASSISTANCE AND LAW ENFORCEMENT (VALE) FUNDING

Judicial District: 17

											-				
Agency Receiving Funds/Training or	Fund	Dates of	Lasatia		_	aw ement	0	Damadia		Domestic Violence &				T :	-1
Conference Attended/ Number of	(VA or	Conference or Training	Location of	D.A.'s			General Victim	Domestic Violence	Sexual	Sexual Assault	Child Victim	Restitution Collection		Tot Proj	
Scholarships Awarded	LE)	Program	Training	Office	Police	Sheriff	Services	Programs	Assault	Programs	Programs	Programs	Other	Awa	
17th Jud Dist CASA Program: Secondary Trauma Resiliency Training/1	VA	05/21/06	Indian Hills, CO								\$ 300			\$	300
17th Jud Dist Probation Department: COVA Conference/1	VA	11/13/06	Keystone, CO				\$ 300							\$	300
Alternatives to Family Violence: COVA Conference/1	VA	11/13/06	Keystone, CO					\$ 300						\$	300
Aurora Police Department: COVA Conference/1	VA	11/13/06	Keystone, CO		\$ 300									\$	300
Brighton Police Department: COVA Conference/1	VA	11/13/06	Keystone, CO		\$ 300									\$	300
Broomfield Police Department: COVA Conference/1	VA	11/13/06	Keystone, CO		\$ 300									\$	300
Catholic Charities: COVA Conference/1	VA	11/13/06	Keystone, CO				\$ 300							\$	300
Catholic Charities: Secondary Trauma Resiliency Training/1	VA	05/21/06	Indian Hills, CO				\$ 300							\$	300
Denver Center for Crime Victims: COVA Conference/1	VA	11/13/06	Keystone, CO				\$ 300							\$	300
District Attorney's Office: COVA Conference/1	VA	11/13/06	Keystone, CO	\$ 300										\$	300
Domestic Violence Initiative for Women with Disabilities: COVA Conference/1One	VA	11/13/06	Keystone, CO					\$ 300						\$	300
Domestic Violence Initiative for Women with Disabilities: Secondary Trauma Resiliency Training/1	VA	05/21/06	Indian Hills, CO					\$ 300						\$	300

PROJECTS AND SERVICES RECEIVING VICTIM ASSISTANCE AND LAW ENFORCEMENT (VALE) FUNDING 2006 TRAINING/CONFERENCES SUMMARY Counties: Adams, Broomfield Zerouties: Adams, Broomfield

Judicial District: 17

													1			
Agency Receiving Funds/Training or Conference Attended/ Number of Scholarships Awarded	Fund (VA or LE)	Dates of Conference or Training Program	Location of Training	D.A.'s Office	Enforce Police		General Victim Services	Domestic Violence Programs	Sexual Assault	Domestic Violence & Sexual Assault Programs	Child Victim Programs	Restitution Collection Programs	Ot	ther	To Pro Aw	ject
Families of Homicide Victims & Missing Persons, Inc.: COVA Conference/1	VA	11/13/06	Keystone,	011100	1 01100	GHOHII	\$ 300	- rogiamo	riodait	riogramo	riogramo	rrogramo			\$	300
Healthbridge Alliance: COVA Conference/1	VA	11/13/06	Keystone, CO										\$	300	\$	300
Mothers Against Drunk Driving: Secondary Trauma Resiliency Training/1	VA	09/21/06	Indian Hills, CO				\$ 300								\$	300
Northglenn Police Department: COVA Conference/1	VA	11/13/06	Keystone, CO		\$ 300										\$	300
Office of the District Attorney: Secondary Trauma Resiliency Training/1	VA	05/21/06	Indian Hills, CO	\$ 300											\$	300
Rape Assistance and Awareness Program: Secondary Trauma Resiliency Training/1	VA	05/21/06	Indian Hills,						\$ 300						\$	300
Thornton Police Department: COVA Conference/1	VA	11/13/06	Keystone, CO		\$ 300										\$	300
Westminster Police Department: COVA Conference/1	VA	11/13/06	Keystone, CO		\$ 300										\$	300
WINGS Foundation, Inc.: COVA Conference/1	VA	11/13/06	Keystone, CO						\$ 300						\$	300
WINGS Foundation, Inc.: Secondary Trauma Resiliency Training/1	VA	05/21/06	Indian Hills, CO						\$ 300						\$	300
TOTAL BY CATEGORY				\$ 600	\$ 1,800	\$ -	\$ 1,800	\$ 900	\$ 900	\$ -	\$ 300	\$ -	\$	300	\$	6,600

18th Judicial District

Counties: Arapahoe, Douglas, Elbert, Lincoln

Grant Awards Total: \$1,298,964

Training & Scholarships Total: \$37,837

GRAND TOTAL: \$1,336,801

			arioo, Boaç	, ,										
Agency Receiving Funds/Project Title/ Project Code (Victim Services VS, Training T, Equipment E)	Fund (VA or LE)	Date Grant Went into Effect	Duration of Grant	D.A.'s Office	La Enforc Police		General Victim Services	Domestic Violence Programs	Sexual Assault	Domestic Violence & Sexual Assault Programs	Child Victim Programs	Restitution Collection Programs	Other	Project ward
Advocates for Children/CASAs for Child Victims in the 18th Judicial District/VS	VA	07/01/06	12 months								\$ 56,580			\$ 56,580
AMEND, Inc./Victim Advocacy Services/VS	VA	07/01/06	12 months					\$ 11,155						\$ 11,155
Arapahoe County Court/ Restitution Collection Program/VS	VA	07/01/06	12 months									\$ 80,620		\$ 80,620
Arapahoe County Sheriff's Office/Victim Assistance Counselor/VS	VA	07/01/06	12 months			\$ 20,000								\$ 20,000
Arapahoe/Douglas Mental Health Network/Mental Health Servicces for Victims/VS	VA	07/01/06	12 months				\$ 18,000							\$ 18,000
Asian Pacific Development Center/Asian Victim Assistance Project/VS	VA	07/01/06	12 months				\$ 13,000							\$ 13,000
Aurora Mental Health Center/TRUST Project/VS	VA	07/01/06	12 months				\$ 36,000							\$ 36,000
Castle Rock Police Department/Victim's Assistance Coordinator Position/VS	VA	07/01/06	12 months		\$ 26,000									\$ 26,000
Catholic Charities Victim Assistance/VS	VA	07/01/06	12 months				\$ 58,250							\$ 58,250
Colorado Nonprofit Dev. Center/Colorado AntiViolence Program/VS	VA	07/01/06	12 months				\$ 5,907							\$ 5,907
Colorado Organization for Victim Assistance (COVA)/VS	VA	07/01/06	12 months				\$ 23,000							\$ 23,000
Community Alternatives, Inc./Victim Assistance Program/VS	VA	07/01/06	12 months					\$ 29,500						\$ 29,500
COVA/Assessment and Education Project Regarding VALE, Victim Compensation and COVA Programming/VS	VA	09/07/06	10 months				\$ 4,000							\$ 4,000

Agency Receiving Funds/Project Title/ Project Code (Victim Services VS, Training T,	Fund (VA or	Date Grant Went into	Duration of	D.A.'s		aw ement	General Victim	Domestic Violence	Sexual	Domestic Violence & Sexual Assault	Child Victim	Restitution Collection			al Project
Equipment E)	LE)	Effect	Grant	Office	Police	Sheriff	Services	Programs	Assault	Programs	Programs	Programs	Other	F	Award
Denver Center for Crime Victims/Languajes and Cultura: Services for Victims/VS	VA	07/01/06	12 months				\$ 22,500							\$	22,500
Domestic Violence Initiative for Women with Disabilities/VS	VA	07/01/06	12 months					\$ 8,000						\$	8,000
Douglas County Sheriff's Office/Revision and Printing of Victims Rights' Brochures/VS	VA	07/01/06	12 months			\$ 3,500								\$	3,500
Douglas County Sheriff's Office/Victim Advocate/VS	VA	07/01/06	12 months			\$ 30,000								\$	30,000
DOVE-Advocacy Services for Abused Deaf Women and Children/VS	VA	07/01/06	12 months					\$ 10,763						\$	10,763
Elbert County Sheriff's Office/Victim Assistance Program/VS	VA	07/01/06	12 months			\$ 44,943								\$	44,943
Englewood Department of Safety Services/Victim Witness Advocate/VS	VA	07/01/06	12 months		\$ 15,710									\$	15,710
Families of Homicide Victims and Missing Persons, Inc./Support Families of Cold Case Muder Victims/VS	VA	07/01/06	12 months				\$ 10,875							\$	10,875
Family Tree Inc., Karlis Family Center at Sungate/KIDS CONNECTION/VS	VA	07/01/06	12 months								\$ 7,500			\$	7,500
Gateway Battered Women's Services/ Nonresidential Counseling Program/VS	VA	07/01/06	12 months					\$ 122,359						\$	122,359
Glendale Police Department/Full Time Victim Assistance Coordinator/VS	VA	07/01/06	12 months		\$ 50,014									\$	50,014

Agency Receiving					La Enforc	aw ement				Domestic				
Funds/Project Title/ Project Code (Victim Services VS, Training T, Equipment E)	Fund (VA or LE)	Date Grant Went into Effect	Duration of Grant	D.A.'s Office	Police	Sheriff	General Victim Services	Domestic Violence Programs	Sexual Assault	Violence & Sexual Assault Programs	Child Victim Programs	Restitution Collection Programs	Other	l Project ward
Healing From the Heart/Moving Families Forward: Life After Victimization/VS	VA	07/01/06	12 months				\$ 20,000							\$ 20,000
Inter-Faith Community Services/Victim Assistance/VS	VA	07/01/06	12 months				\$ 49,750							\$ 49,750
Lincoln County Sheriff's Office/Victim Assistance/VS	VA	07/01/06	12 months			\$ 19,470								\$ 19,470
Littleton Police Department/Victim Assistance Program/VS	VA	07/01/06	12 months		\$ 16,771									\$ 16,771
Maria Droste Services of Colorado, Inc./Survivors Mental Health Program/VS	VA	07/01/06	12 months				\$ 19,000							\$ 19,000
Office of the District Attorney/Domestic Violence Fast Track Program/VS	VA	07/01/06	12 months	\$ 35,500										\$ 35,500
Office of the District Attorney/Victim Compensation Advocate/VS	VA	07/01/06	12 months	\$ 42,587										\$ 42,587
Office of the District Attorney/Victim Notification Courthouse Assistant/VS	VA	07/01/06	12 months	\$ 25,000										\$ 25,000
OutwardBoundWllderness/Sur vivors of Violence Recovery Program/VS	VA	07/01/06	12 months				\$ 22,416							\$ 22,416
Parker Police Department/Victim Services Coordinator/VS	VA	07/01/06	12 months		\$ 28,275									\$ 28,275
Project PAVE, Inc./Child and Youth Victims Project/VS	VA	07/01/06	12 months					_			\$ 15,000			\$ 15,000
Project Safeguard/Legal Advocate/Court Watch/Fatality Review/VS	VA	07/01/06	12 months					\$ 47,428						\$ 47,428

Agency Receiving Funds/Project Title/ Project Code (Victim Services VS, Training T, Equipment E)	Fund (VA or LE)	Date Grant Went into Effect	Duration of Grant	D.A.'s Office	La Enforc Police		General Victim Services	Domestic Violence Programs	Sexual Assault	Domestic Violence & Sexual Assault Programs	Child Victim Programs	Restitution Collection Programs	Other	al Project Award
Rape Assistance and Awareness Program/18th JD Counseling Office/VS	VA	07/01/06	12 months					J	\$ 62,400	_	J	J		\$ 62,400
Rape Assistance and Awareness Program/VS	VA	07/01/06	12 months						\$ 17,995					\$ 17,995
Sheridan Police Dept./Victim Advocate/vS	VA	07/01/06	12 months		\$ 40,000									\$ 40,000
SungateKids/Children's Advocate & Family Resources, Inc./VS	VA	07/01/06	12 months								\$ 63,500			\$ 63,500
The Women's Crisis & Family Outreach Center/Emergency Shelter Services/VS	VA	07/01/06	12 months					\$ 41,840						\$ 41,840
WINGS Foundations/WINGS Services for Survivors/VS	VA	07/01/06	12 months						\$ 23,856					\$ 23,856
TOTAL BY CATEGORY				\$ 103,087	\$ 176,770	\$ 117,913	\$ 302,698	\$ 271,045	\$ 104,251	\$ -	\$ 142,580	\$ 80,620	\$ -	\$ 1,298,964

Agency Receiving					La					Domestic					
Funds/Training or	Fund	Dates of			Enforc	ement				Violence &					
	Fund		1 4:				0	Damastia				Dantitution		l ₋ .	-4-1
Conference Attended/	(VA	Conference	Location	D A I-			General	Domestic	Carrial	Sexual	Obild Mistins	Restitution			otal
Number of	or LEV	or Training	of Tanimin a	D.A.'s	Dalias	Ob a wiff	Victim	Violence	Sexual	Assault	Child Victim	Collection	Other		oject
Scholarships Awarded	LE)	Program	Training	Office	Police	Sheriff	Services	Programs	Assault	Programs	Programs	Programs	Other	AV	vard
18th Judicial District/ COVA															
Academy/1	VA	7/10 to 7/14	Fort Collins	\$ 641										\$	641
18th Judicial District/															
VALE/5	VA	5/17 to 5/19	Vale	\$ 2,695										\$	2,695
ACSO/COVA/5	VA	11/12 to 11/15	Keystone			\$ 2,000								\$	2,000
Advocates for Children/															
Ages and Stages Social															
Screening	VA	03/03/07	Metro College								\$ 15			\$	15
Advocates for Children/															
COVA/1	VA	11/12 to 11/15	Keystone								\$ 400			\$	400
Advocates for Children/															
Office of the Child 2006															
Conference	VA	9/18 to 9/19	Broomfield								\$ 139			\$	139
Advocates for Children/															
Parents with Mild Cognitive															
Impairments/1	VA	02/10/07	Metro College								\$ 53			\$	53
Advocates for Children/															
The Quest for Reasonable															
Efforts	VA	6/30 to 7/1	Metro College								\$ 65			\$	65
Advocates for Chilldren/															
CASA Training/3	VA	10/07/07	Arvada								\$ 135			\$	135
AMEND/COVA/1	VA	11/12 to 11/15	Keystone					\$ 400						\$	400
APD/Secondary Trauma															
Resiliency Training/1	VA	4/4 to 4/6	Evergreen		\$ 315									\$	315
Asian Dacifia Davidana															
Asian Pacific Development Center/ COVA/1	VA	11/12 to 11/15	Keystone				\$ 564							\$	564
Aurora Mental Health/	٧٨	11/12 (0 11/13	regatorie				ψ 504			1				Ψ	JU4
Mental Status and Risk															
Assessments	VA	08/15/07	Denver				\$ 215							\$	215
Community Alternatives/							,								
COVA/4	VA	11/12 to 11/15	Keystone					\$ 1,600						\$	1,600
Community Alternatives/															
Secondary Trauma															
Resiliency Trauma	VA	7/26 to 7/28	Evergreen					\$ 315						\$	315
			Snowmass												
CRPD/CASCI/1	VA	8/23 to 8/26	Village		\$ 377					<u> </u>				\$	377
CRPD/COVA/5	VA	11/12 to 11/15	Kovetone		\$ 2,000									\$	2,000
CKFD/COVA/5	VA	11/12 to 11/15	Keystone		⊅ ∠,000			<u> </u>				<u> </u>		Φ	2,000

Judicial District. 10	0 0 0		oc, Douglas,															
Agency Receiving					La Enforc	aw	nt						Domestic					
Funds/Training or	Fund	Dates of			Lilloid	T	111						Violence &				ĺ	
Conference Attended/	(VA	Conference	Location					Gen	eral	Domest	ic		Sexual		Restitution		T.	otal
Number of	or	or Training	of	D.A.'s				Vic		Violenc		Sexual	Assault	Child Victim	Collection			oject
Scholarships Awarded	LE)	Program	Training	Office	Police	۹ ا	heriff	Serv	-	Program	-	Assault	Programs	Programs	Programs	Other		vard
Ocholarships Awarded	LL)	Trogram	Snowmass	Office	1 Olice	+ -	Helli	OCIV	1003	i iografi	13 /	Soduit	Trograms	1 Tograms	Trograms	Other		varu
DCSO/CASCI/1	VA	8/23 to 8/26	Village			\$	377										\$	377
DOGGI GAGGII I	٧٨	0/23 to 0/20	Village			Ψ	311								 		-	311
DCSO/COVA/5	VA	11/12 to 11/15	Keystone			\$	2,000										\$	2,000
Denver Center for Crime																		
Victims/COVA/2	VA	11/12 to 11/15	Keystone					\$	800								\$	800
Domestic Violence Initiative																		
for Women with																	ĺ	
Disabilities/COVA/2	VA	11/12 to 11/15	Keystone							\$ 8	300						\$	800
Douglas County High																		
School/Helping Children and Adolescents Cope																		
Grief/1	VA	8/7 to 8/10	Fort Collins											\$ 695			\$	695
Grien i	٧٨	0// 10 0/10	1 011 0011113			+								ψ 000	 		-	000
EBSO/COVA/3	VA	11/12 to 11/15	Keystone			\$	1,200										\$	1,200
Englewood Safety																		
Services/COVA/1	VA	7/26 to 7/28	Evergreen		\$ 315	5											\$	315
Families of Homicide																	ĺ	
Victims/Victim Assistance																	ĺ	
Volunteer Training/ 1	VA	9/14 to 10/26	Castle Rock					\$	254								\$	254
Family Tree House of																		
Hope/COVA/2	VA	11/12 to 11/15	Keystone											\$ 800	J		\$	800
Gateway Battered																		
Women's Shelter/																	ĺ	
Secondary Trauma																	ĺ	
Resiliencey Training/1	VA	4/4 to 4/6	Evergreen							\$ 3	315						\$	315
			Ü															
Glenwood PD/Secondary																	ĺ	
Trauma Resilency	VA	4/4 to 4/6	Evergroop		\$ 315												\$	215
Training/1	VA	4/4 (0 4/6	Evergreen		\$ 315	2											Φ.	315
GPD/COVA/4	VA	11/12 to 11/15	Keystone		\$ 1,600												\$	1,600
Greenwood Village																		
PD/COVA/1	VA	11/12 to 11/15	Keystone		\$ 400)					I						\$	400
Healing from the	\/A	44/40 +- 44/45	l/ a					Φ.	400									400
Heart/COVA/1	VA	11/12 to 11/15	Keystone			-		\$	400						├ ──	ļ	\$	400
Inter-Faith Community	١/٨	11/10 to 11/15	Kayatans					r.	400		I						•	400
Services/COVA/1	VA	11/12 to 11/15	Keystone			+		\$	400						 		\$	400
LCSO/COVA/3	VA	11/12 to 11/15	Keystone			\$	1,200										\$	1,200
	٧,,	12 10 1 1/10	· to you to no			Ψ	1,230							l			Ψ	.,_50

PROJECTS AND SERVICES RECEIVING VICTIM ASSISTANCE AND LAW ENFORCEMENT (VALE) FUNDING 2006 TRAINING/CONFERENCES SUMMARY Counties: Arapahoe, Douglas, Elbert, Lincoln 2006 TRAINING/CONFERENCES SUMMARY January 1 - December 31, 2006

Judicial District: 18

Judiciai District. To	Court	iles. Arapani	Je, Douglas	, Libert, L		1111											
Agency Receiving Funds/Training or Conference Attended/ Number of Scholarships Awarded	Fund (VA or LE)	Dates of Conference or Training Program	Location of Training	D.A.'s Office	P	La Enforc olice		Vio	neral ctim vices	Domestic Violence Programs	Sexual Assault	Domestic Violence & Sexual Assault Programs	Child Victim Programs	Restitution Collection Programs	Other	Pr	otal oject vard
Outward Bound/COVA/1	VA	11/12 to 11/15	Keystone					\$	400							\$	400
PPD/COVA/5	VA	11/12 to 11/15	Keystone		\$	2,000										\$	2,000
Probation Department/ COVA/3	VA	11/12 to 11/15	Keystone					\$	1,200							\$	1,200
Probation Department/ Secondary Trauma Resiliency Training/2	VA	7/26 to 7/28	Evergreen				_	\$	630							\$	630
Project PAVE/COVA/5	VA	11/12 to 11/15	Keystone										\$ 2,000	ı		\$	2,000
RAAP/COVA/1	VA	11/12 to 11/15									\$ 40	0				\$	400
SPD/CASCI/1	VA	8/23 to 8/26	Snowmass Village		\$	377										\$	377
SPD/COVA/5	VA	11/12 to 11/15	Keystone		\$	2,000										\$	2,000
Sungate/COVA/2	VA	11/12 to 11/15	Keystone										\$ 800	ı		\$	800
WINGS Foundation/ COVA/3	VA	11/12 to 11/15	Keystone								\$ 1,20	0				\$	1,200
Womens Crisis and Outreach/COVA/6	VA	11/12 to 11/15	Keystone							\$ 2,400)					\$	2,400
Womens Crisis and Outreach/Secondary Trauma Resiliency Training/2	VA	10/11 to 10/13	Evergreen							\$ 630						\$	630
TOTAL BY CATEGORY				\$ 3,336	\$	9,699	\$ 6,777	\$	4,863	\$ 6,460	\$ 1,60	0 \$ -	\$ 5,102	: \$ -	· \$ -	\$	37,837

19th Judicial District

Counties: Weld

Grant Awards Total: \$385,996

Training & Scholarships Total: \$10,000

GRAND TOTAL: \$395,996

Judicial District: 19 Counties: Weld

Judiciai District. 19	Oodin	ies. Weiu												
Agency Receiving Funds/Project Title/ Project Code (Victim Services VS, Training T, Equipment E)	Fund (VA or LE)	Date Grant Went into Effect	Duration of Grant	D.A.'s Office		ement Sheriff	General Victim Services	Domestic Violence Programs	Sexual Assault	Domestic Violence & Sexual Assault Programs	Child Victim Programs	Restitution Collection Programs	Other	Project ward
A Kid's Place/Training Equipment Enhancement/(E)	VA	02/12/06	2.5 mos								\$ 2,040			\$ 2,040
A Woman's Place/Project Upgrade to Safety/(T)	VA	02/12/06	2.5 mos					\$ 4,911						\$ 4,911
Area Agency on Ageing/ Weld County Long Term Care Ombudsman/ (VS, E)	VA	07/01/06	12 mos				\$ 8,500							\$ 8,500
CARE/The Safe Exchange Program/(VS)	VA	07/01/06	12 mos								\$ 2,862			\$ 2,862
CARE/The Safe Touch Program/(VS)	VA	07/01/06	12 mos								\$ 3,787			\$ 3,787
Colorado Legal Services, Greeley Office/Weld County Domestic Violence Protection Project/(VS)	VA	07/01/06	12 mos					\$ 18,696						\$ 18,696
Colorado Legal Services/ CLS Greeley Domestic Violence Grant/ (E)	VA	02/12/06	2.5 mos					\$ 4,490						\$ 4,490
District Attorney's Office/ Victim Witness Assistant Project/ (VS)	VA	07/01/06	12 mos	\$ 84,511										\$ 84,511
Greeley Police Department, Victim Assistance Unit/ Victim Assistance Program/ (VS)	VA	07/01/06	12 mos		\$ 20,637									\$ 20,637
Greeley Police Department/ Victim Assistance Unit/ (E)	VA	02/12/06	2.5 mos		\$ 5,000									\$ 5,000
Kersey Police Department/ Victim Witness Interview Room/ (E)	LE	02/12/06	2.5 mos		\$ 3,920									\$ 3,920
Kid's Place/Child Abuse Assessment Center & CASA of Weld County/(VS)	VA	07/01/06	12 mos								\$ 30,180			\$ 30,180
Nineteenth Judicial District Colorado Judicial Department/ Victim Assistance and Restitution Collections Project/ (VS)	VA	07/01/06	12 mos									\$ 33,910		\$ 33,910

Judicial District: 19 Counties: Weld

Agency Receiving Funds/Project Title/ Project Code (Victim Services VS, Training T, Equipment E)	Fund (VA or LE)	Date Grant Went into Effect	Duration of Grant	D.A.'s Office	Enforc Police	ement Sheriff	General Victim Services	Domestic Violence Programs	Sexual Assault	Domestic Violence & Sexual Assault Programs	Child Victim Programs	Restitution Collection Programs	Other	al Project Award
Nineteenth Judicial District/ Court Interpreter Equipment/ (E)	VA	02/12/06	2.5 mos				\$ 4,680							\$ 4,680
Partners/ Partner's victim Assistance Program- Mentoring for Youth, Victim Services-Restorative Justice Project/ (VS)	VA	07/01/06	12 mos								\$ 11,708			\$ 11,708
Sexual Assault Survivors, Inc./Sexual Assault Survivors/ (VS)	VA	07/01/06	12 mos						\$ 19,991					\$ 19,991
Sexual Assault Survivors, Inc./Victim Assistance/ (E)	VA	02/12/06	2.5 mos						\$ 4,400					\$ 4,400
Weld County Law Enforcement Victim Services Unit/ Family Friendly Resource Area/ (E)	VA	02/12/06	2.5 mos			\$ 2,458								\$ 2,458
Weld County Law Enforcement Victim Services Unit/Weld County Law Enforcement Victim Services/(VS)	VA	07/01/06	12 mos			\$ 65,208								\$ 65,208
Woman's Place/Domestic Violence Intervention/(VS)	VA	07/01/06	12 mos					\$ 54,107						\$ 54,107
TOTAL BY CATEGORY				\$ 84,511	\$ 29,557	\$ 67,666	\$ 13,180	\$ 82,204	\$ 24,391	\$ -	\$ 50,577	\$ 33,910	\$	\$ 385,996

Judicial District: 19 Counties: Weld

Agency Receiving					La Enforc					Domestic					
Funds/Training or Conference Attended/ Number of	Fund (VA or LE)	Dates of Conference or Training	Location of Training	D.A.'s Office	Police	Sheriff	General Victim Services	Domestic Violence	Sexual Assault	Violence & Sexual Assault	Child Victim	Restitution Collection	Other	Pr	otal oject ward
Scholarships Awarded	LE)	Program	Training	Office	Folice	SHEIIII	Services	Programs	Assault	Programs	Programs	Programs	Other	A	varu
A Kid's Place/COVA Conference/1	VA	11/11- 11/15/06	Keystone, CO								\$ 340			\$	340
A Woman's Place/COVA Conference/3	VA	11/11- 11/15/06	Keystone, CO					\$ 1,764						\$	1,764
District Attorney's Office, Victim Services/COVA Conference/ 4	VA	11/11- 11/15/06	Keystone, CO	\$ 2,094										\$	2,094
Greeley Police Department Victim Services Unit/COVA Conference/ 7	VA	11/11- 11/15/06	Keystone, CO		\$ 4,501									\$	4,501
Weld County Legal Services/COVA Conference/ 1	VA	11/11- 11/15/06	Keystone, CO				\$ 340							\$	340
Weld County Probation/COVA Conference/2	VA	11/11- 11/15/06	Keystone, CO				\$ 961							\$	961
TOTAL BY CATEGORY				\$ 2,094	\$ 4,501	\$ -	\$ 1,301	\$ 1,764	\$ -	\$ -	\$ 340	\$ -	\$ -	\$	10,000

20th Judicial District

Counties: Boulder

Grant Awards Total: \$383,838

Training & Scholarships Total: \$13,160*

GRAND TOTAL: \$396,998

^{*} An additional \$7,430 in training/conference scholarships was awarded out of the District Attorney's administrative funds.

Judicial District: 20 Counties: Boulder

Judiciai District. 20	Count	ies. bould	Ci											
Agency Receiving Funds/Project Title/ Project Code (Victim Services VS, Training T, Equipment E)	Fund (VA or LE)	Date Grant Went into Effect	Duration of Grant	D.A.'s Office		aw cement Sheriff	General Victim Services	Domestic Violence Programs	Sexual Assault	Domestic Violence & Sexual Assault Programs	Child Victim Programs	Restitution Collection Programs	Other	l Project ward
Blue Sky Bridge Child and Family Victim Services VS	VA	7/1/2005	18 mo.							- J	\$ 44,000			\$ 44,000
Boulder Co. Sheriff's Office Victim Asst. Program VS	VA	7/1/2005	18 mo.			\$ 33,333								\$ 33,333
Boulder County Legal Services D.V. Legal Protection Project VS	VA	7/1/2005	18 mo.					\$ 7,911						\$ 7,911
Boulder Police Department Victim Services Advocate Program VS	VA	7/1/2005	18 mo.		\$ 21,996									\$ 21,996
District Attorney's Office County Court Program VS	VA	7/1/2005	18 mo.	\$ 63,769										\$ 63,769
District Attorney's Office V/W Volunteer Coordinator VS	VA	7/1/2005	18 mo.	\$ 31,345										\$ 31,345
MESA Sexual Assault Client Services VS	VA	7/1/2005	18 mo.						\$ 57,333					\$ 57,333
Safe Shelter of St. Vrain Domestic Violence Rights and Service VS	VA	7/1/2005	18 mo.					\$ 56,667						\$ 56,667
Safehouse Progressive Alliance for Non Violence Emergency Shelter Crisis Invervention VS	VA	7/1/2005	18 mo.					\$ 54,000						\$ 54,000
Voices for Children Court Appointed Special AdvocatesVS	VA	7/1/2005	18 mo.								\$ 13,484			\$ 13,484
TOTAL BY CATEGORY				\$ 95,114	\$ 21,996	\$ 33,333	\$ -	\$ 118,578	\$ 57,333	\$ -	\$ 57,484	\$ -	\$ -	\$ 383,838

Judicial District: 20 Counties: Boulder

Agency Receiving Funds/Training or Conference Attended/ Number of	Fund (VA or	Dates of Conference or Training	Location of	D.A.'s	Enforc		General Victim	Domestic Violence	Sexual	Domestic Violence & Sexual Assault	Child Victim	Restitution Collection		Pro	otal oject
Scholarships Awarded	LE)	Program	Training	Office	Police	Sheriff	Services	Programs	Assault	Programs	Programs	Programs	Other	A۱	ward
Boulder County Sheriff's Office/ COVA Conference/14	VA	Nov-06	Keystone, CO			\$ 5,110								\$	5,110
Boulder Police Department/ COVA Conference/13	VA	Nov-06	Keystone, CO		\$ 3,890									\$	3,890
MESA/ COVA Conference/6	VA	Nov-06	Keystone, CO						\$ 2,470					\$	2,470
Safe Shelter of St. Vrain Valley/ COVA Conference/2	VA	Nov-06	Keystone, CO					\$ 730						\$	730
Safehouse of Boulder County/ COVA Conference/2	VA	Nov-06	Keystone, CO					\$ 960						\$	960
														•	10.100
TOTAL BY CATEGORY				\$ -	\$ 3,890	\$ 5,110	\$ -	\$ 1,690	\$ 2,470	\$ -	\$ -	\$ -	\$ -	\$	13,160

21st Judicial District

Counties: Mesa

Grant Awards Total: \$382,108

Training & Scholarships Total: \$8,739

GRAND TOTAL: \$390,847

Judicial District: 21 Counties: Mesa

		iles. Mesa													
Agency Receiving Funds/Project Title/ Project Code (Victim Services VS, Training T, Equipment E)	Fund (VA or LE)	Date Grant Went into Effect	Duration of Grant	D.A.'s Office		ew cement Sheriff	General Victim Services	Domestic Violence Programs	Sexual Assault	Domestic Violence & Sexual Assault Programs	Child Victim Programs	Restitution Collection Programs	Other		al Project Award
21st Judicial District Collections (VS)	VA	07/01/06	12 months									\$ 32,175		\$	32,175
CASA/Operating and Equipment (VS)	VA	07/01/06	12 months								\$ 47,990			\$	47,990
Center for Enriched Communication/Therapy (VS)	VA	07/01/06	12 months				\$ 18,266							\$	18,266
Colorado Legal Services/Operating and Equipment (VS)	VA	07/01/06	12 months					\$ 13,962						\$	13,962
District Attorney Victim Travel and Equipment (VS)	VA	07/01/06	12 months	\$8,642										\$	8,642
Hilltop - Latimer House/Operating (VS)	VA	07/01/06	12 months							\$ 66,339				\$	66,339
Intervention Operating (VS)	VA	07/01/06	12 months					\$ 11,955						\$	11,955
Marillac Clinic/Therapy (VS)	VA	07/01/06	12 months				\$ 25,000							\$	25,000
MCSO GJPD/Latimer House VINE (VS)	VA	07/01/06	12 months				\$ 8,275							\$	8,275
Partners/Child Abuse (VS)	VA	07/01/06	12 months								\$ 5,000			\$	5,000
Partners/Restitution (VS)	VA	07/01/06	12 months									\$ 30,000		\$	30,000
Pro bono Operating and Training (VS)	VA	07/01/06	12 months					\$ 18,000						\$	18,000
Western Slope Center for Children/Operating	VA	07/01/06	12 months								\$ 96,504			\$	96,504
TOTAL BY CATEGORY				\$ 8,642	\$ -	\$ -	\$ 51,541	\$ 43,917	\$ -	\$ 66,339	\$ 149,494	\$ 62,175	\$	- \$	382,108

Judicial District: 21 Counties: Mesa

Judiciai District. 21	OGGIN	ies. iviesa													
Agency Receiving Funds/Training or Conference Attended/ Number of Scholarships Awarded	Fund (VA or LE)	Dates of Conference or Training Program	Location of Training	D.A.'s Office	Law nforcer		General Victim Services	Domestic Violence Programs	Sexual Assault	Domestic Violence & Sexual Assault Programs	Child Victim Programs	Restitution Collection Programs	Other	Pı	⁻otal roject ward
CASA/Concrete Strategies in DV cases/1	VA	11/01-03/06	Denver	011100	 	Onomi	00111000	rogramo	riodali	riogramo	\$ 490	1 Togramo	31101	\$	490
District Attorney/Child Maltreatment	LE	04/24-26/06	Lakewood	\$ 550							·			\$	550
Fruita Police Dept/Child Maltreatment/1	LE	04/24-26/06	Lakewood		\$ 467									\$	467
Grand Jucntion Police Dept./Co. Assoc. Sex Crime Conference/2	LE	08/23-25/06	Snowmass		\$ 1,015									\$	1,015
Grand Junction Police Dept./Child Maltreatment/2	LE	04/24-26/06	Lakewood		\$ 684									\$	684
Grand Junction Police Dept./COVA/5	VA	11/12-15/06	Keystone		\$ 1,475									\$	1,475
Grand Junction Police Dept./Internet Safety	LE	10/02/06	Denver		\$ 374									\$	374
Grand Junction Police Dept./Rape Investigations/1	LE	09/06-07/06	Centennial		\$ 522									\$	522
Grand Junction Police Dept./WT Robbery Conference/2	LE	05/31/06- 06/02/06	Glenwood Springs		\$ 712									\$	712
Intervention/EVAW DV and SA Training/1	VA	10/24-25/06	Glenwood Springs				\$ 141							\$	141
Marillac Clinic/EMDR Training/1	VA	05/19-21-06	Boulder				\$ 500							\$	500
Palisade Police Dept./Child Maltreatment/2	LE	04/24-26/06	Lakewood		\$ 560									\$	560
Western Slope Center for Children/Co. Assoc Sex Crime Conference/3	VA	08/25-25/06	Snowmass								\$ 1,249			\$	1,249
TOTAL BY CATEGORY				\$ 550	\$ 5,809	\$ -	\$ 641	\$ -	\$ -	\$ -	\$ 1,739	\$ -	\$ -	\$	8,739

22nd Judicial District

Counties: Dolores, Montezuma

Grant Awards Total: \$84,000

Training & Scholarships Total: \$0*

GRAND TOTAL: \$84,000

^{*} An additional \$2,045 in training/conference scholarships was awarded out of the District Attorney's administrative funds.

Judicial District: 22 Counties: Dolores, Montezuma

Agency Receiving						aw ement				Domestic					
Funds/Project Title/ Project Code (Victim	Fund (VA	Date Grant	Duration				General	Domestic		Violence & Sexual	Child	Restitution			
Services VS, Training T,	or	Went into	of	D.A.'s			Victim	Violence	Sexual	Assault	Victim	Collection		Total	Project
Equipment E)	LE)	Effect	Grant	Office	Police	Sheriff	Services	Programs	Assault	Programs	Programs	Programs	Other	A	ward
Child Advocady Center/VS	VA	01/01/06	12 MON								\$ 10,000			\$	10,000
Cortez Pol. Dept./Victim Response/VS	VA	01/01/06	12 MON		\$ 20,000									\$	20,000
Cortez Police Dept./Victim Training/T	VA	01/01/06	12 MON		\$ 2,000									\$	2,000
District Attorney's Office/ Victim Witness Unit/VS	VA	01/01/06	12 MON	\$ 20,000										\$	20,000
Montezuma County Sheriff's Office/ Investigator Training/T	VA	01/01/06	12 MON			\$ 2,000								\$	2,000
Pathfinders, Inc./VS	VA	01/01/06	12 MON					\$ 2,500						\$	2,500
Renew, Inc./Victim Advocacy/VS	VA	01/01/06	12 MON							\$ 20,000				\$	20,000
Southwest Safehouse/VS	VA	01/01/06	12 MON							\$ 5,000				\$	5,000
VINE/District Attorney's Office/Victim Immediate Needs/VS	VA	01/01/06	12 MON	\$ 2,000										\$	2,000
Violence Prevention Coalition/T	VA	01/01/06	12 MON				\$ 500							\$	500
TOTAL BY CATEGORY				\$ 22,000	\$ 22,000	\$ 2,000	\$ 500	\$ 2,500	\$ -	\$ 25,000	\$ 10,000	\$ -	\$ -	\$	84,000

PROJECTS AND SERVICES RECEIVING VICTIM ASSISTANCE AND LAW ENFORCEMENT (VALE) FUNDING 2006 TRAINING/CONFERENCES SUMMARY Counties: Dolores, Montezuma January 1 - December 31, 2006

Judicial District: 22

Agency Receiving						aw ement				Domestic				
Funds/Training or Conference Attended/	Fund (VA	Dates of Conference	Location				General	Domestic		Violence & Sexual		Restitution		Total
Number of	or	or Training	of	D.A.'s			Victim	Violence	Sexual	Assault	Child Victim			Project
Scholarships Awarded	LE)	Program	Training	Office	Police	Sheriff	Services	Programs	Assault	Programs	Programs	Programs	Other	Award
None														\$ -
														\$ -
														\$ -
TOTAL BY CATEGORY				\$ -	\$ -	\$ -	\$ -	\$ -	\$ -	\$ -	\$ -	\$ -	\$ -	\$ -

105APPENDIX A

Listing of Individuals by Group

	PAGE
Local VALE Administrators	106
Judicial District Administrators	107



LOCAL VALE ADMINISTRATORS

First Judicial District

Ms. Kim Slaughter
District Attorney's Office
500 Jefferson County Parkway
Golden, CO 80401
(303) 271-6841
(303) 271-6785 (fax)
email: kslaught@jeffco.us

Second Judicial District
Mr. Steve Siegel
District Attorney's Office
201 W. Colfax, Dept. 801
Denver, CO 80202
(720) 913-9022
(720) 913-9035 (fax)
email: srs@denverda.org

Third Judicial District

Ms. Pattie Rowe
District Attorney's Office
500 S. Albert Ave., #1
Walsenburg, CO 81089
(719) 738-1510
(719) 738-1091 (fax)
e-mail: psrowe54@bresnan.net

Fourth Judicial District

Ms. Kelly Kissell
District Attorney's Office
105 East Vermijo, Suite 600
Colorado Springs, CO 80903
(719) 520-6051
(719) 520-6093 (fax)
email: KellyKissell@elpasoco.com

Fifth Judicial District
Mr. Joe Flannigan
District Attorney's Office
P.O. Box 2000
Georgetown, CO 80444
(303) 569-2567
(303) 569-2757 (fax)
email: jflannigan@da5.org

Sixth Judicial District
Ms. Jane Foy
District Attorney's Office
1060 E. Second Ave.
P.O. Drawer 3455
Durango, CO 81302
(970) 247-8850
(970) 259-0200 (fax)
email: Foyj@co.laplata.co.us

Seventh Judicial District

Ms. Donna Herod
District Attorney's Office
Montrose County Justice Center
1200 N. Grand Ave., Bin D
Montrose, CO 81401
(970) 252-4276
(970) 252-4270 (fax)
e-mail:
donna.herod@seventhdistrictda.com

Eighth Judicial District

Ms. Denise Newell
District Attorney's Office
201 LaPorte Ave. Suite 200
Ft. Collins, CO 80521
(970) 498-7281
(970) 498-7250 (fax)
email: newelldp@co.larimer.co.us

Ninth Judicial District

Ms. Judy Martin
District Attorney's Office
109 8th St., Suite 308
Glenwood Springs, CO 81601
(970) 945-8635 ext. 2350
(970) 945-1304 (fax)
e-mail: jumartin@9daco.org

Tenth Judicial District

Ms. Ellen Cooney
District Attorney's Office
701 Court Street
Pueblo, CO 81003
(719) 583-6030
(719) 583-6666 (fax)
email: cooneye@co.pueblo.co.us

Eleventh Judicial District

Ms. Barbara Topliss
District Attorney's Office
136 Justice Center Road, Room 203
Canon City, CO 81212
(719) 269-0170
(719) 269-0180 (fax)
e-mail: btopliss@da11thjd.org

Twelfth Judicial District
Ms. Carla Gomez
District Attorney's Office
426 San Juan Avenue
Alamosa, CO 81101
(719) 589-3691
(719) 589-2734 (fax)
e-mail: cgomez@da12.state.co.us

Thirteenth Judicial District

Ms. Karla Whitmore
District Attorney's Office
336 14th Street
Burlington, CO 80807
(719) 346-5247 ext. 15
(719) 346-9304 (fax)
email:
kwhitmore@13thdistrictattorney.com

Fourteenth Judicial District

Ms. Donna Zulian
District Attorney's Office
Box 770129
Steamboat Springs, CO 80477
(970) 824-9175
(970) 824-9190 (fax)
email: moffatda@moffatcounty.net

Fifteenth Judicial District

Ms. Debbie Vigue
District Attorney's Office
110 E. Oak Street
Lamar, CO 81052
(719) 336-7446
(719) 336-2759 (fax)
e-mail: dvigue@southeastcolorado.net

Sixteenth Judicial District
Mr. Bob Cody
District Attorney's Office
P.O. Box 928
La Junta, CO 81050
(719) 384-8786
(719) 384-7330 (fax)
e-mail: bcody@centurytel.net

Seventeenth Judicial District

Ms. Kate Horn-Murphy
Trial Support Center
1000 Judicial Center Dr, Suite 100
Brighton, CO 80601
(303) 655-3808
(303) 655-3888 (fax)
e-mail: kmurphy@da17.state.co.us

Eighteenth Judicial District

Ms. Wendy Buter
District Attorney's Office
7305 S. Potomac, Room 300
Englewood, CO 80112
(720) 874-8607
(720) 874-8523 (fax)
e-mail: wbuter@da18.state.co.us

Nineteenth Judicial District

Ms. Jo Ann Holden
District Attorney's Office
P.O. Box 1167
Greeley, CO 80632
(970) 356-4010 x4747
(970) 352-8023 (fax)
email: jholden@co.weld.co.us

Twentieth Judicial District

Ms. Jean Gribben
District Attorney's Office
1777 6th Street
Boulder, CO 80306
(303) 441-4701
(303) 441-4703 (fax)
email: jgribben@co.boulder.co.us

Twenty-First Judicial District

Ms. Mary Sommerfeld
District Attorney's Office
P.O. Box 20,000-5031
Grand Junction, CO 81502
(970) 244-1632
(970) 244-1729 (fax)
email: mary.sommerfeld@mesacounty.us

Twenty-Second Judicial District

Ms. Mary Sesler
District Attorney's Office
P.O. Box 936
Cortez, CO 81321
(970) 565-1147
(970) 565-9396 (fax)
e-mail: msesler@co.montezuma.co.us

Other VALE Participants:

Ms. Irene Blatnick Denver District Attorney's Office 201 W. Colfax, Dept. 801 Denver, CO 80202 (720) 913-9250 (720) 913-9035 (fax) email: imb@denverda.org

Ms. Lisa Lawrence
District Attorney's Office
18th Judicial District
7305 S. Potomac, Room 300
Englewood, CO 80112
(720) 874-8608
(720) 874-8523 (fax)
e-mail: llawrence@da18.state.co.us

JUDICIAL DISTRICT ADMINISTRATORS

First Judicial District

Jaclyn Senese

Jefferson County Courthouse 100 Jefferson County Parkway Court Section, Suite 3030 Golden, CO 80401-6002

Second Judicial District

Miles Flesche

Denver City & County Bldg. 1437 Bannock St., Room 256 Denver, CO 80202

Third Judicial District

Bob Kreiman

Las Animas County Courthouse 200 East First St., Room 304 Trinidad, CO 81082

Fourth Judicial District

Victoria Villalobos

Fourth Judicial District P.O. Box 2980 Colorado Springs, CO 80903

Fifth Judicial District

Christine M. Yuhas

Summit County Justice Center 501 North Park Ave. Breckenridge, CO 80424

Sixth Judicial District

Eric Hogue

La Plata County Courthouse P.O. Box 3340 Durango, CO 81302

Seventh Judicial District

Edward Clayton III

Montrose County Justice Center 1200 N. Grand Ave., Bin A Montrose, CO 81401-3146

Eighth Judicial District

Scott Courtney

Larimer County Justice Center 201 La Porte Ave., Suite 100 Ft. Collins, CO 80521-2761

Ninth Judicial District

Solveig Olson

Rio Blanco County Courthouse 555 Main St. Meeker, CO 81641

Tenth Judicial District

Bobbi Griffin

Pueblo County Judicial Bldg. 320 West 10th St. Pueblo, CO 81003

Eleventh Judicial District

Walter H. Blair

Fremont County Justice Center 136 Justice Center Road, Room 103 Canon City, CO 81212

Twelfth Judicial District

Benjamin C. Duarte

Alamosa County Courthouse 702 Fourth St., District Court Alamosa, CO 81101

Thirteenth Judicial District

Douglas Short

Thirteenth Judicial District P.O. Box 311 Sterling, CO 80751

Fourteenth Judicial District

Evan Herman

Routt County Courthouse P.O. Box 773117 Steamboat Springs, CO 80477

Fifteenth Judicial District

Caren L. Stanley

Prowers County Courthouse 301 South Main, Suite 300 Lamar, CO 81052

Sixteenth Judicial District

Caren L. Stanley

Otero County Courthouse 13 West Third St., Room 207 La Junta, CO 81050

Seventeenth Judicial District

Melinda Taylor

Adams County Justice Center 1100 Judicial Center Drive Brighton, CO 80601

Eighteenth Judicial District

Laurie McKager

Arapahoe County Justice Center 7325 S. Potomac St. Englewood, CO 80112

Nineteenth Judicial District

Karen Salaz

Weld County Courthouse P.O. Box 2038 Greeley, CO 80632

Twentieth Judicial District

Amv Waddle

Boulder Justice Center P.O. Box 4249 Boulder, CO 80306-4249

Twenty-First Judicial District

Judith J. Vanderleest

Mesa County Justice Center P.O. Box 20,000

Grand Junction, CO 81502-5030

Twenty-Second Judicial District

Eric Hogue

Montezuma District Court 109 West Main, Room 210 Cortez, CO 81321-3190