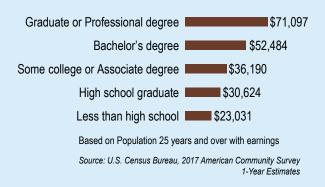
Education Pays

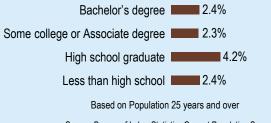
Colorado Labor Market Information

Education and training can benefit workers in their careers. Typically, more education results in higher weekly earnings and lower unemployment rates.

2017 Median Annual Earnings in Colorado



Unemployment Rates in Colorado



Source: Bureau of Labor Statistics Current Population Survey October 2017 - September 2018 Labor Market Information (LMI) in the Colorado Department of Labor and Employment collects and analyzes information about labor market trends throughout Colorado. Data are presented in a variety of ways: industry employment and wages, current and projected industry and occupation levels, occupation wages, and labor force employment and wages. LMI conducts various research projects and assists workforce centers and others with customized regional information requests.

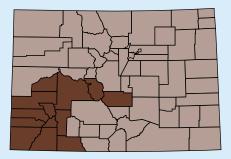
For Further Information www.colmigateway.com

For Further Training www.collegeincolorado.org

For Job Opportunities www.connectingcolorado.com

Local Workforce Centers

To find your local workforce center (303) 318-8850 www.coworkforce.com/EMP/WFCs.asp



On-The-Job Training

Colorado

Know what jobs are expected to have the most openings.



Southwest Colorado

Based on Occupation Projections through 2027



COLORADO Department of Labor and Employment Office of Labor Market Information





Careers



Southwest Colorado

On-The-Job Training

Short-Term Training	Wage Range
Personal Care Aides	\$20,391 - \$26,972
Home Health Aides	\$23,688 - \$25,776
 First-Line Supervisors of Retail Sales Workers 	\$27,963 - \$55,633
Stock Clerks & Order Fillers	\$21,038 - \$33,034
Office Clerks	\$24,872 - \$44,340
Hotel, Motel, & Resort Desk Clerks	\$19,847 - \$24,107
First-Line Supervisors of Food Preparation & Serving Workers	\$26,049 - \$50,637
Receptionists & Information Clerks	\$22,670 - \$32,698
Childcare Workers	\$21,201 - \$28,185
Recreation Workers	\$21,824 - \$41,742
Light Truck or Delivery Services Drivers	\$24,063 - \$48,173
 First-Line Supervisors of Personal Service Workers 	\$27,193 - \$49,059
 First-Line Supervisors of Housekeeping & Janitorial Workers 	\$40,549 - \$59,328
Self-Enrichment Education Teachers	\$22,604 - \$64,415
Customer Service Representatives	\$26,256 - \$41,311

Short-Term Training: Short demonstration or up to 1 month work experience/instruction

Start Using This Information

Are you:

- Trying to decide what kind of job or career you would like?
- Considering a change in your current career direction?
- Interested in exploring further education or training but need a goal in mind?

Then the labor market information in this brochure could be helpful to you! There are two Colorado Careers brochures:

Moderate-Term Training	Wage Range	
Maintenance & Repair Workers	\$22,338 - \$46,675	
Court, Municipal, & License Clerks	\$28,150 - \$44,358	
Police & Sheriff's Patrol Officers	\$43,916 - \$65,245	
Medical Secretaries	\$27,219 - \$38,825	
Sales Representatives, Services	\$28,956 - \$69,944	
Operating Engineers & Other Construction Equipment Operators	\$39,051 - \$53,385	
Sales Representatives, Wholesale & Manufacturing	\$28,043 - \$76,112	
Highway Maintenance Workers	\$34,773 - \$51,431	
Billing & Posting Clerks	\$29,572 - \$43,548	
Pharmacy Technicians	\$26,841 - \$38,293	
Bus Drivers, Transit & Intercity	\$27,698 - \$40,536	
Insurance Sales Agents	\$27,775 - \$50,244	
Welders, Cutters, Solderers, & Brazers	\$39,145 - \$63,852	
 Police, Fire, & Ambulance Dispatchers 	\$35,961 - \$46,247	
Construction & Building Inspectors	\$34,670 - \$58,340	

Moderate-Term Training: 1-12 months combined work experience/informal training

Jobs Requiring Higher Education

Jobs Requiring On-The-Job Training

Each brochure is divided into levels of education and training required for entry-level employment in the listed occupations. You will want to begin your career decision making process by evaluating your interests, skills, and experience. Next, you will want to consider the number of job opportunities likely to be available to you. Each list includes the occupations with the largest projected change in employment. That's where this brochure can help.

Long-Term Training	Wage Range
Industrial Machinery Mechanics	\$40,803 - \$77,327
Bus & Truck Mechanics & Diesel Engine Specialists	\$30,214 - \$49,983
Water & Wastewater Treatment Plant & System Operators	\$35,957 - \$55,353
Electrical Power-Line Installers & Repairers	\$73,702 - \$91,358
Opticians, Dispensing	\$29,596 - \$44,081
Mobile Heavy Equipment Mechanics	\$40,596 - \$58,524
Machinists	\$30,142 - \$54,442
Telecommunications Line Installers & Repairers	\$41,146 - \$79,545
Farm Equipment Mechanics & Service Technicians	\$32,939 - \$60,237
Automotive Body & Related Repairers	\$42,314 - \$63,138
Power Distributors & Dispatchers	\$78,048 - \$84,384
Molders, Shapers, & Casters	\$29,709 - \$36,148
Photographers	\$19,478 - \$55,554

Long-Term Training: 12 plus months training or combined work experience/formal classroom instruction

First, review the lists of growing occupations as you narrow down your potential job choices. Second, look at the wage figures. This information comes directly from Colorado businesses in the geographic locations specified on your brochure. Wage information is important because your wages can determine your lifestyle. Notice that increased education and training can strongly affect wages.

Labor Market Information Colorado Department of Labor and Employment Source: 2017 Occupational Employment Statistics