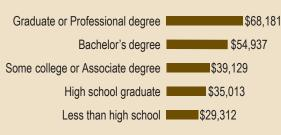
Education and training can benefit workers in their careers. Typically, more education results in higher weekly earnings and lower unemployment rates.

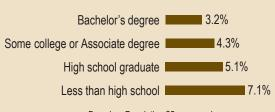
2018 Median Annual Earnings in Colorado



Based on Population 25 years and over with earnings

Source: U.S. Census Bureau, 2018 American Community Survey 1-Year Estimates

Unemployment Rates in Colorado



Based on Population 25 years and over

Source: Bureau of Labor Statistics Current Population Survey
July 2019 - June 2020

Labor Market Information (LMI) in the Colorado Department of Labor and Employment collects and analyzes information about labor market trends throughout Colorado. Data are presented in a variety of ways: industry employment and wages, current and projected industry and occupation levels, occupation wages, and labor force employment and wages. LMI conducts various research projects and assists workforce centers and others with customized regional information requests.

For Further Information colmigateway.com

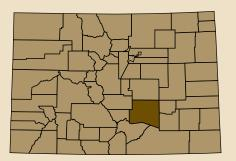
For Further Training mycoloradojourney.com

For Job Opportunities connectingcolorado.com

Local Workforce Centers

To find your local workforce center (303) 318-8850

colorado.gov/pacific/cdle/node/21591



Colorado

Know what jobs are expected to have the most openings.



Pueblo

Based on Occupation Projections through 2029







On-The-Job Training

Colorado Careers



Pueblo

	Short-Term Training	Wage Range	Moderate-Term Training	Wage Range	Long-Term Training	Wage Range
	Personal Care Aides	\$22,162 - \$24,476	Maintenance & Repair Workers	\$25,620 - \$52,390	Industrial Machinery Mechanics	\$41,956 - \$73,406
	Home Health Aides	\$21,926 - \$25,699	Sales Representatives, Whatesale & Manufacturing	\$24,653 - \$69,396	Bus & Truck Mechanics	***
	Stock Clerks & Order Fillers	\$22,342 - \$32,195	Wholesale & Manufacturing	\$24,000 - \$09,090	& Diesel Engine Specialists	\$32,637 - \$61,068
	Customer Service Representatives	\$23,193 - \$34,482	 Welders, Cutters, Solderers, & Brazers 	\$39,659 - \$52,218	Machinists	\$34,485 - \$50,589
	First-Line Supervisors of Retail Sales Workers	\$31,598 - \$52,902	Pharmacy Technicians	\$28,097 - \$38,990	Opticians, Dispensing	\$25,591 - \$36,630
	Light Truck or Delivery	40. ,000 40 2,002	Insurance Sales Agents	\$32,503 - \$70,653	Mobile Heavy Equipment Mechanics	\$41,951 - \$56,984
	Services Drivers	\$22,867 - \$42,926	Police & Sheriff's Patrol Officers	\$49,828 - \$77,256	Electrical Power-Line Installers & Repairers	\$40,092 - \$86,199
	First-Line Supervisors of Production & Operating Workers	\$61,970 - \$103,198	Sales Representatives, Services	\$25,845 - \$64,531	Automotive Body	\$ 10,002 \$00,100
	Receptionists & Information Clerks	\$23,701 - \$30,883	Operating Engineers & Other Construction Equipment Operators	\$30,833 - \$47,982	& Related Repairers	\$27,749 - \$44,874
	• First-Line Supervisors of Food Preparation & Serving Workers	\$24,559 - \$42,027	• Inspectors, Testers, Sorters, Samplers, & Weighers	\$39,306 - \$56,677		
	First-Line Supervisors of Mechanics, Installers, & Repairers	\$50,507 - \$82,155	Court, Municipal, & License Clerks	\$30,641 - \$41,293		
	Childcare Workers	\$22,776 - \$28,176	Medical Secretaries	\$27,552 - \$40,880		
	Bus Drivers, School		Billing & Posting Clerks	\$28,515 - \$43,971		
	or Special Client	\$22,461 - \$26,311	Production, Planning,	#40.500 #00.000		
	First-Line Supervisors of Non-Retail Sales Workers	\$25,948 - \$62,819	& Expediting Clerks	\$42,582 - \$63,966		
	Driver/Sales Workers	\$21,359 - \$34,131	Police, Fire, & Ambulance Dispatchers	\$34,353 - \$47,749		
	Hotel, Motel, & Resort Desk Clerks	\$21,610 - \$27,553	Highway Maintenance Workers	\$35,205 - \$46,559		
\	Short-Term Training: Short demonstration or up to 1 month work experience/instruction		Moderate-Term Training: 1-12 months combined work experience/informal training		Long-Term Training: 12 plus months training or combined work experience/forma classroom instruction	

Start Using This Information

- Trying to decide what kind of job or career you would like?
 Considering a change in your current career direction?
 Interested in exploring further education or training but need a

you! There are two Colorado Careers brochures:

required for entry-level employment in the listed occupations. You will want to begin your career decision making process by evaluating the number of job opportunities likely to be available to you. Each list includes the occupations with the largest projected change in

down your potential job choices. Second, look at the wage figures. This information comes directly from Colorado businesses in the geographic locations specified on your brochure. Wage information is important because your wages can determine your lifestyle. Notice that increased education and beginning and training constitution.

Labor Market Information Colorado Department of Labor and Employment