
Education Pays

Colorado Labor Market Information

On-The-Job Training

Colorado Careers

Know what jobs are expected to have the most openings.

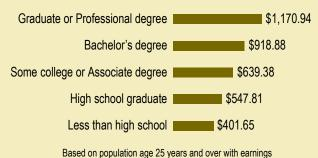


Greeley

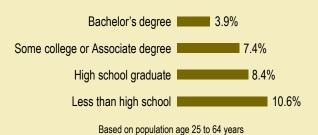
Based on Occupation Projections through 2022

Education and training can benefit workers in their careers. Typically, more education results in higher weekly earnings and lower unemployment rates.

Median Weekly Earnings in Colorado



Unemployment Rates in Colorado



Source: U.S. Census Bureau, 2012 American Community Survey Labor Market Information (LMI) in the Colorado Department of Labor and Employment collects and analyzes information about labor market trends throughout Colorado. Data are presented in a variety of ways: industry employment and wages, current and projected industry and occupation levels, occupation wages, and labor force employment and wages. LMI conducts various research projects and assists workforce centers and others with customized regional information requests.

For Further Information www.colmigateway.com

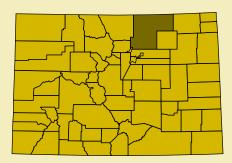
For Further Training www.e-colorado.org

For Job Opportunities www.connectingcolorado.com

Local Workforce Centers

To find your local workforce center (303) 318-8850

www.coworkforce.com/EMP/WFCs.asp









On-The-Job Training

Colorado Careers



Greeley

Short-Term Training	Wage Range	Moderate-Term Training	Wage Range	Long-Term Training	Wage Range
Heavy & Tractor-Trailer Truck Drivers	\$ \$31,270 - \$46,124	Service Unit Operators, Oil, Gas, & Mining	\$30,655 - \$44,762	First-Line Supervisors of Construction Trades & Extraction Workers	1 \$51,508 - \$85,767
Combined Food Preparation Serving Workers, Including Fast Food	\$17,072 - \$18,458	Roustabouts, Oil & Gas	\$28,388 - \$45,849	Business Operations Specialists	\$30,806 - \$78,535
Construction Laborers	\$24,677 - \$34,502	Bookkeeping, Accounting, & Auditing Clerks	\$22,410 - \$41,662	Bus & Truck Mechanics Diesel Engine Specialists	\$32,530 - \$49,358
Retail Salespersons	\$17,822 - \$34,634	 Sales Representatives, Wholesale & Manufacturing, Except Technical & Scientific Products 	\$29,447 - \$81,890	Automotive Service Technicians Mechanics	\$23,547 - \$46,390
Customer Service RepresentativesSecretaries & Administrative	\$18,250 - \$32,583	Operating Engineers & Other Construction Equipment Operators	\$33,042 - \$43,140	 Purchasing Agents, Except Wholesale, Retail, & Farm Products 	\$36,500 - \$68,653
Assistants, Except Legal, Medical, & Executive	\$22,719 - \$36,328	Cooks, Restaurant	\$17,010 - \$21,993	Mobile Heavy Equipment Mechanics, Except Engines	\$27,546 - \$47,348
 Landscaping & Groundskeeping Workers 	\$19,768 - \$31,501	Wellhead PumpersFirst-Line Supervisors of Office	\$42,721 - \$56,330	Machinists	\$27,332 - \$47,271
Waiters & Waitresses	\$17,060 - \$19,260	& Administrative Support Workers • Executive Secretaries & Executive	\$34,598 - \$58,335	Bakers Industrial Machinery Mechanics	\$16,912 - \$23,661 \$28,754 - \$54,844
Laborers & Freight, Stock, & Material Movers	\$18,564 - \$30,763	Administrative Assistants • Maintenance & Repair Workers	\$30,132 - \$50,192 \$21,818 - \$42,131	Coaches & Scouts	\$18,333 - \$38,494
CashiersSales Representatives, Services	\$17,281 - \$21,553 \$17,383 - \$67,215	Welders, Cutters, Solderers, & Brazers	\$31,986 - \$49,570	Farm Equipment Mechanics & Service Technicians	\$29,163 - \$46,808
Office Clerks, General	\$18,782 - \$36,300	Construction & Building Inspectors	\$46,047 - \$67,028	 First-Line Supervisors of Non-Retail Sales Workers 	\$38,037 - \$77,661
Janitors & Cleaners, Except Maids & Housekeeping Cleaners	\$19,419 - \$29,077	 First-Line Supervisors of Retail Sales Workers 	\$27,908 - \$51,815	Water & Wastewater Treatment Plant & System Operators	\$36,083 - \$54,006
Light Truck or Delivery Services Drivers	\$17,754 - \$35,413	Insurance Sales AgentsFirst-Line Supervisors of	\$30,386 - \$78,228	Wholesale & Retail Buyers, Except Farm Products	\$21,384 - \$59,327
Personal Care Aides	\$16,994 - \$21,209	Transportation & Material-Moving Machine & Vehicle Operators	\$33,590 - \$74,286	Opticians, Dispensing	\$18,852 - \$34,501
Short-Term Training: Short demonstration or up to 1 m	nonth work experience/instruction	Moderate-Term Training: 1-12 months combined work	k experience/informal training	Long-Term Training: 12 plus months training or combined	work experience/formal classroom instruction

Start Using This Information

- Trying to decide what kind of job or career you would like?
- Considering a change in your current career direction?
- Interested in exploring further education or training but need a goal in mind?

Then the labor market information in this brochure could be helpful to you!

There are two Colorado Careers brochures:

- Jobs Requiring Higher Education Jobs Requiring On-The-Job Training

Each brochure is divided into levels of education and training required for entry-level employment in the listed occupations. You will want to begin your career decision making process by evaluating your interests, skills, and experience. Next, you will want to consider the number of job opportunities likely to be available to you. That's where this brochure can help.

First, review the lists of growing occupations as you narrow down your potential job choices. Second, look at the wage figures. This information comes directly from Colorado businesses in the geographic locations specified on your brochure. Wage information is important because your wages can determine your lifestyle. Notice that increased education and training can strongly affect wages.

> Labor Market Information Colorado Department of Labor and Employment