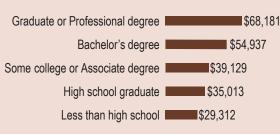
Colorado Labor Market Information

Education and training can benefit workers in their careers. Typically, more education results in higher weekly earnings and lower unemployment rates.

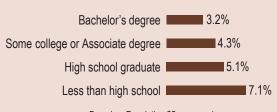
2018 Median Annual Earnings in Colorado



Based on Population 25 years and over with earnings

Source: U.S. Census Bureau, 2018 American Community Survey 1-Year Estimates

Unemployment Rates in Colorado



Based on Population 25 years and over

Source: Bureau of Labor Statistics Current Population Survey
July 2019 - June 2020

Labor Market Information (LMI) in the Colorado Department of Labor and Employment collects and analyzes information about labor market trends throughout Colorado. Data are presented in a variety of ways: industry employment and wages, current and projected industry and occupation levels, occupation wages, and labor force employment and wages. LMI conducts various research projects and assists workforce centers and others with customized regional information requests.

For Further Information colmigateway.com

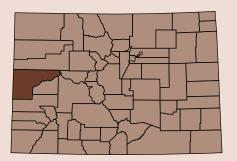
For Further Training mycoloradojourney.com

For Job Opportunities connectingcolorado.com

Local Workforce Centers

To find your local workforce center (303) 318-8850

colorado.gov/pacific/cdle/node/21591



Colorado

Know what jobs are expected to have the most openings.



Grand Junction

Based on Occupation Projections through 2029







On-The-Job Training

Careers



Grand Junction

Short-Term Training Wage Range Moderate-		Moderate-Term Training	Wage Range	
Receptionists & Information Clerks	\$24,095 - \$31,763	Operating Engineers & Other Construction Equipment Operators	\$34,241 - \$49,719	
Home Health Aides	\$22,986 - \$27,913			
Customer Service Representatives	\$23,268 - \$31,830	 Sales Representatives, Wholesale & Manufacturing 	\$32,972 - \$80,129	
Light Truck or Delivery Services Drivers	\$24,296 - \$44,692	Medical Secretaries	\$28,286 - \$37,948	
Personal Care Aides	\$21,279 - \$24,441	Maintenance & Repair Workers	\$25,612 - \$42,820	
Office Clerks	\$24,894 - \$42,250	Billing & Posting Clerks	\$32,104 - \$41,725	
Secretaries & Administrative Assistants	*************************************	Sales Representatives, Services	\$28,034 - \$117,387	
	\$24,664 - \$39,892	Police & Sheriff's Patrol Officers	\$53,778 - \$75,608	
Stock Clerks & Order Fillers	\$22,874 - \$33,302	• Calca & Palatad Warkers	\$22.065 \$22.70 <i>A</i>	
• First-Line Supervisors of Food Preparation & Serving Workers	\$28,181 - \$43,848	Sales & Related WorkersWelders, Cutters, Solderers,	\$23,065 - \$33,704	
First-Line Supervisors of		& Brazers	\$33,696 - \$55,585	
Production & Operating Workers	\$39,770 - \$72,143	Painters, Transportation Equipment	\$24,302 - \$44,159	
Information & Record Clerks	\$32,232 - \$48,647	Printing Press Operators	\$28,879 - \$35,421	
• Tellers	\$24,467 - \$32,140		φ20,070 φ00,421	
Sales & Related Workers	\$23,065 - \$33,704	Installation, Maintenance, Repair Workers	\$31,805 - \$54,294	
First-Line Supervisors of Mechanics, Installers, & Repairers	\$36,193 - \$76,781	Pharmacy Technicians	\$28,016 - \$37,527	
	ψου, του ψιο, τοι	Medical Equipment Preparers	\$25,717 - \$40,087	
Fitness Trainers & Aerobics Instructors	\$26,873 - \$35,777	Court, Municipal, & License Clerks	\$23,169 - \$39,263	
Short-Term Training: Short demonstration or up	to 1 month work experience/instruction	Moderate-Term Training: 1-12 months combin training		

Long-Term Training	Wage Range
Machinists	\$28,010 - \$49,353
Bus & Truck Mechanics Diesel Engine Specialists	\$41,463 - \$63,014
Industrial Machinery Mechanics	45658 - 67721
Automotive Body Related Repairers	\$26,454 - \$54,805
Opticians, Dispensing	\$28,571 - \$38,177

Long-Term Training: 12 plus months training or combined work experience/formal classroom instruction

Start Using This Information

- Trying to decide what kind of job or career you would like?
 Considering a change in your current career direction?
 Interested in exploring further education or training but need a

you! There are two Colorado Careers brochures:

required for entry-level employment in the listed occupations. You will want to begin your career decision making process by evaluating the number of job opportunities likely to be available to you. Each list includes the occupations with the largest projected change in

down your potential job choices. Second, look at the wage figures. This information comes directly from Colorado businesses in the geographic locations specified on your brochure. Wage information is important because your wages can determine your lifestyle. Notice

Labor Market Information Colorado Department of Labor and Employment

Source: 2019 Occupational Employment Statistics