Colorado Labor Market Information

On-The-Job Training

Colorado

Know what jobs are expected to have the most openings.

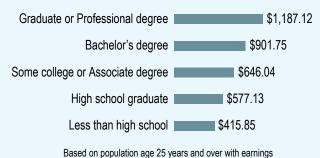


Denver Metro

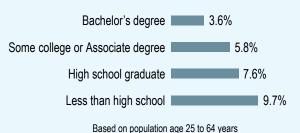
Based on Occupation Projections through 2023

Education and training can benefit workers in their careers. Typically, more education results in higher weekly earnings and lower unemployment rates.

Median Weekly Earnings in Colorado



Unemployment Rates in Colorado



Source: U.S. Census Bureau, 2013 American Community Survey Labor Market Information (LMI) in the Colorado Department of Labor and Employment collects and analyzes information about labor market trends throughout Colorado. Data are presented in a variety of ways: industry employment and wages, current and projected industry and occupation levels, occupation wages, and labor force employment and wages. LMI conducts various research projects and assists workforce centers and others with customized regional information requests.

For Further Information www.colmigateway.com

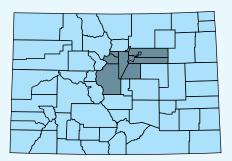
For Further Training www.collegeincolorado.org

For Job Opportunities www.connectingcolorado.com

Local Workforce Centers

To find your local workforce center (303) 318-8850

www.coworkforce.com/EMP/WFCs.asp









On-The-Job Training

Colorado Careers



Denver Metro

Short-Term Training	Wage Range	Moderate-Term Training	Wage Range	Long-Term Training	Wage Range
Combined Food Preparation		Business Operations Specialists	\$42,062 - \$92,873	Maintenance & Repair Workers	\$24,518 - \$46,847
& Serving Workers, Including Fast Food	\$17,404 - \$19,978	Bookkeeping, Accounting, & Auditing Clerks	\$25,667 - \$45,003	Automotive Service Technicians	#04.404 #F0.000
Secretaries & Administrative Assistants	\$25,818 - \$43,121	Cooks, Restaurant	\$18,413 - \$26,512	Mechanics Industrial Machinery Mechanics	\$24,421 - \$50,890 \$34,458 - \$59,125
Retail Salespersons	\$17,520 - \$31,027	Sales Representatives, Wholesale		Purchasing Agents	\$44,152 - \$85,044
Customer Service Representatives	\$24,305 - \$39,838	& Manufacturing, Except Technical & Scientific Products	\$34,580 - \$96,696	Real Estate Sales Agents	\$33,589 - \$83,332
Personal Care Aides	\$17,501 - \$21,948	Medical Secretaries	\$26,885 - \$38,687	Bus & Truck Mechanics	ψου,σου ψου,σου
Business Operations Specialists	\$42,062 - \$92,873	Hosts & Hostesses, Restaurant, Lounge, & Coffee Shop	\$17,416 - \$22,804	& Diesel Engine Specialists	\$30,424 - \$52,475
Waiters & Waitresses	\$17,447 - \$23,840	Cement Masons & Concrete Finisher		 Claims Adjusters, Examiners, & Investigators 	\$46,859 - \$77,631
Janitors & Cleaners Construction Laborate	\$17,418 - \$27,126	Insurance Sales Agents	\$25,893 - \$77,881	Photographers	\$23,283 - \$52,983
Construction Laborers Cashiers	\$23,905 - \$36,397 \$17,583 - \$23,593	Operating Engineers & Other Construction Equipment Operators	\$33,532 - \$51,261	Mobile Heavy Equipment Mechanics	\$39,042 - \$56,970
Laborers & Freight, Stock,		Painters, Construction	φου,σου φοι,μοι	• Bakers	\$18,321 - \$29,005
& Material Movers	\$19,137 - \$33,294	& Maintenance	\$24,329 - \$40,334	Wholesale & Retail Buyers	\$29,896 - \$61,707
Sales Representatives, Services Office Clarks, Canadal	\$29,109 - \$82,613	Bill & Account Collectors Flight Attandants	\$26,933 - \$40,222	Machinists	\$29,080 - \$51,504
Office Clerks, General First-Line Supervisors of Office	\$22,968 - \$41,926	Flight AttendantsPolice & Sheriff's Patrol Officers	\$32,792 - \$42,115 \$54,264 - \$76,001	Butchers & Meat Cutters	\$21,270 - \$36,981
& Administrative Support Workers	\$36,888 - \$68,356	• Roofers	\$29,493 - \$47,448	 Electrical Power-Line Installers & Repairers 	\$49,928 - \$81,186
 Landscaping & Groundskeeping Workers 	\$20,353 - \$32,863	Drywall & Ceiling Tile Installers	\$27,574 - \$44,798	Opticians, Dispensing	\$28,046 - \$43,932
Short-Term Training: Short demonstration or up to 1 m	nonth work experience/instruction	Moderate-Term Training: 1-12 months combined work	k experience/informal training	Long-Term Training: 12 plus months training or combined	work experience/formal classroom instruction

Start Using This Information

Are you:

- Trying to decide what kind of job or career you would like?
- Considering a change in your current career direction?
- Interested in exploring further education or training but need a goal in mind?

Then the labor market information in this brochure could be helpful to you!

There are two Colorado Careers brochures:

- Jobs Requiring Higher Education
- Jobs Requiring On-The-Job Training

Each brochure is divided into levels of education and training required for entry-level employment in the listed occupations. You will want to begin your career decision making process by evaluating your interests, skills, and experience. Next, you will want to consider the number of job opportunities likely to be available to you. That's where this brochure can help.

First, review the lists of growing occupations as you narrow down your potential job choices. Second, look at the wage figures. This information comes directly from Colorado businesses in the geographic locations specified on your brochure. Wage information is important because your wages can determine your lifestyle. Notice that increased education and training can strongly affect wages.

Labor Market Information Colorado Department of Labor and Employment