Education Pays

Colorado Labor Market Information

On-The-Job Training

Colorado Careers

Know what jobs are expected to have the most openings.

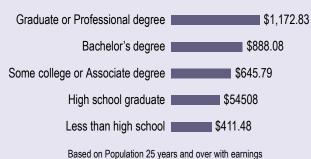


Boulder

Based on Occupation Projections through 2021

Education and training can benefit workers in their careers. Typically, the more education, the higher the weekly earnings and the lower the unemployment rate.

Median Weekly Earnings in Colorado



Daood on Copalation 20 Journ and over that our man

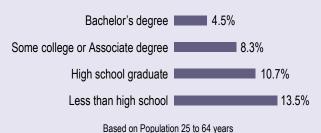
Labor Market Information (LMI) in the Colorado Department of Labor and Employment collects and analyzes information about labor market trends throughout Colorado. Data are presented in a variety of ways: industry employment and wages, current and projected industry and occupation levels, occupation wages, and labor force employment and wages. LMI conducts various research projects and assists workforce centers and others with customized regional information requests.

For Further Information www.colmigateway

For Further Training www.e-colorado.org

For Job Opportunities www.connectingcolorado.com

Unemployment Rates in Colorado

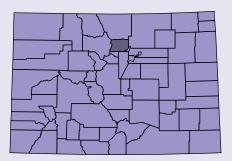


Source: U.S. Census Bureau, 2011 American Community Survey

Local Workforce Centers

To find your local workforce center (303) 318-8850

www.coworkforce.com/EMP/WFCs.asp











On-The-Job Training

Colorado Careers



Short-Term Training	Wage Range	Moderate-Term Training	Wage Range	Long-Term Training	Wage Range
Combined Food Preparation & Serving Workers,		Cooks, Restaurant	\$18,034 - \$26,557	Business Operations Specialists	\$34,089 - \$94,358
Including Fast Food	\$17,235 - \$20,572	 Sales Representatives, Wholesale & Manufacturing 	\$33,404 - \$97,977	Coaches & Scouts	\$18,095 - \$42,457
Waiters & Waitresses	\$17,185 - \$28,045	Bookkeeping, Accounting,		Purchasing Agents	\$44,231 - \$81,007
Receptionists & Information Clerks	\$20,932 - \$32,048	& Auditing Clerks	\$25,590 - \$45,046	Machinists	\$35,000 - \$60,119
 Landscaping & Groundskeeping Workers 	\$20,183 - \$31,261	Executive Secretaries & Executive Administrative Assistants	\$37,393 - \$60,235	 Umpires, Referees, & Other Sports Officials 	\$17,324 - \$34,723
Customer Service Representatives	\$22,192 - \$39,869	Medical Secretaries	\$25,491 - \$41,392	 Photographers 	\$17,960 - \$33,034
Sales Representatives, Services	\$33,958 - \$91,336	 First-Line Supervisors of Food Preparation & Serving Workers 	\$29,908 - \$45,060	Industrial Machinery Mechanics	\$43,444 - \$63,990
Personal Care Aides	\$19,514 - \$27,581	Maintenance & Repair Workers,		Opticians, Dispensing	\$30,877 - \$44,555
Secretaries & Administrative Assistants	\$23,616 - \$41,496	General Medical Assistants	\$26,254 - \$47,409 \$26,120 - \$35,475	Water and Wastewater Treatment Plant & System Operators	\$34,195 - \$56,626
Electromechanical Equipment Assemblers	\$26,724 - \$35,880	Inspectors, Testers, Sorters, Samplers, & Weighers	\$32,164 - \$49,554	First-Line Supervisors of Construction Trades Extraction Workers	\$38,883 - \$72,029
Childcare Workers	\$17,138 - \$26,176	 Hosts and Hostesses, Restaurant, Lounge, & Coffee Shop 	\$17,292 - \$20,681	Butchers & Meat Cutters	\$17,193 - \$33,131
Office Clerks, General	\$21,193 - \$35,665	Team Assemblers	\$20,020 - \$32,182	Claims Adjusters, Examiners, & Investigators	\$30,133 - \$67,448
Dishwashers	\$17,307 - \$18,962	Managers, All Other	\$69,042 - \$129,872	Mobile Heavy Equipment Mechanics	\$33,014 - \$51,879
Janitors & Cleaners	\$20,395 - \$31,227	First-Line Supervisors of Office		,	φ33,014 - φ31,079
Nonfarm Animal Caretakers	\$17,421 - \$23,405	& Administrative Support Workers	\$33,336 - \$63,262	Stationary Engineers Boiler Operators	\$48,682 - \$87,060
Fitness Trainers		Pharmacy Technicians	\$26,362 - \$34,921	Fine Artists, Including Painters,	
& Aerobics Instructors	\$23,277 - \$51,794	Production Workers,	\$17,940 - \$32,478	Sculptors, & Illustrators	\$17,618 - \$36,941
Short-Term Training: Short demonstration or up to 1 r	nonth work experience/instruction	Moderate-Term Training: 1-12 months combined work	experience/informal training	Long-Term Training: 12 plus months training or combined	work experience/formal classroom instruction

Start Using This Information

Are you:

- Trying to decide what kind of job or career you would like?
- Considering a change in your current career direction?
- Interested in exploring further education or training but need a goal in mind?

Then the labor market information in this brochure could be helpful to you!

There are two Colorado Careers brochures:

- Jobs Requiring Higher Education
- Jobs Requiring On-The-Job Training

Each brochure is divided into levels of education and training required for entry-level employment in the listed occupations. You will want to begin your career decision making process by evaluating your interests, skills, and experience. Next, you will want to consider the number of job opportunities likely to be available to you. That's where this brochure can help.

First, review the lists of growing occupations as you narrow down your potential job choices. Secondly, look at the wage figures. This information comes directly from Colorado businesses in the geographic locations specified on your brochure. Wage information is important because your wages will determine your lifestyle. Notice that increased education and training can strongly affect wages.

Labor Market Information Colorado Department of Labor and Employment