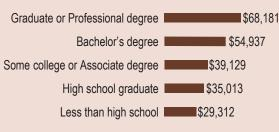
Colorado Labor Market Information

Education and training can benefit workers in their careers. Typically, more education results in higher weekly earnings and lower unemployment rates.

2018 Median Annual Earnings in Colorado



Based on Population 25 years and over with earnings

Source: U.S. Census Bureau, 2018 American Community Survey
1-Year Estimates

Unemployment Rates in Colorado



Based on Population 25 years and over

Source: Bureau of Labor Statistics Current Population Survey
July 2018 - June 2019

Labor Market Information (LMI) in the Colorado Department of Labor and Employment collects and analyzes information about labor market trends throughout Colorado. Data are presented in a variety of ways: industry employment and wages, current and projected industry and occupation levels, occupation wages, and labor force employment and wages. LMI conducts various research projects and assists workforce centers and others with customized regional information requests.

For Further Information www.colmigateway.com

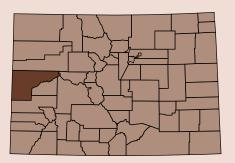
For Further Training www.collegeincolorado.org

For Job Opportunities www.connectingcolorado.com

Local Workforce Centers


To find your local workforce center (303) 318-8850

www.colorado.gov/pacific/cdle/node/21591



Colorado Careers

Know what jobs are expected to have the most openings.



Grand Junction

Based on Occupation Projections through 2028







Higher Education

Careers



Grand Junction

Certificate/Associate Degree	Wage Range	Bachelor's Degree	Wage Range	Master's / Professional Degree	Wage Range
Heavy & Tractor-Trailer Truck Drivers	\$31,345 - \$53,317	Registered Nurses	\$55,863 - \$80,979	Mental Health Counselors	\$29,265 - \$56,370
Nursing Assistants	\$24,402 - \$33,079	General & Operations Managers	\$49,532 - \$143,773	Physical Therapists	\$71,019 - \$97,085
Medical Assistants	\$28,245 - \$37,724	Business Operations Specialists	\$37,836 - \$76,907	Physician Assistants	\$85,437 - \$112,612
Licensed Practical & Licensed		Elementary School Teachers	\$35,639 - \$53,415	Occupational Therapists	\$70,849 - \$98,075
Vocational Nurses	\$39,277 - \$50,816	Accountants & Auditors	\$39,142 - \$77,156	Family & General Practitioners	\$89,295 - \$261,337
 Automotive Service Technicians & Mechanics 	\$31,561 - \$58,079	Secondary School Teachers	\$38,428 - \$56,813	Nurse Practitioners	\$90,039 - \$105,661
Dental Assistants	\$32,480 - \$45,311	Market Research Analysts & Marketing Specialists	\$26,235 - \$71,387	• Lawyers	\$61,273 - \$128,470
Hairdressers, Hairstylists, Cosmetologists	\$22,478 - \$30,422	Construction Managers	\$41,914 - \$97,637	Educational, Guidance, School, & Vocational Counselors	\$37,984 - \$55,463
Veterinary Technologists Technicians	\$26,217 - \$37,231	Medical & Health Services Managers	\$78,514 - \$143,886	Dentists, General	\$81,092 - \$113,944
Surgical Technologists	\$41,789 - \$63,943	Middle School Teachers	\$36,538 - \$56,059	Veterinarians	\$68,447 - \$117,453
Skincare Specialists	\$22,253 - \$27,775	Cost Estimators	\$49,993 - \$75,184	Speech-Language Pathologists	\$68,130 - \$100,437
Radiologic Technologists	\$46,494 - \$70,447	Coaches & Scouts	\$21,516 - \$37,411	Pharmacists	\$113,742 - \$136,883
Paralegals & Legal Assistants	\$43,929 - \$52,662	Software Developers, Applications	\$46,437 - \$94,402	Education Administrators, Elementary & Secondary School	\$66,505 - \$97,197
Medical Records & Health Information Technicians	\$28,797 - \$46,840	Community & Social Service Specialists	\$28,826 - \$42,645	Instructional Coordinators	\$35,535 - \$54,489
Dental Hygienists	\$56,349 - \$74,865		φ20,020 - φ42,045		, , , , , , , , , , , , , , , , , , ,
Library Technicians	\$26,801 - \$34,115	Securities, Commodities, Financial Services Sales Agents	\$32,467 - \$97,335	Clinical, Counseling, & School Psychologists	\$61,162 - \$104,374

Start Using This Information

- Trying to decide what kind of job or career you would like?
 Considering a change in your current career direction?
 Interested in exploring further education or training but need a

you! There are two Colorado Careers brochures:

required for entry-level employment in the listed occupations. You will want to begin your career decision making process by evaluating your interests, skills, and experience. Next, you will want to consider the number of job opportunities likely to be available to you. Each list includes the occupations with the largest projected change in

down your potential job choices. Second, look at the wage figures.

This information comes directly from Colorado businesses in the geographic locations specified on your brochure. Wage information is important because your wages can determine your lifestyle. Notice