## August 2022 FY 2022-2023 CYDC JDSAG SUPPLEMENTAL REPORT

Prepared by the Division of Youth Services (DYS) Data Management & Analysis September 22



# **COLORADO** Division of Youth Services

Office of Children, Youth & Families

| DYS Commitment ADP & New Commitments by Judicial District |                 |                                      |             |                       |             |               |                       |  |  |  |  |  |  |
|---|-----------------|--------------------------------------|-------------|-----------------------|-------------|---------------|-----------------------|--|--|--|--|--|--|
|   |                 | 2023                                 | AD          | <b>P</b> <sup>3</sup> | N           | New Commitmen | ts                    |  |  |  |  |  |  |
| Region  | JD <sup>1</sup> | Population<br>Estimates <sup>2</sup> | August 2022 | YTD                   | August 2022 | YTD           | YTD Rate <sup>4</sup> |  |  |  |  |  |  |
| Central Region  |                 |                                      |             |                       |             |               |                       |  |  |  |  |  |  |
|   | 1st             | 53,137                               | 21.0        | 20.4                  | 1           | 3             | 0.6                   |  |  |  |  |  |  |
|   | 2nd             | 55,643                               | 53.1        | 53.8                  | 0           | 1             | 0.2                   |  |  |  |  |  |  |
|   | 5th             | 8,633                                | 2.0         | 2.0                   | 0           | 0             | 0.0                   |  |  |  |  |  |  |
|   | 18th            | 110,220                              | 46.2        | 45.4                  | 4           | 5             | 0.5                   |  |  |  |  |  |  |
| Central Total   |                 | 227,633                              | 122.3       | 121.6                 | 5           | 9             | 0.4                   |  |  |  |  |  |  |
| Northeast Region  |                 |                                      |             |                       |             |               |                       |  |  |  |  |  |  |
| 8   | 8th             | 35,606                               | 17.4        | 17.5                  | 1           | 2             | 0.6                   |  |  |  |  |  |  |
|   | 13th            | 8,394                                | 1.5         | 1.2                   | 1           | 1             | 1.2                   |  |  |  |  |  |  |
|   | 17th            | 67,324                               | 25.4        | 24.3                  | 0           | 4             | 0.6                   |  |  |  |  |  |  |
|   | 19th            | 39,451                               | 18.5        | 18.7                  | 2           | 3             | 0.8                   |  |  |  |  |  |  |
|   | 20th            | 29,389                               | 6.0         | 6.0                   | 0           | 0             | 0.0                   |  |  |  |  |  |  |
| Northeast Tota  |                 | 180,164                              | 68.7        | 67.8                  | 4           | 10            | 0.6                   |  |  |  |  |  |  |
| Southern Region   |                 |                                      |             |                       |             |               |                       |  |  |  |  |  |  |
| 3 000 000 1 Lgoon   | 3rd             | 1,866                                | 2.3         | 2.5                   | 0           | 1             | 5.4                   |  |  |  |  |  |  |
|   | 4th             | 83,031                               | 33.4        | 34.6                  | 2           | 4             | 0.5                   |  |  |  |  |  |  |
|   | 10th            | 17,262                               | 11.0        | 10.7                  | 2           | 3             | 1.7                   |  |  |  |  |  |  |
|   | 11th            | 7,001                                | 2.0         | 2.0                   | 0           | 0             | 0.0                   |  |  |  |  |  |  |
|   | 12th            | 5,239                                | 3.2         | 3.1                   | 1           | 1             | 1.9                   |  |  |  |  |  |  |
|   | 15th            | 2,142                                | 0.0         | 0.0                   | 0           | 0             | 0.0                   |  |  |  |  |  |  |
|   | 16th            | 2,796                                | 2.0         | 1.6                   | 0           | 1             | 3.6                   |  |  |  |  |  |  |
| Southern Total  |                 | 119,337                              | 53.9        | 54.5                  | 5           | 10            | 0.8                   |  |  |  |  |  |  |
| Western Region  |                 |                                      |             |                       |             |               |                       |  |  |  |  |  |  |
|   | 6th             | 6,875                                | 0.8         | 0.9                   | 0           | 0             | 0.0                   |  |  |  |  |  |  |
|   | 7th             | 10,293                               | 6.1         | 6.4                   | 0           | 0             | 0.0                   |  |  |  |  |  |  |
|   | 9th             | 8,326                                | 0.0         | 0.0                   | 0           | 0             | 0.0                   |  |  |  |  |  |  |
|   | 14th            | 5,536                                | 0.0         | 0.0                   | 0           | 0             | 0.0                   |  |  |  |  |  |  |
|   | 21st            | 16,327                               | 16.2        | 16.8                  | 1           | 3             | 1.8                   |  |  |  |  |  |  |
|   | 22nd            | 2,894                                | 1.2         | 1.1                   | 1           | 1             | 3.5                   |  |  |  |  |  |  |
| Western Total   |                 | 50,251                               | 24.3        | 25.1                  | 2           | 4             | 0.8                   |  |  |  |  |  |  |
| Statewide Tota  | 1               | 577,385                              | 269.2       | 269.0                 | 16          | 33            | 0.6                   |  |  |  |  |  |  |
| Statewide Total   |                 | 511,505                              | 207.2       | 207.0                 | 10          |               | 0.0                   |  |  |  |  |  |  |

<sup>1</sup> JD represents the judicial district in which the client was committed. Regional totals are a sum of their respective judicial districts. Regional totals reported here may differ slightly from those reported in the Monthly Population Report, where region is defined by active caseloads.

<sup>2</sup> Source: DOLA 2022 Estimates

<sup>3</sup> Due to rounding, totals shown may not be an exact sum of the subtotals.

<sup>4</sup> Per 10,000 youth in the population

| DYS D                     | eten           | tion ADP a  | nd New Dete | ention Adm | issions by Ju | dicial Distr | ict                                |
|---------------------------|----------------|---|-------------|------------|---------------|--------------|------------------------------------|
|                           | I              |   | AI          | OP         |               | New Admits   | i                                  |
| Region J                  | D              | <b>2023</b><br><b>Population</b><br><b>Estimates</b> <sup>1</sup> | August 2022 | YTD        | August 2022   | YTD          | YTD New<br>Admit Rate <sup>2</sup> |
| Central Region            |                |   |             |            |               |              |                                    |
| 1st                       |                | 53,137  | 12.1        | 11.1       | 28            | 53           | 10.0                               |
| 2nc                       | d              | 55,643  | 28.5        | 27.6       | 37            | 72           | 12.9                               |
| 5th                       | L              | 8,633   | 1.3         | 0.8        | 1             | 3            | 3.5                                |
| 18t                       | h              | 110,220   | 30.6        | 32.1       | 38            | 80           | 7.3                                |
| Central Total             |                | 227,633   | 72.4        | 71.7       | 104           | 208          | 9.1                                |
|                           |                |   |             |            |               |              |                                    |
| Northeast Region          | - 1            |   |             |            |               |              |                                    |
| 8th                       |                | 35,606  | 5.2         | 4.8        | 16            | 22           | 6.2                                |
| 13t                       |                | 8,394   | 2.5         | 3.4        | 5             | 8            | 9.5                                |
| 17t                       |                | 67,324  | 14.6        | 15.2       | 26            | 40           | 5.9                                |
| 19t                       |                | 39,451  | 11.2        | 8.2        | 20            | 36           | 9.1                                |
| 20t                       | :h             | 29,389  | 4.4         | 3.5        | 7             | 14           | 4.8                                |
| Northeast Total           |                | 180,164   | 37.9        | 35.1       | 74            | 120          | 6.7                                |
| Southern Region           |                |   |             |            |               |              |                                    |
| 3 outpern Region 3rd      | 1 I            | 1,866   | 0.1         | 0.3        | 2             | 3            | 16.1                               |
| 4th                       |                | 83,031  | 32.2        | 33.1       | 48            | 79           | 9.5                                |
| 10t                       |                | 17,262  | 7.5         | 7.0        | 8             | 20           | 11.6                               |
| 10t                       |                | 7,001   | 1.3         | 0.7        | 8             | 8            | 11.0                               |
| 12t                       |                | 5,239   | 0.8         | 0.4        | 2             | 2            | 3.8                                |
| 15t                       |                | 2,142   | 0.9         | 0.1        | 7             | 8            | 37.3                               |
| 16t                       |                | 2,796   | 0.1         | 0.1        | 1             | 1            | 3.6                                |
| Southern Total            | ,11            | 119,337   | 42.9        | 42.0       | 76            | 121          | 10.1                               |
|                           |                | · )   |             |            |               |              |                                    |
| Western Region            |                |   |             |            |               |              |                                    |
| 6th                       | L              | 6,875   | 0.1         | 0.1        | 1             | 1            | 1.5                                |
| 7th                       | L              | 10,293  | 3.1         | 3.1        | 0             | 1            | 1.0                                |
| 9th                       | L              | 8,326   | 1.0         | 1.0        | 0             | 0            | 0.0                                |
| 14t                       | h              | 5,536   | 0.1         | 0.0        | 1             | 1            | 1.8                                |
| 21s                       | st             | 16,327  | 9.0         | 9.6        | 18            | 41           | 25.1                               |
| 22r                       | nd             | 2,894   | 0.77        | 0.40       | 2             | 3            | 10.4                               |
| Western Total             |                | 50,251  | 14.1        | 14.2       | 22            | 47           | 9.4                                |
| Missing JD or Multiple JD | ) <sub>5</sub> |   | 0.0         | 0.0        | 0             | 0            |                                    |
|                           |                |   |             |            |               |              | •                                  |
| Statewide Total           |                | 577,385   | 167.3       | 163.0      | 276           | 496          | 8.6                                |

<sup>1</sup> Source: DOLA 2022 Estimates

<sup>2</sup> Per 10,000 youth in the population

| DYS Detention LOS by Judicial District |      |                           |                   |  |  |  |  |  |  |  |  |  |
|--|------|---------------------------|-------------------|--|--|--|--|--|--|--|--|--|
| Region                                 | JD   | YTD Detention<br>Releases | YTD LOS<br>(days) | LOS (days)<br>Compared to<br>State AVG |  |  |  |  |  |  |  |  |
|  |      |                           |                   |  |  |  |  |  |  |  |  |  |
| Central Region                         |      |                           |                   |  |  |  |  |  |  |  |  |  |
|  | 1st  | 46                        | 17.0              | -4.0                                   |  |  |  |  |  |  |  |  |
|  | 2nd  | 70                        | 27.6              | 6.67                                   |  |  |  |  |  |  |  |  |
|  | 5th  | 2                         | 5.1               | -15.8                                  |  |  |  |  |  |  |  |  |
|  | 18th | 84                        | 22.9              | 2.0                                    |  |  |  |  |  |  |  |  |
| Central Total                          |      | 202                       | 23.0              | 2.1                                    |  |  |  |  |  |  |  |  |
|  |      |                           |                   |  |  |  |  |  |  |  |  |  |
| Northeast Region                       |      |                           |                   |  |  |  |  |  |  |  |  |  |
|  | 8th  | 18                        | 10.1              | -10.9                                  |  |  |  |  |  |  |  |  |
|  | 13th | 11                        | 55.9              | 34.9                                   |  |  |  |  |  |  |  |  |
|  | 17th | 40                        | 32.4              | 11.5                                   |  |  |  |  |  |  |  |  |
|  | 19th | 31                        | 6.4               | -14.5                                  |  |  |  |  |  |  |  |  |
|  | 20th | 9                         | 7.0               | -13.9                                  |  |  |  |  |  |  |  |  |
| Northeast Total                        |      | 109                       | 21.6              | 0.7                                    |  |  |  |  |  |  |  |  |
| 0 I D .                                |      |                           |                   |  |  |  |  |  |  |  |  |  |
| Southern Region                        |      |                           |                   |  |  |  |  |  |  |  |  |  |
|  | 3rd  | 4                         | 2.8               | -18.1                                  |  |  |  |  |  |  |  |  |
|  | 4th  | 83                        | 21.6              | 0.7                                    |  |  |  |  |  |  |  |  |
|  | 10th | 16                        | 17.5              | -3.5                                   |  |  |  |  |  |  |  |  |
|  | 11th | 7                         | 2.6               | -18.3                                  |  |  |  |  |  |  |  |  |
|  | 12th | 1                         | 3.1               | -17.9                                  |  |  |  |  |  |  |  |  |
|  | 15th | 8                         | 1.5               | -19.4                                  |  |  |  |  |  |  |  |  |
|  | 16th | 1                         | 3.1               | -17.9                                  |  |  |  |  |  |  |  |  |
| Southern Total                         |      | 120                       | 17.7              | -3.3                                   |  |  |  |  |  |  |  |  |
|  |      |                           |                   |  |  |  |  |  |  |  |  |  |
| Western Region                         |      |                           |                   |  |  |  |  |  |  |  |  |  |
|  | 6th  | 1                         | 3.1               | -17.9                                  |  |  |  |  |  |  |  |  |
|  | 7th  | 1                         | 6.1               | -14.8                                  |  |  |  |  |  |  |  |  |
|  | 9th  | 0                         | 0.0               | -20.9                                  |  |  |  |  |  |  |  |  |
|  | 14th | 1                         | 1.0               | -19.9                                  |  |  |  |  |  |  |  |  |
|  | 21st | 40                        | 8.4               | -12.5                                  |  |  |  |  |  |  |  |  |
|  | 22nd | 2                         | 0.0               | -20.9                                  |  |  |  |  |  |  |  |  |
| Western Total                          |      | 45                        | 7.7               | -13.2                                  |  |  |  |  |  |  |  |  |
|  |      |                           |                   |  |  |  |  |  |  |  |  |  |
| Statewide Total                        |      | 473                       | 20.9              | -                                      |  |  |  |  |  |  |  |  |

## CYDC Reason Detained (RD) by Judicial District

|                  |             |                          | Pre-Adjudicated Sentenced to Probation |              |             |              |        | bation             | Detention Sentence                  |              |          |                     |               |                    |    |                                    |                                | arrants      | /Rem     | ands                    |           |                         |                       | Otl  | her    |                     |          | 1                   | DYS Co                              | Mi                     | ssing                               |               |   |              |          |                  |
|------------------|-------------|--------------------------|--|--------------|-------------|--------------|--------|--------------------|-------------------------------------|--------------|----------|---------------------|---------------|--------------------|----|------------------------------------|--------------------------------|--------------|----------|-------------------------|-----------|-------------------------|-----------------------|--|--------|---------------------|----------|---------------------|-------------------------------------|------------------------|-------------------------------------|---------------|---|--------------|----------|------------------|
| Region           | JD          | Monthly<br>New<br>Admits |  | Felony       |             | Misdemeanor  |        | Technical Violator |                                     | New Charges  |          | Probation Sentence  |               | Detention Sentence | -  | valid Court Urder (VCU)<br>Truancy | Awaiting DSS (Social Services) | Placement    |          | Failure to Appear (FTA) |           | Failure to Comply (FTC) | mitoto Comocot on I   | Interstate Compact on Juvenues<br>(ICJ) Hold |        | Immigration Hold    |          | No Bond Hold        |                                     | Out-of-Country Warrant |                                     | Institutional |   | Parole       |          | Missing          |
| Region           | J—          |                          | #                                      | %            | #           | %            | #      | %                  | #                                   | %            | #        | %                   | #             | %                  | #  | %                                  | #                              | %            | #        | %                       | #         | %                       | #                     | %  | #      | %                   | #        | %                   | #                                   | %                      | #                                   | %             | # | %            | #        | %                |
| Central Region   |             |                          |  |              |             |              |        |                    |                                     |              |          |                     |               |                    |    |                                    |                                |              | _        |                         |           |                         |                       |  |        |                     |          |                     |                                     |                        |                                     |               |   |              |          |                  |
|                  | 1st<br>2nd  | 28<br>37                 | 0                                      | 0.0%<br>0.0% | 0<br>0      | 0.0%<br>0.0% | 0<br>0 | 0.0%<br>0.0%       | $\begin{array}{c} 0\\ 0\end{array}$ | 0.0%<br>0.0% | $0 \\ 0$ | 0.0%<br>0.0%        | 0             | 0.0%               | 0  | 0.0%<br>0.0%                       | $0 \\ 0$                       | 0.0%<br>0.0% | 0        | 0.0%<br>0.0%            | 0         | 0.0%<br>0.0%            | 0                     | 0.0%   | 0<br>0 | 0.0%<br>0.0%        | 0        | 0.0%<br>0.0%        | 0                                   |                        | $0 \\ 0$                            | 0.0%<br>0.0%  | 0 | 0.0%<br>0.0% | 28<br>37 | 100.0%<br>100.0% |
|                  | 5th         | 1                        | 0                                      | 0.0%         | 0           | 0.0%         | 0      | 0.0%               | 0                                   | 0.0%         | 0        | 0.0%                | 0             | 0.0%               | 0  | 0.0%                               | 0                              | 0.0%         | 0        | 0.0%                    | 0         | 0.0%                    | 0                     | 0.0%   | 0      | 0.0%                | 0        | 0.070               |                                     | 0.0%                   |                                     | 0.0%          | 0 | 0.0%         | 1        | 100.0%           |
|                  | 18th        | 38                       | 0                                      | 0.0%         | 0           | 0.0%         | 0      | 0.0%               | 0                                   | 0.0%         | 0        | 0.0%                | 0             | 0.0%               | 0  | 0.0%                               | 0                              | 0.0%         | 0        | 0.0%                    | 0         | 0.0%                    | 0                     | 0.0%   | 0      | 0.0%                | -9-      | 9.0%                | U                                   |                        | 0                                   | 0.0%          | 0 | 0.0%         | 38       | 100.0%           |
| Central Total    |             | 104                      | 0                                      | 0.0%         | 0           | 0.0%         | 0      | 0.0%               | 0                                   | 0.0%         | 0        | 0.0%                | 0             | 0.0%               | 0  | 0.0%                               | 0                              | 0.0%         | 0        | 0.0%                    | 0         | 0.0%                    | 0                     | 0.0%   | 0      |                     | $\Sigma$ | <b>P%</b>           | h                                   | 0.0%                   | 0                                   | 0.0%          | 0 | 0.0%         | 104      | 100.0%           |
| Northeast Region |             |                          |  |              |             |              |        |                    |                                     |              |          |                     |               |                    |    |                                    |                                |              |          |                         |           |                         |                       |  |        | 715                 |          |                     |                                     |                        |                                     |               |   |              |          |                  |
|                  | 8th         | 16                       | 0                                      | 0.0%         | 0           | 0.0%         | 0      | 0.0%               | 0                                   | 0.0%         | 0        | 0.0%                | 0             | 0.0%               | 0  | 0.0%                               | 0                              | 0.0%         | 0        | 0.0%                    | 0         | 0.0%                    | $\left( \right)$      | 0.0  |        |                     |          | 0.0%                | 0                                   | 0.0%                   | 0                                   | 0.0%          | 0 | 0.0%         | 16       | 100.0%           |
|                  | 13th        | 5                        | 0                                      | 0.0%         | 0           | 0.0%         | 0      | 0.0%               | 0                                   | 0.0%         | 0        | 0.0%                | 0             | 0.0%               | 0  | 0.0%                               | 0                              | 0.0%         | 0        | 0.0%                    | 0         | 7.0%                    | $) \setminus \langle$ | 0.0  | 0      | 0.0%                | 0        | 0.0%                | 0                                   | 0.0%                   | 0                                   | 0.0%          | 0 | 0.0%         | 5        | 100.0%           |
|                  | 17th        | 26                       | 0                                      | 0.0%         | 0           | 0.0%         | 0      | 0.0%               | 0                                   | 0.0%         | 0        | 0.0%                | 0             | 0.0%               | 0  | 0.0%                               | 0                              | 0.0%         | 0        | 0.09                    | $\bigcap$ |                         | 0                     |  | 0      | 0.0%                | 0        | 0.0%                | 0                                   | 0.0%                   | 0                                   | 0.0%          | 0 | 0.0%         | 26       | 100.0%           |
|                  | 19th        | 20                       | 0                                      | 0.0%         | 0           | 0.0%         | 0      | 0.0%               | 0                                   | 0.0%         | 0        | 0.0%                | 0             | 0.0%               | 0  | 0.0%                               | 0                              | 0.0%         |          | 0.0%                    |           |                         |                       | 0.0%   | 0      | 0.0%                | 0        | 0.0%                | 0                                   | 0.0%                   | 0                                   | 0.0%          | 0 | 0.0%         | 20       | 100.0%           |
| Northeast Total  | 20th        | 74                       | 0                                      | 0.0%         | 0           | 0.0%         | 0      | 0.0%               | 0                                   | 0.0%         | 0        | 0.0%<br><b>0.0%</b> | 0             | 0.0%               | 0  | 0.0%                               | 0                              | 0.0          |          | 0.0%                    |           | 0.0%                    | 0                     | 0.0%   | 0      | 0.0%<br><b>0.0%</b> | 0        | 0.0%<br><b>0.0%</b> | 0                                   | 0.0%                   | 0                                   | 0.0%          | 0 | 0.0%         | 74       | 100.0%           |
|                  |             |                          |  |              |             |              |        |                    | -                                   |              |          |                     |               |                    |    | $\sim$                             |                                | 141          | $ \land$ |                         |           |                         | -                     |  |        |                     | -        |                     |                                     |                        |                                     |               |   |              |          |                  |
| Southern Region  |             |                          |  |              |             |              |        |                    |                                     |              |          |                     |               |                    | 70 |                                    |                                |              |          |                         |           |                         |                       |  |        |                     |          |                     |                                     |                        |                                     |               |   |              |          |                  |
|                  | 3rd         | 2                        | 0                                      | 0.0%         | 0           | 0.0%         | 0      | 0.0%               | 0                                   | 0.0%         | 0        | 0.0%                | 0             | 0                  | 0  | 0.0                                | $\searrow$                     | 0.0%         | 0        | 0.0%                    | 0         | 0.0%                    | 0                     | 0.0%   | 0      | 0.0%                | 0        | 0.0%                | 0                                   | 0.0%                   | 0                                   | 0.0%          | 0 | 0.0%         | 2        | 100.0%           |
|                  | 4th<br>10th | 48                       |  | 0.0%<br>0.0% | 0           | 0.0%<br>0.0% | 0      | 0.0%<br>0.0%       | 0                                   | 0.0%<br>0.0% | 0        | 0.0%                |               | 0.0                | 0  | 0.0%                               | 0                              | 0.0%<br>0.0% | 0        | 0.0%<br>0.0%            |           | 0.0%<br>0.0%            | 0                     | 0.0%   | 0      | 0.0%<br>0.0%        | 0        | 0.0%<br>0.0%        | 0<br>0                              | 0.0%<br>0.0%           | 0<br>0                              | 0.0%<br>0.0%  | 0 | 0.0%<br>0.0% | 48<br>8  | 100.0%<br>100.0% |
|                  | 11th        | 8                        | 0                                      | 0.0%         | 0           | 0.0%         | 0      | 0.0%               | 0                                   | 0.0%         |          | 0.0                 |               | 0.0%               |    | 0.0%                               | 0                              | 0.0%         | 0        | 0.0%                    |           | 0.0%                    | 0                     | 0.0%   | 0      | 0.0%                | 0        | 0.0%                | 0                                   | 0.0%                   | 0                                   | 0.0%          | 0 | 0.0%         | 8        | 0.0%             |
|                  | 12th        | 2                        | 0                                      | 0.0%         | 0           | 0.0%         | 0      | 0.0%               | 0                                   | 0%           | 0        | 0%                  | $\mathcal{D}$ | 0.0%               | 0  | 0.0%                               | 0                              | 0.0%         | 0        | 0.0%                    | 0         | 0.0%                    | 0                     | 0.0%   | 0      | 0.0%                | 0        | 0.0%                | 0                                   | 0.0%                   | 0                                   | 0.0%          | 0 | 0.0%         | 2        | 0.0%             |
|                  | 15th        | 7                        | 0                                      | 0.0%         | 0           | 0.0%         | 0      | 0.0                | 0                                   | 0⁄0          | 0        | .0%                 | 0             | 0.0%               | 0  | 0.0%                               | 0                              | 0.0%         | 0        | 0.0%                    | 0         | 0.0%                    | 0                     | 0.0%   | 0      | 0.0%                | 0        | 0.0%                | 0                                   | 0.0%                   | 0                                   | 0.0%          | 0 | 0.0%         | 7        | 100.0%           |
|                  | 16th        | 1                        | 0                                      | 0.0%         | 0           | 0.0%         |        | 0.0                |                                     | 0.           |          | 0.0%                | 0             | 0.0%               | 0  | 0.0%                               | 0                              | 0.0%         | 0        | 0.0%                    | 0         | 0.0%                    | 0                     | 0.0%   | 0      | 0.0%                | 0        | 0.0%                | 0                                   | 0.0%                   | 0                                   | 0.0%          | 0 | 0.0%         | 1        | 0.0%             |
| Southern Total   |             | 76                       | 0                                      | 0.0%         | 0           | 0.0%         | 0      | 0.0%               |                                     | 0.0          | 0        | 0.0%                | 0             | 0.0%               | 0  | 0.0%                               | 0                              | 0.0%         | 0        | 0.0%                    | 0         | 0.0%                    | 0                     | 0.0%   | 0      | 0.0%                | 0        | 0.0%                | 0                                   | 0.0%                   | 0                                   | 0.0%          | 0 | 0.0%         | 76       | 100.0%           |
| Western Region   |             |                          |  |              | ()          |              |        |                    |                                     |              |          |                     |               |                    |    |                                    |                                |              |          |                         |           |                         |                       |  |        |                     |          |                     |                                     |                        |                                     |               |   |              |          |                  |
|                  | 6th         | 1                        | 0                                      |              | $\setminus$ | 0/           |        | 0.0%               | 0                                   | 0.0%         | 0        | 0.0%                | 0             | 0.0%               | 0  | 0.0%                               | 0                              | 0.0%         | 0        | 0.0%                    | 0         | 0.0%                    | 0                     | 0.0%   | 0      | 0.0%                | 0        | 0.0%                | 0                                   | 0.0%                   | 0                                   | 0.0%          | 0 | 0.0%         | 1        | 0.0%             |
|                  | 7th         | 0                        | ()                                     | .05          | 0           | 0.070        | 0      | 0.0%               | 0                                   | 0.0%         | 0        | 0.0%                | 0             | 0.0%               | 0  | 0.0%                               | 0                              | 0.0%         | 0        | 0.0%                    | 0         | 0.0%                    | 0                     | 0.0%   | 0      | 0.0%                | 0        | 0.0%                | 0                                   | 0.0%                   | 0                                   | 0.0%          | 0 | 0.0%         | 0        | 0.0%             |
|                  | 9th<br>14th | 1                        | VX                                     | 0%           |             | 0.0%<br>0.0% | 0      | 0.0%<br>0.0%       | 0                                   | 0.0%<br>0.0% | 0        | 0.0%<br>0.0%        | 0             | 0.0%               |    | 0.0%<br>0.0%                       | 0                              | 0.0%<br>0.0% |          | 0.0%<br>0.0%            |           | 0.0%<br>0.0%            | 0                     | 0.0%<br>0.0%                                 | 0      | 0.0%<br>0.0%        | 0        | 0.0%<br>0.0%        | $\begin{array}{c} 0\\ 0\end{array}$ | 0.0%<br>0.0%           | $\begin{array}{c} 0\\ 0\end{array}$ | 0.0%<br>0.0%  |   | 0.0%<br>0.0% | 0        | 0.0%<br>0.0%     |
|                  | 21st        | r<br>R                   | 0                                      | 0.0%         | 0           | 0.0%         | 0      | 0.0%               | 0                                   | 0.0%         | 0        | 0.0%                | 0             | 0.0%               | 0  | 0.0%                               | 0                              | 0.0%         | 0        | 0.0%                    | 0         | 0.0%                    | 0                     | 0.0%   | 0      | 0.0%                | 0        | 0.0%                | 0                                   | 0.0%                   | 0                                   | 0.0%          | 0 | 0.0%         | 18       | 100.0%           |
|                  | 22nd        |                          | 0                                      | 0.0%         | 0           | 0.0%         | 0      | 0.0%               | 0                                   | 0.0%         | 0        | 0.0%                | 0             | 0.0%               | 0  | 0.0%                               | 0                              | 0.0%         | 0        | 0.0%                    | 0         | 0.0%                    | 0                     | 0.0%   | 0      | 0.0%                | 0        | 0.0%                | 0                                   | 0.0%                   | 0                                   | 0.0%          | 0 | 0.0%         | 2        | 100.0%           |
| Western Total    |             | 22                       | 0                                      | 0.0%         | 0           | 0.0%         | 0      | 0.0%               | 0                                   | 0.0%         | 0        | 0.0%                | 0             | 0.0%               | 0  | 0.0%                               | 0                              | 0.0%         | 0        | 0.0%                    | 0         | 0.0%                    | 0                     | 0.0%   | 0      | 0.0%                | 0        | 0.0%                | 0                                   | 0.0%                   | 0                                   | 0.0%          | 0 | 0.0%         | 22       | 100.0%           |
| Other Total      |             | 0                        | 0                                      | 0.0%         | 0           | 0.0%         | 0      | 0.0%               | 0                                   | 0.0%         | 0        | 0.0%                | 0             | 0.0%               | 0  | 0.0%                               | 0                              | 0.0%         | 0        | 0.0%                    | 0         | 0.0%                    | 0                     | 0.0%   | 0      | 0.0%                | 0        | 0.0%                | 0                                   | 0.0%                   | 0                                   | 0.0%          | 0 | 0.0%         | 0        | 0.0%             |
| Individual RD T  | otale       | 276                      | 0                                      | 0.0%         | 0           | 0.0%         | 0      | 0.0%               | 0                                   | 0.0%         | 0        | 0.0%                | 0             | 0.0%               | 0  | 0.0%                               | 0                              | 0.0%         | 0        | 0.0%                    | 0         | 0.0%                    | 0                     | 0.0%   | 0      | 0.0%                | 0        | 0.0%                | 0                                   | 0.0%                   | 0                                   | 0.0%          | 0 | 0.0%         | 276      | 100.0%           |
|                  | 01415       | 270                      | 0                                      | 0.070        | 0           | 0.0/0        | U      | 0.070              | U                                   | 0.0/0        | 0        | 0.0/0               | U             | 0.070              | U  | 0.070                              | U                              | 0.0/0        | U        | 0.070                   | 0         | 0.0/0                   | 0                     | 0.070  | U      | 0.070               | 0        | 0.0/0               | U                                   | 0.0/0                  | U                                   | 0.0/0         | U | 0.070        | 210      | 100.070          |
| Statewide Total  | ls          | 276                      |  | 0            | 0           | .0%          |        | 0                  | 0                                   | .0%          |          |                     | 0             |                    |    | 0.                                 | 0%                             |              |          | 0                       | (         | 0.0%                    |                       | (  | 0      |                     |          | 0.0                 | 0%                                  |                        |                                     | 0             | 0 | .0%          | 276      | 100.0%           |
|                  |             |                          |  |              |             |              |        |                    |                                     |              |          |                     |               |                    |    |                                    | 4                              |              |          |                         |           |                         |                       |  |        |                     |          |                     |                                     |                        |                                     |               |   |              |          |                  |

#### August 2022 New Admits 100% 90% 80% 70% D S MOD FIX IN PRO G 60% 50% 40% 30% 20% 10% 0% Pre-Adjudicated Sentenced to Detention Sentence Warrants/Remands Other DYS Committed Missing Probation

#### Central Region CYDC Reason Detained by Judicial District August 2022 New Admits

CENTRAL REGION, 104 New Admits

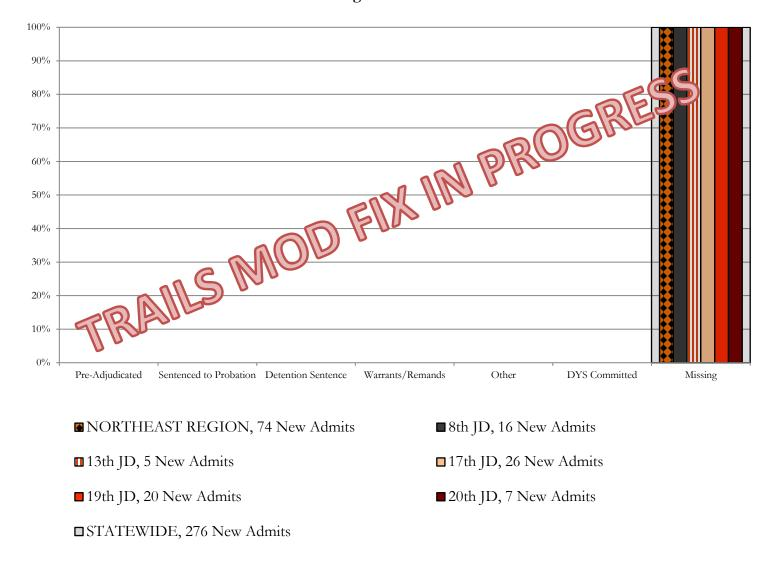
- 5th JD, 1 New Admits
- 18th JD, 38 New Admits

1st JD, 28 New Admits
2nd JD, 37 New Admits

#### □STATEWIDE, 276 New Admits

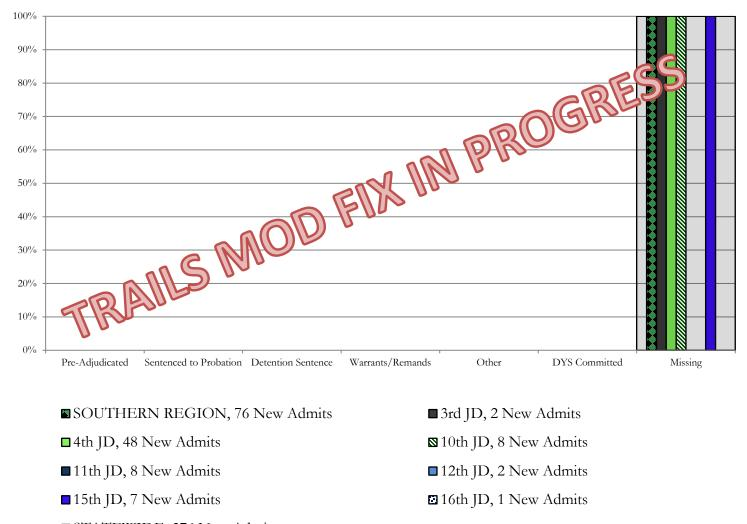
## Northeast Region

CYDC Reason Detained by Judicial District August 2022 New Admits



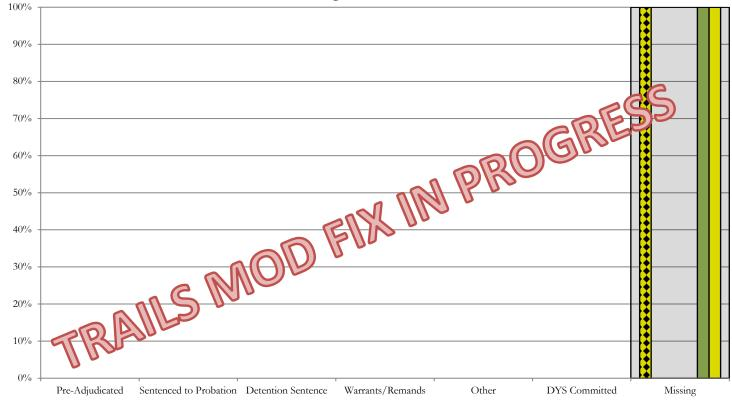
### Southern Region

CYDC Reason Detained by Judicial District August 2022 New Admits



- □ STATEWIDE, 276 New Admits
- 4c

#### Western Region CYDC Reason Detained by Judicial District August 2022 New Admits



WESTERN REGION, 22 New Admits
7th JD, 0 New Admits
14th JD, 1 New Admits
22nd JD, 2 New Admits

6th JD, 1 New Admits
9th JD, 0 New Admits
21st JD, 18 New Admits
STATEWIDE, 276 New Admits

## DYS Detention Maximum Youth Served by Judicial District<sup>1</sup>

|                        |      |                       |             | m Youth Serv | red on a Single Day <sup>2,3</sup> |                               |                    |                               |  |  |  |  |
|------------------------|------|-----------------------|-------------|--------------|------------------------------------|-------------------------------|--------------------|-------------------------------|--|--|--|--|
|                        |      |                       | Detentio    | on ADP       | Augus                              | st 2022                       | YTD                |                               |  |  |  |  |
| Region                 | JD   | Detention<br>Capacity | August 2022 | YTD          | Number of<br>Youth                 | % of<br>Detention<br>Capacity | Number of<br>Youth | % of<br>Detention<br>Capacity |  |  |  |  |
| Central Region         |      |                       |             |              |                                    |                               |                    |                               |  |  |  |  |
|                        | 1st  | 20                    | 12.1        | 11.1         | 19                                 | 95.0%                         | 19                 | 95.0%                         |  |  |  |  |
|                        | 2nd  | 35                    | 28.5        | 27.6         | 37                                 | 105.7%                        | 37                 | 105.7%                        |  |  |  |  |
|                        | 5th  | 2                     | 1.3         | 0.8          | 2                                  | 100.0%                        | 2                  | 100.0%                        |  |  |  |  |
|                        | 18th | 37                    | 30.6        | 32.1         | 33                                 | 89.2%                         | 37                 | 100.0%                        |  |  |  |  |
| Central Region         |      | 94                    | 72.4        | 71.7         | 79                                 | 84.0%                         | 79                 | 84.0%                         |  |  |  |  |
| Northeast Region       |      |                       |             |              |                                    |                               |                    |                               |  |  |  |  |
|                        | 8th  | 11                    | 5.2         | 4.8          | 9                                  | 81.8%                         | 9                  | 81.8%                         |  |  |  |  |
|                        | 13th | 2                     | 2.5         | 3.4          | 4                                  | 200.0%                        | 6                  | 300.0%                        |  |  |  |  |
|                        | 17th | 17                    | 14.6        | 15.2         | 19                                 | 111.8%                        | 19                 | 111.8%                        |  |  |  |  |
|                        | 19th | 15                    | 11.2        | 8.2          | 15                                 | 100.0%                        | 15                 | 100.0%                        |  |  |  |  |
|                        | 20th | 10                    | 4.4         | 3.5          | 6                                  | 60.0%                         | 6                  | 60.0%                         |  |  |  |  |
| Northeast Region       |      | 55                    | 37.9        | 35.1         | 48                                 | 87.3%                         | 48                 | 87.3%                         |  |  |  |  |
| Southern Region        |      |                       |             |              |                                    |                               |                    |                               |  |  |  |  |
|                        | 3rd  | 2                     | 0.1         | 0.3          | 1                                  | 50.0%                         | 2                  | 100.0%                        |  |  |  |  |
|                        | 4th  | 27                    | 32.2        | 33.1         | 36                                 | 133.3%                        | 36                 | 133.3%                        |  |  |  |  |
|                        | 10th | 10                    | 7.5         | 7.0          | 9                                  | 90.0%                         | 10                 | 100.0%                        |  |  |  |  |
|                        | 11th | 2                     | 1.3         | 0.7          | 4                                  | 200.0%                        | 4                  | 200.0%                        |  |  |  |  |
|                        | 12th | 2                     | 0.8         | 0.4          | 2                                  | 100.0%                        | 2                  | 100.0%                        |  |  |  |  |
|                        | 15th | 2                     | 0.9         | 0.5          | 3                                  | 150.0%                        | 3                  | 150.0%                        |  |  |  |  |
|                        | 16th | 2                     | 0.1         | 0.1          | 1                                  | 50.0%                         | 1                  | 50.0%                         |  |  |  |  |
| Southern Region        |      | 47                    | 42.9        | 42.0         | 48                                 | 102.1%                        | 48                 | 102.1%                        |  |  |  |  |
| Western Region         |      |                       |             |              |                                    |                               |                    |                               |  |  |  |  |
|                        | 6th  | 2                     | 0.1         | 0.1          | 1                                  | 50.0%                         | 1                  | 50.0%                         |  |  |  |  |
|                        | 7th  | 3                     | 3.1         | 3.1          | 4                                  | 133.3%                        | 4                  | 133.3%                        |  |  |  |  |
|                        | 9th  | 2                     | 1.0         | 1.0          | 1                                  | 50.0%                         | 1                  | 50.0%                         |  |  |  |  |
|                        | 14th | 2                     | 0.1         | 0.0          | 1                                  | 50.0%                         | 1                  | 50.0%                         |  |  |  |  |
|                        | 21st | 8                     | 9.0         | 9.6          | 12                                 | 150.0%                        | 15                 | 187.5%                        |  |  |  |  |
|                        | 22nd | 2                     | 0.77        | 0.40         | 1                                  | 50.0%                         | 1                  | 50.0%                         |  |  |  |  |
| Western Region         |      | 19                    | 14.1        | 14.2         | 17                                 | 89.5%                         | 19                 | 100.0%                        |  |  |  |  |
| Missing JD or Multiple | JDs  |                       | 0.0         | 0.0          |                                    |                               |                    |                               |  |  |  |  |
| Statewide              |      | 215                   | 167.3       | 163.0        | 178                                | 82.8%                         | 178                | 82.8%                         |  |  |  |  |

2, 3 Vouth Served on a Single D м .....

<sup>1</sup> Maximum youth served is the highest number of youth in detention on a single day during the month or fiscal year.

<sup>2</sup> Regional figures are not the sum of judicial districts, but represent the maximum count on one day for the entire region.

<sup>3</sup> State figures are not the sum of regional figures, but represent the maximum count on one day for the entire state.