



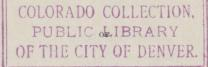
1901-1902 BIENNIAL REPORT AUDITOR OF STATE COLORADO

# DENVER PUBLIC LIBRARY DOCUMENTS DIVISION **BIENNIAL REPORT**

C. W. CROUTER,

OF

## AUDITOR OF STATE



## COLORADO.

PUBLIC LIBRARY.

CITY OF DENVER. FROM DECEMBER 1, 1900, TO NOVEMBER 30, 1902, INCLUSIVE.



DENVER, COLORADO THE SMITH-BROOKS PRINTING CO., STATE PRINTERS 1902

#### OF THE

### AUDITOR OF STATE

OF

#### COLORADO.

Denver, Colorado, December 1, 1902.

#### TO HIS EXCELLENCY, JAMES B. ORMAN, *Governor of Colorado.*

Sir—I respectfully submit herewith my report as Auditor of State for the fiscal years 1901 and 1902.

At the time of my assuming the duties of this office the financial affairs of the state were in a most deplorable condition. The various state institutions, heretofore compelled to get along with appropriations much less than they could be properly maintained on, were calling loudly for increased appropriations. On the other hand, the estimates of revenue to be received for the fiscal years 1901 and 1902 as based upon receipts of former years, would not justify the legislature in making an increased appropriation. I am now glad to be able to state, however, that, owing to the combined efforts of the legislative and executive departments resulting in the pasage and adoption of our present revenue law, our state institutions have been paid in full every appropriation allowed by the Thirteenth General Assembly, the same being greatly in excess of those allowed in former years.

This has relieved the situation as far as the present needs of the institutions are concerned, but I desire to call

the attention of Your Excellency to the fact that deficiencies incurred during former years were not provided for by the last legislature, and it now becomes an important duty of the Fourteenth General Assembly to provide for payment of all deficiencies brought forward from previous years.

The deficiencies which the Fourteenth General Assembly should provide for are as follows:

Penitentiary	\$32,000.00
University	70,000.00
Insane Asylum	15,000.00
Certificates of Indebtedness	23,446.13
Stock destroyed by order of Veterinary	
Board (Estimated)	2,600.00

My attention has been called many times to the fact that many of these claims making up the above deficiencies, are held by persons performing the services or furnishing the supplies who can not well afford to carry this indebtedness.

The appropriations made by the Thirteenth General Assembly for the maintenance, heating plant, insurance, fire escapes, river protection, and repairs of the State Insane Asylum, provided \$141,500 conditional upon the amount derived from the one-fifth mill levy, as the total paid the institution could not exceed \$241,500 in any event. In the same manner the appropriation for support of the State University was conditionally \$120,000, the payments to the institution not to exceed \$220,000. The appropriations for buildings for the School of Mines and Normal School of \$25,000.00 each, together with \$18,000.00 for additional maintenance of the Deaf and Blind Institute, were made conditional upon the amounts derived from the mill levy fund payments for the biennial period of 1901 and 1902 being limited to \$125,000.00, \$125,000.00 and \$118,000.00 respectively.

This manner of making appropriations, as far as I can see, has been productive of no good results whatever, but has served merely to tie up the above appropriations until the amount of mill levy collections for the two years could be determined, which, of course, was just prior to the close of the biennial period.

In addition to the fact that the institutions were necessarily prevented from enjoying their respective appropriations for more than a year, a considerable amount of trouble and annoyance was caused this office on account of the unsettled condition of affairs.

In future appropriations of these institutions it is to be hoped that the legislature will make as careful an estimate as may be of the income of the tax levy fund, and in addition thereto, allow appropriations for the necessary buildings or proper maintenance of the institutions as the case may be, not contingent upon the event of the income of the tax levy fund not being in excess of the estimate made.

One of the most difficult and important features with which this office has to contend is in getting satisfactory reports of the state's finances from the several counties of the state. Some counties are prompt and render this office accurate and satisfactory statements, while others are dilatory and quite indifferent regarding their statements, thus causing the Auditor much inconvenience and worry. A tax roll so perfectly extended that no mistakes can later be found in assessments or has no property omitted from taxation, is inconceivable, yet this office receives semi-annually many revenue statements from county clerks containing no information whatever, except a statement of amount of taxes remitted to the State Treasurer. As our only record of state taxes rebated is furnished by the counties themselves, would it not be possible for a county to very generously rebate state taxes as originally extended on their rolls. While the state may be counting as assets the uncollected taxes of this county the same may have been almost wiped out by rebate, the county reporting uncollected taxes for six years at the end of this time, declaring the taxes unavailable, which ends the responsibility for collections of any one year.

There seems to be no law that will permit the Auditor to investigate the county offices and compel the county clerks of the different counties to render accurate and honest statements.

One of the greatest necessities of the executive department, in my opinion, is a traveling auditor, who should have authority to investigate the different counties, and also the state institutions, where money is collected and turned into the state treasury. Through the efforts of the present administration over \$10,000.00 in interest on delinquent taxes has been collected from the counties of the state, and it seems to me that a traveling auditor such as I have mentioned, would result in a saving to the state of thousands of dollars each year. In the law enacted by the Twelfth General Assembly relative to the Fish and Game Department, a fund was created and is known as the "Game Fund." The moneys accruing to this fund are the results of fines, penalties, and the seizure and sale of contraband goods. The present law permits the Fish and Game Commissioner to draw against this fund for expenses incident to this department. The legislature invariably makes ample appropriation for the carrying on of this department, and the money accruing to the game fund should, in my opinion, be either held intact for appropriation by the legislature, or turned into the general revenue fund for the redemption of warrants.

The General Appropriation bill, in which the salaries and expenses of the Boiler Inspector's department are appropriated, invariably provides that such salaries and expenses shall be paid out of the fees collected for the inspection of boilers.

It is impossible for the State Treasurer to apply this money directly to the redemption of these warants from the fact that the law provides that all warrants issued for appropriations must be redeemed consecutively in the order of their issue.

I desire to recommend that the fees collected by the Boiler Inspector be turned into the treasury and create a cash fund out of which the salaries and expenses of this department can be paid, and thus avoid the necessity of the legislature making provision for this department in the General Appropriation bill, and also avoid the necessity of issuing interest bearing warrants, which should save the state a considerable sum each year.

The Corporation License Tax Department has been a source of disappointment, as far as the amount of revenue derived from this department is concerned. (A statement in another part of the report shows the receipts.) A great amount of labor and considerable expense has been attached to the inauguration of this system of taxation. Under the original act creating the department, a large amount of money would eventually be derived, but after the act was amended and the rate of taxation lowered, the amount to be derived is insignificant in comparison with other departments.

I would recommend that the rate of taxation either be changed to what it was in the original act, or that the department be abolished. If the department is to be main-

tained, some course of procedure should be adopted whereby the collections of this tax could be enforced. As the present law stands, we can simply demand payment, but are powerless to enforce collection, when payment is refused. Under these conditions, any corporation, that is not compelled to appear before the courts, is enabled to exist and transact business throughout the entire term of their corporate existence without paying this tax; the result is that a large proportion of corporations ignore our demands altogether. An appropriation for three clerks should be made to carry on the business of this department.

I notice in previous Auditors' reports that mention is made, and recommendations offered relative to the salary of the Auditor of State, but I presume that the Fourteenth General Assembly, as former legislatures, will pay no attention whatever to the recommendation.

The responsibility attached to serving as Auditor of State is second to no other executive office, and the idea that this high executive office should pay only \$2,500.00 per annum, placing it on a par with such appointive offices as Boiler Inspector, Commisioner of Mines, receiving the same salaries, and with the State Engineer receiving a higher salary, is ridiculous. During the past administration, an additional responsibility has been placed upon the office on account of the collection of the corporation license tax.

I earnestly recommend an increase of salary for the State Auditor from \$2,500.00 to \$4,000.00 per annum.

I find it a difficult problem to make an accurate estimate of the excess revenues that will accrue to the general revenue funds for the years 1901 and 1902, the large corporations having refused to pay taxes upon their 1901 assessed valuations, except in a few counties, where a compromise has been effected. Should the corporations pay fifty per cent of the taxes charged against them, we can estimate that there will be an excess revenue of approximately \$200,000 for the biennial period, after having paid all appropriations made by the Thirteenth General Assembly. The disposition of this money is a matter for careful consideration. I would recommend one of two things. First-An appropriation of this money for the payment of deficiency claims of previous administrations, and the redemption of outstanding certificates of indebtedness; any excess to be applied to redemption of outstanding warrants of previous years. Second-Apply

#### BIENNIAL REPORT AUDITOR OF STATE OF COLORADO.

8

the entire amount to redemption of outstanding warrants of previous administrations which were issued in excess of the revenues of their respective years. This indebtedness is drawing interest at the rate of six per cent per annum, and if the warrants are not redeemed in the near future, the interest will be fully as great as the principal.

I beg to call your attention to the fact that the past excellent record of the Insurance Department has not only been maintained, but we are able to report the substantial increase of \$42,923.57 in receipts over those of the previous biennial period.

Reviewing the financial condition as a whole, I can not but feel that the present administration is to be congratulated. The floating debt of the state has been decreased over \$300,000 during the past two years, owing largely to operations of the new revenue law, whereby the income of the Secretary of State's office has been largely increased, together with the income from court fees and liquor licenses of the Treasurer's office, and corporation taxes collected by the Auditor, all of which will eventually lessen the rate of taxation upon the property owner.

In view of the fact that the appropriations made by the Thirteenth General Assembly were, in the aggregate, greater than ever before appropriated by any legislature, and taking into consideration these appropriations have all been paid in full, it is an agreeable surprise to find the floating debt of the state decreased to the extent mentioned. Should this record be maintained, it will be a question of only a few years when the state will be on a cash basis.

Following, in detail, will be found records showing the transactions of the office for the preceding two years.

Respectfully submitted,

C. W. CROUTER, Auditor of State.

## STATEMENT

#### SHOWING

Estimated Floating Debt of State, November 30, 1902. Estimated Expenditures for the Fiscal Years 1903 and 1904. Estimated General Fund Income for the Fiscal Years 1903 and 1904.

#### STATEMENT

## SHOWING ESTIMATED FLOATING DEBT OF STATE, NOVEMBER 30, 1902.

LIABILITIES.		
Outstanding interest bearing warrants of 1887 and prior Outstanding interest bearing warrants of 1888 Outstanding interest bearing warrants of 1889 Outstanding interest bearing warrants of 1891 Outstanding interest bearing warrants of 1892 Outstanding interest bearing warrants of 1893 Outstanding interest bearing warrants of 1894 Outstanding interest bearing warrants of 1896 Outstanding interest bearing warrants of 1896 Outstanding interest bearing warrants of 1896 Outstanding interest bearing warrants of 1898 Outstanding interest bearing warrants of 1898 Outstanding interest bearing warrants of 1899 Outstanding interest bearing warrants of 1900 Outstanding interest bearing warrants of 1900 Outstanding interest bearing warrants of 1902 Outstanding interest bearing warrants of 1902 Outstanding interest bearing capitol building warrants Outstanding interest bearing capitol building warrants	$\begin{array}{c} \$ 130,776 \ 71\\ 277,555 \ 65\\ 418,227 \ 54\\ 515 \ 200\\ 6.153 \ 400\\ 6.206 \ 53\\ 32,649 \ 50\\ 126 \ 91\\ 198 \ 54\\ 3.707 \ 95\\ 1.863 \ 81\\ 1.483 \ 03\\ 547 \ 02\\ 536,812 \ 56\\ 583,718 \ 28\\ 23,446 \ 13\\ 2,074 \ 92\\ 530,812 \ 56\\ 583,718 \ 28\\ 23,446 \ 13\\ 2,074 \ 93\\ 820,000 \ 00\\ 12,951 \ 45\\ \end{array}$	
Gross floating debt Bonded indebtedness, capitol building Bonded indebtedness, casual deficiency Bonded indebtedness, Cripple Creek insurrection Bonded indebtedness, Leadville riots Estimated interest due on bonds		\$ 2,968,782 68 600,000 00 100,000 00 70,500 00 223,000 00 11,200 00
Gross floating and bonded debt of state Less assets due the state		\$ 3,973,482 68 1,531,311 87
Total debt of state		\$ 2,442,170 81

#### STATEMENT

#### SHOWING ESTIMATED FLOATING DEBT OF STATE, NOVEMBER 30, 1902.

ASSETS.	-	Participa de la	de la
Cash in Treasury, general revenue, 1887 and prior			\$ 136 82
ash in Treasury, general revenue, 1888			659 99
ash in Treasury, general revenue, 1889			1,192 77
ash in Treasury, general revenue, 1890			229 92 83 39
ash in Treasury, general revenue, 1891			394 41
ash in Treasury, general revenue, 1892 ash in Treasury, general revenue, 1893			412 69
ash in Treasury, general revenue, 1894			338 70
ash in Treasury, general revenue, 1895			289 60
ash in Treasury, general revenue, 1896			1,446 38
ash in Treasury, general revenue, 1897			272 50
ash in Treasury, general revenue, 1898			4,059 26 4,946 51
a-h in Treasury, general revenue, 1899			14.444 35
ash in Treasury, general revenue, 1900			29,842 53
ash in Treasury, general revenue, 1901 ash in Treasury, general revenue, 1902			83,226 31
ash in Treasury, capitol building			44,139 51
ash in Treasury, Ute war debt			193 59
ash in Treasury, cash warrants			2,074 95
Cash in Treasury, capitol building bond sinking			164,953 46
Total Cash in Treasury for above funds			\$ 353,337 64
UNCOLLECTED REVENUE AS FOLLOWS:			
General revenue 1900 and prior tax		\$ 109,772 20	
General revenue 1901		353,843 87	
General revenue 1902		637,204 47	
Capitol building tax		341.905 47	
Ute war debt tax		6,931 42	
Capitol building bond sinking		210,675 82	
Total gross uncollected taxes		\$1,660.333 25	
DEDUCT AS FOLLOWS:		CO AMEL CO	
80 per cent. uncollected tax 1900 and prior	\$ 87,817 60	inter and	
50 per cent, uncollected tax 1901	176,921 93	100.000	
5 per cent. uncollected tax 1902	31,860 22 136,762 00		
40 per cent. uncollected capitol building tax	6,862 11		
99 per cent. uncollected Ute war debt tax 20 per cent, uncollected capitol building bond	0,002 11	1	
sinking tax	42,135 16		
Sinking tax			
		\$ 482,359 02	
		-	
	11 14	1.17	
Total uncollected taxes due the state			\$ 1,177,974 2

#### ESTIMATED EXPENDITURES

FOR THE FISCAL YEARS 1903 AND 1904.

			1		
Governor's sala	ry	\$ 10,000	00 0		
Governor's Pri-	vate Secretary	3,000			
Covernor's Ste	nographers	4,800			
Lieutenant Gov	vernor's salary	2,000 6,000			
Secretary of St	ate, salary ry of State, salary ate, clerks' fund	5,000			
Secretary of St	ate clerks' fund	24,000			
Printing Clerk	salary	3.000			
Auditor of Stat	e salary	5,000			
Deputy Auditor	e, clerks' fund	5,000	00 (		
Auditor of Stat	e, clerks' fund	5,400			
License Tax D	epartment.	0.00			
State Treasure	r's salary	12,000			
Deputy State 1	of Public Instruction, salary	8,400			
State I reasure	of Public Instruction salary	6.000			
Superintenden	of Public Instruction, clerks' fund	5,000			
Assistant State	Librarian	2,000	00 (		
Attorney Gene	Librarian	6,000	00 0		
Attorney Gener	al, assistants and stenographer	12,000			
Indges Suprem	e Court salaries (3)	30 000			
Reporter Supre	me Court, salary	6,000 2,400			
		7.000			
Clerk Supreme	Court	3,000			
Deputy Clerk S	Appeals solories (2)	30,000			
Clerk Court of	Court upreme Court Appeals, salaries (3) Appeals, salary	6.000			
Bailiff Court of	Appeals, salary Appeals. Supreme Court, salaries (3) Court of Appeals, salaries (3) Court of Appeals, salaries (3)	2,400			
Stenographers	Supreme Court, salaries (3)	6,000			
Stenographers	Court of Appeals, salaries (3)	6,000			
Judges District	Court, salaries (19) eys, salaries (13)	152,000	0 00		
District Attorn	eys, salaries (13)	20,800			
State Engineer	s asistants	6,000 5,000			
State Engineer	's assistants	4,000			
		3.000			
Coal Mine Ingr	ector, clerk hire	1.000			
Veterinary Sur	geon's salary itary Board expense	3,000	00 0		
Veterinary-San	itary Board expense	1,500			
Board of Arbitr	ation Members (2)	2,400	00 (		
Board of Arbitt	ation secretary's salary	2,400	00 0		
Board of Arbitr	ation, traveling expense of Land Commissioners	500			
Register Board	of Land Commissioners	3.600			
		6,000			
Appraisers, sai	aries (2) Commissioners, clerks' fund Commissioner, salary	6.800			
Deputy Labor	Commissioner, salary	3,600			
Boiler Inspecto	r. salary	5,000			
Deputy Boiler	r, salary Inspector, salary	3,000	00 0		
		153 (h 195	1000		
		D D KD Colla			
		S	1.2		
		10000			
		3.0.2			
		10000			
		1 2 2 2 2 2		8401	
		References of			
				1.19.19	
		1511			
Amount car	ried forward			\$	465,600
and oune car					

00

#### ESTIMATED EXPENDITURES.

FOR THE FISCAL YEARS 1903 AND 1904-Continued.

Amount brought forward	\$ 465,600 00	
Fourteenth General Assembly:	00 000 00	
Per Diem of Senators and Members	$63,000 00 \\ 5,000 00$	11 Marianas
Per Diem of Senate and House employes	38,000 00	
Contingent and incidental expenses, Fourteenth General	00,000 00	
Assembly	15,000 00	- interest
Legislative printing	30.000 00	and a sure
State Board of Charities and Corrections, secretary's salary	3,000 00	and the second
Expenses of Board and Board of Pardons	1,200 00 2,000 00	Arriston & Sec. 1
State Board of Charities and Corrections, stenographer Bureau of Protection, salaries members (3)	6,000 00	
Board of Health, secretary's salary	2,400 00	
Board of Health, clerks' fund	3 000 00	A SALE MENT
Board of Health, expense.	600 00	and the second second
Board of Health, emergency fund	4,000 00	
Board of Law Examiners, expense Dairy Commissioner and deputy and expense	500 00	In the second second
Dairy Commissioner and deputy and expense	5,400 00	
Board of Equalization, secretary's salary Game and Fish Wardens and Commissioner, salaries	$3,000 \ 00$ 14,400 00	1.5 an ar an endated
Fish Hatcheries superintendent and deputies' salaries	15,600 00	
Fish Hatcheries, maintenance	10,300 00	1
Fish Hatcheries, maintenance. Fish and Game clerk Fish and Game Commissioner and deputies and Superinten-	1,800 00	
Fish and Game Commissioner and deputies and Superinten-		
dent Hatcheries, expense	3,500 00	
Horticultural Bureau, secretary and expense	5,000 00	
Historical and Natural History Society, curator and expense	3,600 00	
Bureau of Mines, commissioner's salary	$5,000 \ 00 \\ 6,000 \ 00$	
Bureau of Mines, inspector's salaries Bureau of Mines, clerk	5,000 00	
Bureau of Mines, commissioner's and inspector's expense	6,000 00	
Governor's contingent fund.	5,000 00	
Secretary of State, office expense	3,000 00	
Superintendent of Public Instruction, expense	1,000.00	
Maintenance State Library	1,000 00	
State Engineer, expense Inspector of Coal Mines and deputy expense	1,000 00	
Poord Land Commissioners and deputy expense	$2,000 \ 00 \ 6,400 \ 00$	
Board Land Commissioners, expenses and filing fees Boiler Inspector and deputy, expense	2,000 00	
Assessor's expense	8,000 00	
	40,000 00	
Incidental and contingent expenses of departments, estimated.	125,000 00	
Insane Asylum, maintenance	100,000 00	
Industrial School, boys	90.000 00	
Industrial School, girls	6,000 00 200.000 00	
Industrial School, girls Penitentiary, maintenance Reformatory, maintenance	75,000 00	
Soldiers' and Sailors' Home	30,000 00	
Interest on casual deficiency bonds	8,000 00	
Soldiers' and Sallors' Home Interest on casual deficiency bonds Interest on warrants 1903 and 1904, estimated	36,000 00	
	Contraction (199	
Total		00 000 001 1 5
10tal		\$ 1,463,300 00

#### ESTIMATED GENERAL REVENUE FUND INCOME FOR THE FISCAL YEARS, 1903 AND 1904.

Assessment of 1903, estimated	\$358,000,000 00	i la segura
Assessment of 1904, estimated	360,000,000 00	
Total		\$718,000,000 00
Tax of 1 4-5 mills on one dollar	\$ 1,292,400 00	
Less 5 per cent, uncollectible	64,620 00	
Total tax collectible		\$ 1,227,780 00
Fees Secretary of State two years, estimated	\$ 300,000 00	
Insurance department two years, estimated	245,000 00	
License tax department two years, estimated	60,000 00	
Fees State Treasurer two years, estimated	120,000 00	
Interest on deposits, estimated	25,000 00	
Receipts from all other sources, estimated	25,000 00	
Total revenue other than tax, estimated		775,000 00
Total estimated income of revenue		\$ 2,002,780 00

## EXHIBITS

Showing Transactions for Two Years Ending November 30, 1902.

TRANSCRIPT OF GENERAL LEDGER ACCOUNTS.

## GENERAL LEDGER ACCOUNTS.

#### AGRICULTURAL COLLEGE INVESTMENT FUND.

Dec. 1	To balance	\$ 25,492 94	
	To warrants purchased for investment	157,001 06	
	By warrants redeemed		\$ 115,751 19
	By balance		66,742 81
		\$ 182,494 00	\$ 182,494 00

#### INTERNAL IMPROVEMENT INVESTMENT FUND.

1900			
Dec. 1	To balance	\$ 47,450 92	
	To warrants purchased for investment	21,283 66	
	By warrants redeemed		\$ 27,769 16
	By balance		40,965 42
		\$ 68,734 58	\$ 68,734 58

#### INTERNAL IMPROVEMENT INCOME INVESTMENT FUND.

1900			
Dec. 1	To balance	\$ 22,544 87	
	To warrants purchased for investment	17,017 16	
	By warrants redeemed		\$ 6,464 57
	By balance		33,097 46
		\$ 39,562 03	\$ 39,562 03

2

#### PUBLIC SCHOOL INVESTMENT FUND.

1900 Dec. 1	To balance	• \$ 949,742 29	
Dec. 1	To warrants purchased for investment	1,033,798 90	
	By warrants redeemed		\$ 824,780 44
	By balance		1,158,760 75
		\$ 1,983,541 19	\$ 1,983,541 19

#### UNIVERSITY INVESTMENT FUND.

1900 Dec, 1	To balance	\$ 29,984 03	
	To warrants purchased for investment	28,506 31	
	By warrants redeemed		\$ 20,989 75
	By balance		37,500 59
		\$ 58,490 34	\$ 58,490 34

#### GENERAL APPROPRIATIONS 1890 AND PRIOR FUND.

1900 Dec. 1	To balance	\$ 877,336 29	
Dec. I	By warrants redeemed		\$ 50,776 39
	By balance		826,559 90
		\$ 877,336 29	\$ 877,336 29

#### 

#### GENERAL APPROPRIATIONS 1891 FUND.

#### GENERAL APPROPRIATIONS 1892 FUND.

1900			
Dec. 1	To balance	\$ 6,363 86	
	By warrants redeemed		\$ 210 46
	By balance		6,153 40
		\$ 6,363 86	\$ 6,363 86

#### GENERAL APPROPRIATIONS 1893 AND 1894 FUND.

1900 Dec. 1	To balance	\$ 40,415 83	
	By warrants redeemed.		\$ 1,559 80
	By balance		38,856 03
		\$ 40,415 83	\$ 40,415 83

#### GENERAL APPROPRIATIONS 1895 AND 1896 FUND.

1900			
Dec. 1	To balance	\$ 1,907 12	
	To appropriations.	- 2,295 46	
	By warrants redeemed		\$ 3,217 43
	By balance		985 15
	A TRADITION TO TANK AND TRADE	\$ 4,202 58	\$ 4,202 58

#### GENERAL APPROPRIATIONS 1897 AND 1898 FUND.

1900			
Dec. 1	To balance	\$ 17,950 61	
	To appropriations	5 457 78	
	By warrants redeemed		\$ 7,992 32
	By balance, Unexpended penitentiary labor transferred		9,365 75
	By balance		6,050 32
		\$ 23,408 39	\$ 23,408 39

1900 Dec. 1	To balauce.	\$ 423,653 86	
Dec. 1	To appropriations	30,000 00	
	By warrants redeemed		\$ 445,668 35
	By UNEXPENDED BALANCES AS FOLLOWS-		
			1,155 39
	Board of law examiners		243 4
	Board of charities and corrections		538 74
	Board of pardous		161 00
	Board of arbitration		391 9
	Dependent children's home		255 1
	Dairy commissioners		339 0:
	Fish hatcheries		1,358 31
	Fish and game		31 65
	Horticultural board		177 3
	Insane asylum maintenance		70
	Industrial school		1,167 3
	Industrial school, girls		4 6
	By balance		2,160 8
		\$ 453,653 88	\$ 453,653 8

#### GENERAL APPROPRIATIONS 1899 AND 1900 FUND.

#### GENERAL APPROPRIATIONS 1901 AND 1902.

To appropriations	\$1,991,378 30	
By warrants redeemed		\$1,239,762 34
By balance		751,615 96
	\$1,991,378 30	\$1,991,378 30

#### SPECIAL APPROPRIATIONS FUND.

1900 Dec. 1	To balance	\$ 642,904 61	
	To appropriations capitol building	135,000 00	
	By warrants redeemed		\$ 152,889 04
	By unexpended balance		231 10
	By balance		624,784 47
		\$ 777,904 61	\$ 777,904 61

#### STATE TREASURER OR CASH.

1900		and the second	
Dec. 1	To balance		\$ 806,501 15
	To received county treasurers (taxes)	\$2,183,976 08	
	To received land board	372,376 79	
	To received investment warrants redeemed	995,755 11	
	To received investment warrants interest	41,446 95	
	To received interest on deposits	29,670 58	
	To received secretary agricultural college	12,526 80	
	To received U. S. government	73,485 49	
	To received adjutant general	475 06	
	To received governor of Colorado	475 32	
	To received warden of penitentiary	43,747 21	
	To received commander soldiers' and sailors' home	41 75	
	To received secretary board medical examiners	2,176 00	
	To received clerk court of appeals	2,890 00	
	To received clerk supreme court	4,451 00	
	To received insurance department	259,315 86	
	To received boiler inspector	10,700 00	
	To received secretary girls' industrial school	22,489 15	
	To received superintendent industrial school	4,991 53	
	To received auditor of state	58,013 82	
	To received treasurer of state	125,649 46	
	To received secretary of state	363,737 60	
	To received fish and game commissioner	4,211 20	
	To received secretary board of capitol managers	115 00	And the second
	To received state engineer	701 60	1 1 1 1 1 1 1 1 1 1 1 1 1 1 1 1 1 1 1
	To received superintendent public instruction	2,307 65	1.16.19
	To received W. F. Hynes, J. P.	10 05	1948 11
	To received county treasurers (inheritance tax)	539 77	4,616,276 83
			\$5,422,777 98

1900			
Dec. 1	BY DISBURSEMENTS AS FOLLOWS:		
	By cash warrants paid	\$1,286,791 40	
	By capitol building warrants redeemed	121,932 19	
	By capitol building warrants interest paid	49,721 03	
	By insane asylum tax levy warrants 1900 and prior redeemed	30,956 85	
	By insane asylum tax levy warrants 1900 and prior, interest paid	1,265 55	
	By 1889, 1893, 1894, 1895, 1896, 1897, 1898, 1899 and 1900 outstanding warrants redeemed	509,497 60	
	By interest paid on 1889, 1893, 1894, 1895, 1896, 1897, 1898, 1899 and 1900 warrants redeemed	61,372 23	
	By 1901 and 1902 revenue warrants redeemed	1,239,479 03	
	By interest paid on 1901 and 1902 warrants re- deemed	26,546 77	
	By insurance department warrants paid	28,786 82	
	By warrants purchased for investment fund	1,257,607 09	
	By interest on capitol building bonds paid	24,051 50	
	By interest on casual deficiency bonds paid	8,950 00	
	By interest on insurrection bonds paid	23,628 60	
	By premiums on assessors' bouds paid	.2,263 77	\$ 4,672,850 4
	By cash on hand in Treasury		749,927 5
			\$ 5,422,777 9

#### STATE TREASURER OR CASH.

#### UTE WAR DEBT FUND "SUSPENSE."

1900 Dec. 1	To balance	\$ 1,356 20	
	By balance	 	\$ 1,356,20
		\$ 1,356 20	\$ 1,356 2

#### OUTSTANDING UTE WAR DEBT WARRANTS FUND.

1900 Dec. 1	By balance To balance	\$ 1,356 20	\$ 1,356 20
		\$ 1,356 20	\$ 1,356 20

22

#### UTE WAR DEBT FUND.

1900			
Dec. 1	By balance	 	\$ 1,356 20
	'To balance	\$ 1,356 20	
		\$ 1,356 20	\$ 1,356 20

ASSESSORS FUND.

By appropriation	 	\$ 3,686 75
To warrants	\$ 3,686 75	
	\$ 3,686 75	\$ 3,686 75

AGRICULTURAL COLLEGE APPROPRIATION FUND.

By appropriation.	 	\$ 8,000 00
To warrants	\$ 8,000 00	
	\$ 8,000 00	\$ 8,000 00

#### HIRAM P. BENNETT FUND.

1900			
Dec. 1	By balance		\$ 68 16
	To warrants	\$ 68 16	
		\$ 68 16	\$ 68 16

#### BUREAU OF MINES FUND.

1900			
Dec. 1	By balance		\$ 1,155 39
	By appropriations		22,333 34
	To warrants	\$ 21,792 38	
	To transfer of unexpended balance	1,155 39	
	To balance	540 96	
		\$ 23,488 73	\$ 23,488 73

#### BOARD OF LAW EXAMINERS FUND.

1900			
Dec. 1	By balance	 	\$ 243 45
	By appropriations	 	600 00
	To transfer of unexpended balance	\$ 243 45	
	To warrants	494 35	
	To balance	105 65	
		\$ 843 45	\$ 843 45

#### BOARD OF HEALTH EMERGENCY FUND.

By appropriation	 	\$ 4,000 00
To warrants	\$ 3,955 16	
To balance	44 84	
	\$ 4,000 00	\$ 4,000 00

#### BOARD OF HEALTH FUND.

By appropriation To warrants To balance	\$ 5,946 48 53 52	\$ 6,000 00
	\$ 6,000 00	\$ 6,000 00

#### BOARD OF CHARITIES AND CORRECTIONS FUND.

1900			1	1 August
Dec. 1	By balance	 	\$	538 74
	By appropriations	 		6,000 00
	To transfer of unexpended balance	\$ 538 74	1	
	To warrants	5,788 45		
	To balance	211 55		
	and the second second second	\$ 6,538 74	\$	6,538 74

#### BOARD OF PARDONS FUND.

1900			
Dec. 1	By balance	 	\$ 161 00
	By appropriations	 	100 00
	To unexpended balance transfer	\$ 161 00	
	To warrants	 63 15	
	To balance	36 85	
		\$ 261 00	\$ 261 00

#### BOARD OF ARBITRATION FUND.

1900		A CONTRACTOR		
Dec. 1	By balance		\$	391 96
	By appropriations		i non	4,900 00
	To transfer of unexpended balance	\$ 391 96	1	
	To warrants	4,549 60	1 50	
	To balance	350 40		
	· · · · · · · · · · · · · · · · · · ·	\$ 5,291 96	\$	5,291 96

#### BUREAU OF PROTECTION FUND.

By appropriation		\$ 6,000 00
To warrants	\$ 4,000 00	
To balance	2,000 00	
	\$ 6,000 00	\$ 6.000 00

#### CAPITOL BUILDING APPROPRIATION FUND.

1900	•		• •
Dec. 1	By balance By appropriation		\$ 22,576 59 53,000 00
	To warrants	\$ 38,482 11	55,000 00
	To balance	37,094 48	
	and the state of the second	\$ 75,576 59	\$ 75,576 59

1900 Dec. 1	By balance By appropriation To warrants To balance	\$ 5,248 81 3,126 64	\$ 3,375 45 5,000 00
		\$ 8,375 45	\$ 8,375 45

#### CAPITOL BUILDING FURNISHING FUND.

#### CAPITOL BUILDING MAINTENANCE FUND.

1900			
Dec. 1	By balance		\$ 231 10
	By appropriations		77,000 00
	To transfer of unexpended balance	\$ 231 10	
	To warrants	76,179 48	
	To balance	820 52	
		\$ 77,231 10	\$ 77,231 10

#### RELIEF W. C. CHAPMAN FUND.

By appropriation To warrants	\$ 550 00	\$ 550 0
	\$ 550 00	\$ 550 0

#### DEPENDENT CHILDRENS' HOME FUND.

1900 Dec. 1	By balance By appropriation To transfer of unexpended balance To warrants	\$ 255 14 43,000 00	\$ 255 14 43,000 00
		\$ 43,255 14	\$ 43,255 14

.

## By appropriation \$ 30,000 00 To warrants \$ 30,000 00 \$ 30,000 00 \$ 30,000 00

#### DEPENDENT CHILDREN'S HOME BUILDING FUND.

#### DAIRY COMMISSIONERS' FUND.

1900			1	
Dec. 1	By balance		\$	339 01
	By appropriations			5,400 00
	To transfer of unexpended balance	\$ 339 01		
	To warrants	5,213 58		
	To balance	186 42	1	
		\$ 5,739 01	\$	5,739 01

#### C. K. FLEMING RELIEF FUND.

By appropriation	 	\$ 1,900 00
To warrants	\$ 1,900 00	
	\$ 1,900 00	\$ 1,900 00

#### EXPOSITION FUND.

By appropriation		\$ 50,000 00
To warrants	\$ 30,000 00	
To balance	20,000 00	
	\$ 50,000 00	\$ 50,000 00

#### FISH HATCHERIES FUND

1900 Dec. 1	By balance	 	\$	1,523 31
	By appropriations	 		6,400 00
	To transfer of unexpended balance	\$ 1,358 31	R	
	To warrants	6,413 93		
	To balance	151 07		
		\$ 7,923 31	\$	7,923 31

#### FISH AND GAME FUND.

190	0					
Dec.	1	By balance	 		\$ 31	62
	•	By appropriations	 		35,933	33
		To transfer of unexpended balance	\$ 31	62		
		To warrants	35,595	83		
		To balance	337	50		
			\$ 35,964	95	\$ 35,964	95

GIRLS' INDUSTRIAL SCHOOL BUILDING FUND.

By appropriation		\$ 17,000 00
To warrants	\$ 16,988 46	
To balance	11 54	
	\$ 17,000 00	\$ 17,000 00

#### GUNNISON NORMAL FUND.

By appropriation To warrants To balance	\$ 2,499 88 12	\$ 2,500 00
and a second	\$ 2,500 00	\$ 2,500 00

#### GENERAL INCIDENTAL FUND.

By appropriations	··	\$ 329,500 00
To warrants	\$ 279,981 62	
To balance	49,518 38	
	\$ 329,500 00	\$ 329,500 00

#### HENRY L. ACKER RELIEF FUND.

1900 Dec. 1	By balance	 	\$ 759 22
	To warrants	\$ 74 52 684 70	
	To balance	 759 22	\$ 759 2

#### MAURICE C. HAYES RELIEF FUND.

By appropriation	\$ 1,355 00	\$ 1,355 00
	\$ 1,355 00	\$ 1,355 00

#### MAURICE C. HAYES RELIEF FUND.

By appropriation	 	\$ 15 00
To warrants	\$ 15 00	
	\$ 15 00	\$ 15 00

#### GOVERNOR'S CONTINGENT FUND.

By appropriation			\$ 5,000 00
To warrants	\$	3,575 83	
To balance	1	1,424,17	
	\$	5,000 00	\$ 5,000 00

#### HORTICULTURAL BOARD FUND.

1900			
Dec. 1	By balance		\$ 177 37
	By appropriation		5,000 00
	To transfer of unexpended balance	\$ 177 37	
	To warrants	4,981 21	
	To balance	18 79	
		\$ 5,177 37	\$ 5,177 37

#### HISTORICAL AND NATURAL HISTORY SOCIETY FUND.

By appropriations To warrants To balance	\$ 3,599 48 52	\$ 3,600 00
	\$ 3,600 00	\$ 3,600 00

#### 

#### INSANE ASYLUM MAINTENANCE FUND.

INSANE ASYLUM INSURANCE FUND.

By appropriation	 	\$ 5,000 00
To warrants	\$ 5,000 00	
Converse and a second	\$ 5,000 00	\$ 5,000 00

#### INSANE ASYLUM REPAIRS FUND.

By appropriation To warrants To balance	\$ 5,999 81 19	\$.	6,000 00
Sherri timetin sasuk musik	\$ 6,000 00	\$	6,000 00

#### INSANE ASYLUM FIRE ESCAPE FUND.

By appropriation				\$ 3,000 0
To warrants	\$	2,850	00	
To balance		150	00	
	-	3,000		 

#### INSANE ASYLUM LEVEE FUND.

By appropriation	 	\$ 7,500 00
To warrants	\$ 7,481 00	
To balance	19 00	
	\$ 7,500 00	\$ 7,500 00

#### INSANE ASYLUM HEATING PLANT.

By appropriation		\$ 20,000 00
To warrants	\$ 19,999 95	
To balance	05	
	\$ 20,000 00	\$ 20,000 00

#### INDUSTRIAL SCHOOL DEFICIENCY FUND.

By appropriation	 	\$ 4,795 08
To warrants	\$ 4,489 01	
To balance	306 07	
	\$ 4,795 08	\$ 4,795 08

#### INDUSTRIAL SCHOOL FUND.

1900 Dec. 1	By balance		\$ 1,167 31
	By appropriation		90,000 00
	To transfer of unexpended balance	\$ 1,167 31	
	To warrants	90,000 00	
		\$ 91,167 31	\$ 91,167 31

#### INDUSTRIAL SCHOOL GIRLS FUND.

1900			
Dec. 1	By balance		\$ 4 60
	By appropriation		5,000 00
	To transfer of unexpended balance	\$ 4.60	
	To warrants	4,999 38	
	To balance	62	
	,	\$ 5,004 60	\$ 5,004 60

#### INDUSTRIAL SCHOOL GIRLS' PURCHASE FUND.

By appropriation To warrants To balance	\$ 2,999 00 1 00	\$ 3,000 00
	\$ 3,000 00	\$ 3,000 00

#### INAUGURATION EXPENSE FUND.

By appropriation	 	\$ 200 00
To warrants	\$ 169 65	
To balance	30 35	
	\$ 200 00	\$ 200 00

#### LEGISLATIVE FUND.

By appropriations To warrants To balance	\$ 99,978 19 21 81	\$ 100,000 00
	\$ 100,000 00	\$ 100,000 00

#### LEGISLATIVE EXPENSE FUND.

By appropriations		\$ 14,000 00
To warrants	\$ 13,936 67	
To balance	63 33	
	\$ 14,000 00	\$ 14,000 00

#### LEGISLATIVE INVESTIGATION FUND.

By appropriation	 	\$ 711 45
To warrants	\$ 711 45	
•	\$ 711 45	\$ 711 45

#### LEGISLATIVE EXTRA SESSION FUND.

By appropriation		\$ 41,706 90
To warrants	\$ 41,706 90	
	\$ 41,706 90	\$ 41,706 90

#### LIBRARY COMMISSIONER'S FUND.

By appropriations	\$ 499 65	\$ 500 00
To balance	35	
	\$ 500 00	\$ 500 00

#### J. C. MARTINEZ RELIEF FUND.

By appropriation	 	\$ 180 00
To warrants	\$ 180 00	
	\$ 180 00	\$ 180 00

#### MUTE AND BLIND MAINTENANCE FUND.

By appropriation To warrants To balance	\$ 16,165 08 1,834 92	\$ 18,000 00
	\$ 18,000 00	\$ 18,000 00

#### OUTSTANDING WARRANTS 1887 AND PRIOR FUND.

1900			
Dec. 1	By balance		\$ 130,776 71
	To balance	\$ 130,776 71	
		\$ 130,776 71	\$ 130,776 31

3

#### OUTSTANDING WARRANTS 1888 FUND.



#### OUTSTANDING WARRANTS 1889 FUND.

1900 Dec. 1	By balance To warrants redeemed To balance	\$ 50,776 39 418,227 54	\$ 469,003 93
		\$ 469,003 93	\$ 469,003 93

#### OUTSTANDING WARRANTS 1891 FUND.

1900 Dec. 1	By balance	 	\$ 315 20
	To balance	\$ 315 20	
		\$ 315 20	\$ 315 20

#### OUTSTANDING WARRANTS 1892 FUND.

1900			
Dec. 1	By balance		\$ 6,153 40
	To balance	\$ 6,153 40	
	•	\$ 6,153 40	\$ 6,153 40

#### OUTSTANDING WARRANTS 1893 FUND.

1900			0 510 50
Dec. 1	By balance	 	\$ 6,710 58
	To warrants redeemed	\$ 504 05	
	To balance	6,206 53	
		\$ 6,710 58	\$ 6,710 58

#### OUTSTANDING WARRANTS 1894 FUND.

		# 99 705 95
		\$ 33,705 25
edeemed	\$ 1,055 75	
	 32,649 50	
	99 705 95	\$ 33,705 25
		32,649 50

#### OUTSTANDING WARRANTS 1895 FUND.

1900 Dec. 1	By balance		\$	218 91
	By warrants issued		*	1,677 68
1.	To warrants redeemed	\$ 1,769 68		
	To balance	126 91		
		\$ 1,896 59	\$	1,896 59

#### OUTSTANDING WARRANTS 1896 FUND.

1900 Dec. 1	By balance		\$ 1,091 29
	By warrants issued		550 00
	To warrants redeemed	\$ 1,447 75	
	To balance	193 54	
		\$ 1,641 29	\$ 1,641 29

#### OUTSTANDING WARRANTS 1897 FUND.

1900				
Dec. 1	By balance	 	\$	6,475 64
	To warrants redeemed	\$ 2,767 69		
	To balance	3,707 95	1	
		\$ 6,475 64	\$	6,475 64

#### OUTSTANDING WARRANTS 1898 FUND.

1900 Dec. 1	By balance By warrants issued			\$	1,936 73 5,151 71
	To warrants redeemed	\$	5,224 63 1,863 81		
	To balance	5	7,088 44	5	7,088 44

#### OUTSTANDING WARRANTS 1899 FUND.

1900 Dec. 1	By balance By warrants issued To warrants redeemed To balance	\$ 57,176 67 1,483 03	\$ 43,659 70 15,000 00
		\$ 58,659 70	\$ 58,659 70

#### OUTSTANDING WARRANTS 1900 FUND.

1900 Dec. 1	By balance		\$ 373,755 92
	By warrants issued		15,566 09
	To warrants redeemed	\$ 388,774 99	
	To balance	547 02	
		\$ 389,322 01	\$ 389,322 01

#### OUTSTANDING WARRANTS 1901 FUND.

By warrants issued		\$1,001,083 26
To warrants redeemed	\$ 891,110 74	
To balance	109.972 52	
	\$1,001,083 26	\$1,001,083 26

#### OUTSTANDING WARRANTS 1902 FUND.

By warrants issued		\$ 885,180 85
To warrants redeemed	\$ 348,368 29	
To balance	536,812 56	
	\$ 885,180 85	\$ 885,180 85

#### OUTSTANDING CAPITOL BUILDING WARRANTS.

Dec. 1	By balanceBy warrants issuedTo warrants redeemedTo balance	\$ 121,932 19 583,718 28	\$ 585,740 07 119,910 40
		\$ 705,650 47	\$ 705,650 47

#### OUTSTANDING CASH WARRANTS FUND.

1900 Dec. 1	By balance	\$1,286,791 40	\$ 3,234 64 1,285,631 71
	To balance	2,074 95 \$1,288,866 35	\$1,288,866 35

#### DUPLICATE OUTSTANDING UTE WAR DEBT WARRANTS FUND.

1900 Dec, 1	By balance	\$ 1,356 20	\$ 1,356 20
		\$ 1,356 20	\$ 1,356 20

## OUTSTANDING INSANE ASYLUM TAX LEVY WARRANTS 1900 AND PRIOR.

1900 Dec. 1	By balance To warrants redeemed To balance	\$ 30,956 85 24 55	\$ 30,891 40
		\$ 30,981 40	\$ 30,981 40

OFFICERS' EXPENSE 1901 AND 1902 FUND.

By appropriations To warrants	<b>\$ 13,937</b> 58	\$ 14,300 00
To balance	362 42	* 11.200.000
	\$ 14,300 00	\$ 14,300 00

OFFICERS' SALARY 1901 AND 1902 FUND.

By appropriations		\$ 479,144 00
To warrants	\$ 471,623 96	
To balance	7,520 04	
	\$ 479,144 00	\$ 479.144 00

#### PUEBLO CONTEST EXPENSE FUND.

By appropriation			\$ 1.422 53
To warrants	47	1,422 53	
	\$	1,422 53	\$ 1,422 53

#### PENITENTIARY LABOR FUND.

1900 Dec. 1	By balance		\$	9,365 75
	To transfer of unexpended balance	\$ 9,365 75		
		\$ 9,365 75	44	9,365 75

### PENITENTIARY APPROPRIATION FUND.

By appropriations		\$ 195,000 00
To warrants	\$ 194,953 00	
To balance	47 00	
	\$ 195,000 00	\$ 195,000 00

#### REFORMATORY FUND.

1900 Dec. 1	By balance By appropriation To warrants	\$ 75,401 09	\$ 401 09 75,000 00
		\$ 75,401 09	\$ 75,401 09

#### REFORMATORY BUILDING FUND.

By appropriation	 	\$ 7,000 00
To warrants	\$ 773 48	
To balance	6,226 52	
	\$ 7,000 00	\$ 7,000 00

### REFORMATORY HEATING PLANT FUND.

By appropriation		\$ 3,000 00
To balance	\$ 3,000 00	
	\$ 3,000 00	\$ 3,000 00

### W. R. CALLICOTTE RELIEF FUND.

By appropriation	 	\$ 500 00
To warrants /	\$ 500 00	
	\$ 500 00	\$ 500 00

### ROUTT COUNTY HATCHERY FUND.

By appropriation To warrants To balance	\$ 4,398 97 1 03	\$ 4,400 00
	\$ 4,400 00	\$ 4,400 00

### STATE LIBRARY MAINTENANCE FUND.

By appropriation	 	\$ 1,000 00
To warrants	\$ 1,000 00	
	\$ 1,000 00	\$ 1,000 00

### STATE BOUNDARY LINE SURVEY FUND.

By appropriation		\$ 4,000 00
To warrants	\$ 3,871 30 128 70	
	\$ 4,000 00	\$ 4,000 00

#### H. N. SALES RELIEF FUND.

By appropriation	 	\$ 25 00
To warrants	\$ 25 00	
	\$ 25 00	\$ 25 00

### NORMAL SCHOOL APPROPRIATION FUND.

By appropriation		\$ 25,000 00
To warrants	\$ 21,704 11	
To balance	3,295 89	
	\$ 25,000 00 /	\$ 25,000 00

#### SCHOOL OF MINES BUILDING FUND.

By appropriation		\$ 25,000 00
To warrants.	\$ 22,300 00	
To balance	2,700 00	
	\$ 25,000 00	\$ 25,000 00

#### SOLDIERS' AND SAILORS' HOME FUND.

By appropriation		\$ 40,000 00
To warrants	\$ 39,999 75	
To balance	25	
	\$ 40,000 00	\$ 40,000 00

#### SOLDIERS' AND SAILORS' HOME IMPROVEMENT FUND.

By appropriation		\$ 10,000 00
To warrants	\$ 10,000 00	
	\$ 10,000 00	\$ 10,000 00

### C. S. THOMAS ET AL. RELIEF.

By appropriation To warrants	\$ 5,000 00	\$ <b>5,000</b> 00
	\$ 5,000 00	\$ 5,000 00

### UNIVERSITY SUPPORT FUND.

By appropriation To warrants	\$ 116,498 97	\$ 120,000 00
To balance	3,501 03 \$ 120,000 00	\$ 120,000 00

### PENITENTIARY IMPROVEMENT FUND.

By appropriation	 	\$ 2,500 00
To warrants	\$ 1.287 18	
To balance	1,212 82	
	\$ 2,500 00	\$ 2,500 00

### ARAPAHOE AND MESA COUNTY ROAD FUND.

By appropriation internal improvement income		\$ 35,000 00
To warrants	\$ 34,155 31	
To balance	844 69	
	\$ 35,000 00	\$ 35,000 00

### AGRICULTURAL COLLEGE FUND.

1900			
Dec. 1	By balance		\$ 15,499 23
	By receipts from levy.		101,805 85
	To warrants	\$ 107,290 18	
	To balance	10,014 90	
		\$ 117,305 08	\$ 117,305 08

### AGRICULTURAL COLLEGE LAND PERMANENT FUND.

1900				
Dec. 1	By balance		\$ 84,553 95	
	By receipts land board		5,590 90	
	To balance	\$ 90,144 85		
		\$ 90,144 85	\$ 90,144 85	

#### 1900 By balance Dec. 1 \$ 5,498 86 By receipts land board\_\_\_\_\_ 14.023 70 By receipts interest on warrants 4,526 91 By receipts interest on deposits 1,705 65 To warrants\_\_\_\_\_\_\$ 23,976 03 To balance 1,779 09 \$ 25,755 12 \$ 25,755 12

### AGRICULTURAL COLLEGE LAND INCOME FUND.

#### AGRICULTURAL COLLEGE SPECIAL FUND.

1900 Dec. 1	By balance		\$ 126 78
	By receipts from secretary		11,672 73
	To warrants	\$ 11,721 53	
	To balance	77 98 .	
		\$ 11,799 51	\$ 11,799 51

### AGRICULTURAL COLLEGE LIBRARY FUND.

1900			
Dec. 1	By balance	 	\$ 137 70
	By receipts from secretary	 	854 07
	To warrants	\$ 384 47	
	To balance	607 30	
		\$ 991 77	\$ 991 77

### AGRICULTURAL COLLEGE AND MECHANIC ARTS FUND.

1900			
Dec. 1	By balance		\$ 16,429 57
	By receipts U. S. government		50,000 00
	To warrants	\$ 49,558 40	
	To balance	16,871 17	
		\$ 66,429 57	\$ 66,429 57

### APPRAISEMENT FUND.

1900			
Dec. 1	By balance		\$ 60 02
	By receipts land board		1,373 00
	To warrants	\$ 1,047 46	
	To balance	385 56	
		\$ 1,433 02	\$ 1,433 02

### BRAND DEPARTMENT EXPENSE FUND.

1900 Dec. 1	By receipts secretary of state	 	\$ 6,314 35
	To warrants	\$ 6,314 35	
		\$ 6,314 35	\$ 6,314 35

### CAPITOL BUILDING FUND.

1900 Dec. 1	By balance		\$ 442 48
	By receipts from levy To interest paid on warrants	\$ 307 84	1,043 99
	To transfer capitol building and interest on bonds	1,178 63	
		\$ 1,486 47	\$ 1,486 47

### CAPITOL BUILDING AND INTEREST ON CAPITOL BUILDING BONDS FUND.

1900			
Dec. 1	By balance		\$ 12,221 68
	By receipts from levy		253,520 19
	By transfer from capitol building and interest on capitol building bonds		1,664 82
	By receipts from board of capitol managers		115 00
	To warrants redeemed and interest	\$ 178,330 68	
	To interest on bonds	45,051 50	
	To balance	44,139 51	
		\$ 267,521 69	\$ 267,521 69

### CAPITOL BUILDING BOND SINKING FUND.

1900 Dec. 1	By balance By receipts from levy		\$ 26,311 42 138,642 04
	To balance	\$ 164.953 46	100,012 01
		\$ 164.953 46	\$164,952 46

### CHEYENNE COUNTY ARTESIAN WELL FUND.

By appropriation H. B. No. 28	 	\$ 4,000 00
To warrants	\$ ,3,619 82	
To balance	380 18	
	\$ 4,000 00	\$ 4,000 00

### CLEAR CREEK COUNTY ROAD AND BRIDGE FUND.

By appropriation H. B. No. 381	\$ 5,000 00	\$ 5,000 00
	\$ 5,000 000	\$ 5,000 00

### DOUGLAS COUNTY ROAD FUND.

1900 Dec. 1	By balance		\$ 1,990 97
	To warrants To balance	\$ 1,718 83 272 14	
		\$ 1,990 97	\$ 1,990 97

#### ESCHEATS FUND.

1900			
Dec. 1	By balance	 	\$ 123 79
	To balance	\$ 123 79	
		\$ 123 79	\$ 123 79

### GAME FUND.

1900			
Dec. 1	By balance		\$ 270 95
	By receipts from game commissioner		4,211 20
	By receipts from W. F. Hynes, J. P		10 05
	To warrants	\$ 4,479 58	
	To balance	12 62	
		\$ 4 492 20	\$ 4,492 20

CAN	TTOU	INTO	TTT	ND
GA	UG.	ING	FU	ND.

1900 Dec. 1	By balance		\$	403 40
. 1	By receipts state engineer		¥	701 60
	To warrants	\$ 1,049 65		
	To balance	55 35		
		\$ 1,105 00	\$	1,105 00

#### GUNNISON RIVER BRIDGE FUND.

By appropriation H, B, No, 45 To warrants	\$ 6,000 00	\$ 6,000 00
	\$ 6,000 00	\$ 6,000 00

### GARFIELD COUNTY ARTESIAN WELL FUND.

By appropriation H. B. 157 To warrants To balance	\$ 2,343 52 156 48	\$ 2,500 00
	\$ 2.500 00	\$ 2,500 00

### GENERAL REVENUE 1887 FUND.

1900 Dec. 1	By balance		\$ 136 82
	To balance	\$ 136 82	
		\$ 136 82	\$ 136 82

### GENERAL REVENUE 1888 FUND.

1900		
Dec. 1	By balance	\$ 655 53
	By receipts from levy	4 46
	To balance	
	\$ 659.99	\$ 659 99

### GENERAL REVENUE 1889 FUND.

1900 Dec. 1	Pr belance		¢ 00.972.12
Dec. 1	By balance		\$ 89,376 16
	By receipts from levy		85
	To warrants redeemed and interest	\$ 88,184 24	
	To balance	1,192 77	
		\$ 89,377 01	\$ 89,377 01

#### GENERAL REVENUE 1890 FUND.

1900			
Dec. 1	By balance		\$ 170 99
	By receipts from levy	·····	58 93
	To balance	\$ 229 92	
		\$ - 229 92	\$ 229 92

#### GENERAL REVENUE 1891 FUND.

1900			
Dec. 1	By balance	 	\$ 9 69
	By receipts from levy	 	73 70
	To balance	\$ 83 39	
		\$ 83 39	\$ 83 39

#### GENERAL REVENUE 1892 FUND.

1900			
Dec. 1	By balance	 	\$ 247 23
	By receipts from levy	 	147 18
	To balance	\$ 394 41	
		\$ 394 41	\$ 394 41

### GENERAL REVENUE 1893 FUND.

1900				
Dec. 1	By balance	 		\$ 566 22
	By receipts from levy	 		560 92
	To warrants redeemed and interest	\$ 714	45	
	To balance	412	69	
		\$ 1,127	14	\$ 1,127 14

### GENERAL REVENUE 1894 FUND.

1900			
Dec. 1	By balance		\$ 966 93
	By receipts from levy		796 89
	To warrants redeemed and interest	\$ 1,425 12	
	To balance	338 70	
		\$ 1,763 82	\$ 1,763 82

#### GENERAL REVENUE 1895 FUND.

1900 Dec, 1	By balance		\$ 585 46
	By receipts from levy		1,479 96
	To warrants redeemed and interest	\$ 1,775 82	
	To balance	289 60	
		\$ 2,065 42	\$ 2 065 42

#### GENERAL REVENUE 1896 FUND.

1900 Dec. 1	By balance		\$ 1.216 17
	By receipts from levy		1,849 77
	To warrants redeemed and interest	\$ 1,619 56	
	To balance	1,446 38	
		\$ 3,065 94	\$ 3,065 94

48

### GENERAL REVENUE 1897 FUND.

1900			
Dec. 1	By balance		\$ 731 60
	By receipts from levy		3,027 25
	To warrants redeemed and interest	\$ 3,486 35	
	To balance	272 50	
		\$ 3.758 85	\$ 3,758 85

### GENERAL REVENUE 1898 FUND.

1900			
Dec. 1	By balance	 	\$ 4,380 43
	By receipts from levy	 	4,918 52
	To transfer to interest on casual deficiency bonds	\$ 10 00	
	To warrants redeemed and interest	5,229 69	
	To balance	4,059 26	
		\$ 9,298 95	\$ 9,298 95

### GENERAL REVENUE 1899 FUND.

,1900			
Dec. 1	By balance		\$ 29.675 42
	By receipts from levy		34,699 12
	To transfer to interest on casual deficiency bonds	\$ 40.00	
	To warrants redeemed and interest	59,388 03	12
	To balance	4,946 51	
1		\$ 64,374 54	\$ 64,374 54

### GENERAL REVENUE 1900 FUND.

1900		P	
Dec. 1	By balance		\$ 36,448 40
	By public school income for blanks		2,169 72
	By receipts from levy		388.466 84
	To interest paid on casual deficiency bonds	\$ 2,900 00	
	To premiums paid on assessors' bonds	694 04	
	To warrants redeemed and interest	409,046 57	
	To balance	14,444 35	
		\$ 427,084 96	\$ 427,084 96

49

### GENERAL REVENUE 1901 FUND.

Du provinte constant of state		¢ 151 990 90
By receipts secretary of state		\$ 151,338 30
By receipts auditor of state		. 23,881 01
By receipts clerk court of appeals		2,890 00
By receipts clerk supreme court		1,602 50
By receipts boiler inspector		5,400 00
By receipts insurance department		106,529 94
By receipts state treasurer		66,760 16
By transfer public school income for blanks		3 885 59
By transfer interest on deposits		9,375 19
By receipts from levy		570,914 98
To interest paid on casual deficiency bonds	\$ 3,000 00	
To premiums paid on assessors' bonds	1,569 73	
To warrants redeemed and interest	908,165 41	
To balance	29,842 53	
	\$ 942,577 67	\$ 942,577 67

### GENERAL REVENUE 1902 FUND.

By receipts secretary of state		\$ 202,353 95
By receipts auditor of state		34,132 81
By receipts boiler inspector		5,300 00
By receipts insurance department		123,999 10
By receipts state treasurer		62,399 99
By transfer public school income for blanks		2,631 21
By transfer interest on deposits		12,729 87
By transfer inheritance tax		539 77
To interest paid on casual deficiency bonds	\$ 3,000 00	
To warrants redeemed and interest	357,860 39	
To balance	83,226 31	
	\$ 444,086 70	\$ 444,086 70

1900				
Dec. 1	By balance		\$ 310	37
	By receipts from secretary		22,489	15
	To warrants	\$ 22,616 59		
	To balance	182 93		
		\$ 22.799 52	\$ 22,799	52

### GIRLS' INDUSTRIAL SCHOOL CASH FUND.

### T. A. HUGHES RELIEF FUND.

By appropriation H. B. No. 313	 	\$ 162 70
To warrants	\$ 162 70	
	\$ 162 70	\$ 162 70

### HINSDALE COUNTY ROAD FUND.

Dec. 1	By balance By J. H. Fesler, treasurer To warrants	 \$ 1.295 90	\$ 1,227 09 68 81
		\$ 1,295 90	\$ 1,295 90

### INTEREST ON CASUAL DEFICIENCY BONDS FUND.

By transfer from general revenue 1898 By transfer from general revenue 1899	 	\$ 10 00 40 00
To interest paid on bonds	\$ 50 00	
	\$ 50 00	\$ 50 00

### INTEREST ON INSURRECTION BONDS FUND.

1900			
Dec. 1	By balance		\$ 21,644 01
	By receipts from levy		51,083 36
	To interest paid on bonds	\$ 23,628 60	
	To balance	49,098 77	
		\$ 72,727 37	\$ 72,727 37

#### INSANE ASYLUM FUND.

1900			
Dec. 1	By balance		\$ 6,812 54
	By receipts from levy		101,854 85
	To warrants redeemed and interest	\$ 32,222 40	
	To warrants	66,274 74	
	To balance	10,170 25	
		\$ 108,667 39	\$108,667 39

#### INHERITANCE TAX FUND.

By receipts from county treasurers	 	\$ 539 77
To transfer to general revenue 1902	\$ 539 77	
	\$ 539 77	\$ 539 77

### INTEREST ON DELINQUENT TAXES FUND.

By interest paid on delinquent taxes To balance	<b>\$</b> 10,334 90	\$ 10,334 90
	\$ 10 334 90	\$ 10,334 90

### INTEREST ON DEPOSITS FUND.

By receipts interest on deposits		\$ 29,670 58
To transfer, agricultural college income	\$ 1,705 65	
To transfer, public school income	5,247 98	
To transfer, university income	611 89	
To transfer, general revenue 1901	9,375 19	
To transfer, general revenue 1902	12,729 87	
and states are a set of the set o	\$ 29,670 58	\$ 29,670 58

52

1900			
Dec. 1	By balance By receipts from levy	 	\$ 184 78
	To transfer to capitol building and interest on capitol bonds	\$ 486 19	301 41
		\$ 486 19	\$ 486 19

## INTEREST ON CAPITOL BUILDING BONDS FUND.

INSURANCE	DEPART	MENT	FUND.
-----------	--------	------	-------

1900			
Dec. 1	By balance		\$ 1,016 50
	By receipts		259,315 86
	To transfer to general revenue 1901	\$ 106,529 94	
	To transfer to general revenue 1902	123,999 10	
	To warrants	28,786 82	
	To balance	1,016 50	
		\$ 260,332 36	\$ 260,332 36

### INTERNAL IMPROVEMENT PERMANENT FUND.

1900 Dec, 1	By balanceBy receipts from land board By receipts from U, S, government To appropriations by twelfth general assembly To balance	\$ 25,500 00 70,841 27	\$ 61,666 87 31,585 14 3,089 26
		\$ 96,341 27	\$ 96,341 27

### INTERNAL IMPROVEMENT INCOME FUND.

Dec. 1	By balance		\$ 68,034 8
	By receipts from land board		46,273 6
	By receipts interest on warrants		9,632 7
	To appropriations by twelfth general assembly	\$ 74,500 00	
	To warrants	12 40	
	To balance	49,428 78	
		\$ 123,941 18	\$ 123,941 18

### INDUSTRIAL SCHOOL CASH FUND.

1900 Dec. 1	By balance	 	\$ 420 22
	By receipts from superintendent	 	4,991 53
	To warrants	\$ 4,950 20	
	To balance	461 55	
		\$ 5,411 75	\$ 5,411 75

#### INSURRECTION FUND.

1900 Dec. 1	By balance	 	\$ 1,881 35
	To balance	\$ 1,881 35	
		\$ 1,881 35	\$ 1,881 35

#### LAND COMMISSIONER'S CASH FUND.

1900 Dec. 1	By balance		\$ 207 49
	By receipts from land board		4,398 90
	By transfer land board		3,000 00
	To warrants	\$ 5,662 86	
	To balance	1,943 53	
		\$ 7,606 39	\$ 7,606 39

#### MILITARY POLL FUND.

1900		2	
Dec. 1	By balance		\$ 9,764 30
	By receipts from adjutant general		475 06
	By receipts from levy		79,900 73
	To appropriation, H. B. 247	\$ 5,000 00	
	To warrants	79,770 27	
	To balance	5,369 82	
	a superior and a superior and	\$ 90,140 09	\$ 90,140 09

### MUTE AND BLIND FUND.

1900			
Dec. 1	By balance		\$ 1,658 13
	By receipts from levy		101,826 79
	To warrants	\$ 103,484 92	
		\$ 103,484 92	\$ 103;484 92

### MINERAL LAND SURVEY FUND.

1900				
Dec. 1	By balance		\$ 3	,143 65
	By receipts from land board			996 00
	To warrants	\$. 333 88		
	To transfer land board	3,000 00		
	To balance	805 77		
		\$ 4,139 65	\$ 4	,139 65

#### NORMAL SCHOOL FUND.

1900			
Dec. 1	By balance		\$ 1,645 11
	By receipts from levy.		101,650 78
	To warrants	\$ 102,849 37	
	To balance	446 52	
		\$ 103,295 89	\$ 103,295 89

### OUTSTANDING CERTIFICATES STOCK INDEMNITY FUND.

1900 Dec. 1	By balance		\$	249 83
	To balance	\$ 249 83		
		\$ 249 83	.\$	249 83

### PALMER LAKE CYCLE PATH FUND.

1900			
Dec. 1	By balance	 	\$ 4,455 25
	To balance	\$ 4,455 25 '	-1100 00
		\$ 4,455 25	\$ 4,455 25

1900			
Dec. 1	By balance		\$ 950 03
	By receipts warden of penitentiary		43,747 21
	To warrants	\$ 44,554 07	
	To balance	143 17	
		\$ 44,697 24	\$ 44,697 24

### PENITENTIARY CONVICT LABOR FUND.

1900			
Dec. 1	By balance		\$ 1,027 30
	To balance	\$ 1,027 30	
		\$ 1,027 30	\$ 1,027 30

### PENITENTIARY LAND INCOME FUND.

By balance		\$	1,247 25
By receipts from land board			448 80
To balance	\$ 1,696 05		
	£ 1,606,05	æ	1,696 05
	By receipts from land board	By receipts from land board	By receipts from land board

### PARTITION OF REALTY FUND.

1900			
Dec. 1	By balance	 	\$ 134 70
	To balance	\$ 134 70	
		\$ 134 70	\$ 134 70

### PUBLIC BUILDING LAND PERMANENT FUND.

1900			
Dec. 1	By balance		\$ 1,386 45
	To balance	\$ 1,386 45	
		\$ 1,386 45	\$ 1,386 45

#### 1900 By balance\_\_\_\_\_ Dec. 1 \$ 1,462 66 By receipts from land board 705 60 To balance..... \$ 2,168 26 \$ 2,168 26 \$ 2,168 26

### PUBLIC BUILDING LAND INCOME FUND.

	PUBLIC SCHOOL LAND PERMANE	ENT FUND.	
1900 Dec. 1	By balance By receipts from land board To warrants To balance	\$ 101 15 1,254,716 73	\$1,221,396 99 33,420 89
		\$1,254.817 88	\$1,254,817 88

### PUBLIC SCHOOL LAND INCOME FUND.

1900			
Dec. 1			\$ 58,489 62
	By receipts from land board		226,861 97
	By receipts, interest on warrants		33,188 91
	By receipts, interest on deposits		5,247 98
	By receipts, interest on bonds		21,000 00
	To transfer for blanks	\$ 8,686 52	
- 10	To semi-annual apportionments	269,311 02	
	To warrants	524 86	
	To balance	66,266 08	
		\$ 344,788 48	\$ 344,788 48

### PUEBLO AND LEADVILLE ROAD FUND.

1900 Dec. 1	By balance To warrants To balance	\$ 4,899 73 1,005 71	\$ 5,905 44
-		\$ 5,905 44	\$ 5,905 44

1900 Dec. 1	By balance	 	\$ 59 74
	To balance	\$ 59 74	
		\$ 59 74	\$ 59 74

### REFORMATORY MACHINERY AND TOOLS FUND.

#### REFORMATORY CASH FUND.

By receipts land board	 	\$	2,500 00
To balance	\$ 2,500 00	1	
	\$ 2,500 00	s	2,500 00

### REGISTERED FUNDING BONDS, SERIES 1897, FUND.

1900 Dec. 1	By balance	 	\$ 376 81
	To warrants	\$ 34 07	
	To balance	342 74	
		\$ 376 81	\$ 376 81

### SAGUACHE COUNTY ARTESIAN WELL FUND.

By appropriation, H. B. 223, internal improvement income To warrants To balance	\$ 4,278, 99 721 01	\$ 5,000 00
	\$ 5,000 00	\$ 5,000 00

### SCHOOL OF MINES FUND.

1900)			
Dec. 1	By balance		\$ 997 83
	By receipts from levy		101,805 25
	To warrants	\$ 102,700 00	
	To balance	103 08	
		\$ 102,803 08	\$ 102,803 08

58

### SAN MIGUEL COUNTY ROAD FUND.

By appropriation H. B. 183, internal improvement permanent income	 	\$ 8,000 00
To warrants To balance	\$ 7,999 70 30	
	\$ 8,000 00	\$ 8,000 00

### SPANISH-AMERICAN WAR FUND.

1

1900			
Dec. 1	By balance		\$ 7,800 94
	By receipts from levy		3,353 43
	To warrants	\$ 9,170 31	
	To balance	1,984 06	1
		\$ 11,154 37	\$ 11,154 37

#### SALINE LAND PERMANENT FUND.

1900		1100-1110	
Dec. 1	By balance	 	\$ 56 00
	To balance.	\$ 56 00	
		\$ 56 00	\$ 56 00

### SALINE LAND INCOME FUND.

1900			1
Dec. 1	By balance		\$ 286 50
	By receipts from land board		110 00
	To balance	\$ 396 50	
		\$ 396 50	\$ 396 50

### STOCK INSPECTION FUND.

1900		10 5 N 3 8	
Dec. 1	By balance		\$ 98 95
	By receipts from levy		24,386 55
	To warrants	\$ 24,036 66	
	To balance	448 84	
		\$ 24,485 50	\$ 24,485 50

### STATE CANAL NO. 3 FUND.

By appropriation H. B. 195 To warrants	\$ 25,000 00	\$ 25,000 00
	\$ 25,000 00	\$ 25,000 00

#### STOCK BRAND FUND.

1900 Dec, 1	By balance		\$ 8,367 93
	By receipts secretary of state		3,731 00
	To warrants	\$ 2,560 25	
	To transfer scalp bounty	9,538 68	
		\$ 12,098 93	\$ 12,098 93

#### SCALP BOUNTY FUND.

By transfer stock brand		\$ 9,538 68
To warrants	\$ 9,538 50	
To balance	18	
	\$ 9,538 68	\$ 9,538 68

### SUPREME COURT LIBRARY FUND.

1900 Dec. 1	By balance		\$ 4,038 32
	By receipts clerk of supreme court		2,848 50
	To warrants	\$ 6,304 38	
	To balance	582 44	
		\$ 6,886 82	\$ 6,886 82

#### SOLDIERS' AND SAILORS' HOME CASH FUND.

1900 Dec. 1	By balance		\$ 6 07
	By receipts U. S. government		24,002 56
	To warrants	\$ 13,191 45	
	To balance	10,817 18	
		\$ 24,008 63	\$ 24,008 63

60

### STATE NORMAL INSTITUTE FUND.

By receipts superintendent public instruction To warrants To balance	\$ 2,307 63 02	\$ 2,307 65
	\$ 2,307 65	\$ 2.307 65

### STATE BOARD OF MEDICAL EXAMINERS FUND.

1900			The second
Dec. 1	By balance		\$ 1,367 00
	By receipts from secretary		2,176 00
	To appropriation S. B. 44	\$ 1,900 00	
	To balance	1,643 00	
		\$ 3,543 00	\$ 3,543 00

### T. J. TARSNEY RELIEF FUND.

By appropriation H. B. 247 To warrants	\$ 5,000 00	\$ 5,000 00
	\$ 5,000 00	\$ 5,000 00

#### UTE WAR DEBT FUND.

1900			
Dec. 1	By balance		\$ 192.77
	By receipts from levy		7 64
	To warrants	\$ 6.82	
	To balance	193 59	
		\$ 200 41	\$ 200 41

#### UNIVERSITY FUND.

1900			
Dec, 1	By balance		\$ 1,645 65
	By receipts from levy		101,855 38
	To warrants	\$ 96,808 93	
	To balance	6,692 10	
		\$ 103,501 03	\$ 103,501 03

### UNIVERSITY LAND PERMANENT FUND.

1900		101000	
Dec. 1	By balance		\$ 46,669 15
	To balance	\$ 46,669 15	
		\$ 46,669 15	\$ 46,669 15

1900			
Dec. 1	By balance		\$ 937 19
	By receipts from land board		999 00
	By receipts interest on warrants		1,083 71
	By receipts interest on deposits		611 89
	To warrants	\$ 3,087 28	
	To balance	544 51	
		\$ 3,631 79	\$ 3,631 79

#### UNIVERSITY LAND INCOME FUND.

### UNIVERSITY SPECIAL FUND.

1900 Dec. 1	By balance	 	\$	20 10
	By receipts from levy	 		23 77
	To balance	\$ 43 87		
		\$ 43 87	s	43 87

#### WHITE RIVER BRIDGE FUND.

By appropriation H, B. 144		\$ 2,000 00
To warrants	\$ 1,991 07	
To balance	8 93	
	\$ 2,000 00	\$ 2,000 00

### YUMA, WASHINGTON AND MORGAN COUNTY ROAD FUND.

By appropriation H. B. 94		\$ 7,500 00
To warrants	\$ 4.414 58	
To balance	3,085 42	
	\$ 7,500 CO	\$ 7.500 00

### WARRANT INTEREST FUND.

By interest allowed on warrants To interest paid on warrants	\$ 87,919 00	\$ 87,919 00 •
i and the second second second	\$ 87,919 00	\$ 87,919 00

## STATEMENTS

#### SHOWING

Appropriations Made by the Thirteenth General Assembly Paid from the General Revenue.

Appropriations Paid from the Excess Revenues of the Years Prior to 1901.

Appropriations Paid from Internal Improvement and Income Funds.

Appropriations from the Internal Improvement and Income Funds remaining Unpaid.

Appropriations from the Capitol Building Revenue of 1901 and 1902.

Certificates of Indebtedness; Redemption and Outstanding Certificates of Indebtedness; Recapitulation.

### APPROPRIATIONS

### FROM THE GENERAL REVENUE OF 1901 AND 1902, AND UNEX-PENDED BALANCES.

### APPROPRIATIONS MADE BY THE THIRTEENTH GENERAL ASSEMBLY AND PAID.

APPROPRIATED FOR	Amount	Unexpended
Legislative, H. B. 103 and H. B. 430	\$ 100,000 00	\$ 21 81
Legislative expense, H. B. 103 and H. B. 430	14,000 00	63 33
Inauguration expense, H. B. 103	200 00	30 35
Penitentiary appropriation, S. B. 35 and S. B. 127	195,000 00	47 00
Board of health emergency, H. B. 181	4,000 00	44 84
Insane asylum maintenance, S. B. 167 and S. B. 93	100,000 00	4 59
insane asylum, river protection, S. B. 167	7,500 00	19 00
Officers' salaries 1901 and 1902, H. B. 125, H. B. 430 and statutory	479,144 00	7,520 04
Officers' expenses 1901 and 1902, H. B. 125 and H. B. 430	14,300 00	362 42
State library maintenance, H. B. 125 and H. B. 430	1,000 00	
Board of arbitration, H. B. 125 and H. B. 430	4,900 00	350 40
Bureau of mines, H. B. 125 and H. B. 430	22,333 34	540 96
Board of charities and corrections, H. B. 125 and H. B. 430	6,000 00	211 55
Board of pardons, H. B. 125 and H. B. 430	100 00	36 85
Board of law examiners, H. B. 125 and H. B. 430	600 00	105 65
listorical and natural history society, H. B. 125 and H. B. 430.	3#600 00	52
Dairy commissioners, H. B. 125 and H. B. 430	5,400 00	186 42
Fish and game, H. B. 125 and H. B. 430	35,933 33	337 50
ish hatcheries, H. B. 125 and H. B. 430	6,400 00	151 07
eneral incidental, H. B. 125 and H. B. 430	329,500 00	49,518 38
ueblo county election contest, H. B. 320	1,422 53	
egislative investigation committee, S. B. 292	711 45	
eformatory, S. B. 229	75.000 00	
eformatory cell house, S. B 230	7,000 00	6,226 52
eformatory steam heating plant, S. B. 230	3,000 00	3,000 00
tate normal school, H. B. 46	25,000 00	3,295 89
nsane asylum fire escape, S B, 93	3,000 00	150 00
nsane asylum repairs, S. B. 93	6,000 00	19
nsane asylum insurance, S. B. 93	5,000 00	
nsane asylum heating plant, S. B. 93	20,000 00	05

### APPROPRIATIONS

### FROM THE GENERAL REVENUE OF 1901 AND 1902, AND UNEX-PENDED BALANCES.

### APPROPRIATIONS MADE BY THE THIRTEENTH GENERAL ASSEMBLY AND PAID-Concluded.

APPROPRIATED FOR	Amount	Unexpended
State university, H. B. 280	\$ 120,000 00	\$ 3,501 03
Girls' industrial school building, H. B. 31	17,000 00	11 54
Girls' industrial school purchase, H. B. 31	3,000 00	1 00
Girls' industrial school improvement, H. B. 31	5,000 00	62
State school of mines, H. B. 14	25,000 00	2,700 00
Dependent children's home, H. B. 73	43,000 00	
M. C. Hayes relief, S. B. 285	15 00	
C. S. Thomas et al. relief, H. B. 266	5,000 00	
Penitentiary improvement, S. B. 126	2,500 00	1,212 82
Board of health, H. B. 9	6,000 00	53 52
Horticultural board, H. B. 321	5,000 00	18 79
Bureau of child and animal protection, H. B. 99	6,000 00	2,000 00
State industrial school, H. B. 132	90,000 00	
Soldiers' and sailors' home maintenance, S. B. 259	40,000 00	25
Soldiers' and sailors' home repairs and improve- ments, S. B. 259	10,000 00	
Mute and blind institute, S. B. 134	18,000 00	1,834 92
Agricultural college, H. B. 259	8,000 00	
Gunnison normal, H. B. 67	2,500 00	12
Routt county hatchery, H. B. 101	4,400 00	1 03
H. N. Sales relief, S. B. 5	25 00	
State boundary line, H. B. 122	4,000 00	128 70
Library commissioners, H. B. 369	500 00	35
St. Louis exposition, H. B. 287	50,000 00	20,000 00
Governor's contingent fund	5,000 00	1,424 17
Assessors, H. B. 1	3,686 75	
Appropriated by constitutional provisionI,egislative extra session	41,706 90	
Totals	\$ 1,991,378 30	\$ 105,114 1

68

### APPROPRIATIONS

### PAID FROM THE EXCESS REVENUES OF YEARS PRIOR TO 1901.

#### APPROPRIATED FOR Amount Unexpended Years 1895 and 1896: J. C. Martinez, relief, H. B. 380 \$ 180 00 M. C. Hayes, relief, H. B. 278 1,355 00 W. C. Chapman, relief, H. B. 370 550 00 Years 1897 and 1898: Industrial school deficiency, H. B. 73\_\_\_\_\_ 4,795 08 \$ 306 07 W. R. Callicotte, relief, H. B. 86 500 00 T. A. Hughes, relief, H. B. 313 162.70 Years 1899 and 1900: Dependent children's home, building, H. B. 133 .... 30,000 00 Totals \$ 37,542 78 \$ 306 07

### APPROPRIATIONS MADE BY TWELFTH GENERAL ASSEMBLY.

### APPROPRIATIONS

## PAID FROM INTERNAL IMPROVEMENT PERMANENT AND INCOME FUNDS.

#### APPROPRIATIONS MADE BY TWELFTHSGENERAL ASSEMBLY.

APPROPRIATED FOR	Amount		Unexi	pended
White river bridge, H. B. 144	\$ 2,000	00	\$	8 93
Garfield county artesian well, H. B. 157	2,500	00		156 48
Cheyenne county artesian well, H. B. 28	4,000	00		380 18
Saguache county artesian well, H. B. 223	5,000	00		721 01
Arapahoe and Mesa county road, S. B. 1	35,000	00	-	844 69
San Miguel county road, H. B. 183	8,000	00	1	30
Clear Creek county road and bridge, H. B. 381	5,000	00		
Yuma, Washington and Morgan county road, H. B. 94	7,500	00	3,	085 42
Gunnison river bridge, H. B. 45	6,000	00		
Totals	\$ 75,000	00	\$ 5,	197 01

### APPROPRIATIONS

### FROM INTERNAL IMPROVEMENT PERMANENT AND INCOME FUNDS REMAINING UNPAID.

### APPROPRIATIONS MADE BY TWELFTH GENERAL ASSEMBLY.

APPROPRIATED FOR	Amount	Unexpended		
Grand and Boulder county road, H. B. 101		\$	7,500 00	
Colfax avenue curbing and paving, S. B. 309		\$	8,500 00	

### APPROPRIATIONS

## FROM THE CAPITOL BUILDING REVENUE OF 1901 AND 1902, AND UNEXPENDED BALANCES.

### APPROPRIATIONS MADE BY THE THIRTEENTH GENERAL ASSEMBLY.

APPROPRIATED FOR	Amount	Unexpended
Capital building maintenance, S. B. 188 and H. B. 359.	\$ 77,000 00	\$ 820 52
Capitol building furnishing, H. B 358	5,000 00	3,126 64
Capitol building appropriation, H. B. 360	53,000 00	37,094 48
Totals	\$ 135,000 00	\$ 41,041 64

### STATEMENT.

#### SHOWING ISSUE OF CERTIFICATES OF INDEBTEDNESS FOR TWO YEARS ENDING NOVEMBER 30, 1902.

Date	No.	To Whom Issued	For What Purpose	Amount
1900				C. C
Dec. 13 1901	4388	J. C. Overmeyer	Assigned vouchers	\$ 24 00
Jan. 10	4389	J. C. Overmeyer	Assigned vouchers	36 00
			Total	\$ 60 00

### STATEMENT.

## SHOWING REDEMPTION AND OUTSTANDING CERTIFICATES OF INDEBTEDNESS FOR THE TWO FISCAL YEARS ENDING NOVEMBER 30, 1902.

Certificates of indebtedness outstanding November 30, 1900		\$ 31,867 43
Certificates of indebtedness issued during two years ending November 30, 1902		60 00
Certificates of indebtedness paid during two years ending November 30, 1902	\$ 8,481 30	
Certificates of indebtedness outstanding November 30, 1902	23,446 13	
	\$31,927 43	\$ 31,927 43
Interest paid on certificates of indebtedness during the two years end- ing November 30, 1902.		\$ 528 42

### 72 BIENNIAL REPORT AUDITOR OF STATE OF COLORADO.

### RECAPITULATION.

OUTSTANDING CERTIFICATES OF INDEBTEDNESS NOVEMBER 30, 1902.

Fugitive apprehension fund	\$ 1,108 95	
Land commissioners' fund	22 00	
Penitentiary fund	200 10	
Printing fund		
Insane asylum cottage fund	1,627 15	
Ute Indian war expense fund	10 50	
Leadville riots fund	136 69	
Dairy commissioners' fund	270 00	
Stock indemnity fund	443 00	
Railroad commissioners' fund	1,720 00	
Coal mine inspectors' fund	2,309 17	
Supreme court docket fund	400 00	
Cripple Creek riots fund	277 94	
Judge criminal court salary fund	1 011 00	
Court of inquiry fund	54 55	
Game and fish wardens deputies' fund	916 65	
Inspector metalliferous mines assistants' mileage fund	151 80	
State board medical examiners' fund	1,931 95	
Lake City riots fund	8,761 57	
Ute war claim fund	133 82	
Tota1		\$ 23,446

13

# STATEMENTS

### SHOWING

Delinquent Tax Levy Balances Due the State from the Several Counties, on All Funds, June 30, 1902.

- Additional Assessments and Increases on Tax Levies of All Funds for Two Years ending June 30, 1902, as Reported on County Clerks' Semi-Annual Statements.
- Rebates, Decreases in Assessment, and Taxes Declared Unavailable on Tax Levies of All Funds, for Two Years Ending June 30, 1902, as Reported on County Clerks' Semi-Annual Statements.

Arapahoe County—Int. on Cap. Bjdg. Bonds not levied in 1893..... Arapahoe County—Military Poll not levied in 1896... Bent County—Int. on Cap. Bldg. Bonds not levied in and prior to 1898... Chaffee County—Int. on Cap. Bldg. Bonds not levied in 1893... Custer County—Int. on Cap. Bldg. Bonds not levied in 1893... Dolores County—Int. on Cap. Bldg. Bonds not levied in 1893... Cagle County—Int. on Cap. Bldg. Bonds not levied in 1893... Eagle County—Int. on Cap. Bldg. Bonds not levied in 1893... Eagle County—Unt on Cap. Bldg. Bonds not levied in 1891...

NOTES. .\$17,284 77 . 18,409 00 . 351 65 . 11,770 29  $\begin{array}{c} 100 & 38 \\ 322 & 59 \\ 175 & 90 \\ 659 & 80 \end{array}$ 

NOTES. 

COUNTIES		General Revenue	Mute and Blind	Agricultural College	School of Mines	Normal School	University	Insane Asylum	Stock Inspection	Ute	
1	Arapahoe	\$ 206,056 75	\$ 20,359 98	\$ 20,306 54	\$ 20,306 55	\$ 20,053 43	\$ 20,360 00	\$ 20,360,02	\$ 3,894 96		
2	Archuleta	3,722 70	365 37	363 30	364 33	359 05	365 38	365 38	71 53		
3	Baca	1,563 74	150 33	148 47	148 47	142 44	150 32	150 32	31 60		
4	Bent	6,194 81	468 79	467 86	467 87	462 30	468 84	468 96	80 64		
5	Boulder	15,948 89	1,578 70	.1,575 16	1,575 18	1,559 01	1,578 86	1,578 88	302 48		
6	Chaffee	10,229 15	1,019 16	1,019 35	1,019 14	1,014 75	1,019 04	1,019 09	172 29		
7	Cheyenne	5,715 19	569 47	569 48	569 50	563 39	569 47	569 46	101 22		
8	Clear Creek	4,831 19	477 45	477 45	477 41	468 25	477 47	477 45	95 87		
9	Conejos	10,195 87	997 24	1,000 03	995 98	960 67	997 24	998 41	215 31		
10	Costilla	6,839 83	670 69	652 16	652 17	630 61	670 31	670 60	134 92		
11	Custer	1,081 21	106 87	106 91	107 06	104 33	106 96	106 98	21 91		
12	Delta	4,331 55	430 83	430 39	430 31	427 48	430 73	430 69	75 58		
13	Dolores	3,490 47	332 76	328 73	328 85	309 39	332 37	332 22	79 91		
-14	Douglas	7,047 75	701 74	701 09	701 19	697 30	701 64	701 65	124 76		
15	Eagle	5,909 19	586 33	584 99	585 04	579 39	586 29	586 23	106 98		
16	Elbert	5,644 46	559 18	559 14	559 16	557 74	561 62	561 62	98 51		
17	El Paso:	42,711 53	4,259 31	4,259 31	4,259 31	4,243 16	4,259 31	4,259 32	744 53		
18	Fremont	15,725 38	1,566 90	1,566 93	1,566 91	1,558 30	1,566 94	1,566 97	272 01		
19	Garfield	11,868 51	1,183 40	1,182 36	1,182 31	1,179 19	1,183 44	1,183 50	202 63		
20	Gilpin	5,666 11	554 93	552 20	552 19	540 06	554 92	554 94	112 59		
21	Grand	649 00	65 00	64 98	65 02	68 20	64 98	64 96	11 26		
22	Gunnison	15,040 78	1,475 02	1,469 92	1,469 92	1,447 40	1,475 04	1,474 76	277 43		
23	Hinsdale	1,861 28	182 30	180 93	180 95	177 58	. 182 34	182 33	34 78		
24	Huerfano	10,856 54	1,066 84	1,061 82	1,061 89	1,040 83	1,066 82	1,066 82	202 62		
25	Jefferson	9,238 15	902 31	896 50	896 50	874 78	901 67	901 68	183 55		
26	Kiowa	5,984 75	588 29	586 13	- 586 09	574 47	588 31	588 23	107 72		
27	Kit Carson	2,947 24	287 80	287 96	288 00	280 70	287 84	287 88	<b>5</b> 2 95		
28	Lake	22,159 75	2,063 25	2,057 99	2,057 99	1,867 91	2,063 44	2,063 31	402_19		
29	La Plata	8,906 43	883 47	879 85	\$79 78	868 87	883 47	883 49	161 47		
30	Larimer	7,510 53	746 71	744 96	745 00	741 42	746 70	746 71	131 39		
31	Las Animas	22,109 49	2,191 57	2,191 57	2,191 57	2,170 90	2,191 61	2,191 59	410 37		
32	Lincoln	4,921 41	492 33	492 19	492 18	491 18	492 36	492 37	84 09		
33	Logan	10,983 62	1,089 66	1,087 00	1,087_01	1,078 95	1,089 72	1,089 71	192 65		
34	Mesa	12,705 38	1,265 24	1,265 86	1,265 75	1,249 54	1,266 36	1,266 50	220 29		
. 35	Mineral	2,400 72	237 16	237 22	237 29	232 57	237 28	237 29	47 64		
36	Montrose	5,624 01	533 98	533 98	533 97	528 35	533 97	533 98	96 05		
37	Montezuma	3,309 11	326 63	325 89	325 87	320 83	326 73	. 326 70	62 10		
38	Morgan	7,450 50	744 54	- 744 61	744 61	743 83	744 55	744 51	126 80		
39	Otero	12,641 36	1,258 25	1,257 14	1,257 18	1,254 70	1,259 62	1,259 68	217 64		
40	Ouray	5,235 63	515 57	516 32	516 36	513 55	516 23	515 85	99 27		
41	Park	5,813 42	577 15	575 73	575 73	571 58	577 15	577 15	102 56		
42	Phillips	4,709 90	460 19	456 97	456 98	446 15	460 17	460 18	95 36		
43	Pitkin	11,807 95	1,116 44	1,104 32	1,104 35	1,070 38	1,142 33	1,141 44	332 85		
44	Prowers	4,487 30	439 92	437 20	437 24	427 96	439 96	439 94	85 39		
45	Pueblo	37,839 22	3,764 97	3,764 97	3,764 97	3,737 17	3,764 97	3,764 98	667 02		
46	Rio Blanco	1,646 46	162 72	163 24	163 24	161 95	163 24	163 24	29 62		
47	Rio Grande	5,111 06	503 48	500 80	. 500 82	493 76	503 51	503 53	93-90		
48	Routt	4,418 58	436 05	433 86	433 "87	426 69	436 04	436 04	87 28		
49	Saguache	8,596 20	848 63	846 30	846 20	837 38	848 58	848 68	158 30		
50	San Juan	5,801 68	553 18	543 89	543 89	518 67	553 29	553 20	121 89		
51	San Miguel	5,689 57	563 10	562 39	562 45	568 72	563 19	563 23	103 27		
52	Sedgwick	3,411 98	323 85	323 87	323 94	319 14	323 99	323 99	60 09		
53	Summit	5,569 29	536 76	536 73	536 72	513 29	536 87	536 86	114 68		
54	Teller	29,144 43	2,904 74	2,903 08	2,903 09	2,885 71	2,904 76	2,904 76	533 30		
55	Washington	4,807 92	460 97	455 69	455 68	447 71	469 47	469 45	101 87		
56	Weld	30,137 85	3,006 73	3,006 68	3,006 68	2,993 18	3,006 72	3,006 71	536 56		
57	Yuma	3,996 46	391 20	389 88	389 07	386-23	403 61	403 87	74 65		
	Refused Levies										
	Levy 1902	\$ 637,204 47	\$ 70,800 51	\$ 70,800 51	\$ 70,800 51	\$ 70,800 51	\$ 70,800 51	\$ 70,800 51	\$ 17,700 12		
	Totals	\$1,357,503 70	\$141,705 94	\$141,540 78	\$141,537 29	\$140,542 98	\$141,758 55	\$ 141,758 80	\$ 31,061 20	\$	
	Deduct collections July 1 to Nov. 30	\$ 256,683 16	\$ 25,669 64	\$ 25,668 75	\$ 25,668 64	\$ 25,664 18	\$ 25,670 72	\$ 25,670 67	\$ 4,350 99	\$	
-	Total taxes due state	\$1,100,820 54	\$116,036 30	\$115,872 03	\$115,868 65	\$114,878 80	\$116,087 83	\$ 116,088 13	\$ 26,710 21	\$	
			•					1	1	1	

SHOWING DELINQUENT TAX LEVY BALANCES DUE THE STATE FROM THE SEVERAL COUNTIES ON ALL FUNDS, JUNE 30, 1902.

Larimer County—Int. on Cap. Bldg. Bonds not levied in and prior to 18932,017 19Mineral County—Int. on Cap. Bldg. Bonds not levied in 1893.100 24Montrose County—Int. on Cap. Bldg. Bonds not levied in 1893.264 13Otero County—Int. on Cap. Bldg. Bonds not levied in 1893.762 75Pueblo County—Int. on Cap. Bldg. Bonds not levied in and prior to 1893.8,426 69Rio Grande County—Int. on Cap. Bldg. Bonds not levied in 1893.287 98Weld County—Ute War Debt not levied in 1891.4,356 21 

8

Total not levied ....

.

NOTES.

Aud. E1

### STATEMENT


SHOWING THE ADDITIONAL ASSESSMENTS AND INCREASES ON TAX LEVIES OF ALL FUNDS FOR TWO YEARS ENDING JUNE 30, 1902, AS REPORTED ON COUNTY CLERKS' SEMI-ANNUAL STATEMENTS.

	COUNTIES	General Revenue	Mute and Blind	Agricultural College	School of Mines	Normal School	University	Insane Asylum	Stock Inspection	Ute War Debt	Capitol Building	Interest on Capitol Building Bonds	Military	University Special	Capitol Building and Interest on Capitol Building Bonds	Interest on Insurrection Bonds	Capitol Building Bond- Sinking	Spanish- American War	Totals	
1	Arapahoe	\$1,229 03	\$126 55	\$126 55	\$126 55	\$126 55	\$126 55	\$126 55	\$ 41.50				\$15,357 50		\$_ 316 34	\$ 63 27	\$184 69	\$ 6 81	\$17,958 44	1
2	Archuleta	2 33	26	26	26	26	26	26	10	*					70	15	40	,	5 24	2
3	Baca		21 87	21 87	21 87	21 87	25.04	25 04	7 31		46 73	\$ 15 44	95 00	\$ 8 89	16 01	3 46	8 53		614 97	3
5	Bent Boulder	8 84 100 21	42 58 8 59	42 60 8 36	42 57 8 31	41 75 . 5 01	42 74 9 57	42 74 9 31	14 97 2 74	32 11	5 57 17 65	29 3 98	22 50		103 41	20 87	120 08	146 24	675 57 196 93	4
6	Chaffee					01			1 82				2 00						3 83	6
7	Cheyenne	I 87	15	15	15	12	16	16	09		10	03		62.	31	07	01	03	4 02	7
8	Clear Creek	18 25	1 32	1 33	1 33	69	1 52	1 53	60		3 75	66	2 00	24					33 32	8
9	Conejos	24 20	1 58	1 58	1 58	1 58	2 11	2 11	71	1 10	5 27	1 42	2 00						45 24	9
10	Costilla	18 93	1 89	1 89	1 89	1 29	1 89	1 89	31				18 00		4 73	95	2 51		56 77	10
11	Custer	65 70	1 96	1 95	1 93	1 92	1 95	1 92	58	01	04	01			4 79	96	2 58	- 07	86 37	11
12,	Delta Dolores	14 68 11 39	1 32 79	1 32 79	1 32 79	1 32 83	1 42 1 00	. 1 40	31 35		1 17 2 86	34 20	5 00	09 31	2 37	81	1 26		29 13 25 31	12 13
14	Douglas	11 26	75	76	76	76	99	1 00 99	30 33		2 30	68 -	47 50	07					67 32	14
15	Eagle																x			15
16	Elbert										22	05							27	16
17	El Paso	892 54	91 98	91 96	91 96	91 75	91 98	91 98	30 54		1 13	35			228 62	45 68	134 77	1 50	1,886 74	17
18	Fremont	40 05	4 35	4 35	4 35	4 04	4 39	4 39	98		1 73		97 00		8 24	1 85	4 88	22	180 82	18
19	Garfield	29 21	2 59	2 58	2 58	2 55	2 71	2 77	77		1 58	74	45 00	10	4 61	91	1 99	18	100 87	19
20	Gilpin Grand	91 72	8 95	8 92							6 46		26 50		21 32	2 14	1 53		206 70	20 21
22	Gunnison	105 56	9 84	9 82	9 80	9 71	8 94 10 27	8 94 10 27	3 44 2 11	01	5 86			61	19 61	3 92	10 46		200 10	22
23	Hinsdale	28 47	1 98	1 98	1 97	1 97	2 42	2 43	77	36	6 13	1 16							49 64	23
24	Huerfano																		······ '	24
25	Jefferson												·····							25
26	Kiowa	12 18	1 22	1 22	1 22	1 22	1 22	1 22	20				25 00		3 05	61	1 62		/ 49 98	26
27	Kit Carson															1 92			1 92	27
28	Lake La Plata	33 85	3 39	3 39	3 40	3 41	3 40 ,	3 40	72				2 00		8 53	1 71	4 66		71 86	28 29
30	Larimer	66 75	6 89	6 89	6 89	6 89	6 89	6 89	2 30		12				17 22	3 44	10 15	25	141 57	30
31	Las Animas																			31
32	Lincoln											14					01		. 15	32
33	Logan		i																	33
34	Mesa	129 38	12 46	12 44	12 43	4 96	12 49	12 49	3 62		4 04	1 29	17 00	03	29 10	5 43	11 95	83	269 94	34
35	Mineral	43 83	4 20	4 21	4 21	4 21	4 29	4 29	81		1 42	44	1 00	18	9 32	1 86	4 97 .		89 24	35
36	Montrose Montezuma	100 98 32 06	10 62 3 25	10 62	10 62 3 20	10 62 3 16	10 62	10 62	2 59		30		3 50 11 00		26 21 8 76	5 26 1 81	14 83		217 39 78 89 *	36
38	Morgan					82	3 24	3 25	1 00	24	29								82	38
39	Otero	4 32	44	• 44	43	42		44			02		100 00		1 06	22	58		108 91	39
· 40	Ouray	164 91	15 40	15 17	15 13	8 84	15 63	15 70	3 83	3 37	20 12	5 00	35 50	24	17 37	3 47	9 28		348 96	40
41	Park	42 97	3 05	3 05	3 05	2 48	3 68	3 68	1 26	18	9 18	2 71	21 00						96 29	41
42	Phillips	45 27	3 10	3 10	3 10	3 10	3 94	3 94	1 28		9 85	2 86	1 00	68					81 22	42
43	Pitkin	86	06	06	06	06	07	07	02		20	05			······				1 51	43
44	Prowers	25 33 466 66	1 82 44 29	1 82 44 21	1 98	1 78	2 28	2 28	84		5 64	1 68 1 98	13 00 115 00	04	91 81	19 37	51 54	2 01	58 49 1,054 50	44
46	Rio Blanco	400 66	44 29 1 98	1 98	44 21 1 98	44 16 1 98	45 93 1 98	45 93 1 98	13 33 33		22 63	1 98	115 00		91 81 4 95	19 37	2 64		1,034 50	40
47	Rio Grande	10 09	76	76	76	76	91	91	28		1 90	13	3 00	12	35	07	19		20 99	47
48	Routt	32 33	2 35	2 35	2 35	1 98	2 70	2 70	88	38	5 99	1 49	25 00	45	73	15	22	29	82 34	48
49	Saguache	29 11	2 70	2 70	2 70	2 62	2 76	2 74	92	11	1 00	17	6 00	14	5 98	1 20	1 58	2 09	64 52	49
50	San Juan	69 84	5 18	5 17	5 17	4 18	6 11	6 11	2 00		14 95	3 71	4 00						126 42	50
51	San Miguel	16 76	1 66	1 66	1 66	1 65	1 66	1 67	30	67	03	01	2 00		4 12	84	2 16	08	36 93	51
F2	Summit	20 11	1 73	1 73	1 73	3 43	1 86	1 86	63		2 26	74	5 00	- 34	2 47	49	1 17	43	45 98 79 40	52 53
53 54	Summit Teller	44 81 478 75	3 16 49 23	3 11 49 24	3 11 49 23	2 94 49 17	3 88- 49 23	3 89	1 40 15 97	12	9 62	2 70	356 00	66	118 02	24 60	71 17	2 16	79 40 1,362 01	53 54
55	Washington				43 23	43 17	49 23	49 24	15 97							14 34			14 34	55
56	Weld	690 61	67 65	67 51	67 55	66 60	68 16	68 07	15 15		10 45	2 86	94 16	·	159 38	31 90	79 57	5 81	1,495 43	56
57	Yuma												9 00				·	·	9 00	57
	Totals	\$5,551 93	\$575 89	\$575 07	\$575 06	\$554.94	\$589.28	\$589 05	\$180 09	\$ 6.98	\$228 73	\$ 55 15	\$16,582 16	\$ 15 84	\$1,239 49	\$264 72	\$746 02	\$169 26	\$28,499 66	
1						4501.01	4000 20	4000 00	\$150 0g	4 0 00	1-0010				1		· · · · · · · · · · · · · · · · · · ·			Aud. E2

# STATEMENT

SHOWING REBATES, DECREASES IN ASSESSMENT, AND TAXES DECLARED UNAVAILABLE ON TAX LEVIES OF ALL FUNDS FOR TWO YEARS ENDING JUNE 30, 1902, AS REPORTED ON COUNTY CLERKS' SEMI-ANNUAL STATEMENT.

	COUNTIES	General Revenue	Mute and Blind	Agricultural College	School of Mines	Normal School	University	Insane Asylum	Stock Inspection	Ute War Debt	Capitol Building	Interest on Capitol Building Bonds	Military Poll	University Special	Capitol Building and Interest on Capitol Building Bonds	Interest on Insurrection Bonds	Capitol Building Bonds—Sinking	Spanish-American War	Totals	
1	Arapahoe	\$26,677 50	\$2,401 77	\$2,400 54	\$2,400 54	\$2,360 18	\$2,535 37	\$2,535 39	\$ 627 64		\$1,767 75 -	\$ 179 10	\$17,303 50	\$ 221 33	\$4,566 91	\$ 913 39	\$2,033 20	\$ 231 43	\$ 69,155 54	
2	Archuleta	187 41	13 56	13 59	13 57	13 28	16 62	16 22	5 72		41 51	12 74	128 50	6 34					469 06	
5	Baca	607 00	42 51	42 51	42 51	42 51	43 38	43 36	17 89		133 30	40 57	113 50		06	02	02 .	02	1,169 16	
5	Bent Boulder	107 13	7 30	7 30	7 25	7 08	8 92	8 88	2 90	40 70	18 90	3 16	69 00 757 50	11 10	3 87 17 80	64 3 56	1 02	65	254 00	
6	Chaffee	550 92	42 26 31 21	42 23 29 78	42 23 29 83	42 32	51 04	53 04	16 78	48 76	108 13 76 68	31 93 11 09	215 50	11 19 6 93	9 73	3 56 1 94	10 08 5 68	34	1,830 11	
7	Cheyenne	408 96 23 97	1 99	25 78 1 92	1 93	29 67	36 13	36 20	9 96	1 49	3 08	77	213 50 72 50	62	2 16	43	1 31	03	939 32 119 13	
8	Clear Creek	465 93	37 57	33 60	33 59	1 93 33 59	2 23 40 41	· 2 22 40 42	65 8 75	1 42 19 09	77 21	19 79	169 50		11 87	2 46	6 40	04	1,000 22	
9	Conejos	852 02	67 54	61 90	61 90	60 92	71 79	71 80	8 15 17 32		115 32	29 94	1,493 00		27 27	2 40 9 46	9 81	5 14	2,955 13	
10	Costilla	540 41	32 62	32 54	32 54	32 25	46 62	46 29	15 54		116 62	230 12	667 50	10 18					1,803 23	
11	Custer	252 78	20 99	20 32	20 41	19 76	22 86	22 89	5 91		28 01	7 51	338 50		26 93	4 02	10 11	1 65	802 65	
12	Delta	170 11	14 60	14 60	14 60	14 60	16 76	16 76	5 68		41 96	15 16	128 50	11 54					464 87	
13	Dolores	1,487 37	111 20	111 20	111 20	111 21	133 84	133-81	43 13		270 14	37 12	276 00	27 67	62 84	12 57	36 10		2,965 40	
14	Douglas	45 65	3 12	3 13	3 22	3 28	.4 25	. 4 22	1 40		9 65	4 51	56 00	2 58					141 01	
15	Eagle	452 77	18 31	18 42	18 36	18 37	23 13	23 13	7 83		55 09	16 11	402 00		3 01	60	1 81		1,058 94	
16	Elbert	584 99	43 06	47 90	47 90	42 56	51 01	51 01	17 49	7 50	60 49		110 50	4 62	76 79	15 17			1,160 99	
17	El Paso,	. 846 77	122 29	116 95	116 96	109 63	125 36	125 34	35 42		76 23	20 11	2,598 00		222 52	44 56	55 95	14 83	4,630 92	
18	Fremont	453 71	35 55	32 55	32 54	32 49	39 76	39 70	10 19		76 71	19 68	2,524 00		13 75	2 57	7 99	1 17	3,322 36	
19	Garfield	2,652 14	253 50	253 55	253 51	253 57	260 64	260 70	51 72		103 29	31 00	436 50		549 32	104 11	292 90	1 88	5,758 33	
20	Gilpin	399 91	26 39	26 41	26 37	26 94	32 58	32 57	11 59		84 52	24 61	77 50	8 27	1 1 10	23	65		779 64	
21	Grand	20 78	63	13	13	16	4 40	4 42	01		6 46		9 00						46 12	
22	Gunnison	1,351 75	72 50	72 55	72 54	72 53	91 34	91 36	37 70		281 39	86 45	1,280 00	23 96	45	09	· 26		3,534 87	
23	Hinsdale	2,795 41	203 66	203 64	203 64	203 55	245 18	245 16	81 64		613 63	25 92	580 80						5,402 23	
24	Huerfano	406 72	28 03	18 03	18 03	18 03	35 35	35 35	12 41	213 48	86 26	25 43	1,222 00	9 19	2 15	42	1 26		2,132 14	
25	Jefferson	. 845 76	61 14	61 16	61 13	61 55	77 15	77 16	25 94		192 52	58 52	4 79	75 60					2,076 63	:
26	Kiowa	659 82	30 34	30 29	30 34	30 36	39 02	39 00	13 09	9 28	96 42	27 83	130 00	6 54	98	20	58		1,144 09	
27	Kit Carson	1,211 99	76 37	67 57	67 59	67 58	104 03	104 01	25 69		233 00	24 86	475 00		58				2,458 27	
28	Lake	1,668 29	133 91	133 76	133 77	133 08	199 10	199 03	43 98		258 17	30 37	1,480 00	8 04	121 60	25 17	60 48	3 42	4,632 17	1
29	La Plata	630 69	43 15	43 15	43 15	43 15	53 43	53 13	17 86		135 99	45 36	595 67		74	15	43		1,706 05	:
30	Larimer	377 11	28 68	28 66	28 66	28 67	34 02	34 02	10 48		66 52	7 52	359 00	7 68	18 37	3 65	9 26	1 24	1,043 54	
31	Las Animas	6,345 59	656 28	648 97	648 97 ·	625 06	714 64	714 59	201 06	180 93	918 20	260 63	3,437 50	67 74	633 33	126 70	244 67	31 22	16,456 08	:
32	Lincoln	26 18	1 93	1 93	1 92	1 93	2 57	2 56	85		6 34	46 65	58 00						150 86	
33	Logan	6 05	63	63	63	63	63	63	21						1 56	31	92		12 83	
34	Mesa	362 68	33 36	33 36	33 36	36 53	35 34	35 35	10 50		26 19	4 71	281 00		62 37	12 51	31 97	2 87	1,002 10	
35	Mineral	289 54	23 47	22 15	22 15	22 09	25 94	25 94	6 68		40 94	10 65	220 87		19 92	4 61	8 94	1 87	745 76	
36	Montrose	796 40	26 41	24 72	24 72	24 70	30 99	30 99	8 74		73 41	20 69	298 50	5 10			. ,		1,365 37	
37	Montezuma	305 68	22 45	22 43	22 31	24 12	27 12	27 17	8 28		57 19	18 72	203 50	5 24	10 63	2 15	5 02	26	762 27	
.38	Morgan	142 97	7 79	6 78	6 80	7 22	9 45	9 46	1 93 ·	5 15	20 17	4 66	212 50	4 05					438 93	
39	Otero	252 40	15 84	15 83	15 83	16 39	21 52	21 52	6 49		40 37	22 35	644 00	1 38	17 07	3 51	8 73	75	1,103 98	
40	Ouray	394 46	26 73	27 54	27 63	17 47	30 90	30 87	6 75		67 56	21 51	184 00		07.00	 F EQ			835 42	
41	Park	241 35	19 35	19 35	19 35.	18 93	22 04	22 04	7 44		27 48	107 33	12 50		25 86	5 59	9 59	4 92	563 12	
42	Phillips	336 30	22 54	22 54	22 54	22 54	29 04	31 13	9 67		72 90	20 93	395 00	4 90		0.04	1.40		990 03	
43	Pitkin	1,198 64	97 69	93 94	93 94	87 12	107 73	107 73	29 72		214 34	64 11	6 00	13 19	44 76	9 04	1 40	1 90	2,171 25	
44	Prowers	2,727 23	265 00	265 01	265 00	264 97	269 82	269 77	49 49	7 13	53 86	15 62	212 00	3138	620 83	124 19	331 88	20.77	5,745 18	
40	Pueblo	3,085 97	269 07	260 33	260 33	259 34	288 06	288 07	83 97		299 48	76 41	7,977 00 106 50	76	404 49	78 92	195 81	39 77	13,867 78	
40	Rio Blanco	194 26	10 36	8 78	9 12	9 12	14 33	14 33	3 74	21 19	48 51	9.90	106 50 160 50			03	05	05	450 42	
47	Rio Grande	171 65	11 19 44 21	11 19	11 18	11 18	14 95	14 95	4 94		39 32 125 57	9 91 41 83	462 50	17 01 -	01 1 75		02 52		460 99	
40	Routt	633 95	44 21 23 19	44 21 23 19	44 21	44 21	54 86	54 86	18 22			41 83 22 51	462 50		8 18	1 55	52 2 95	2 25	1,588 96	
49 50	Saguache San Juan	308 16 1,161 18	80 32	23 19 80 34	23 20 80 33	23 21 80 30	26 96 101 70	27 41 101 68	9 61 33 93		65 28 254 21	22 51 75 95	159 50					2 25	978 65 2,209 44	
51	San Juan	509 67	24 71	80 34 24 56	80 33 24 59	24 12	28 20	101 68 28 22	33 93 9 02		46 34	15 35	1,044 50	5 99	23 84	4 77	11 86	2 20	2,209 44 1,826 94	
52	San Miguel	186 91	13 30	9 90	9 86	9 88	15 55	28 22 15 47	9 02 6 89	2 45	35 87	14 55	107 00	2 38					425 50	
53	Summit	384 64	24 29	23 61	23 57	9 88 23 55	15 55 29 71	15 47 29 70	6 89 4 92		83 01	20 41	243 00	7 93					425 50 898 34	
54	Teller	1,612 58	155 62	155 55	155 53	154 44	157 57	157 58	4 92		25 69	7 22	421 00		367 44	73 49	200 84	8 31	3,697 95	
55	Washington	697 93	46 78	47 78	46 81	46 78	55 98	46 11	• • • • • • • • • • • • • • • • • • • •	16 16	102 16	107 01	183 50	20 40					1,417 40	
56	Weld	5,832 65	206 83	201 83	201 83	201 36	211 47	46 11 211 40	59 52		102 16	27 99	968 16		404 89	80 94	217 61	22 87	8,971 81	
57	Yuma	30 45	3 03 .	3 03	3 01	3 00	3 01	3 02	87	217 76			2 00		8 53	1 53	4 05	41	283 70	
							IV U	0.02	01						0.00	1.00	2.00	TA .	200 10	



# AMOUNT

Charged Each County for State Taxes for the Fiscal Year 1901. Charged Each County for State Taxes for the Fiscal Year 1902.

# AMOUNT CHARGED EACH COUNTY FOR STATE TAXES FOR THE YEAR 1901.

	COUNTIES	Valuations	General Revenue	Mute and Blind	University	Agricultural College	School of Mines	Insane Asylum	Normal School	Stock Inspection	Capitol Building and Interest on Capitol Building Bonds	Capitol Building Bond Sinking	Interest on Insurrection Bonds	Totals	Military Polls	
			2 Mills	1-5 Mill	1-5 Mill	1-5 Mill	1-5 Mill	1-5 Mill	1-5 Mill	1-30 Mill	1-2 Mill	4-15 Mill	1-10 Mill			
1	Arapahoe	\$ 157,149,061 76	\$ 314,298 13	\$ 31,429 81	\$ 31,429 81	\$ 31,429 81	\$ 31,429 81	\$ 31,429 81	\$ 31,429 81	\$ 5,238 30	\$ 78,574 53	\$ 41,906 42	\$ 15,714 91	\$ 644,311 15		1
2	Archuleta	1,522,041 00	3,044 08	304 41	304 41	304 41	304 41	304 41	304 41	50 73	761 02	405 88	152 20	6,240 37	\$ 331 00	2
3	Baca	771,335 00	1,542 67	154 27	154 27	154 27	154 27	154 27	154 27	25 71	385 66	205 68	77 13	3,162 47	204 00	3
4	Bent	2,513,812 00	5,027 63	502 76	502 76	502 76	502 76	502 76	502 76	83 80	1,256 91	670 35	251 38	10,306 63	267 00	4
5	Boulder	10,615 935 56	21,231 87	2,123 19	2,123 19	2,123 19	2,123 19	2,123 19	2,123 19	353 86	5,307 96	2,830 91	1,061 59	43,525 33	2,826 00	5
6	Chaffee	5,811,718 00	11,623 44	1,162 34	1,162 34	1,162 34	1,162 34	1,162 34	1,162 34	193 72	2,905 86	1,549 80	581 18	23,828 04	697 00	6
7	Cheyenne	2,964,418 00	5,928 84	592 88	592 88	592 88	592 88	592 88	592 88	98 82	1,482 21	790 52	296 44	12,154 11	94 00	7
8	Clear Creek		6,086 62	608 66	608 66	608 66	608 66	608 66	608 66	101 45	1,521 66	811 55	304 33	12,477 57	550 00	8
9	Conejos	3,589,704 95	7,179 41	717 94	717 94	717 94	717 94	717 94	717 94	119 66	1,794 85	957 26	358 97	14,717 79	1,709 00	9
10	Costilla		5,204 30	520 43	520 43 163 74	520 43	520 43	520 43 163 74	520 43	86 74	1,301 07	693 91 218 33	260 21	10,668 81	668 00	10
11	Custer		. 1,637 42	163 74	163 74 566 39	163 74	163 74 566 39	566 39	163 74 566 39	27 29 94 39	409 36 1,415 96	755 18	81 87	3,356 71	220 00	11 12
12	Delta		5,663 86 1,553 73	566 39 155 37	155 37	566 39 155 37	155 37	155 37	155 37	94 59 25 90	388 44	207 17	283 19 77 69	11,610 92 3,185 15	513 00 254 00	12
13	Dolores		8,235 98	823 60	823 60	823 60	823 60	823 60	823 60	137 26	2,058 99	1,098 13	411 80	16,883 76	309 00	13
14 15	Douglas		6,041 84	604 18	604 18	604 18	604 18	604 18	604 18	100 70	1,510 46	805 58	302 09	12,385 75	498 00	14
15	EagleElbert		6,469 08	646 91	646 91	646 91	646 91	646 91	646 91	107 82	1,617 27	862 54	323 45	13,261 62	265 00	16
10	El Paso		71,358 70	7,135 87	7,135 87	• 7,135 87	7,135 87	7,135 87	7,135 87	1,189 31	17,839 67	9,514 49	3,567 94	146,285 33	3,317 00	17
18	Fremont		19.536 47	1,953 65	1,953 65	1,953 65	1,953 65	1,953, 65	1.953 65	325 60	4,884 11	2,604 86	976 82	40,049 76	1,833 00	18
19	Garfield	8,106,276 44	16,212 55	1,621 26	1,621 26	1,621 26	1,621 26	1,621 26	1,621 26	270 20	4,053 13	2,161 67	810 62	33,235 73	266 00	19
20	Gilpin		6,104 49	610 45	610 45	610 45	610 45	610 45	610 45	101 74	1,526 12	813 93	305 22	12,514 20	215 00	20
21	Grand	492,756 00	985 51	98 55	98 55	98 55	98 55	98 55	98 55	16.43	246 38	131 40	49 28	2,020 30	118 00	21
22	Gunnison	7,267,861 00	14,535 73	1,453 57	1,453 57	1,453 57	1,453 57	1,453 57	1,453 57	242 26	3,633 93	1,938 10	726 79	29,798 23	1,103 00	22
23	Hinsdale	913.015 00	1,826 03	182 60	182 60	182 60	182 60	182 60	182 60	30 44	456 51	. 243 47	91 31	3,743 36	190 00	23
24	Huerfano	5,263,338 00	10,526 68	1,052 67	1,052 67	1,052 67	1,052 67	1,052 67	1,052 67	175 44	2,631 67	1,403 55	526 33	21,579 69	840 00	24
25	Jefferson	5,436,460 82	10,872 93	1,087 29	1,087 29	1,087 29	1,087 29	1,087 29	1,087 29	181 22	2,718 23	1,449 72	, 543 65	22,289 49	1,190 00	25
26	Kiowa	2,773,368 50	5,546 74	554 67	554 67	554 67	554 67	554 67	554 67	92 45	1,386 69	739 57	277 34	11,370 81	173 00	26
27	Kit Carson	1,522,123 00	3,044 26	304 43	304 43	304 43	304 43	304 43	304 43	50 74	761 06	405 90	152 21	6,240 75	179 00	27
28	Lake	14,269,381 00	28,538 76	2,853 88	2,853 88	2,853 88	2,853 88	2,853 88	2,853 88	475 64	7 134 69	3,805 16	1,426 93	58,504 46	1,902 00	28
29	La Plata	5,244,799 18	10,489 59	1,048 96	1,048 96	1.048 96	1,048 96	1,048 96	1,048 96	174 83	2,622 40	1,398 61	524 48	21,503 67	727 00	29
30	Larimer	6,621,932 40	13,243 86	1,324 39	1,324 39	1,324 39	1,324 39	1,324 39	1,324 39	220 73	3,310 96	1,765 84	662 19	27,149 92	1,290 00	30
31	Las Animas	14,750,118 76	29,500 24	2,950 02	2,950 02	2,950 02	2,950 02	2,950 02	2,950 02	491 67	7,375 06	3,933 37	1,475 02	- 60,475 48	1,620 00	31
32	Lincoln	2,851,815 22	5,703 63	570 36	570 36	570 36	570 36	570 36	570 36	95 06	1,425 91	760 49	285 19	11,692 44	171 00	32
33	Logan	5,661,591 78	11,323 18	1,132 32	1,132 32	1,132 32	1,132 32	1,132 32	1,132 32	188 72	2,820 79	1,509 76	566 16	23 212 53	419 00	33
34	Mesa	7,566,064 00	15,132 13	1,513 21	1,513 21	1,513 21	1,513 21	1,513 21	1,513 21	252 20	3,783 04	2,017 62	756 61	31,020 86	1,162 00	34
35	Mineral		2,330 14	233 02	233 02	233 02	233 02	233 02	233 02	38 83	582 53	310 68	116 50	4,776 80	241 00	35
36	Montrose	3,062,645 78	6,125 29	612 53	612 53	612 53	612 53	612 53	612 53	102 09	1,531 32	816 71	306 26	12 556 85	562 00	36
37	Montezuma	1,609.942 00	3,219 88	321 99	321 99 865 61	321 99 865 61	321 99 865 61	321 99 865 61	321 99	53 66	804 97	429 32 1,154 15	160 99	6,600 76 17,745 02	500 00	37
<b>38</b>	Morgan	4,328,054 40 7,915,121 72	8,656 11 15,830 25	865 61 1,583 02	1,583 02	1,583 02	1,583 (2	1,583 02	865 61 1,583 02	144 27 263 84	2.164 03 3,957 57	2,110 70	432 80 791 52	32,452 00	502 CO 2,186 OO	38 39
39 40	Otero	2,815,957 35	5,631 91	563 19	563 19	563 19	563 19	563 19	563 19	93 87	1,407 98	750 92	281 60	11,545 42	224 00	40
40	Ouray Park		6,960 82	696 08	696 08	696 08	696 08	696 08	696 08	116 01	1,740 21	928 11	348 04	14,269 67	378 00	40
42	Phillips	1,822,049 00	3,644 10	364 41	364 41	364 41	364 41	364 41	364 41	60 73	911 02	485 88	182 21	7,470 40	291 00	42
43	Pitkin	3,879,685 00	7,759 37	775 94	775 94	775 94	775 94	775 94	775 94	129 32	1,939 84	1,034 58	387 96	15,906 71	1,367 00	43
44	Prowers	3,479,064 00	6,958 13	695 81	695 81	695 81	695 81	695 81	695 81	115 97	1,739 54	927 75	347 91	14,264 16	596 00	44
45	Pueblo		54,225 36	5 422 54	5,422 54	5,422 54	5,422 54	5,422 54	5,422 54	903 75	13,556 34	7,230 05	2,711 26	111,162 00	4,315 00	45
46	Rio Blanco		2,323 86	232 39	232 39	232 39	232 39	232 39	232 39	38 73	580 96	309 84	116 19	4,763 92	432 00	46
47	Rio Grande	2,883,600 00	5,767 20	576 72	576 72	576 72	576 72	576 72	576 72	96 12	1,441 80	768 96	288 36	11,822 76	539 00	47
48	Routt	2,462,655 00	4,925 31	492 53	492 53	492 53	492 53	492 53	492 53	82 09	1,231 33	656 71	246 27	10,096 89	705 00	48
49	Saguache	4,629,568 23	9,259 14	925 91	925 91	925 91	925 91	925 91	925 91	154 32	2,314 79	1,234 56	462 96	18,981 23	695 00	49
50	San Juan	1,974,726 60	3,949 46	391 94	394 94	394 94	394 94	394 94	394 94	65 83	987 37	526 60	197 48	8,096 38	171 00	50
51	San Miguel	4,071,940 00	8,143 88	814 39	. 814 39	814 39	814 39	814 39	814 39	135 73	2,035 97	1,085 85	407 19	16,694 96	608 00	51
52	Sedgwick	1,864,999 67	3,730 00	373 00	373 00	373 00	373 00	373 00	373 00	62 16	932 50	497 34	186 50	. 7,646 50	145 00	52
53	Summit		4,493-33	449 33	449 33	449 33	449 33	449 33	449 33	74 89	1,123 34	599 12	224 67	9,211 33	400 00	53
54	Teller	17,726,807 00	35,453 62	3,545 36	3,545 36	3,545 36	3,545 36	3,545 36	3.545 36	590 89	8,863 41	4,727 15	1,772 68	72,679 91	3,384 00	54
55	Washington	1,996,570 43	3,993 14	399 31	399 31	399 31	399 31	399 31	399 31	66 56 ,	998 29	532 42	199 66	8,185 93	180 00	55
56	Weld		39,172 36	3,917 24	3,917 24	3,917 24	3,917 24	3,917 24	3,917 24	652 87	9,793 09	5,222 98	1,958 61	80,303 35	2,243 00	56
57	Yuma	1,972 790 56	3,945 58	394 56	394 56	394 56	394 56	394 56	394 56	65 75	986-39	526 08	197 28	8 088 44	129 00	57
	Totals	\$ 465,874.287 64	\$ 931.748 62	\$ 93,174 85	\$ 93 174 85	\$ 93,174 85	\$ 93,174 85	\$ 93,174 85	\$ 93,174 85	\$ 15,529 11	\$ 232,937 15	\$ 124,233 18	\$46,587, 42	\$ 1,910,084 58	\$ 46,913 00	

Aud. F-1

.

# AMOUNT CHARGED EACH COUNTY FOR STATE TAXES FOR THE YEAR 1902.

	COUNTIES	Valuations	General Revenue 1 4-5 Mills	Mute and Blind 1-5 Mill	University 1-5 Mill	Agricultural College 1-5 Mill	School of Mines 1-5 Mill	Insane Asylum 1-5 Mill	Normal School 1-5 Mill	Stock Inspection 1-20 Mill	Capitol Building and Interest on Capitol Building Bonds	Capitol Building Bond Sinking	Totals	Military Polls
Ara	apahoe	\$ 120,722,485 00	\$ 217,300 47	\$ 24,144 50	\$ 24,144 50	\$ 24,144 50	\$ 24,144 50	\$ 24,144 50	\$ 21,144 50	\$ 6,036 12	\$ 60,361 24	\$ 54,325 11	\$ 482,889 94	
Arc	chuleta	1,160,806 00	2,089 45	232 16	232 16	232 16	232 16	232 16	232 16	58 04	580 41	522 36	4,643 22	\$ 422 00
Bac	ca	978,755 00	1,761 76	195 75	195 75	195 75	195 75	195 75	195 75	48 94	489 38	440 44	3,915 02	160 00
Ben	nt	1,934,272 00	3,481 69	386 85	386 85	386 85	386 85	386 85	386 85	96 72	967 14	870 43	7,737 08	288 00
Bou	ulder	10,128,146 00	18,230 66	2,025 63	2,025 63	2,025 63	2,025 63	2,025 63	2,025 63	506 41	5,064 07	4,557 66	40,512 58	3,145 00
Cha	affee	3,218,547 00	5,793 38	643 71	643 71	643 71	643 71	643 71	643 71	160 93	1,609 27	1,448 35	12,874 19	804 00
Che	eyenne	1,649,985 00	2,969 97	330 00	330 00	330 00	330 00	330 00	330 00	82 49	824 99	742 49	6,599 94	108 00
Clea	ar Creek	2,566,785 00	4,620 21	513 36	513 36	513 36	513 36	513 36	513 36	128 33	1,283 39	1,155 05	10,267 14	882 00
Con	nejos	2,282,622 00	4,108 72	456 52	456 52	456 52	456 52	456 52	456 52	114 14	1,141 32	1,027 18	9,130 48	1,499 00
Cos	stilla	1,766,304 00	3,179 35	353 26	353 26	353 26	353 26	353 26	353 26	88 32	883 15	794 84	7,065 22	639 00
Cus	ster	947,634 00	1,705 74	189 53	189 53	189 53	189 53	189 53	189 53	47 38	473 81	426 43	3,790 54	210 00
Del	1ta	2,416,197 00	4,349 15	483 24	483 24	483 24	483 24	483 24	483 24	120 81	1,208 10	1,087 29	9,664 79	406 00
Dol	lores	567,732 00	1,021 91	113 55	113 55	113 55	113 55	113 55	113 55	28 38	283 86	255 48	2,270 93	305 00
Dou	uglas	3,357,725 00	6,043 90	671 55	671 55	671 55	671 55	671 55	671 55	167 88	1,678 86	1,510 97	13,430 91	333 00
Eag	gle	2,103,889 00	3,787 00	420 78	420 78	420 78	420 78	420 78	420 78	105 19	1,051 94	946 75	. 8,415 56	461 00
1.18.18	bert	2,586,743 00	4,656 13	517 35	517 35	517 35	517 35	517 35	517 35	129 34	1,293 37	1,164 03	10,346 97	242 00
	Paso	24,375,600 00	43,876 08	4.875 12	4,875 12	4,875 12	4,875 12	4,875 12	4,875 12	1,218 78	12,187 80	10,969 02	97,502 40	4,510 00
	emont	7,038,923 00	12.670 07	1,407 78	1,407 78	1,407 78	1,407 78	1,407 78	1,407 78	351 95	3,519 47	3,167 52	28,155 69	1,616 00
1.11	rfield	3,864,255 00	6,955 66	772 85	772 85	772 85	772 85	772 85	772 85	193 21	1,932 13	1,738 92	15,457 02	272 00
	lpin	2,487,242 00	4,477 03	497 45	497 45	497 45	497 45	497 45	. 497 45	124 36	1,243 62	1,119 26	9,948 97	217 00
	and	455,760 00	820 37		91 15	91 15	91 15	91 15	91 15	22 79	227 88	205 10	1,823 04	84 00
	nnison	3,649,774 00	6,569 59	729 96	729 96	729 96	729 96	729 96	729 96	182 48	1,824 88	1,642 39	14,599 10	828 00
	nsdale	660,057 00	1,188 10	132 01	132 01	132 01	132 01	132 01	132 01	33 01	330 03	297 03	2,640 23	150 00
	erfano	3,424,455 00	6,164 02	684 89	684 89	684 89	684 89	684 89	684 89	171 22		1,541 01	13,697 82	925 00
		4,492,760 00	8,086 97		898 55		898 55	898 55		224 64	1,712 23	2,021-75	17,971 04	
	fferson		3,115 71	898 55		898 55			898 55		2,246 38			1,280 00
	owa	1,730,949 00		346 19	346 19	346 19	346 19	346 19	346 19	86 55	865 48	778 92	6,923 80	150 00
1	t Carson	1,907,549 00	3,433 59	381 51	381 51	381 51	381 51	381 51	381 51	95 38	953 77	858 39	7,630 19	318 00
	ke	6,567,131 00	11,820 83	1,313 43	1,313 43	1,313 43	1,313 43	1,313 43	1,313 43	328 35	3 283 56	2,955 20	26,268 52	2,792 00
	Plata	3,442,853 00	6,197 14	688 57	688 57	688 57	688 57	688 57	688 57	172 14	1,721 43	1,549 28	13,771 41	554 00
1	rimer	5,991,046 00	10,783 88	1,198 21	1,198 21	1,198 21	1,198 21	1,198 21	1,198 21	299 55	2,995 52	2,695 97	. 23,964 18	1,313 00
1.3	s Animas	11,191,361 00	20,144 45	2,238 27	2,238 27	2,238 27	2,238 27	2,238 27	2,238 27	559 57	5,595 68	5,036 12	44,765 44	2,006 00
Lin	ncoln	2,083,920 00	3,751 06	416 78	416 78	416 78	416 78	416 78	416 78	104 20	1,041 97	937 77	8,335 68	123 00
Log	gan	3,047,516 00	5,485 53	609 50	609 50	609 50	609 50	609 50	609 50	152 38	1,523 76	1,371 39	12.190 06	377 00
Mes	sa	4,806,692 00	8,652 05	961 34	961 34	961 34	961 34	961 34	961 34	240 33	2,403 34	2,163 01	19,226 77	1,589 00
Min	neral	888,542 00	1,599 37	177 71	177 71	177 71	177 71	177 71	177 71	44 43	444 27	399 84	3,554 17	183 00
Mon	ontrose	2,340,730 00	4,213 31	468 15	468 15	468 15	468 15	468 15	468 15	117 03	1,170 36	1,053 32	9,362 92	390 00
Mot	ontezuma	1,191,929 00	2,145 47	238 39	238 39	238 39	238 39	238 39	238 39	59 59	595 96	536 36	4,767 72	529 00
Mot	rgau	3,005,952 00	5,410 71	601 19	601 19	601 19	601 19	601 19	601 19	150 30	1,502 98	1,352 68	12,023 81	466 CO
Oter	ero	5,738,066 00	10,328 52	1,147 61	1,147 61	1,147 61	1,147 61	1,147 61	1,147 61	286 91	2.869 04	2,582 13	22,952 26	2,244 00
Our	ray	2,224,398 00	4,003 91	444 88	444 88	444 88	444 88	444 88	444 88	111 22	1,112 20	1,000 98	8,897 59	243 00
Pari	rk	2,462,673_00	4,432 82	492 53	492 53	492 53	492 53	492 53	492 53	123 14	1,231 34	1,108 21	9,850 69	373 00
Phil	illips	973,048 00	1,751 49	194 61	194 61	194 61	194 61	194 61	194 61	48 65	486 52	437 87	3,892 19	264 00
	kin	3,192,415 00	5,746 35	638 48	638 48	638 48	638 48	638 48	638 48	159 63	1,596 21	1,436 59	12,769 66	1,020 00
	owers	2,479,616 00	4,463.31	495 92	495 92	495 92	495 92	495 92	495 92	123 99	1,239 81	1,115 83	9,918 46	576 00
	eblo	24,645,035 00	44,361 06	4,929 01	4,929 01	4,929 01	4,929 01	4,929 01	4,929 01	1,232 25	12,322 51	11,090 26	98,580 14	4,410 00
	Blanco	1,192,968 00	2,147 35	238 59	238 59	238 59	238 59	238 59	238 59	<b>59 65</b>	596 49	536 84	4,771 87	390 00
	Grande	1,900,740 00	3,421 33	380 15	380 15	380 15	380 15	380 15	380 15	95 03	950 37	855 33	7,602 96	494 00
	utt	2,949,155 00	5,308 48	589 83	589 83	589 83	589 83	589 83	589 83	147 46	1,474 58	1,327 12	11,796 62	755 00
	guache	3,019,230 00	5,434 61	603 85	603 85	603 85	603 85	603 85	603 85	150 96	1,509 61	1,358 65	12,076 93	578 00
	n Juan	1,851,946 00	3,333 50	370 39	370 39	370 39	370 39	370 39	370 39	92 60	925 97	833 37	7,407 78	206 00
	n Miguel	3,401,343 00	6,122 42	680 27	680 27	680 27	680 27	680 27	680 27	170 06	1,700 67	1,530 60	13,605 37	517 00
	lgwick	920,122 00	1,656 22	184 02	184 02	184 02	184 02	184 02	184 02	46 01	460 07	414 06	3,680 48	154 00
	mmit	1,615,481 00	2,907 86	323 10	323 10	323 10	323 10	323 10	323 10	80 77	807 74	726 96	6,461 93	410 00
	ALC & DIAL CONTRACTOR OF A	20,300,753 00	36,541 36	4,060 15	4,060 15	4,060 15	4,060 15	4,060 15	4,060 15	1,015 04		9,135 34	81,203 02	4,834 00
	ller	1,594,484 00	2,870 07	4,000 15	4,000 15 318 90	4,000 15 318 90	4,000 15 318 90	4,000 15	1.		10,150 38	9,155 5¥ 717 51	6,377 94	162 00
		14,840,270 00	26,712 49						318 90	79 72	797 24			
	eld			2,968 05	2,968 05	2,968 05	2,968 05	2,968 05	2,968 05	742 02	7,420 14	6,678 13	59,361 03	2,425 00
Yur	ma	1,667,135 00	. 3,000 84	333 43	333 43	333 43	333 43	, 333 43	333 43	83 35	833 56	750 21	6,668 54	182 00

Aud. F-2

# ASSESSMENTS

Statement Showing Apportionment of Public School Income Fund for the Years 1901 and 1902.

Abstracts of Assessment, with Increase and Decrease.

Military Polls, with Increase and Decrease.

Abstract Assessments 1901 and 1902.

Recapitulation of same.

Detailed Statement—Acres of Agricultural Land; Acres of Grazing Land; Acres of Coal Land; Improvements on Lands; Improvements on Public Lands; Town and City Lots; Improvements on Town and City Lots; Mining Property and Gross Output; Miles of Railroad and Other Property; Miles of Telegraph and Telephone Lines; Average Value of Merchandise; Amount of Capital Employed in Manufactures; Horses; Mules; Asses; Cattle; Sheep; Swine; Goats; All Other Animals; Musical Instruments; Clocks and Watches; Diamonds, Jewelry, Gold and Silver Plate; Amount of Money and Credits; Carriages and Vehicles; Household Property; All Other Property; Bank Stocks or Other Stocks, Etc.

# APPORTIONMENT PUBLIC SCHOOL INCOME-1901-1902.

	190	01	190	12	
	January 8	July 15	January 13	July 14	
Arapahoe	\$18,938.37	\$16,697.44	\$17,111.32	\$21,636.53	
Archuleta	277.74	251.57	251.64	375.40	
Baca	100.04	87.31	72.24	116.73	
Bent	346.26	307.00	297.42	411.15	
Boulder	2,974.28	2,461.63	2,488.14	3,252.26	
Chaffee	. 854.69	653.54	364.56	863.62	
Cheyenne	58.47	44.43 *	45.89	60.50	
Clear Creek	863.37	702.84	710.48	909.81	
Conejos	1,673.75	1,422.57	1,416.92	1,691.19	
Costilla	845.10	682.33	670.39	792.61	
Custer	440.36	357.47	359.83	406.52	
Delta	834.13	758.54	712.72	1,079.40	
Dolores	97.30	71.03	70.56	130.90	
Douglas	450.87	346.14	358.06	425.69	
Eagle	304.24	259.57	258.08	320.78	
Elbert	496.10	377.86	371.47	5,054.77	
El Paso	3,777.35	3,518.04	3,576.74	468.55	
Fremont	2,218.26	1,910.75	1,947.68	2,360.43	
Garfield	713.54	592.27	618.60	861.42	
Gilpin	915.90	755.43	765.76	907.53	
Grand	82.23	72.57	70.29	90.83	
Gunnison	539.03	440.55	449.21	578.37	
Hinsdale	148.92	118.87	123.84	149.42	
Huerfano	1,369.06	1,182.44	1,244.38	1,520.12	
Jefferson	1,344.84	1,124.91	1,132.28	1,500.65	
Kiowa	95.93	49.77	45,94	59.27	
Kit Carson	. 248.05	202.03	194.01	269.16	
Lake	1,560.00	1,314.73	1,337.47	1,501.46	
La Plata	1,031.47	984.15	1,004.09	1,321.48	
Larimer	1,758.71	1,511.22	1,476.00	2,150.05	
Las Animas	. 3,125.48	2,553.43	2,628.43	3,433.70	

# APPORTIONMENT PUBLIC SCHOOL INCOME-1901-1902—Concluded.

	190	01	190	02	
	January 8	July 15	January 13	July 14	
Lincoln	111.46	90.20	86.59	118.12	
Logan	425.29	343.56	343.51	436.54	
Mesa	1,258.50	1,143.54	1,116.79	1,527.02	
Mineral	185.92	127.89	122.80	173.60	
Montrose	760.13	592.84	588.49	749.46	
Montezuma	383.72	303.08	307.75	383.82	
Morgan	453.15	399.85	405.52	557.76	
Otero	1,571.88	1,569.77	1,604.39	1,979.26	
Ouray	471.88	383.09	366.04	437.84	
Park	333.93	248.91	247.88	293.77	
Phillips	· 253.53	181.95	214.08	266.61	
Pitkin	828.65	624.15	632.64	803.08	
Prowers	529.90	474.08	467.70	748.29	
Pueblo	5,286.19	4,586.90	4,690.37	6,428.31	
Rio Blanco	224.29	162.80	169.08	183.75	
Rio Grande	676.99	553.89	536.59	685.49	
Routt	469.90	398.11	392.85	507.22	
Saguache	627.66	544.86	552.22	616.88	
San Juan	144.81	126.95	129.89	179.04	
San Miguel	391.49	310.68	299.62	403.20	
Sedgwick	169.93	136.75	135.55	189.55	
Summit	235.71	194.93	197.31	232.48	
Teller	3,151.98	2,278.82	2,294.09	2,512.83	
Washington	173.13	133.03	132.07	169.56	
Weld	2,172.12	1,851:69	1,875.14	2,590.15	
Yuma	261.75	214.35	206.17	287.07	
State Normal School	143.89	149.73	154.44	225.86	
Totals	\$68,011.60	\$59,938.83	\$60,744.01	\$78,386.86	

# ABSTRACTS OF ASSESSMENT.

COUNTIES	1901	1902	Increase	Decrease
Arapahoe	\$157,149,062	\$120,722,485		\$ 36,426,577
Archuleta	1,522,041	1,160,806		361,235
Baca	771,335	978,755	\$ 207,420	
Bent	2,513,812	1,934,272		579,540
Boulder	10,615,936	10,128,146		487,790
Chaffee	5,811,718	3,218,547		2,593,171
Cheyenne	2,964,418	1,649,985		1,314,433
Clear Creek	3,043,310	2,566,785		476,525
Conejos	3,589,705	2,282,622		1,307,083
Costilla	2,602,148	1,766,304		835,844
Custer	818,710	947,634	128,924	
Delta	2,831,933	2,416,197		415,736
Dolores	776,866	567,732		209,134
Douglas	4,117,990	3,357,725		760,265
Eagle	3,020,916	2,103,889		917,027
Elbert	3,234,542	2,586,743		647,799
El Paso	35,679,348	24,375,600		11,303,748
Fremont	9,768,235	7,038,923		2,729,312
Garfield	8,106,276	3,864,255		4,242,021
Gilpin	3,052,243	2,487,242		565,001
Grand	492,756	455,760		36,996
Gunnison	7,267,861	3,649,774	*	3,618,087
Hinsdale	913,015	660,057		252,958
Huerfano	5,263,338	3,424,455		1,838,883
Jefferson	5,436,461	4,492,760		943,701
Kiowa	2,773,369	1,730,949		1,042,420
Kit Carson	1,522,123	1,907,549	385,426	
Lake	14,269,381	6,567,131		7,702,250
La Plata	5,244,799	3,442,853		1,801,946
Larimer	6,621,932	5,991,046		630,886
Las Animas	14,750,119	11,191,361		3,558,758
Lincoln	2,851,815	2,083,920		767,895
Logan	5,661,592	3,047,516		2,614,076
Mesa	7,566,064	4,806,692		2,759,372
Mineral	1,165,074	888,542		276,532
Montrose	3,062,646	2,340,730		721,916

COUNTIES	1901	1902	Increase	Decrease
Montezuma	1,609,942	1,191,929		418,013
Morgan	4,328,054	3,005,952		1,322,102
Otero	7,915,122	5,738,066		2,177,056
Ouray	2,815,957	2,224,398		591,559
Park	3,480,408	2,462,673		1,017,735
Phillips	1,822,049	973,048	·	849,001
Pitkin	3,879,685	3,192,415		687,270
Prowers	3,479,064	2,479,616		999,448
Pueblo	27,112,682	24,645,035		2,467,647
Rio Blanco	1,161,932	1,192,968	31,036	
Rio Grande	2,883,600	1,900,740		982,860
Routt	2,462,655	2,949,155	486,500	
Saguache	4,629,568	3,019,230		1,610,338
San Juan	1,974,727	1,851,946		122,781
San Miguel	4,071,940	3,401,343		670,597
Sedgwick	1,865,000	920,122		944,778
Summit	2,246,665	1,615,481		631,184
Teller	17,726,807	20,300,753	2,573,946	
Washington	1,996,570	1,594,484		402,086
Weld	19,586,181	14,840,270		4,745,911
Yuma	1,972,791	1,667,135		305,656
Totals	\$465,874,288	\$354,002,501	\$3,813,252	\$115,685,039

# ABSTRACTS OF ASSESSMENT—Concluded.

## MILITARY POLLS.

#### WITH INCREASE AND DECREASE.

COUNTIES	1901	1902	Increase	Decrease
Arapahoe				
Archuleta	\$ 331	\$ 422	\$ 91	
Baca	204	160		\$ 44
Bent	267	288	21	
Boulder	2,826	3,145	319	
Chaffee	697	804	107	
Cheyenne	94	108	14	
Clear Creek	550	882	332	
Conejos	1,709	1,499		210
Costilla	668	639		29
Custer	220	210		10
Delta	513	406		107
Dolores	254	305	51	
Douglas	309	333	24	
Eagle	498	461		. 37
Elbert	265	242		23
El Paso	3,317	4,510	1,193	
Fremont	1,833	1,616		217
Garfield	266	272	, 6	
Gilpin	215	217	2	
Grand	118	84		34
Gunnison	1,103	828		275
Hinsdale	190	150		40
Huerfano	840	· 925	85	
Jefferson	1,190	1,280	90	
Kiowa	173	150		23
Kit Carson	179	318	139	
Lake	1,902	2,792	890	
La Plata	727	554		173
Larimer	1,290	1,313	23	
Las Animas	1,620	2,006	386	
Lincoln	171	123		48
Logan	419	377		42
Mesa	1,162	1,589	427	
Mineral	241	183		58
Montrose	562	390		172

## MILITARY POLLS—Concluded.

#### WITH INCREASE AND DECREASE.

COUNTIES	1901	1902	Increase	Decrease
Montezuma	500	529	29	
Morgan	502.	466		36
Otero	2,186	2,244	58	
Ouray	224	243	19	
Park	378	373		5
Phillips	291	264		27
Pitkin	1,367	1,020		347
Prowers	596	576		20
Pueblo	4,315	4,410	95	
Rio Blanco	432	390		42
Rio Grande	539	494		45
Routt	705	755	50	
Saguache	695	578		117
San Juan	171	206	35	
San Miguel	608	517		91
Sedgwick	145	154	• 9	
Summit	400	410	10	
Teller	3,384	4,834	1,450	
Washington	180	162		18
Weld	2,243	2,425	182	
Yuma	129	182	53	
Totals \$	46,913	\$ 50,813	\$ 6,190	\$ 2,290

# ARAPAHOE.

	-	1901	1	902
	No. of	Valuation	No. of	Valuation
Acres of agricultural land	371,898	\$ 6,510,035	375,898	\$ 5,195,625
Acres of grazing land	920,386	732,445	955,581	614,110
Acres of coal land	3,365	4,150	3,365	3,320
Acres of oil land				
Acres of other mineral land and				
kind thereof				
Improvements on lands and the kind of land thereof	1.000	1.5. 1.2. 1. 2		
Improvements on public lands	1,929	2,159,775	2,290	2,461,880
Town and city lots	343	58,385		
	300,798	66,171,478	293,608	53,753,075
Improvements on town and city lots	34,740	28,275,617	07 140	- BALTRICK
Metalliferous mining claims			35,143	25,804,635
Improvements on metalliferous				
mining claims				
Gross output from metalliferous				
mining claims				
Miles of railroads, as returned by State Board of Equalization	10.040			
Other railroad property	12,046	10,327,907	20,717	2,975,490
Miles of telegraph lines		15,900		49,165
Miles of telephone lines		55,088		47,900
	10,550	490,035		628,085
Average value of merchandise.				
Average amount of capital em- ployed in manufactures		8,991,985		
Horses	22,696	674,085		7,133,990
Mules	554	18,165	22,073	538,505
Asses			486	11,635
Cattle	62,053	1,196,415		
Sheep	95,346		67,080	975,750
Swine	6,789	223,075	85,357	167,710
Goats		31,050	6,546	22,960
All other animals				
Musical instruments	1,534	8,420	457	4,045
Clocks and watches	11,566	1,160,425	11,304	844,845
	9,307	210,550	11,120	173,945
Jewelry, gold and silver plate, diamonds and other precious				
stones		360,530		267,605

## ARAPAHOE—Concluded.

# ABSTRACTS OF THE ASSESSMENT FOR THE YEARS 1901 AND 1902.

	1	901	1	1902
Amount of money, credits, book accounts and other accounts not evidenced by writing. Cash value promissory notes, bonds, debentures and all other writ-	No. of	Valuation	No. of	Valuation
ten evidence of indebtedness Cash value of special privileges and franchises not included in		7,194,245		4,606,820
other items Average cash value bank deposits		120,530		. 96,300
in state Average cash value bank deposits				
out of state Carriages and vehicles of every				
description	12,795	575,325		479,830
above exemption)		1,720,570 114.010		1,299,820 57,025
Bicycles Furniture and fixtures		1,813,235		1,331,365
All other property		14,783,280		8,992,000
Bank stock or shares in any bank Stock or shares in any corpora- tion doing business in the state		3,152,350		2,185,050
Grand total valuation of county		\$157,149,061.76		\$120,722,485
Number of military polls				

a las provisiones

#### ARCHULETA.

	1	901	1	902
	No. of	Valuation	No. of	Valuation
Acres of agricultural land	6,722	\$ 21,585	7,425	\$ 29,700
Acres of grazing land	115,395	90,474	121,404	99,081
Acres of coal land	80	1,200	80	1,200
Acres of timber land	19,852	39,704		
Acres of other mineral land and kind thereof	80	25,000	99	550
Improvements on lands and the kind of land thereof		19,125		25,272
Improvements on public lands		8,590		4,160
Town and city lots	1,171	45,496	1,171	47,432
Improvements on town and city lots		26,760		30,100
Metalliferous mining claims	99		Pagosa Sp.	30,000 ,
Improvements on metalliferous mining claims			r agoba op.	
Gross output from metalliferous				
mining claims				
Miles of railroads, as returned by State Board of Equalization	33	860,570	75.2	420,451
Other railroad property		8,203		3,704
Miles of telegraph lines		2,825		2,535
Miles of telephone lines	45	2,000		
Average value of merchandise		25,045		24,375
Average amount of capital em- ployed in manufactures		11 550	•	00 500'
Horses	1,233	11,550		20,500
	1,255	31,090	1,174	37,941
Mules		1,490	61	1,935
Asses	132	296	100	225
Cattle	5,905	95,203	11,296	159,487
Sheep	69,524	139,048	92,075	184,150
Swine	69	207	108	541
Goats	598	720	245	487
All other animals				
Musical instruments	18	800	43	4,384
Clocks and watches	126	863	99	579
Jewelry, gold and silver plate, diamonds and other precious stones		375		105

## ARCHULETA—Concluded.

# ABSTRACTS OF THE ASSESSMENT FOR THE YEARS 1901 AND 1902.

	1901		1902	
	No. of	Valuation	No. of	Valuation
Amount of money, credits, book accounts and other accounts not evidenced by writing				1,000
Cash value promissory notes, bonds, debentures and all other written evidence of indebted- ness		2,800		· · · · · ·
Cash value of special privileges and franchises not included in other items				
Average cash value bank deposits in state				
Average cash value bank deposits out of state				
Carriages and vehicles of every description	356	10,555	368	12,510
Household property (over and above exemption)				
Bicycles	6	53		
Furniture and fixtures				2,575
All other property		19,864		. 15,827
Bank stock or shares in any bank				
Stock or shares in any corpora- tion doing business in the state				
Grand total valuation of county		\$ 1,522,041		\$ 1,160,806
Number of military polls	331		422	

#### BACA.

# ABSTRACTS OF THE ASSESSMENT FOR THE YEARS 1901 AND 1902.

	1901		1	1902	
	No. of	Valuation	No. of	Valuation	
Acres of agricultural land					
Acres of grazing land	149,860	\$ 29,972	287,236	\$ 158,519	
Acres of coal land			· · · · · · ·		
Acres of oil land					
Acres of other mineral land and					
kind thereof					
Improvements on land and the kind of land thereof. Grazing		17,698		5,328	
Improvements on public lands		3,950		17,171	
Town and city lots		154		915	
Improvements on town and city					
lots		2,700		2,885	
Metalliferous mining claims					
Improvements on metalliferous mining claims					
Gross output from metalliferous		•••••			
mining claims					
Miles of railroads, as returned by					
State Board of Equalization					
Other railroad property					
Miles of telegraph lines			· ·····		
Miles of telephone lines					
Average value of merchandise		7,912		5,835	
Average amount of capital em-					
ployed in manufactures					
Horses	2,330	32,930	2,912 .	36,645	
Mules	75	1,525	77	1,670	
Asses	2	70	2	60	
Cattle	36,830	608,679	43,289	678,336	
Sheep	25,800	51,600	28,162	56,324	
Swine	113	347	97	272	
Goats					
All other animals					
Musical instruments	20	303	19	268	
Clocks and watches	57	275	74	342	
Jewelry, gold and silver plate, diamonds and other precious					
stones					

# BACA—Concluded.

# ABSTRACTS OF THE ASSESSMENT FOR THE YEARS 1901 AND 1902.

	1	901	1	1902	
	No. of	Valuation	No. of	Valuation	
Amount of money, credits, book accounts and other accounts not evidenced by writing		5,116		7,415	
Cash value promissory notes, bonds, debentures and all other written evidence of indebtedness					
Cash value of special privileges and franchises not included in other items			· · · · · ·		
Average cash value bank deposits in state					
Average cash value bank deposits out of state					
Carriages and vehicles of every description	261	4,050	156	2,820	
Household property (over and above exemption)					
Libraries					
Furniture and fixtures					
All other property		4,054		3,950	
Bank stock or shares in any bank					
Stock or shares in any corpora- tion doing business in the state					
Grand total valuation of county		\$ 771,335		\$ 978,755	
Number of military polls	204		160		

# BENT.

	19	901	1902	
	No. of	Valuation	No. of	Valuation
Acres of agricultural land	32,854	\$ 436,599	36,816	\$ 383,018
Acres of grazing land	97,375	196,808	98,611	147,908
Acres of coal land				
Acres of oil land	·			
Acres of other mineral land and kind thereof				
Improvements on lands and the kind of land thereof		52,900		50,948
Improvements on public lands		16,987		13,775
Town and city lots		65,588		67,381
Improvements on town and city				
lots		102,885		99,020
Metalliferous mining claims				
Improvements on metalliferous mining claims				
Gross output from metalliferous				
mining claims				
Miles of railroads, as returned by				
State Board of Equalization	43.21	1,142,035	36.92	666,468
Other railroad property				8,572
Miles of telegraph lines	73.84	18,360		16,708
Miles of telephone lines	46.	3,790		5,989
Average value of merchandise		25,220		24,900
Average amount of capital em-				
ployed in manufactures				
Horses	2,524	57,183	2,637	54,403
Mules	128	3,913	125	3,385
Asses				
Cattle	12,334	239,627	19,191	293,755
Sheep	44,572	92,591	30,928	61,930
Swine	464	1,304	466	1,090
Goats				
All other animals	1	100		60
Musical instruments	45	2,019	27	910
Clocks and watches	157	847	86	485
Jewelry, gold and silver plate.				
diamonds and other precious stones				

## BENT—Concluded.

	1	901	1902	
	No. of	Valuation	No. of	Valuation
Amount of money, credits, book accounts and other accounts not evidenced by writing		3,165		2,025
Cash value promissory notes, bonds, debentures and all other written evidence of indebtedness				
Cash value of special privileges and franchises not included in other items				
Average cash value bank deposits in state				•
Average cash value bank deposits out of state				
Carriages and vehicles of every description	449	8,681	370	6,841
Household property (over and above exemption)		1,500		
Agricultural implements				575
Furniture and fixtures				1,025
All other property		5,345		3,628
Bank stock or shares in any bank		15,000		19,473
Stock or shares in any corpora- tion doing business in the state		21,365		
Grand total valuation of county		\$ 2,513,812		\$ 1,934,272
Number of military polls			288	

## BOULDER.

	19	01	1	902
	No. of	Valuation	No. of	Valuation
Acres of agricultural land	108,936	\$ 1,673,965	103,912	\$ 1,967,205
Acres of grazing land	96,685	210,360	101,904	205,580
Coal land, oil land, other mineral land and kind thereof	. 13,196	328,500	12,819	284,485
Improvements on lands and the kind of land thereof		581,895		612,045
Improvements on public lands		10,300		10,300
Town and city lots		956,565		1,318,135
Improvements on town and city lots		1,862,815		1,975,735
Metalliferous mining claims		416,245	and have	437,560
Improvements on metalliferous				401,000
mining claims		424,660		472,610
Gross output from metalliferons mining claims				
Miles of railroads, as returned by State Board of Equalization	1,256	2,559,695		
Other railroad property		19,330.56		
Miles of telegraph lines		4,375		1,230,097
Miles of telephone lines	842.38	39,125		
Average value of merchandise,				
average amount of capital em- ployed in manufactures		005 5 15		In the second
		397,545		435,370
Horses	6,835	173,620	7,140	209,345
Mules	308	8,335	290	9,310
Dairy cows		·····	4,046	102,460
Cattle	13,915	271,165	14,031	225,320
Sheep	2,596	5,760	3,947	14,095
Swine	672	2,785	816	3,395
Swarms bees			2,200	4,400
All other animals	54	1,940	92	690
Musical instruments	987	50,555	1,083	61,990
Clocks and watches	1,272	9,330	974	10,245
Jewelry, gold and silver plate, diamonds and other precious stones		3,245		3,010

## BOULDER—Concluded.

	1901		1902	
Amount of money, credits, book accounts and other accounts not evidenced by writing; cash value promissory notes, bonds, debentures and all other writ-	No. of	Valuation	No. of	Valuation
ten evidence of indebtedness; cash value of special privileges and franchises not included in other items; average cash value bank deposits in state		333,985		324,689
Average cash value bank deposits out of state	*		<i></i>	
Carriages and vehicles of every description, and bicycles	3,872	74,270	3,470	72,405
Household property (over and above exemption)		7,025		7,490
Bicycles			375	2,745
Furniture and fixtures		49,465		53,605
All other property		81,465		73,830
Bank stock or shares in any bank				
Adams, Pacific and Wells Fargo Express Companies	123.76	57,615		
Grand total valuation of county		\$ 10,615,935.56		\$ 10,128,146
Number of military polls	2,826		3,145	

## CHAFFEE.

	19	001	1902		
	No. of	Valuation	No. of	Valuation	
Acres of agricultural land	16,236.46.	2 \$ 168,545	14,781.646	\$ 155,290	
Acres of grazing land	50,787.03.	3 66,679	58,452.048	62,681	
Acres of coal land				·	
Acres of oil land					
Acres of other mineral land and kind thereof					
Improvements on lands and the kind of land thereof		99,720		79,725	
Improvements on public lands		9,800		17,540	
Town and city lots		305,110		218,844	
Improvements on town and city					
lots		758,832		407,964	
Metalliferous mining claims	11,260,794	140,785		121,205	
Improvements on metalliferous mining claims		62,215	10,717.797	48,855	
Gross output from metalliferous mining claims					
Miles of railroads, as returned by State Board of Equalization	)	-	161.95	1,662,250	
Other railroad property	(	3,715,956		29,404	
Miles of telegraph lines				25,462	
Miles of telephone lines				13,374	
Average value of merchandise		151,283		108,390	
Average amount of capital em-				200,000	
ployed in manufactures					
Horses	1,449	35,530	1,595	32,510	
Mules	46	1,060	39	900	
Asses					
Cattle	5,697	82,450	6,070	66,487	
Sheep	14	40			
Swine	407	1,294	382	1,339	
Goats					
All other animals	55	285	57	340	
Musical instruments	293	21,195	287	17,230	
Clocks and watches	603	7,216	511	5,277	
Jewelry, gold and silver plate, diamonds and other precious					
stones		1,835		1,100	

# CHAFFEE—Concluded.

# ABSTRACTS OF THE ASSESSMENT FOR THE YEARS 1901 AND 1902.

	1	901	19	1902	
	No. of	Valuation	No. of	Valuation	
Amount of money, credits, book accounts and other accounts not evidenced by writing		Teat 	Georgeneters	19,610	
Cash value promissory notes, bonds, debentures and all other written evidence of indebted- ness					
Cash value of special privileges and franchises not included in					
other items				10,800	
Average cash value bank deposits in state					
Average cash value bank deposits out of state					
Carriages and vehicles of every description	925	19,740	922	17,170	
Household property (over and above exemption)		12,370		4,900	
Libraries				2,000	
Furniture and fixtures				6,460	
All other property, franchises, libraries, etc		35,337		32,790	
Bank stock or shares in any bank, and moneys and credits		114,441		48,650	
Stock or shares in any corporation doing business in the state					
Grand total valuation of county		\$ 5,811,718		\$ 3,218,547	
Number of military polls	697		. 804		

#### CHEYENNE.

	1901		1902		
	No. of	Valuation	No. of	Valuation	
Acres of agricultural land					
Acres of grazing land	59,422	\$ 398,534	592,685	\$ 400,060	
Acres of coal land					
Acres of oil land					
Acres of other mineral land and kind thereof					
Improvements on lands , and the kind of land thereof	; 	3,095		3,680	
Improvements on public lands		3,360		4,720	
Town and city lots	2,545	3,433		3,446	
Improvements on town and city lots		6,597		6,362	
Metalliferous mining claims					
Improvements on metalliferous					
mining claims					
Gross output from metalliferous mining claims					
Miles of railroads, as returned by State Board of Equalization	72.19	2,188,190.01	63.13	990,943	
Other railroad property	72.19	55,503.48		12,717	
Miles of telegraph lines	63.30	20,835	63.13	16,035	
Miles of telephone lines				10,000	
Average value of merchandise		2,420		2,250	
Average amount of capital em-		2,120		2,200	
ployed in manufactures					
Horses	1,088	12,906	1,182	17,280	
Mules	26	318	11	165	
Asses					
Cattle	16,189	240,622	10,960	164,585	
Sheep	9,820	24,000	11,175	22,350	
Swine	11	33	9	27	
Goats					
All other animalsj					
Musical instruments	15	440	15	612	
Clocks and watches	40	317	39	273	
Jewelry, gold and silver plate, diamonds and other precious					
stones					

## CHEYENNE—Concluded.

# ABSTRACTS OF THE ASSESSMENT FOR THE YEARS 1901 AND 1902.

		1901	1902	
	No. of	Valuation	No. of	Valuation
Amount of money, credits, book accounts and other accounts not evidenced by writing		1,085		500
Cash value promissory notes, bonds, debentures and all other written evidence of indebt- ness		1,130		
Cash value of special privileges and franchises not included in other items				
Average cash value bank deposits in state			·	
Average cash value bank deposits out of state				
Carriages and vehicles of every description	78	1,105	99	1,480
Household property (over and above exemption)		200		100
Libraries				
Furniture and fixtures				200
All other property		295		
Bank stock or shares in any bank				1,900
Stock or shares in any corpora- tion doing business in the state.	·····			
Grand total valuation of county		\$ 2,964,418		\$ 1,649,985
Number of military polls	94		108	

## CLEAR CREEK.

	1901		1902		
	No. of	Valuation	No. of	Valuation	
Acres of agricultural land			23,800	\$ 64,675	
Acres of grazing land	23,500	\$ 83,135			
Acres of coal land					
Acres of oil land					
Acres of other mineral land and					
kind thereof					
Improvements on grazing lands		20,505		19,460	
Improvements on public lands		13,000		12,730	
Town and city lots		369,900		493,420	
Improvements on town and city		000.055			
lots Metalliferous mining claims		668,075		539,095	
Improvements on metalliferous		559,976.32		449,487	
mining claims		287,330		293,850	
Gross output from metalliferous					
mining claims, 25 per cent		177,345.68		186,360	
Miles of railroads, as returned by State Board of Equalization	29.52		25.77	231,930	
Other railroad property				2,320	
Miles of telegraph lines		343,200.24		1,840	
Miles of telephone lines				10,483	
Self-winding clocks				80	
Average value of merchandise		155,365		94,110	
Average amount of capital em-					
ployed in manufactures		5,900		4,875	
Horses	745	27,310	738	23,065	
Mules		670 .	19	510	
Asses	65	665	77	770	
Cattle	698	13,940	775	14,745	
Sheep			4,300	10,750	
Swine					
Goats					
All other animals				115	
Musical instruments		11,925		10,245	
Clocks and watches		1,915		1,610	
Jewelry, gold and silver plate,					
diamonds and other precious		1,790			
stones		1,190		725	

## CLEAR CREEK—Concluded.

# ABSTRACTS OF THE ASSESSMENT FOR THE YEARS 1901 AND 1902.

	1901		1902	
	No. of	Valuation	No. of	Valuation
Amount of money, credits, book accounts and other accounts not evidenced by writing				11,385
Cash value promissory notes, bonds, debentures and all other written evidence of indebtedness				
Cash value of special privileges and franchises not included in other items		144,453		
Average cash value bank deposits in state				
Average cash value bank deposits out of state		13,670		
Carriages and vehicles of every description				10,330
Household property (over and above exemption)				17,750
Libraries		24,280		
Furniture and fixtures)				
Bicycles				115
All other property		4,385		1.455
Bank stock or shares in any bank		97,500		
Stock or shares in any corpora- tion doing business in the state		17,075		58,500
Grand total valuation of county		\$ 3,043,310.24		\$ 2,566,785
Number of military polls	550		882	

104769.

#### CONEJOS.

	No. of	Valuation	No. of	Valuation
	1901		1902	
Acres of agricultural land	249,864	\$ 715,570	127,270	\$ 506,513
Acres of grazing land			122,340	183,510
Acres of coal land				
Acres of state lands (equity)		21,875	15,889	15,899
Acres of other mineral land and kind thereof				
Improvements on agricultural and grazing lands		219,520		221,404
Improvements on public lands		7,031		8,832
Town and city lots		96,073		93,717
Improvements on town and city lots		145,709		147,326
Metalliferous mining claims		8,265		8,240
Improvements on metalliferous mining claims		4,200		6,000
Gross output from metalliferous mining claims				
Miles of railroads, as returned by State Board of Equalization	81	1,821,465	74.25	615,882
Other railroad property		19,764.95		12,706
Miles of telegraph lines		10,015	74.25	9,055
Miles of telephone lines			25.7	3,186
Average value of merchandise		92,676		87,910
Average amount of capital em- oloved in manufactures		4,825		
Horses	3,839	62,974	3,631	63,092
Mules	65	1,230	0,001 83	
Asses				1,433
	10,321	153,254		150 000
Cattle	69.319	88,956	9,902	150,336
Sheep	599	1,767	47,322	61,692
Swine			533	1,620
Goats				
All other animals	355		265	676
Musical instruments	156	4,265	162	3,999
Clocks and watches	519	2,669	390	2,087
Jewelry, gold and silver plate, diamonds and other precious stones		815		630

# CONEJOS—Concluded.

# ABSTRACTS OF THE ASSESSMENT FOR THE YEARS 1901 AND 1902.

	1901		1902	
Amount of money, credits, book accounts and other accounts not evidenced by writing. Cash value promissory notes, bonds debentures and all other written evidence of indebtedness	No. of	♥aluation 43,451		Valuation 19,194
Cash value of special privileges and franchises not included in other items				
Average cash value bank de- posits in state Average cash value bank deposits				
out of state Carriages and vehicles of every				
description Household property (over and	1,395	22,957	1,336	21,880
above exemption)				2,900
Furniture and fixtures		3,670		
All other property		35,457		32,203
Bank stock or shares in any bank				700
Stock or shares in any corpora- tion doing business in the state		275		
Grand total valuation of county		\$3,589,704.95		\$2,282,622
Number of military polls	1,709		1,499	

#### COSTILLA.

	1901		1902	
	No. of	Valuation	No. of	Valuation
Acres of agricultural land	172,197	\$ 438,760	176,154	\$ 458,663
Acres of grazing land	766,050	113,696	767,958	115,782
Acres of coal land				
Acres of oil land				
Acres of other mineral land and kind thereof	946	3,756	. 946	3,892
Improvements on lands and the kind of land thereof		71,691		74,812
Improvements on public lands		7,612		2,802
Town and city lots		13,220		20,327
Improvements on town and city lots		49,576		47,235
Metalliferous mining claims	677	10,478	677	12,399
Improvements on metalliferous mining claims		1,850		
Gross output from metalliferous				
mining claims				
Miles of railroads, as returned by State Board of Equalization		1,520,140	75.35	620,796
Other railroad property				234
Miles of telegraph lines		9,310	75.35	8,364
Miles of telephone lines	17	350		1,494
Average value of merchandise		59,735		48,350
Average amount of capital em-		96 900		96 900
ployed in manufactures		26,200		26,200
Horses	2,718	42,590	2,302	38,544
Mules	99	2,055	93	2,137
Asses	50	200	20	40
Cattle	9,628	122,700	15,734	197,524
Sheep	22,281	29,012	17,423	22,899
Swine	283	988	356	1,201
Goats	1,252	1,644	1,051	1,370
All other animals				
Musical instruments	53	1,924	48	1,857
Clocks and watches	125	688	79	341
Jewelry, gold and silver plate, diamonds and other precious stones		510		10

#### COSTILLA—Concluded.

	1	901	1902	
	No. of	Valuation	No. of	Valuation
Amount of money, credits, book accounts and other accounts not evidenced by writing		6,620		10,271
Cash value promissory notes, bonds, debentures and all other written evidence of indebtedness		2,401		
Cash value of special privileges and franchises not included in other items		•		
Average cash value bank deposits in state				
Average cash value bank deposits out of state				
Carriages and vehicles of every description	567	14,483	549	11,950
Household property (over and above exemption)		75		75
Libraries	····· ·			
Furniture and fixtures		150		
All other property		43,233.70		30,735
Bank stock or shares in any bank		6,500		6,000
Stock or shares in any corpora- tion doing business in the state.				
Grand total valuation of county		\$ 2,602,147.70		\$ 1,766,304
Number of military polls	668		639	

#### CUSTER.

	1901		1902		
	No. of	Valuation	No. of	Valuation	
Acres of agricultural land	6,569	\$ 65,690	6,244	\$ 50,225	
Acres of grazing land	73,724	98,324	78,303	113,945	
Acres of hay land	8,985	89,850	8,175	81,750	
Acres of oil land					
Acres of other mineral land and kind thereof	2,293	24,285			
Improvements on lands and the kind of land thereof		155,200		78,365	
Improvements on public lands		7,170		7,540	
Town and city lots		23,400		24,735	
Improvements on town and city				12 110	
lots		53,290		54,485	
Metalliferous mining claims			,	26,295	
Improvements on metalliferous claims				85,330	
Gross output from metalliferous					
mining claims		12,500			
Miles of railroads, as returned by State Board of Equalization.			12.89	93,196	
Other railroad property				23,692	
Miles of telegraph lines				820	
Miles of telephone lines	109	5,065		5,592	
Average value of merchandise		18,532		21,085	
Average amount of capital em- ployed in manufactures		2,315		2,200	
Horses	1,859	36,685	1.887	34,940	
Mules	24	505	23	34,540	
Asses					
Cattle	10.642	160,595	12,246	184,160	
Sheep	38	90	39	104,100 80	
Swine	154	530	. 142		
Goats				395	
All other animals	5	30	11		
Musical instruments	85	2,930	82	25	
Clocks and watches	42	514	34	3,325	
	42	514	64	440	
Jewelry, gold and silver plate, diamonds and other precious stones		265			

#### CUSTER—Concluded.

# ABSTRACTS OF THE ASSESSMENT FOR THE YEARS 1901 AND 1902.

	1901		1	1902	
	No. of	Valuation	No. of	Valuation	
Amount of money, credits, book accounts and other accounts not evidenced by writing				34,519	
Cash value promissory notes, bonds, debentures and all other written evidence of indebtedness		38,925			
Cash value special privileges and franchises not included in other items					
Average cash value bank deposits in state					
Average cash value bank deposits out of state					
Carriages and vehicles of every description	634	13,015	595	12,055	
Household property (over and above exemption)		790		340	
Libraries					
Furniture and fixtures					
All other property		7,575		7,710	
Bank stock or shares in any bank					
Stock or shares in any corpora-					
tion doing business in the state		640			
Grand total valuation of county		\$ 818,710		\$ 947,634	
Number of military polls	220		210		

#### DELTA.

	1901		1902	
	No. of	Valuation	No. of	Valuation
Acres of agricultural land	66,867	\$ 674,791	64,858	\$ 710,898
Acres of grazing land	44,148	55,185	51,609	64,511
Acres of coal land	280	4,000	500	5,200
Acres of oil land				
Acres of other mineral land and kind thereof				
Improvements on lands and the kind of land thereof		240,147		240,998
Improvements on public lands		5,783		5.590
Town and city lots		107.341		126,029
Improvements on town and city				120,020
lots		245,373		248,033
Metalliferous mining claims	<i></i>			
Improvements on metalliferous mining claims				
Gross output from metalliferous				
mining claims				
Miles of railroads, as returned by State Board of Equalization	33.50	753,325		279,317
Other railroad property		5,723		
Miles of telegraph lines				3,865
Miles of telephone lines	103.10	4,790		7,273
Average value of merchandise		136,042		134,165
Average amount of capital em-				
ployed in manufactures		9,800		8,382
Horses	4,816	97,679	4,153	105,020
Mules	135	3,340	137	4,005
Bees			2,862	5,725
Cattle	17,227	293,758	17,800	290,977
Sheep	4,012	12,029	3,764	10,093
Swine	957	2,483	824	2,923
Hives of bees	2,432	4,865		
All other animals	133	398	37	149
Musical instruments	205	12,262	252	13,190
Clocks and watches	201	1,521	258	1,663
Jewelry, gold and silver plate, diamonds and other precious stones		145		290
				200

# DELTA—Concluded.

#### ABSTRACTS OF THE ASSESSMENT FOR THE YEARS 1901 AND 1902.

	1901		1902	
Amount of money, credits, book	No. of '	Valuation	No. of	Valuation
accounts and other accounts not evidenced by writing		39,541		19,623
Cash value promissory notes, bonds, debentures and all other written evidence of indebtedness				
Cash value of special privileges and franchises not included in other items		,		
Average cash value bank deposits in state				
Average cash value bank deposits out of state				
Carriages and vehicles of every description	1,358	38,134	1,769	45,191
Household property (over and above exemption)		3,500		1,050
Libraries				
Furniture and fixtures		11,084		12,145
All other property		30,669		19,749
Bank stock or shares in any bank		38,225		
Stock or shares in any corpora- tion doing business in the state		s		50,143
Grand total valuation of county		\$ 2,831,933		\$ 2,416,197
Number of military polls	513		406	

# DOLORES.

	1901		19	1902	
	No. of	Valuation	No. of	Valuation	
Acres of agricultural land (in- cludes grazing lands)	3,500	70101 9	0.055		
Acres of timber land		\$ 10,135	3,057	\$ 6,116	
Acres of coal land			5,496	13,740	
Acres of oil land		•••••	560	5,600	
Acres of other land and kind					
thereof				760	
Improvements on lands and the					
kind of land thereof		10,300		21,552	
Improvements on public lands		3,635		3,990	
Town and city lots		69,213		74,426	
Improvements on town and city					
lots		73,865			
Metalliferous mining claims		82,365		73,316	
Improvements on metalliferous mining claims		22,952		00.000	
Gross output from metalliferous		22,362		92,628	
mining claims		65,543		49,659	
Miles of railroads, as returned by State Board of Equalization	25.70	328,170	21.44	100,514	
Other railroad property					
Miles of telegraph lines		1,645		1.665	
Miles of telephone lines					
Average value of merchandise		25,191		26,781	
Average amount of capital em-					
ployed in manufactures		8,850		14,650	
Horses	194	4,376	328	7,680	
Mules	28	710	22	520	
Asses (are included in all other animals)					
Cattle	1,779	32,474	2,678	48,626	
Sheep	1,400	3,500	509	1,273	
Swine			9	45	
Goats					
All other animals	67	350	76	380	
Musical instruments	26	1,265	35	1.798	
Clocks and watches	54	684	82	906	

# DOLORES—Concluded.

# ABSTRACTS OF THE ASSESSMENT FOR THE YEARS 1901 AND 1902.

	1901		1902	
	No. of	Valuation	No. of	Valuation
Jewelry, gold and silver plate, diamonds and other precious stones		150		85
Amount of money, credits, book accounts and other accounts not evidenced by writing				7,169
Cash value promissory notes, bonds, debentures and all other written evidence of indebtedness		6,500		
Cash value of special privileges and franchises not included in other items				
Average cash value bank deposits in state		3,378		
Average cash value bank deposits out of state				
Carriages and vehicles of every description	60	1,500	95	2,088
Household property (over and above exemption)				800
Libraries				
Furniture and fixtures		2,255		
All other property		7,860		
Bank stock or shares in any bank	10,000	10,000		5,840
Stock or shares in any corpora-				
tion doing business in the state.		,		5,128
Grand total valuation of county		\$ 776,866		\$ 567,732
Number of military polls	254	······	305	

### DOUGLAS.

	1901		1	1902	
	No. of	Valuation	No. of	Valuation	
Acres of agricultural land. Acres grazing land	350,877	\$ 658,665	324,820	\$ 672,635	
Acres of coal land					
Acres of oil land					
Acres of other mineral land and kind thereof					
Improvements on all kinds of lands		044.455			
		244,455		280,800	
Improvements on public lands		7,670		20,270	
Town and city lots		95,055		90,000	
Improvements on town and city lots		55,450		50 005	
Metalliferous mining claims				58,625	
Improvements on metalliferous mining claims					
Gross output from metalliferous mining claims					
Miles of railroads, as returned by State Board of Equalization		2,460,619.97	120.26	1,636,279	
Other railroad property				30,838	
Miles of telegraph lines		42,790	114.26	39,807	
Miles of telephone lines	760.52	35,325	50.56	15,346	
Average value of merchandise		30,685		28,905	
Average amount of capital em-					
ployed in manufactures	·····	6,450		6,200	
Horses	2,499	65,705	2,479	78,680	
Mules	63	2,110	55	1,850	
Asses					
Cattle	14,733	271,195	16,382	315,545	
Sheep			2	5	
Swine	506	2,590	630	3,580	
Goats					
All other animals	1	5	41	1,165	
Musical instruments	101	4,625	99		
Clocks and watches	166	1,670		3,910	
Jewelry, gold and silver plate,	100	1,010	011	1,200	
diamonds and other precious					
stones		255		180	

## DOUGLAS-Concluded.

	1	901	1902	
	No. of	Valuation	No. of	Valuation
Amount of money, credits, book accounts and other accounts not evidenced by writing. Cash value promissory notes, bonds, debentures and all other written evidence of indebtedness		37,220		18,740
Cash value of special privileges and franchises not included in other items				
Average cash value bank deposits in state				
Average cash value bank deposits out of state				
Carriages and vehicles of every description	971	16,810	867	18,990
Household property (over and above exemption)		425		200
Libraries				
Furniture and fixtures				
All other property		77,480		23,975
Bank stock or shares in any bank				10,000
Stock or shares in any corpora- tion doing business in the state		735		
Grand total valuation of county		\$ 4,117,989.97		\$ 3,357,725
Number of military polls	309		333	

### EAGLE.

# ABSTRACTS OF THE ASSESSMENT FOR THE YEARS 1901 AND 1902.

	1901		1902		
	No. of	Valuation	No. of	Valuation	
Acres of agricultural land	13,156	\$ 131,294	13,899	\$ 147,345	
Acres of grazing land	38,792	48,568	38,202	74,910	
Acres of coal land					
Acres of oil land					
Acres of other mineral land and					
kind thereof					
Improvements on lands and the kind of land thereof		46,194		49,115	
Improvements on public lands		3,915		4,140	
Town and city lots		22,685		26,035	
Improvements on town and city					
lots		55,975		64,125	
Metalliferous mining claims		85,909		85,711	
Improvements on metalliferous mining claims		23,030		23,255	
Gross output from metalliferous				20,200	
mining claims		49,200		27,613	
Miles of railroads, as returned by State Board of Equalization	102.59	2,064,980	87.54	1,102,285	
Other railroad property		30,799.20		20,704	
Miles of telegraph lines		12,375		11,050	
Miles of telephone lines	13.62	635		6,439	
Average value of merchandise		38,475		39,310	
Average amount of capital em- ployed in manufactures					
Horses	1.897	43,286	2,100	40 100	
Mules	18	325	2,100	49,100	
Asses	3	30		870	
Cattle	13,918	210,067	15,816	940 904	
Sheep	44,540	89.085	31,170	249,304 63,740	
Swine	103	545	157	05,740 792	
Goats		010			
All other animals					
Musical instruments	76			125	
Clocks and watches	83	4,650	75	6,120	
Jewelry, gold and silver plate,	00	784	101	943	
diamonds and other precious					
stones		105		50	

### EAGLE—Concluded.

# ABSTRACTS OF THE ASSESSMENT FOR THE YEARS 1901 AND 1902.

		1901	1902		
	No. of	Valuation	No. of	Valuation	
Amount of money, credits, book accounts and other accounts not evidenced by writing		11,602		7,660	
Cash value promissory notes, bonds, debentures and all other written evidence of indebtedness					
Cash value of special privileges and franchises not included in other items					
Average cash value bank deposits in state	·····	die 1.046			
Average cash value bank deposits out of state					
Carriages and vehicles of every description	407	8,518	520	11,288	
Household property (over and above exemption)		800		950	
Libraries					
Furniture and fixtures					
All other property		35,465		30,873	
Bank stock or shares in any bank					
Stock or shares in any corporation doing business in the state		1,620		. 37	
Grand total valuation of county		\$ 3,020,916.20		\$ 2,103,889	
Number of military polls	498		461		

### ELBERT.

	1901		1902		
	Nó. of	Valuation	No. of	Valuation	
Acres of agricultural land			23,346	\$ 71,238	
Acres of grazing land	652,687	\$ 525,869	662,053	545,687	
Acres of coal land					
Acres of oil land					
Acres of other mineral land and kind thereof.					
Improvements on grazing lands		77,270		• 79,115	
Improvements on public lands		12,915		8,130	
Town and city lots		6,615		7,180	
Improvements on town and city					
lots		24,385		24,140	
Metalliferous mining claims					
Improvements on metalliferous mining claims					
Gross output from metalliferous					
mining claims					
Miles of railroads, as returned by State Board of Equalization	85.65	2,048,030	111.61	1,369,060	
Other railroad property		87,733.34		19,233	
Miles of telegraph lines	85.65	17,215		14,230	
Miles of telephone lines					
Average value of merchandise		18,720		20,290	
Average amount of capital em-					
ployed in manufactures					
Horses	3,050	49,575	2,897	57,885	
Mules	108	2,050	82	2,050	
Asses					
Cattle	18,182	274,430	19,436	293,135	
Sheep	28,728	57,460	23,183	46,410	
Swine	219	720	162	740	
Goats					
All other animals					
Musical instruments	14	1,190		1,220	
Clocks and watches		620		785	
Jewelry, gold and silver plate, diamonds and other precious					
stones					

# ELBERT—Concluded.

# ABSTRACTS OF THE ASSESSMENT FOR THE YEARS 1901 AND 1902.

	1901		1902	
	No. of	Valuation	No. of	Valuation
Amount of money, credits, book accounts and other accounts not evidenced by writing		13,800		13,500
Cash value promissory notes, bonds, debentures and all other written evidence of indebted- ness.				
Cash value of special privileges and franchises not included in other items				
Average cash value bank deposits in state	•			
Average cash value bank deposits out of state				
Carriages and vehicles of every description		11,280		11,295
Household property (over and above exemption)				
Libraries				
Furniture and fixtures				
All other property		4,665		1,420
Bank stock or shares in any bank				
Stock or shares in any corpora- tion doing business in the state.				
Grand total valuation of county		\$3,234,542.34		\$2,586,743
Number of military polls	265		242	

### EL PASO.

	1901		1902	
	No. of	Valuation	No. of	Valuation
Acres of agricultural and sub- urban land	130,680	\$ 1,772,330	84,733	\$ 686,320
Acres of grazing land	404,032	652,090	479,616	758,720
Acres of coal land	800	38,880	609	34,320
Acres of oil land				
Acres of other mineral land and kind thereof				
Improvements on lands and the kind of land thereof		1,912,250		1,370,620
Improvements on public lands		23,005		25,610
Town and city lots		10,098,550		6,223,530
Improvements on town and city		20,000,000		0,220,000
lots		9,167,160		6,383,390
Metalliferous mining claims		8,220	702	4,220
Improvements on metalliferous				
mining claims				
Gross output from metalliferous mining claims				
Miles of railroads, as returned by				
State Board of Equalization	•••••	5,706,747	278.78	4,017,800
Other railroad property		186,686		
Miles of telegraph lines		69,550		66,270
Miles of telephone lines		135,775		122,530
Average value of merchandise		1,573,759		988,740
Average amount of capital em- ployed in manufactures	}			218,520
Horses	6,958	188,910	6,793	185,620
Mules	301	13,050	270	8,160
Asses				
Cattle	22,337	415,215	27,014	443,460
Sheep	22,875	53,540	32,604	65,220
Swine	1,023	2,465	1,068	4,470
Bicycles			1,173	10,560
All other animals	177	1,080	303	1,690
Musical instruments	1,198	123,260	1,579	91,940
Clocks and watches	1,754	32,480	1,851	25,100
Jewelry, gold and silver plate,				
diamonds and other precious stones		60,130		52,330

## EL PASO-Concluded.

## ABSTRACTS OF THE ASSESSMENT FOR THE YEARS 1901 AND 1902.

	1901		1902	
	No. of	Valuation	No. of	Valuation
Amount of money, credits, book accounts and other accounts not evidenced by writing		158,960		103,090
Cash value promissory notes, bonds, debentures and all other written evidence of indebtedness		738,495		238,490
Cash value of special privileges and franchises not included in other items		364,500		241,900
Average cash value bank deposits in state		678,620		393,490
Average cash value bank deposits out of state		20,260		
Carriages and vehicles of every description	2,925	97,440	3,049	81,660
Household property (over and above exemption)		338,465		241,170
Libraries		11,380		
Furniture and fixtures		202,640		178,100
All other property		251,525		365,560
Bank stock or shares in any bank		581,940		678,060
Stock or shares in any corpora- tion doing business in the state.				64,940
Grand total valuation of county		\$35,679,348		\$24,375,600
Number of military polls	3,317		4,510	

### FREMONT.

	1901		1902	
	No. of	Valuation	No. of	Valuation
Acres of agricultural land	40,007	\$ 449,471	34,903	\$ 456,720
Acres of grazing land	113,778	227,684	119,635	209,360
Acres of coal land	15,890	386,850	15,390	384,700
Acres of oil land	5,626	97,270	5,626	106,895
Acres of other mineral land and kind thereof	2,227	6,500	2,450	6,125
Improvements on lands and the kind of land thereof	11,169	838,500		774,755
Improvements on public lands		8,120		11,715
Town and city lots		950,180		995,090
Improvements on town and city				
lots		744,620		754,990
Metalliferous mining claims	1,391	19,620	1,520	22,800
Improvements on metalliferous mining claims	······ ·	800		1,900
Gross output from metalliferous mining claims				
Miles of railroads, as returned by State Board of Equalization	192.44	5,185,425	141.68	2,340,987
Other railroad property, car lines and Wells Fargo Express Co		52,655.22		20,954
Miles of telegraph lines		20,840		21,226
Miles of telephone lines	467.43	21,710		16,476
Average value of merchandise		164,965		162,700
Average amount of capital em- ployed in manufactures		38,650		235,160
Horses	3,230	70,205	4,432	67,225
Mules	59	1,510	132	4,780
Asses				
Cattle	13,429	214,160	14,094	226,520
Sheep				
Swine	356	1,205	260	820
Goats				
All other animals	38	205	28	35
Musical instruments	396	18,890	435	22,105
Clocks and watches	319	3,845	243	2,790

# FREMONT—Concluded.

### ABSTRACTS OF THE ASSESSMENT FOR THE YEARS 1901 AND 1902.

		1901		1902
	No. of	Valuation	No. of	Valuation
Jewelry, gold and silver plate, diamonds and other precious stones		1,890		1,345
Amount of money, credits, book accounts and other accounts not evidenced by writing	-			
Cash value promissory notes, bonds, debentures and all other written evidence of indebtedness		65,335		53,555
Cash value of special privileges and franchises not included in other items	>	,		
Average cash value bank deposits in state				
Average cash value bank deposits out of state	/			
Carriages and vehicles of every description	1,435	32,480	1,210	29,000
Bicycles Household property (over and		1,850	121	975
above exemption)	- 199	9,370		8,485
Libraries		2,500		2,500
Furniture and fixtures		15,130		15,200
All other property		65,700		24,035
Bank stock or shares in any bank		50,000		57,000
Stock or shares in any corpora- tion doing business in the state.				
Grand total valuation of county		\$ 9,768,235.22		\$ 7,038,923
Number of military polls	1,833		1,616	

# GARFIELD.

	1901		1902		
and the second s	No. of	Valuation	No. of	Valuation	
Acres of agricultural land	24,725	\$ 500,770	24,466	\$ 269,955	
Acres of grazing land	98,183	146,000	101,375	143,950	
Acres of coal land	3,616	472,700	2,798	252,600	
Acres of oil land					
Acres of other mineral land and kind thereof			184	495	
Improvements on lands and the kind of land thereof		239,695		267,180	
Improvements on public lands		40,140		4,665	
Town and city lots		528,465		227,270	
Improvements on town and city					
lots		445,010		281,720	
Metalliferous mining claims					
Improvements on metalliferous mining claims					
Gross output from metalliferous		•••••			
mining claims					
Miles of railroads, as returned by State Board of Equalization		4,615,730	132.64	1,658,075	
Other railroad property. Pullman and foreign cars. Wells, Fargo					
& Co. Express		63,536.44		28,129	
Miles of telegraph lines		17,450		18,933	
Miles of telephone lines		9,225		• 15,278	
Average value of merchandise		165,360		149,415	
Average amount of capital em- ployed in manufactures					
Horses	2.858	92.670	3,445	90,305	
Mules ,	72	2,745	54	1,735	
Asses		-, 1 10		1,100	
Cattle	26.833	536,590	24,696	335,340	
Sheep	30	100	30	100	
Swine	478	1,600	279	1.085	
Goats				1,085	
All other animals					
Musical instruments	93	6,875		4.650	
Clocks and watches	95	1.085	68	4,650	
the first for the second bernet the second berne	00	1,050	68	500	

### GARFIELD—Concluded.

# ABSTRACTS OF THE ASSESSMENT FOR THE YEARS 1901 AND 1902.

	1	1901	1902		
	No. of	Valuation	No. of	Valuation	
Jewelry, gold and silver plate, diamonds and other precious stones		155	10000000000000000000000000000000000000	400	
Amount of money, credits, book accounts and other accounts not evidenced by writing		25,870		14,945	
Cash value promissory notes, bonds, debentures and all other written evidence of indebtedness					
Cash value of special privileges and franchises not included in other items		Ner. (0)			
Average cash value bank deposits in state					
Average cash value bank deposits out of state					
Carriages and vehicles of every description	850	25,715	942	25,685	
Household property (over and above exemption)				18,105	
Libraries					
Furniture and fixtures		28,915			
All other property		84,645		7,095	
Bank stock or shares in any bank		55,230		46,645	
Stock or shares in any corporation doing business in the state	· 4			in marine	
Grand total valuation of county		\$ 8,106,276.44		\$ 3,864,255	
Number of military polls	266		272		

### GILPIN.

	19	001	1	902
	No. of	Valuation	No. of	Valuation
Acres of agricultural land				
Acres of grazing land	19,892.58	\$ 37,365	20,012.58	\$ 39,935
Acres of coal land				
Acres of oil land				
Acres of other mineral land and kind thereof				
Improvements on lands and the kind of land thereof		11,880		11,055
Improvements on public lands		152,260		123,755
Town and city lots		8,639		13,934
Improvements on town and city				
lots		1,141,552		876,635
Metalliferous mining claims		1,089,886		951,905
Improvements on metalliferous				
mining claims				
Gross output from metalliferous mining claims				
Miles of railroads, as returned by				
State Board of Equalization	14.77	157,010	. 11.81	. 106,290
Other railroad property				
Miles of telegraph lines		1,035	· · · · · · · · · · · · · · · · · · ·	1,055
Miles of telephone lines	271.41	12,605		7,845
Average value of merchandise		241,026	· · · · · · · · · · · · · · · · · · ·	196,875
Average amount of capital em-		and the second s		
ployed in manufactures		7,150		3,550
Horses	692	25,200	627	22,865
Mules	18	590	20	695
All other property as returned by State Board of Equalization		215		
Wells, Fargo & Co				1,063
Cattle	464	8,720	459	8,550
Wells, Fargo & Co., express	14.77	3,670		0,000
Pullman Palace Car Company	14.77	3,037		
All other property as returned by		1 )		
State Board of Assessors		295		
All other animals				
Musical instruments	116	8,900	114	8,445

.

## GILPIN—Concluded.

# ABSTRACTS OF THE ASSESSMENT FOR THE YEARS 1901 AND 1902.

	1901		1902	
	No. of	Valuation	No. of	Valuation
Clocks and watches	4	185		170
Jewelry, gold and silver plate diamonds and other precious stones		735		1,550
Amount of money, credits, book accounts and other accounts not evidenced by writing		3,250		250
Cash value promissory notes, bonds, debentures and all other written evidence of indebtedness				
Cash value of special privileges and franchises not included in other items				
Average cash value bank deposits in state				
Average cash value bank deposits out of state				
Carriages and vehicles of every description	389	13,578	370	12,870
Household property (over and above exemption)		1,800		1,500
Libraries		2,360		2,425
Furniture and fixtures				
All other property		9,300		6,025
Bank stock or shares in any bank.		110,000		88,000
Stock or shares in any corpora- tion doing business in the state				
Grand total valuation of county		\$ 3,052,243		\$ 2,487,242
Number of military polls	215		- 217	

### GRAND.

	1901			1902	
	No. of	Valuation	No. of	Valuation	
Acres of agricultural land	10,738	\$ 89,622	11,161	\$ 55,805	
Acres of grazing land	46,457	46,457	48,913	52,913	
Acres of coal land					
Acres of oil land					
Acres of other mineral land and kind thereof					
Improvements on lands and the kind of land thereof		32,830		29,619	
Improvements on public lands		5,020		4,265	
Town and city lots		6,852		₱ 6,197	
Improvements on town and city					
lots		14,810		15,485	
Metalliferous mining claims					
Improvements on metalliferous					
mining claims Gross output from metalliferous					
mining claims					
Miles of railroads, as returned by					
State Board of Equalization					
Other railroad property					
Miles of telegraph lines					
Miles of telephone lines					
Average value of merchandise		7,950		8,070	
Average amount of capital em-					
ployed in manufactures		1,860		1,850	
Horses	1,790	33,528	1,785	35,864	
Mules	15	-290	10	205	
Asses					
Cattle	14,756	234,679	15,383	224,160	
Sheep	221	513	252	625	
Swine	48	144	50	150	
Goats					
All other animals					
Musical instruments	51	778	37	777	
Clocks and watches	96	366	27	129	
Jewelry, gold and silver plate, diamonds and other precious					
stones					

# GRAND—Concluded.

# ABSTRACTS OF THE ASSESSMENT FOR THE YEARS 1901 AND 1902.

	001 1	1901		1902 ,	
	No. of	Valuation	No. of	Valuation	
Amount of money. credits, book accounts, and other accounts not evidenced by writing		10,775		5,130	
Cash value promissory notes, bonds, debentures and all other written evidence of indebted- ness					
Cash value of special privileges and franchises not included in other items					
Average cash value bank deposits in state					
Average cash value bank deposits out of state					
Carriages and vehicles of every description	217	4,002	247	5,000	
Household property (over and above exemption)					
Нау				2,019	
Furniture and fixtures					
All other property		2,280		7,497	
Bank stock or shares in any bank					
Stock or shares in any corpora- tion doing business in the state					
Grand total valuation of county		\$ 492,756		\$ 455,760	
Number military polls	118		84		

# GUNNISON.

	1901		1902		
	No. of	Valuation	No. of	Valuation	
Acres of agricultural land	30,402	\$ 307,450	27,660	\$ 218,205	
Acres of grazing land	43,790	55,585	48,234	65,595	
Acres of coal land	11,549	621,670	14.050	532,020	
Acres of oil land					
Acres of other mineral land and kind thereof					
Improvements on lands and the kind of land thereof		159,660		108,925	
Improvements on public lands		4,715		11,235	
Town and city lots		185,796		116,270	
Improvements on town and city		365,195		228,575	
Metalliferous mining claims		State Party		260,665	
Improvements on metalliferous mining claims		413,185		73,930	
Gross output from metalliferous mining claims					
Miles of railroads, as returned by State Board of Equalization	212.26	3,998,170	172.09	1,426,657	
Other railroad property				18,122	
Miles of telegraph lines	156	16,645	188	21,300	
Miles of telephone lines					
Average value of merchandise		176,670		80,520	
Average amount of capital em-					
ployed in manufacture		38,800		25,035	
Horses	2,468	58,065	2,431	41,120	
Mules	91	5,938	97	2,910	
Asses	299	. 897	271	470	
Cattle	18,706	339,594	20,362	291,150	
Sheep	14,474	43,561	11,206	20,085	
Swine	89	440	65	215	
Foreign cars		7,640			
Pullman palace cars		43,644		40	
Musical instruments	158	12,140	207	8,070	
Clocks and watches	299	4,180	362	4,095	
Jewelry, gold and silver plate, diamonds and other precious					
stones		600		245	

## GUNNISON—Concluded.

# ABSTRACTS OF THE ASSESSMENT FOR THE YEARS 1901 AND 1902.

	1	901	1	1902	
	No. of	Valuation	No. of	Valuation	
Amount of money, credits, book accounts and other accounts not evidenced by writing		282,196		25,350	
Cash value promissory notes, bonds, debentures and all other written evidence of indebtedness	)				
Cash value of special privileges and franchises not included in other items					
Average cash value bank deposits in state					
Bicycles	200°	1,775	180	1,175	
Carriages and vehicles of every description	670	17,295	733	16,060	
Household property (over and above exemption)		2,675		1,075	
Libraries					
Furniture and fixtures		2,360		3,000	
All other property		19,935		15,860	
Bank stock or shares in any bank	·	65,130		31,800	
Wells, Fargo & Co. Express		16,255			
Grand total valuation of county		\$7,267,861		\$3,649,774	
Number of military polls	1,103		828		

# HINSDALE.

# ABSTRACTS OF THE ASSESSMENT FOR THE YEARS 1901 AND 1902.

	19	901	1	902
	No. of	Valuation	No. of	Valuation
Acres of agricultural land			2,482.67	\$ 3,240
Acres of grazing land	1,753	\$ 2,878		
Acres of coal land				
Acres of oil land				2 2000
Acres of other mineral land and kind thereof, mill sites, etc	738	24,129		6,955
Improvements on lands and the				0,000
kind of land thereof		99,150		19,935
Improvements on public lands		26,471		53,459
Town and city lots		50,634		106,370
Improvements on town and city				
lots One-fourth metalliferous mining		99,794		118,520
claims		107,353		107,100
Improvements on metalliferous	2	101,000		101,100
mining claims	)			70,364
Gross output from metalliferous				
mining claims		83,510		
Miles of railroads, as returned by State Board of Equalization	10.60	238,365	0.15	
Other railroad property		3,219	9.45	65,092
Miles of telegraph lines		3,213 845		
Miles of telephone lines		400		855
Average value of merchandise		25,200		400 27,233
Average amount of capital em-		, 200		21,233
ployed in manufactures		950		1,550
Horses	379	8,072	410	9,014
Mules	65	752	11	525
Asses			85	425
Cattle	2,800	42,370	1,389	21,369
Sheep			4,800	7,200
Swine			10	65
Goats				
All other animals	25	110		
Musical instruments				
	31	2,139	45	3,655
Clocks and watches	40	547		
Jewelry, gold and silver plate, diamonds and other precious				
stones		845		741

9

.

### HINSDALE—Concluded.

#### ABSTRACTS OF THE ASSESSMENT FOR THE YEARS 1901 AND 1902. 1902 1901 No. of Valuation No. of Valuation Amount of money, credits, book accounts and other accounts not evidenced by writing ..... 15,685 Cash value promissory notes, bonds, debentures and all other 76,110 written evidence of indebtedness Cash value of special privileges and franchises not included in other items..... Average cash value bank deposits in state..... Average cash value bank deposits out of state..... Carriages and vehicles of every 197 4.570 168 3,862 description ..... Household property (over and above exemption)..... 6,315 8,220 Libraries ..... Furniture and fixtures..... 7,215 8,955 All other property..... Bank stock or shares in any bank Stock or shares in any corpora-40 tion doing business in the state Grand total valuation of county \$ 913,015 \$ 660,057 190 150 Number of military polls.....

### HUERFANO.

	1901		1	1902	
	No. of	Valuation	No. of	Valuation	
Acres of agricultural land	16,008	\$ 180.128	17,312	\$ 170,927	
Acres of grazing land	201,286	250,226	213,468	248,252	
Acres of coal land	5,966	172,333	9,544	222,430	
Mine equipments and machinery		274,558			
Improvements on lands and the kind of land thereof		140,705		483,019	
Improvements on public lands		10,080		14,909	
Town and city lots		82,500		83,529	
Improvements on town and city lots		177,346		174,843	
Coal mining claims				22,662	
Improvements on coal mining			•	1914 all	
claims				17,450	
Gross output from metalliferous mining claims					
Miles of railroads, as returned by					
State Board of Equalization	152.49	2,900,380	125.44	1,223,559	
Other railroad property	,	387,399		11,917	
Miles of telegraph lines		21,710		22,384	
Miles of telephone lines	116.81	5,425		5,340	
Average value of merchandise		168,406		170,968	
Average amount of capital em-			1		
ployed in manufactures					
Horses	3,199	68,383	2,324	75,855	
Mules	219	12,869	238	10,445	
Asses and jacks	5	209	12	625	
Cattle	12,495	207,189	14,879	224,855	
Sheep	46,800	71,176	47,646	71,342	
Swine	392	1,366	. 347	1,067	
Goats	1,002	1,866	1,364	2,016	
Bulls			337	10,465	
Musical instruments	128	7,189	139	7,650	
Clocks and watches	258	2,166	349	2,545	
Jewelry, gold and silver plate, diamonds and other precious stones		70		120	

### HUERFANO—Concluded.

### ABSTRACTS OF THE ASSESSMENT FOR THE YEARS 1901 AND 1902.

	1	901	1902	
	No. of	Valuation	No. of	Valuation
Amount of money, credits, book accounts and other accounts not evidenced by writing				45,574
Cash value promissory notes, bonds, debentures and all other written evidence of indebtedness			· • • • • • • • • • • • • • • • • • • •	
Cash value of special privileges and franchises not included in other items		45,644		
Average cash value bank deposits in state				
Average cash value bank deposits out of state				
Carriages and vehicles of every description	1,120	22,900	1,113	25,848
Household property (over and above exemption)		1,975		1,680
Libraries				
Furniture and fixtures		10,029		10,229
All other property		39,101		61,725
Bank stock or shares in any bank		10		
Stock or shares in any corporation doing business in the state				225
Grand total valuation of county		\$5,263,338		\$3,424,455
Number of military polls	840		925	

### JEFFERSON.

	1901		1902	
	No. of	Valuation	No. of	Valuation
Acres of agricultural land	67,533	\$ 1,713,090	67,557	\$ 1,499,530
Acres of grazing land	202,996	525,810	210,451	460,090
Acres of coal land and clay	3,141	40,980	2,459	30,185
Acres of oil land				
Acres of other mineral land and kind thereof				
Improvements on lands and the kind of land thereof		521,500		552,390
Improvements on public land		5,835		5,070
Town and city lots		487,900		374,195
Improvements on town and city				
lots		280,205		241,205
Metalliferous mining claims				
Improvements on metalliferous				
mining claims				
Gross output from metalliferous mining claims				
Miles of railroads, as returned by State Board of Equalization	90.39	956,255	78.49	655,657
Other railroad property		40,405.82		10,055
Miles of telegraph lines	69.05	9,305	69.05	8,490
Miles of telephone lines	418.95	19,460	418.95	14,733
Average value of merchandise		76,185		69,410
Average amount of capital em-				
ployed in manufactures		44,815		37,800
Horses	5,301	125,495	5,299	108,315
Mules	119	2,590	132	2,395
Asses				
Cattle	13,682	261,480	13,527	217,205
Sheep	3,754	9,410	3,827	8,525
Swine	689	2,255	719	2,050
Bicycles	132	1,345		
All other animals	69	1,225	22	300
Musical instruments	366	14,750	435	13,880
Clocks and watches	333	3,550	303	2,950
Jewelry, gold and silver plate, diamonds and other precious			4	
stones		1,460		1,095

### JEFFERSON—Concluded.

## ABSTRACTS OF THE ASSESSMENT FOR THE YEARS 1901 AND 1902.

	1	901	1902	
	No. of	Valuation	No. of	Valuation
Amount of money, credits, book accounts and other accounts not evidenced by writing		10,165		9,365
Cash value promissory notes, bonds, debentures and all other written evidence of indebtedness		33,055		18,920
Cash value of special privileges and franchises not included in other items				
Average cash value bank deposits in state		46,355		29,255
Average cash value bank deposits out of state				
Carriages and vehicles of every description	2,118	44,700	2,111	43,255
Household property (over and above exemption)		7,200		9,055
Libraries		2,455		2,055
Furniture and fixtures		4,835		3,540
All other property		126,670		48,665
Bank stock or shares in any bank		15,720		13,125
Stock or shares in any corpora- tion doing business in the state.				
Grand total valuation of county	,	\$ 5,436,460.82		\$ 4,492,760
Number of military polls	1,190		1,280	

# KIOWA.

	1901		1	1902		
	No. of	Valuation	No. of	Valuation		
Acres of agricultural land	2,320	\$ 5,720	2,352	\$ 3,304		
Acres of grazing land	310,954	247,142	324,412	252,206		
Acres of coal land						
Acres of grain land				16,749		
Acres of other mineral land and kind thereof						
Improvements on deeded agricul- tural lands		24,690		6,400		
Improvements on public lands		5,220		2,270		
Town and city lots		8,048		7,839		
Improvements on town and city lots		3,374		2,120		
Metalliferous mining claims						
Improvements on metalliferous						
mining claims						
Gross output from metalliferous mining claims						
Miles of railroads, as returned by State Board of Equalization	92.85	2,074,685	87.5	1,085,342		
Other railroad property		71,550.50		19,599		
Miles of telegraph lines	87.50	13,620		13,854		
Average value of merchandise		3,694		7,150		
Average amount of capital em- ployed in manufactures						
Horses	1,589	19,937	1,305	21,205		
Mules	21	445	27	540		
Asses						
Cattle	18,644	268,718	18,571	272,267		
Sheep	4,550	8,662	5,080	8,026		
Swine			6	30		
Goats						
All other animals						
Musical instruments	38	760	47	603		
Clocks and watches	74	703	82	424		
Jewelry, gold and silver plate, diamonds and other precious						
stones						

# KIOWA—Concluded.

### ABSTRACTS OF THE ASSESSMENT FOR THE YEARS 1901 AND 1902.

	1901		1902	
	No. of	Valuation	No. of	Valuation
Amount of money, credits, book accounts and other accounts not evidenced by writing		5,000		285
Cash value promissory notes, bonds, debentures and all other written evidence of indebtedness		8,405		8,450
Cash value of special privileges and franchises not included in other items				
Average cash value bank deposits in state		975		950
Average cash value bank deposits out of state				
Carriages and vehicles of every description	130	1,500	131	1,201
Household property (over and above exemption)				
Libraries				
Furniture and fixtures		130		
All other property		390		135
Bank stock or shares in any bank				
Stock or shares in any corpora- tion doing business in the state.				
Grand total valuation of county		\$ 2,773,368.50		\$ 1,730,949
Number of military polls	173		150	

### KIT CARSON.

	1	1901	1	902
	No. of	Valuation	No. of	Valuation
Acres of agricultural land	878	\$ 1,756	217,539	\$ 163,133
Acres of grazing land	444,698	222,349	246,789	185,091
Acres of coal land				
Acres of oil land				
Acres of other mineral land and				
kind thereof				
Improvements on deeded lands		13,784		24,720
Improvements on public lands		5,045		12,740
Town and city lots		9,486		14,564
Improvements on town and city lots				
Metalliferous mining claims		16,302		21,572
Improvements on metalliferous				
mining claims				-
Gross output from metalliferous				
mining claims				
Miles of railroads, as returned by				
State board of Equalization			59.96	907,967
Other railroad property		884,095		15,477
Miles of telegraph lines			59.96	9,515
Miles of telephone lines				
Average value of merchandise		15,050		25,690
Average amount of capital em- ployed in manufactures		0.000		
		2,900		· ····
Horses	2,790	43,208	3,702 ,	57,299
Mules	21	365	31	535
Asses		•••••	11	22
Cattle	17,874	265,336	27,701	415,954
Sheep	10,938	25,102	11,754	24,865
Swine	237	823	276	811
Goats			7	13
All other animals		115		
Musical instruments	95	1,070	95	2,186
Clocks and watches	212	606	215	840
Jewelry, gold and silver plate,				
diamonds and other precious stones				10
				10

# KIT CARSON—Concluded.

# ABSTRACTS OF THE ASSESSMENT FOR THE YEARS 1901 AND 1902.

	1901		1902	
	No. of	Valuation	No. of	Valuation
Amount of money, credits, book accounts and other accounts not evidenced by writing		4,050		2,850
Cash value promissory notes, bonds, debentures and all other written evidence of indebted- ness				
Cash value of special privileges and franchises not included in other items				
Average cash value bank deposits in state				5,000
Average cash value bank deposits out of state				
Carriages and vehicles of every description	* 410	4,050	483	6,027
Household property (over and above exemption)				
Libraries				
Furniture and fixtures		100		
All other property		6,531		10,668
Bank stock or shares in any bank				
Stock or shares in any corpora- tion doing business in the state				
Grand total valuation of county	·····	\$ 1,522,123		\$ 1,907,549
Number of military polls	179		318	

### LAKE.

	1901		1902	
	No. of	Valuation	No. of	Valuation
Acres of agricultural land				
Acres of grazing land	23,974.560	\$ 217,682	24,839.321	\$ 98,115
Acres coal land				
Acres of oil land				
Acres of · other mineral land and kind thereof				
Improvements on lands and the kind of land thereof, grazing and outside city limits		425,699		164,665
Improvements on public lands				
Town and city lots		1,026,971		573.670
Improvements on town and city		-,020,012		010,010
lots		2,037,845		1,060,100
Acres of metalliferous mining claims	32,933.5	1,830,873	32,837.858	615,705
Improvements on metalliferous mining claims		1,272,738		715,330
One-fourth gross output from metalliferous mining claims		1,333,818		1,190,400
Miles of railroads, as returned by State Board of Equalization	157.06	2,859,979.10	93.97	918,174
Wells Fargo express (mileage)	66.66			
Other railroad property		33,630		32,233
Self-winding clocks				200
Miles of telegraph lines, Postal				
cable	60	16,135		13,440
Miles of telephone lines	644.98	29,955		18,539
Average value of merchandise	·	891,820		383,175
Average amount of capital em- ployed in manufactures		132,425		67,080
Horses	1,500	76,572	1,451	37,520
Mules, asses	74	2,238	46	615
Cattle	1,058	39,930	1.113	19,070
Sheep, swine	319	841	338	565
Goats				
All other animals				
Musical instruments	678	105,589	710	49,000
Clocks and watches	1,419	23,225	958	11,115
	1,110	20,220	200	11,110

## LAKE—Concluded.

# ABSTRACTS OF THE ASSESSMENT FOR THE YEARS 1901 AND 1902.

	1901		1	1902
	No. of	Valuation	No. of	Valuation
Jewelry, gold and silver plate, diamonds and other precious stones		25,684		8,205
Amount of money, credits, book accounts and other accounts not evidenced by writing		265,324		36,690
Cash value promissory notes, bonds, debentures and all other written evidence of indebtedness		433,308		25,235
Cash value of special privileges and franchises not included in other items		128,122		41,900
Average cash value bank deposits in state		499,612		155,815
Average cash value bank deposits out of state		4,163		3,410
Carriages and vehicles of every description, and bicycles	1,659	65,986	1,490	33,215
Household property (over and above exemption)				
Foreign car line		5,405		
Furniture and fixtures, and house- hold property		121,566		62,055
All other property		125,998		71,030
Bank stock or shares in any bank		236,248		160,865
Stock or shares in any corpora- tion doing business in the state				
Grand total valuation of county		\$ 14,269,381.10		\$ 6,567,131
Number of military polls	1,902		2,792	

### LA PLATA.

	1901		19	902
	No. of	Valuation	No. of	Valuation
Acres of agricultural land	13,731	\$ 241,764	14,851	\$ 278,182
Acres of grazing land	76,633	101,173	82,457.88	103,710
Acres of coal land	4,213	82,655	3,856.4	76,073
Acres of placer land			463	1,525
Acres of other mineral land and kind thereof			3,852.75	8,443
Improvements on lands and the kind of land thereof		274,944		224,955
Improvements on public land		14,069		13,665
Town and city lots		515,741		534,922
Improvements on town and city				
lots		493,307		532,629
Metalliferous mining claims		35,100		39,553
Improvements on metalliferous mining claims		8,600		9,300
Gross output from metalliferous mining claims		30,710		2,318
Miles of railroads, as returned by State Board of Equalization	119.43	2,331,620	101.93	735,410
Other railroad property, Pullman and tramp cars		20,166.18		4,826
Miles of telegraph lines		11,760	101.93	11,190
Miles of telephone lines		18,750		11,298
Average value of merchandise		292,569		264,305
Average amount of capital em-				
ployed in manufactures		75,800		61,450
Horses	1,888	56,461	2,001	61,000
Mules	98	3,310	114	3,615
Asses			8	27
Cattle	8,638	156,994	9,688	138,432
Sheep	7,752	19,405	10,494	20,988
Swine	286	1,111	311	928
Goats			1,705	1,705
All other animals	576	728		
Musical instruments	188	13,277	215	13,790
Clocks and watches	415	4,979	441	4,990

## LA PLATA—Concluded.

## ABSTRACTS OF THE ASSESSMENT FOR THE YEARS 1901 AND 1902.

	1	901	1902	
	No. of	Valuation	No. of	Valuation
Jewelry, gold and silver plate, diamonds and other precious stones'		2,458		1,829
Amount of money, credits, book accounts and other accounts not evidenced by writing		107,798		
Cash value promissory notes, bonds, debentures and all other written evidence of indebtedness				
Cash value of special privileges and franchises not included in other items				62,523
Average cash value bank deposits in state				
Average cash value bank deposits out of state				
Carriages and vehicles of every description	704	21,714	773	23,757
Household property (over and above exemption)		8,940		7,978
Bicycles	162	1,678	119	1,243
Furniture and fixtures				
All other property		102,998	`	110,689
Bank stock or shares in any bank		194,220		
Stock or shares in any corporation doing business in the state	b			75,605
Grand total valuation of county		\$5,244,799.18		\$3,442,853
Number of military polls	727		554	

### LARIMER.

.

	1901		. 19	02
	No. of	Valuation	No. of	Valuation
Acres of agricultural land	118,465	\$ 1,437,570	85,733	\$ 1,404,668
Acres of grazing land	520,845	567,250	529,003	507,344
Acres of meadow land			31,031	124,860
Acres of oil land				
Acres of other mineral land and kind thereof	934	6,290	2,601	7,864
Improvements on lands and the kind of land thereof		552,335		663,700
Improvements on public lands		21,125		21,332
Town and city lots		409,545		472,316
Improvements on town and city lots		797,840		701,420
Metalliferous mining claims				
Improvements on metalliferous				
mining claims				
Gross output from metalliferous mining claims				
Miles of railroads, as returned by State Board of Equalization	68.98	719,315	56.08	456,001
Other railroad property		32,547.40		3,152
Miles of telegraph lines		4,055		4,475
Miles of telephone lines	492.25	22,865		34,750
Wells, Fargo Express Co		,		5.048
Average value of merchandise		265,185		203,240
Average amount of capital em- ployed in manufactures		17,160		30,220
Horses	10,555	263,605	11,075	229,532
Mules	265	8,650	269	6,996
Asses	15	855		0,000
Cattle	53,735	891,655	60,484	641,972
Sheep	14,984	31,190	11,932	15,324
Swine	867	3,465	1,379	3,872
Goats		0,100		0,012
All other animals			37	356
Musical instruments		20,400	759	25,504
		30,400		
Clocks and watches Jewelry, gold and silver plate,	448	5,350	935	6,124
diamonds and other precious stones		980		340

## LARIMER—Concluded.

## ABSTRACTS OF THE ASSESSMENT FOR THE YEARS 1901 AND 1902.

	1	1901	1902	
Amount of money, credits, book	No. of	Valuation	No. of	Valuation
accounts and other accounts not evidenced by writing, cash value promissory notes, bonds, debentures and all other written		010 200		
evidence of indebtedness		319,720		150,272
Cash value of special privileges and franchises not included in other items				
Average cash value bank deposits in state				
Average cash value bank deposits out of state				
Carriages and vehicles of every description	3,066	73,040	3,605	59,452
Household property (over and above exemption)		6,815		3,160
Libraries				
Furniture and fixtures				
All other property		84,025		70,444
Bank stock or shares in any bank				
Stock or shares in any corpora- tion doing business in the state.		49,100		137,308
Grand total valuation of county		\$ 6,621,932.40		\$ 5,991,046
Number of military polls	<del>∠</del> 1,290		1,313	

## LAS ANIMAS.

## ABSTRACTS OF THE ASSESSMENT FOR THE YEARS 1901 AND 1902.

	1901		1902		
	No. of	Valuation	No. of	Valuation	
Acres of agricultural land	61,690	\$ 677,555	43,110.93	\$ 427,660	
Acres of grazing land	469,670	1,092,307	530,576.38	799,340	
Acres of coal land	80,581	2,109,070	55,772.57	1,179,580	
Acres of oil land					
Acres of other mineral land and kind thereof					
Improvements on lands and the kind of land thereof		846,445		1,074,120	
Improvements on public lands		43,110		30,615	
Town and city lots		1,249,077		1,195,350	
Improvements on town and city lots		1,492,965	o contone	1,408,505	
Metalliferous mining claims				2,200,000	
Improvements on metalliferous mining claims		asion eres	1000 TQ 00	ter deno	
Corporate property, exclusive of railroads, telegraph or telephone		searcheidebar		47,586	
Miles of railroads, as returned by State Board of Equalization	267.22	4,602,285	229.43	2,782,559	
Pullman Palace Car Company, as returned by State Board of Assessors		54,944.76		2,102,000	
All other car companies, as re-		01,011.10			
turned by State Board of Assessors	267.22	9,705	Sidey bra	Carriages -	
Miles of telegraph lines, as re- turned by State Board of		han usyo	Tangana .	Elodenco E	
Assessors	366.18	35,840		38,760	
Miles of telephone lines, as re- ported by State Board of Assessors	505	29,205		25,371	
Wells, Fargo & Co.'s Express, as returned by State Board of					
Assessors Average value of merchandise.	222.02	55,220			
Average amount of capital em- ployed in manufactures		640,687		553,310	
Horses	8,637	178,665	9,858	206,145	
Mules	688	21,785	683	32,840	
10					

#### LAS ANIMAS—Concluded.

## ABSTRACTS OF THE ASSESSMENT FOR THE YEARS 1901 AND 1902.

	1901			1902	
	No. of	Valuation	No. of	Valuation	
Asses					
Cattle	33,180	664,155	34,851	616,460	
Sheep	112,168	239,475	135,807	253,635	
Swine	398	1,528	481	1,965	
Goats	8,125	12,119	9,311	14,130	
All other animals			•		
Musical instruments	284	21,985	343	27,005	
Clocks and watches	673	8,239	564	7,195	
Jewelry, gold and silver plate, diamonds and other precious stones		4,835		4,710	
Amount of money, credits, book accounts and other accounts not evidenced by writing		160,836		175,045	
Cash value promissory notes, bonds, debentures and all other written evidence of indebtedness					
Cash value of special privileges and franchises not included in other items					
Average cash value bank deposits in state		·			
Average cash value bank deposits out of state					
Carriages and vehicles of every description	1,927	55,278	2,389	68,455	
Household property (over and					
above exemption)		13,175		12,495	
Bicycles	56	575	62	665	
Furniture and fixtures		43,375		47,435	
All other property		290,780		160,425	
Bank stock or shares in any bank		94,898			
Stock or shares in any corpora- tion doing business in the state.					
Grand total valuation of county		\$ 14,750,118.76		\$ 11,191,361	
Number of military polls	1,620		2,006		

## LINCOLN.

	1901		1	1902	
	No. of	Valuation	No. of	Valuation	
Acres of agricultural land	563,086	\$ 386,220			
Acres of grazing land			563,570	\$ 384,790	
Acres of coal land					
Acres of oil land		30,950			
Acres of other mineral land and kind thereof					
Improvements on lands and the kind of land thereof		2,190		31,310	
Improvements on public lands		_,		3,570	
Town and city lots		5,270		3,900	
Improvements on town and city		0,210		0,000	
lots		8,385		9,770	
Metalliferous mining claims					
Improvements on metalliferous					
mining claims					
Gross output from metalliferous mining claims					
Miles of railroads, as returned by				••••••	
State Board of Equalization	245.79	1,981,026.22	74.30	1,128,320	
Other railroad property		19,999		19,208	
Miles of telegraph lines				13,252	
Miles of telephone lines					
Average value of merchandise				20,800	
Average amount of capital em-					
ployed in manufactures		29,380			
Horses	1,389	13,890	1,618	34,800	
Mules	21	220	11	240	
Asses					
Cattle	16,652	238,570	18,937	272,760	
Sheep	61,700	123,400	76,950	153,900	
Swine	76	270	50	180	
Goats					
All other animals					
Musical instruments	26	750	21	930	
Clocks and watches	21	125	9	100	
Jewelry, gold and silver plate, diamonds and other precious					
stones				30	

## LINCOLN—Concluded.

## ABSTRACTS OF THE ASSESSMENT FOR THE YEARS 1901 AND 1902.

	1901		1902	
	No. of	Valuation	No. of	Valuation
Amount of money, credits, book accounts and other accounts not evidenced by writing	020,605	8,600		
Cash value promissory notes, bonds, debentures and all other written evidence of indebtedness			and sound the	
Cash value of special privileges and franchises not included in other items		- bae 2080 in		
Average cash value bank deposits in state				
Average cash value bank deposits out of state				· ····································
Carriages and vehicles of every description	176	2,370	161	2,210
Household property (over and above exemption)		200		
Libraries	·····			
Furniture and fixtures				
All other property				3,850
Bank stock or shares in any bank	10.A1			
Stock or shares in any corpora-				
tion doing business in the state				
Grand total valuation of county		\$ 2,851,815.22		\$ 2,083,920
Number of military polls	171	•	123	

## LOGAN.

. . .

	1901			1902		
	No. of	Valuation	No. of	Valuation		
Acres of agricultural land	26,960	\$ 215,595	81,589	\$ 395,495		
Acres of grazing land	403,490	382,620	356,337	269,050		
Acres of coal land			ninten en	P		
Acres of oil land						
Acres of other mineral land and kind thereof						
Improvements on agricultural and grazing lands		35,270	ibeqs io si	43.970		
Improvements on public lands		5,025		4,080		
Town and city lots		31,580		36,261		
Improvements on town and city		01,000		30,201		
lots		63,605		89,135		
Metalliferous mining claims				e 10.200		
Improvements on metalliferous						
mining claims						
Express companies, miles	146.36	105,505				
Miles of railroads, as returned by State Board of Equalization	146.36	4,065,315	133.56	1,471,612		
Other railroad property		14,938.78				
Miles of telegraph lines		4,195	133.41	4,525		
Miles of telephone lines	150.13	6,975				
Average value of merchandise		36,273	·	42,911		
Average amount of capital em- ployed in manufactures				and the to		
Horses	5,209	75,670	5,192	96,341		
Mules	136	2,275	84	1,549		
Asses						
Cattle	35,057	519,830	34,483	502,500		
Sheep	16,627	33,250	15,557	25,560		
Swine	365	1,057	389	1,009		
Goats			160	280		
All other animals	7	520		200		
Musical instruments	148	4,715	161	5,715		
Clocks and watches	146	980	307	1,357		
Jewelry, gold and silver plate, diamonds and other precious				1,001		
stones				15		

## LOGAN—Concluded.

## ABSTRACTS OF THE ASSESSMENT FOR THE YEARS 1901 AND 1902.

	1901		1902		
	No. of	Valuation	No. of	Valuation	
Amount of money, credits, book accounts and other accounts not evidenced by writing		34,610		29,960	
Cash value promissory notes, bonds, debentures and all other written evidence of indebted- ness, included in money and credits					
Cash value of special privileges and franchises not included in other items					
Average cash value bank deposits in state, included in moneys and credits					
Average cash value bank deposits out of state					
Carriages and vehicles of every description	675	11,035	750	11,801	
Household property (over and above exemption), included in furniture and fixtures				230	
Bicycles	56	470		414	
Furniture and fixtures		2,015		2,360	
All other property		8,268		11,386	
Bank stock or shares in any bank, included in moneys and credits					
Stock or shares in any corpora- tion doing business in the state					
Grand total valuation of county		\$ 5,661,591.78		\$ 3,049,516	
Number of military polls	419		377		

## MESA.

	19	01	1902	
	No. of	Valuation	No. of	Valuation
Acres of agricultural land	84,444	\$1,198,756	92,869	\$ 985,236
Acres of grazing land	73,725	118,148	61,804	88,468
Acres of coal land	1,402	16,823	1,675	19,455
Acres of orchard land	209.50	6,948		
Acres of other mineral land and the kind thereof				
Improvements on agricultural and coal lands		216,459		332,158
Improvements on public lands		5,634		5,230
Town and city lots	7,687	694,137		568,036
Improvements on town and city				
lots		522,433		436,814
Metalliferous mining claims				
Improvements on metalliferous				
mining claims				
Gross output from metalliferous mining claims				
Miles of railroads, as returned by				
State Board of Equalization	77.50	3,805,257.14		1,256,393
Other railroad property		2,520		156,823
Miles of telegraph lines		14,075		15,680
Miles of telephone lines	224.23	10,415		15,731
Average value of merchandise		168,485		185,710
Average amount of capital em-				
ployed in manufactures		173,000		47,890
Horses	4,587	80,146	5,377	136,607
Mules	157	3,353	184	4,705
Asses	1	150		7,307
Cattle	20,453	328,939	24,214	316,108
Sheep	3,813	9,557	2,141	5,328
Swine	1,129	3,349	862	3,750
Goats	281	703	•	
All other animals	91	404	981	2,679
Musical instruments	329	16,715	451	24,676
Clocks and watches	594	5,614	1,081	10,026
Jewelry, gold and silver plate, diamonds and other precious				
stones		590		1,070

#### MESA—Concluded.

## ABSTRACTS OF THE ASSESSMENT FOR THE YEARS 1901 AND 1902.

	1	901	1	1902	
	No. of	Valuation	No. of	Valuation	
Amount of money, credits, book accounts and other accounts not evidenced by writing		64,695		55,326	
Cash value promissory notes, bonds, debentures and all other written evidence of indebtedness	•				
Cash value of special privileges and franchises not included in other items		1923 David 10			
Average cash value bank deposits in state					
Average cash value bank deposits out of state					
Carriages and vehicles of every description	1,630	35,138	1,934	50,647	
Household property (over and above exemption)		12,681		6,305	
Bicycles	281	2,432	304	2,972	
Stands of bees	4,057	8,099	4,815	7,307	
All other property		34,892		62,797	
Bank stock or shares in any bank				2,765	
Stock or shares in any corporation doing business in the state		5,517			
Grand total valuation of county		\$7,566,064.14		\$4,806,692	
Number of military polls	1,162		1,589		

#### MINERAL.

		1901		1902
	No. of	Valuation	No. of	Valuation
Acres of agricultural land	1,422	\$ 7,110	1,400	\$ 5,600
Acres of grazing land	12,837.50	25,675	13,766	22,183.20
Acres of coal land				
Acres of oil land	·		h	
Acres of other mineral land and kind thereof			· · · · · · ·	econte and
Improvements on lands and the kind of land thereof				Cash verue bonde de
Improvements on public lands		6,610		28,628
Town and city lots		15,897	· · · · · · · · · · · · · · · · · · ·	12,176
Improvements on town and				Lorg angel
city lots		81,810		74,116
Metalliferous mining claims		125,300	2,158.806	99,795.20
Improvements on metalliferous mining claims		66,784	etteogob a	65,964
One-fourth gross output from metalliferous mining claims.		204,302	e en la	325,009
Miles of railroads, as returned by State Board of Equaliza- tion	21.70	487,970	17.80	156,782
Other railroad property		855		
Miles of telegraph lines		1.880	17.80	
Miles of telephone lines, valua- tion extended as "All other property"	2	1,000	2.5 /	All other p liank stock
Average value of merchandise		52,420		38,228
Average amount of capital em-		0-,100		00,440
ployed in manufactures		4,710		5,160
Horses	663	14,670	762	13,976
Mules	35	820	29	452
Asses			leo	home in the
Cattle	2,147	35,710	1,839	22,552
Sheep				
Swine	3	40	4	12
Goats				
All other animals	2	8		
Musical instruments	66	3,758		3,504
Clocks and watches	137	1,165		752.80

#### MINERAL—Concluded.

#### ABSTRACTS OF THE ASSESSMENT FOR THE YEARS 1901 AND 1902.

		1901		1902	
	No. of	Valuation	No. of	Valuation	
Jewelry, gold and silver plate, diamonds and other precious stones		370		268	
Amount of money, credits, book accounts and other ac- counts not evidenced by writing		17,743		1,085	
Cash value promissory notes, bonds, debentures and all other written evidence of in- debtedness					
Cash value of special privi- leges and franchises not in- cluded in other items					
Average cash value bank de- posits in state, average cash value bank deposits out of state, extended as money, notes and credits					
Carriages and vehicles of every description	195	4,916		4,853.60	
Household property (over and above exemption)		290		5,132	
Libraries					
Harness	134	396		385.60	
All other property	. ł	3,100		1,928	
Bank stock or shares in any bank					
Stock or shares in any corpora- tion doing business in the state		795			
Grand total valuation county		\$ 1,165,074		\$ 888,542.40	
Number of military polls	241		183		

#### MONTEZUMA.

	1901		1902	
	No. of	Valuation	No. of	Valuation
Acres of agricultural land	12,808	\$ 97,495.20	13,843	\$ 95,809
Acres of grazing land	63,849	83,817.80	73,826	\$ 106,254
Acres of coal land	120 ′	440	40	320
Acres of oil land				
Acres of other mineral land and kind thereof	109	847	261	7,935
Improvements on lands and the kind of land thereof		73,854		76,743
Improvements on public lands		8,965		8,110
Town and city lots	3,230	25,564		41,497
Improvements on town and city lots		80,740		73,980
Metalliferous mining claims				
Improvements on metalliferous				
mining claims			· ·····	
Gross output from metalliferous				
mining claims				
Miles of railroads, as returned by State Board of Equalization	67.71	864,605	62.69	330,463
Other railroad property				
Miles of telegraph lines	61.5	5,785	61.05	5,845
Miles of telephone lines				
Average' value of merchandise		59,180		62,544
Average amount of capital em-				
ployed in manufactures		17,600		18,310
Horses	1,895	46,598.20	2,330	55,975
Mules	25	841.50	39	1,100
Asses				
Cattle	6,369	107,097.10	9,167	150,020
Sheep	5,960	11,484	5,462	8,881
Swine	951	2,264.90	616	1,738
Goats		•		
All other animals	52	440	490	610
Musical instruments	68	4,829	83	4,961
Clocks and watches	46	337.70	44 、	612
Jewelry, gold and silver plate, diamonds and other precious				
stones		11		

#### MONTEZUMA—Concluded.

#### ABSTRACTS OF THE ASSESSMENT FOR THE YEARS 1901 AND 1902.

1 1 1 1 1 1 1 1 1 1 1 1 1 1 1 1 1 1 1 1		1901	190	02
Amount of money, credits, book accounts and other accounts not evidenced by writing	No. of	Valuation 34,820.50	No. of	
Cash value promissory notes, bonds, debentures and all other written evidence of indebtedness				
Cash value of special privileges and franchises not included in other items				
Average cash value bank deposits in state		· ·········	1997-117 (ARA)	
Average cash value bank deposits out of state				
Carriages and vehicles of every description	588	13,623.50	868	15,349
Household property (over and above exemption)		-		
Libraries				
Furniture and fixtures		2,931.50		
All other property		10,770.10		17,047
One irrigating ditch		55,000		
Stock or shares in any corpora- tion doing business in the state.				80,120
Grand total valuation of county		\$ 1,609,942.00		\$ 1,191,929
Number of military polls	500	·	529	

.

#### MONTROSE.

	19	001	19	902
	No. of	Valuation	No. of	Valuatior
Acres of agricultural land	71,102	\$ 446,320	64,355	\$ 440,405
Acres of grazing land	51,672	65,915	53,705	67,135
Acres of coal land			.,	
Acres of oil land				
Acres of other mineral land and kind thereof	4,036	12,020	4,123	12,375
Improvements on lands and the kind of land thereof		163,175		192,805
Improvements on public lands		3,535		2,800
Town and city lots		87,635		89,495
Improvements on town and city		1		
lots		212,735		221,930
Metalliferous mining claims				
Improvements on metalliferous mining claims		10,230		11,050
Gross output from metalliferous mining claims		29,395		7,775
Miles of railroads, as returned by State Board of Equalization	58	1,304,260	52.01	475,570
Other railroad property		14,180.78		4,785
Miles of telegraph lines		7,665	minili, for	6,775
Miles of telephone lines	58.2	2,705		7,025
Average value of merchandise		91,605		97,695
Average amount of capital em-				
ployed in manufactures		17,955		14,325
Horses	3,302	69,500	3,740	79,470
Mules	125	2,975	142	4,230
Asses			189	505
Cattle	17,393	234,075	21,397	316,765
Sheep	46,522	112,140	46,431	88,550
Swine	425	1,435	349	1,565
Goats				
Bees			4,757	9,645
All other animals	116	265		
Ditches				29,000
Musical instruments	142	6,305	169	7,145

#### MONTROSE—Concluded.

#### ABSTRACTS OF THE ASSESSMENT FOR THE YEARS 1901 AND 1902.

	1	1901	1902		
	No. of	Valuation	No. of	Valuation	
Clocks and watches	238	2,205	262	2,225	
Jewelry, gold and silver plate, diamonds and other precious stones		1,090	'	190	
*Amount of money, credits, book accounts and other accounts not evidenced by writing		46,980		27,445	
Cash value promissory notes, bonds, debentures and all other written evidence of indebtedness					
Cash value of special privileges and franchises not included in other items					
Average cash value bank deposits in state				47,720	
Average cash value bank deposits out of state					
Carriages and vehicles of every description	1,001	24,340	1,130	28,840	
Household property (over and above exemption)		2,135		300	
Libraries				890	
Furniture and fixtures		5,680		13,355	
All other property		49,190		30,945	
Bank stock or shares in any bank		35,000			
Stock or shares in any corporation doing business in the state					
Grand total valuation of county		\$ 3,062,645.78		\$ 2,340,730	
Number of military olls	562		390		

\*\$5,000 lost in law suit.

## MORGAN.

	1901		1902	
	No. of	Valuation	No. of	Valuation
Acres of agricultural land	39,976	\$ 360,768	40,562.2	\$ 386,244
Acres of grazing land	98,721	148,085	98,738	156,960
Acres of coal land				
Acres of oil land				
Acres of other mineral land and kind thereof				
Improvements on farm lands		62,550		82,065
Improvements on public lands		5,280		
Town and city lots		53,827		60,967
Improvements on town and city				
lots		71,092		96,345
Metalliferous mining claims				
Improvements on metalliferous mining claims				
Miscellaneous				4,035
Miles of railroads, as returned by State Board of Equalization	101.50	2,836,565	90.84	1,527,057
Other railroad property		92,486.40		17,636
Miles of telegraph lines	46.30	2,255	90.84	2,845
Miles of telephone lines	134.40	6,240	134.40	11,266
Average value of merchandise		59,090		63,805
Average amount of capital em- ployed in manufactures		725		
Horses	4,029	87,367	4,933	98,459
Mules	91	2,980	108	3,150
Asses				
Cattle	20,436	328,986	21,239	307,388
Sheep	58,090	145,430	57,351	95,346
Swine	3,768	11,330	4,833	14,499
Goats				
All other animals				
Musical instruments	. 73	2,720	132	4,520
Clocks and watches	62	405	156	850
Jewelry, gold and silver plate, diamonds and other precious				
stones				

## MORGAN—Concluded.

#### ABSTRAC'S OF THE ASSESSMENT FOR THE YEARS 1901 AND 1902.

	190	1901	1902		
	No. of	Valuation	No. of	Valuation	
Amount of money, credits, book accounts and other accounts not evidenced by writing		28,560		40,450	
Cash value promissory notes, bonds, debentures and all other written evidence of indebtedness					
Cash value of special privileges and franchises not included in other items					
Average cash value bank deposits in state					
Average cash value bank deposits out of state		1010 201 10			
Carriages and vehicles of every description	635	12,765	808	12,070	
Household property (over and above exemption)				1,100	
Libraries				·····	
Furniture and fixtures					
All other property		8,545		18,895	
Bank stock or shares in any bank					
Stock or shares in any corporation doing business in the state					
Grand total valuation of county	2	\$4,328,054.40		\$3,005,952	
Number of military polls	502		466		

#### OTERO.

## ABSTRACTS OF THE ASSESSMENT FOR THE YEARS 1901 AND 1902.

	19	001	1902		
	No. of	Valuation	No. of	Valuation	
Acres of agricultural land	79,675	\$ 1,011,485	80,699	\$ 973,485	
Acres of grazing land	92,986	221,770	98,543	175,385	
Acres of coal land					
Acres of 'oil land					
Acres of other mineral land and kind thereof					
Improvements on lands and the kind of land thereof		236,680		206,385	
Improvements on public lands		70,805		62,140	
Town and city lots		381,040		330,025	
Improvements on town and city					
lots		689,435		611,495	
Metalliferous mining claims					
Improvements on metalliferous mining claims			·····		
Gross output from metalliferous mining claims					
Miles of railroads, as returned by State Board of Equalization	134.19	3,413,035	106.05	1,736,476	
Other railroad property		74,146.72		33,718	
Miles of telegraph lines (miles				00,110	
not given)		32,135		30,531	
Miles of telephone lines	310.43	14,415		16,016	
Average value of merchandise		171,545		225,220	
Average amount of capital em-					
ployed in manufactures		560,310		427,780	
Horses	7,631	177,040	9,119	169,030	
Mules	397	12,170	482	14,320	
Asses					
Cattle	29,174	467,125	33,441	436,885	
Sheep	28,496	70,755	23,793	42,595	
Swine	2,048	7,180	2,802	7,255	
Goats					
All other animals	146	1,360			
Musical instruments	422	21,380	489	20,120	
Clocks and watches	567	7,160	601	4,615	

## OTERO—Concluded.

## ABSTRACTS OF THE ASSESSMENT FOR THE YEARS 1901 AND 1902.

	1	901	1902	
	No. of	Valuation	No. of	Valuation
Jewelry, gold and silver plate, diamonds and other precious stones		910		590
Amount of money, credits, book accounts and other accounts not evidenced by writing. Cash value promissory notes, bonds, debentures and all other writ- ten evidence of indebtedness		69,205		36,325
Cash value of special privileges and franchises not included in other items		1,200		
Average cash value bank deposits in state, included above in "Moneys"				
Average cash value bank deposits out of state			·····	
Carriages and vehicles of every description	2,129	44,420	2,451	44,010
Household property (over and above exemption)		4,530		3,880
Libraries, included in "All other property"				
Furniture and fixtures		22,290		19,340
All other property		32,405		24,900
Bank stock or shares in any bank		99,190		85,545
Stock or shares in any corpora- tion doing business in the state				
Grand total valuation of county		\$ 7,915,121.72		\$ 5,738,066
Number military polls	2,186		2,244	

.

#### OURAY.

	1901		19	1902	
	No. of	Valuation	No. of	Valuation	
Acres of agricultural land	9,660	\$ 105,851	9,665	\$ 98,487	
Acres of grazing land	24,701	24,701	25,553	31,941	
Acres of coal land	58	537	58	537	
Acres of oil land					
Acres of other mineral land and kind thereof					
Improvements on agricultural lands		39,843		40,960	
Improvements on public lands		2,495		1,490	
Town and city lots		207,138		200,341	
Improvements on town and city					
lots		350,681		320,620	
Metalliferous mining claims		239,972		286,834	
Improvements on metalliferous mining claims		184,770		211,160	
One-fourth gross output from metalliferous mining claims		335,080		422,810	
Miles of railroads, as returned by State Board of Equalization	50.35	892,580	42.35	298,284	
Other railroad property and Pull- man Palace Car Co	29.8	7,322.35			
Telegraph lines, returned by State Board of Assessors		5,860	24.05	5,065	
Miles of telephone lines	130.45	6,060	190	8,584	
Average value of merchandise		143,838		110,830	
Average amount of capital em- ployed in manufactures		100		2,000	
Horses	1,226	26,204	1.221	28,585	
Mules	114	3,526	75	2,030	
Asses	161	735		_,	
Cattle	5,441	84,906	5,386	85,135	
Sheep	7,630	17,835	20	80	
Swine	63	226	43	147	
Goats					
All other animals			165	645	
Musical instruments	133	13,172	111	6,890	
Clocks and watches	215	3,279	201	2,090	

#### OURAY—Concluded.

	1901		1	1902	
	No. of	Valuation	No. of	Valuation	
Jewelry, gold and silver plate, diamonds and other precious stones		2,205		1,065	
Amount of money, credits, book accounts and other accounts not evidenced by writing		56,626		17,748	
Cash value promissory notes, bonds, debentures and all other written evidence of indebtedness					
Cash value of special privileges and franchises not included in other items					
Average cash value bank deposits in state				·······	
Average cash value bank deposits out of state					
Carriages and vehicles of every description	414	11,181	335	8,975	
Household property (over and above exemption)	·	4,076		5,900	
Libraries					
Furniture and fixtures					
All other property		44,908		24,565	
Bank stock or shares in any bank		250	an a		
Stock or shares in any corpora- tion doing business in the state		96.399 		600	
Grand total valuation of county		\$ 2,815,957.35		\$ 2,224,398	
Number of military polls	224		243		

## PARK.

	19	901	1	902
	No. of	Valuation	No. of	Valuation
Acres of agricultural land	21,290	\$ 212,900	21,534	\$ 150,738
Acres of grazing land	154,541	154,541	149,925	149,925
Acres of coal land	1,532	15,320	2,689	10,756
Acres of timber land	5,023	15,069	4,118	8,236
Acres of other mineral land and kind thereof		1		
Improvements on lands and the kind of land thereof-all lands.		289,080		110,065
Improvements on public lands		24,162		17,765
Town and city lots		25,404		24,427
Improvements on town and city lots		75,233		55,589
Metalliferous mining claims-all mining land		186,900	atrager to a	169,391
Improvements on metalliferous mining claims				114,127
Gross output from metalliferous mining claims		22,786		13,261
Miles of railroads, as returned by State Board of Equalization	167.68	1,867,955	153.86	1,219,785
Other property, as returned by State Board of Equalization		81,277		16,849
Miles of telegraph lines, as re- turned by State Board of Equal- ization—mileage only partially given		22,205	175.70	20,605
Miles of telephone lines, as re- turned by State Board of Equal-				
ization	126.30	5,865	63.00	6,944
Average value of merchandise		33,400		24,120
Average amount of capital em- ployed in manufactures		10,480		7,065
Horses	2,527	42,755	2,387	29,225
Mules	27	340	32	325
Asses	68	274	71	213
Cattle	15,266	244,256	18,173	204.592
Sheep	19,640	49,102	18,595	35,335
Swine	62	233	39	137
			00	101

#### PARK—Concluded.

## ABSTRACTS OF THE ASSESSMENT FOR THE YEARS 1901 AND 1902.

	1901		1902	
	No. of	Valuation	No. of	Valuation
Goats				
All other animals				
Musical instruments	106	5,067	107	4,278
Clocks and watches	407	3,143	404	2,495
Jewelry, gold and silver plate, diamonds and other precious stones		890		875
Amount of money, credits, book accounts and other accounts not evidenced by writing		47,055		29,400
Cash value promissory notes, bonds, debentures and all other written evidence of indebtedness				
Cash value of special privileges and franchises not included in other items				
Average cash value bank deposits in state				
Average cash value bank deposits out of state				
Carriages and vehicles of every description	676	14,487	669	10,724
Household property (over and above exemption)		4,905		4,625
Libraries				
Furniture and fixtures				
All other property		25,324		20,801
Bank stock or shares in any bank				
Stock or shares in any corpora- tion doing business in the state.				
Grand total valuation of county		\$ 3,480,408		\$ 2,462,673
Number of military polls	378		373	

## PHILLIPS.

	1901		1902	
	No. of	Valuation	No. of	Valuation
Acres of agricultural land				
Acres of grazing land	315,797	\$ 398,430	320,537	\$ 400,671
Acres of coal land			/	
Acres of oil land				
Acres of other mineral land and				
kind thereof				
Improvements on grazing lands		21,895		19,688
Improvements on public lands		4,165		3,845
Town and city lots	1,746	11,297	1,586	11,199
Improvements on town and city lots		29,555		28,485
Metalliferous mining claims				
Improvements on metalliferous				
mining claims				
Gross output from metalliferous mining claims				
Miles of railroads, as returned by				
State Board of Equalization	40.77	1,058,500	36.3	242,267
Other railroad property. Adams				
Express Co	40.77	35,075		3,274
Miles of telegraph lines				
Miles of telephone lines		·····		
Average value of merchandise		10,655		10,070
Average amount of capital em-				
ployed in manufactures				
Horses	1,974	33,015	1,895	40,740
Mules	22	310	28	550
Asses				
Cattle	11,932	185,085	12,123	179,090
Sheep	7,503	16,354	7,903	15,700
Swine	361	1,083	223	669
Goats				
All other animals	22	205		
Musical instruments	31	685	25	650
Clocks and watches	32	243	25 `	230
Jewelry, gold and silver plate,				
diamonds and other precious stones		50		50
		00		

#### PHILLIPS—Concluded.

#### ABSTRACTS OF THE ASSESSMENT FOR THE YEARS 1901 AND 1902.

	1	901	1	1902		
Amount of money, credits, book accounts and other accounts not	No. of	Valuation	No. of			
evidenced by writing Cash value promissory notes, bonds, debentures and all other		2,584		2,170		
written evidence of indebtedness		2,000		2,050		
Cash value of special privileges and franchises not included in other items						
Average cash value bank deposits in state		5,776				
Average cash value bank deposits out of state						
Carriages and vehicles of every description	421	4,237	407	4,040		
Household property (over and above exemption)		850				
Libraries						
Furniture and fixtures						
All other property				7,610		
Bank stock or shares in any bank						
Stock or shares in any corporation doing business in the state						
Grand total valuation of county		\$ 1,822,049		\$ 973,048		
Number of military polls	291		264			

#### PITKIN.

	19	901	19	1902		
	No. of	Valuation	No. of	Valuation		
Acres of agricultural land	13,934	\$ 80,395	14,531	\$ 93,890		
Acres of grazing land	22,281	32,810	23,221	34,790		
Acres of coal land	9,908	141,795	10,342	143,895		
Acres of dil land						
Acres of other mineral land and kind thereof						
Improvements on land and the kind of land thereof		138,325		242,905		
Improvements on public lands		7,450		5,495		
Town and city lots		190,240		141,215		
Improvements on town and city lots		277,545		206,840		
Metalliferous mining claims		162,715		172,065		
Improvements on metalliferous mining claims		59,255		64,425		
One-fourth gross output metal- liferous mining claims		452,675		512,160		
Miles of railroads, as returned by State Board of Equalization	118.81	1,491,285	99.03	784,235		
Other railroad property		34,460				
Miles of telegraph lines			141.80	19,405		
Miles of telephone lines	171.57	7,970				
Average value of merchandise		120,850		101,645		
Average amount of capital em-				2,295		
ployed in manufactures			1 050			
Horses	1,504	36,505	1,652 103	40,350		
Mules	67	1,690		2,765		
Asses				83,255		
Cattle	5,168 23	89,895	5,809	85,255 77,145		
Sheep		65	30,850	605		
Swine	119	405	193			
Bicycles	310	2,730	269	2,315 110		
All other animals	56	160	32			
Musical instruments	308	19,380	334	17,990		
Clocks and watches	237	3,550	229 ×	3,355		
Jewelry, gold and silver plate, diamonds and other precious stones		2,055		2,110		

## PITKIN—Concluded.

	1901		1902	
	No. of	Valuation	No. of	Valuation
Amount of money, credits, book accounts and other accounts not evidenced by writing				183,375
Cash value promissory notes, bonds, debentures and all other written evidence of indebtedness		277,980		
Cash value of special privileges and franchises not included in other items				
Average cash value bank deposits in state				
Average cash value bank deposits out of state				
Carriages and vehicles of every description)	663	16,040	690	16,975
Household property (over and above exemption)		6,360		6,185
Libraries				
Furniture and fixtures		20,255		15,740
All other property		182,625		187,470
Bank stock or shares in any bank		22,220		. 27,410
Stock or shares in any corporation				
doing business in the state		·····	·····	
Grand total valuation of county		\$3,879,685		\$3,192,415
Number of military polls	1,367		1,020	

#### PROWERS.

	1901		1902		
	No. of	Valuation	No. of	Valuation	
Acres of agricultural land	99,155	\$ 881,825	65,545	\$ 524,360	
Acres of grazing land	158,244	270,175	179,134	198,755	
Acres of coal land					
Acres of oil land					
Acres of other mineral land and kind thereof					
Improvements on agricultural lands		117,275		115,350	
Improvements on public lands		7,995		7,765	
Town and city lots		139,430		100,675	
Improvements on town and city lots	,	171,535		130,630	
Metalliferous mining claims					
Improvements on metalliferous mining claims					
Gross output from metalliferous mining claims					
Miles of railroads, as returned by State Board of Equalization	44.91	1,186,965	38.49	694,810	
Other railroad property		21,769		16,047	
Miles of telegraph lines	308.48	19,220		16,439	
Miles of telephone lines					
Average value of merchandise		58,725		61,745	
Average amount of capital em-					
ployed in manufactures					
Horses	3,836	85,665	4,977	99,535	
Mules	315	9,230	410	10,460	
Asses					
Cattle	26,052	388,110	35,603	404,195	
Sheep	14,459	30,135	12,400	18,600	
Swine	637	1,800	375	1,125	
Goats					
All other animals	10	900	14	1,600	
Musical instruments	42	5,435	38	3,800	
Clocks and watches	20	420			
Jewelry, gold and silver plate, diamonds and other precious					
stones					

## PROWERS—Concluded.

## ABSTRACTS OF THE ASSESSMENT FOR THE YEARS 1901 AND 1902.

	1	901	1902		
Amount of money, credits, book accounts and other accounts		Valuation		Valuation	
not evidenced by writing Cash value promissory notes, bonds, debentures and all other written evidence of indebted-		4,180			
ness Cash value of special privileges and franchises not included in other items		tendo Cer			
Average cash value bank deposits In state					
Average cash value bank deposits out of state	,				
Carriages and vehicles of every description	600	11,140	700	9,270	
Household property (over and above exemption)		3,650		2,245	
Libraries					
Furniture and fixtures					
All other property		16,680	·····	16,680	
Bank stock or shares in any bank					
Stock or shares in any corpora-					
tion doing business in the state.		46,805	4	45,530	
Grand total valuation of county		\$ 3,479,064		\$ 2,479,616	
Number of military polls	592		576		

# PUEBLO.

	1901		190	1902	
	No. of	Valuation	No. of	Valuation	
Acres of agricultural land	39,970	\$ 759,829	40,560	\$ 864,607	
Acres of grazing land	504,892	1,714,801	507,181	1,732,916	
Acres of coal land					
Acres of oil land					
Acres of other mineral land and the kind thereof					
Improvements on lands and the kind of land thereof		1,284,858	•	1,453,663	
Improvements on public lands		27,830		27,480	
Town and city lots		6,528,803		7,383,209	
Improvements on town and city lots		4,244,623		4,660,6 <b>93</b>	
Metalliferous mining claims					
Improvements on metalliferous mining claims					
Gross output from metalliferous mining claims					
Miles of railroads, as returned by State Board of Equalization	346.55	7,330,095	196.02	3,305,216	
Other railroad property, as re- turned by State Board of Equal- ization		157,011.28		63,398	
Miles of telegraph lines	434	56,620		54,985	
Miles of telephone lines	1.168.77	54,285		76,387	
Average value of merchandise		908,279			
Average amount of capital em-		1,050,555		2,114,397	
ployed in manufactures	6,838	193.618	7,483	2,114,357	
Horses	298	11.924	329	17.270	
Mules				11,210	
Asses	38,507	700,821	33,566	652,745	
Cattle Sheep	11,036	26,330	. 8,305	17,649	
Sheep	1,257	4,602	1.006	5.136	
Goats					
All other animals		2,015		7,969	
Musical instruments	1.161	61,162	1,258	65,585	
Clocks and watches		24,191	2,683	24,836	
ciocks and watches	2,000			- 1,000	

#### PUEBLO—Concluded.

	1	901	1902	
Jewelry, gold and silver plate, diamonds and other precious	No. of	Valuation	No. of	Valuation
stones Amount of money, credits, book accounts and other accounts not evidenced by writing. Cash value promissory notes, bonds,		9,078		10,808
debentures and all other writ- ten evidence of indebtedness. Average cash value bank depos- its in state. Average cash value bank deposits out of state		254,915		430,051
Carriages and vehicles of every description	3,060	85,826	2,950	90,965
Household property (over and above exemption)		49.450		96,740
Libraries. Furniture and fixtures		118,604		142,626
All other property		148,208		160,549
Bank stock or shares in any bank		584,349		604,826
Stock or shares in any corporation doing business in the state		720,000		
Cash value privileges and fran- chises				360,000
Grand total valuation of county		\$ 27,112,682.28		\$ 24,645,035
Number of military polls	4,315		4,410	

#### RIO BLANCO.

	1901		1902	
	No. of	Valuation	No. of	Valuation
Acres of agricultural land	18,420	\$ 154,684	14,585	\$ 121,579
Acres of grazing land	45,549	75,846	50,983	89,863
Acres of coal land	4,148.38	34,221	4,188.38	31,730
Acres of oil land				
Acres of asphaltum land	54.70	1,513	69.27	2,475
Improvements on coal, grazing and agricultural lands	352	81,698	354	77,450
Improvements on public lands	68	7,491	81	7,570
Town and city lots	1,384	32,247	1,384	29,247
Improvements on town and city lots	313	68,906	330	68,707
Metalliferous mining claims				
Improvements on metalliferous mining claims				
Gross output from metalliferous mining claims		,		
Miles of railroads, as returned by State Board of Equalization				
Other railroad property				
Miles of telegraph lines				
Miles of telephone lines	35	1,650	35 .	1,482
Average value of merchandise		37,846		53,906
Average amount of capital em- ployed in manufactures		5,500		
Horses	3,083	58,709	4,782	61,568
Mules	35	635	37	714
Asses				
Cattle	41,487	555,634	44,706	582,424
Sheep	15	33	20	50
Swine	155	510	125	364
Goats	90	248	71	177
All other animals			9	180
Musical instruments	55	3,155	47	2,783
Clocks and watches	108	1,057	157	1,103
Jewelry, gold and silver plate, diamonds and other precious stones		28		35

## RIO BLANCO—Concluded.

## ABSTRACTS OF THE ASSESSMENT FOR THE YEARS 1901 AND 1902.

and the second se	1	901	1	1902	
	No. of	Valuation	No. of	Valuation	
Amount of money, credits, book accounts and other accounts not evidenced by writing				1,825	
Cash value promissory notes, bonds, debentures and all other written evidence of indebtedness		13,331		11,035	
Cash value of special privileges and franchises not included in other items				· · · · · · · · · · · · · · · · · · ·	
Average cash value bank deposits in state		4,731	.: <del>.</del>	1,900	
Average cash value bank deposits out of state					
Carriages and vehicles of every description	512	9,909	542	9,578	
Household property (over and above exemption)		220		575	
Libraries					
Furniture and fixtures		3,945		5,320	
All other property		18,080		21,828	
Bank stock or shares in any bank				7,500	
Stock or shares in any corpora- tion doing business in the state		105			
Grand total valuation of county		\$ 1,171,932		\$ 1,192,968	
Number of military polls	432		390		

## RIO GRANDE.

	1901		1902	
	No. of	Valuation	No. of	Valuation
Acres of agricultural land	55,902	\$ 463,210	55,355	\$ 373,700
Acres of grazing land	89,161	210,575	89,650	158,085
Acres of coal land				
Acres of oil land				
Acres of other mineral land and kind thereof	1,850	19,745	1,801	14,080
Improvements on lands and the kind of land thereof		153,835		129,025
Improvements on public lands		34,290		29,135
Town and city lots		153,300		125,085
Improvements on town and city lots		234,050		188,165
Metalliferous mining claims				810
Improvements on metalliferous. mining claims				
Gross output from metalliferous mining claims				
Miles of railroads, as returned by State Board of Equalization	42.7	960,205	40.8	365,863
Other railroad property		10,380		
Miles of telegraph lines		3,760		
Miles of telephone lines				1,520
Average value of merchandise		104,995		86,350
Average amount of capital em-				
ployed in manufactures		8,065		2,300
Horses	3,697	97,960	2,840	79,320
Mules	96	4,155	75	2,615
Asses				
Cattle	8,140	133,640	8,822	119,305
Sheep	18,382	32,765	28,062	39,875
Swine	1,378	7,650	3,010	11,902
Bicycles	155	1,480	95	640
Tools and machinery		27,035		
Musical instruments	168	13,910	142 *	7,565
Clocks and watches	180	2,060	132	1,515

## RIO GRANDE—Concluded.

	1901		1	1902	
	No. of	Valuation	No. of	Valuation	
Jewelry, gold and silver plate, diamonds and other precious stones		225		510	
Amount of money, credits, book accounts and other accounts not evidenced by writing		69,740		38,015	
Cash value promissory notes, bonds, debentures and all other written evidence of indebtedness					
Cash value of special privileges and franchises not included in other items		48,000		34,400	
Average cash value bank deposits in state					
Average cash value bank deposits out of state					
Carriages and vehicles of every description	1,034	32,690	1,073	23,765	
Household property (over and above exemption)				4,850	
Libraries					
Furniture and fixtures		5,980		25,975	
All other property		49,900		36,370	
Bank stock or shares in any bank					
Stock or shares in any corpora- tion doing business in the state					
Grand total valuation of county		\$ 2,883,600		\$ 1,900,740	
Number of military polls	539		494		

#### ROUTT.

	1	901	1902		
	No. of	Valuation	No. of	Valuation	
Acres of agricultural land	32,138	\$ 319,505	37,606	\$ 371,487	
Acres of grazing land	119,825	239,650	123,176	246,352	
Acres of coal land	2,160	17,280	4,726	47,260	
Acres of oil land					
Acres of other mineral land and kind thereof	600	2,400	649	2,596	
Improvements on lands and the kind of land thereof		143,495		158,945	
Improvements on public lands		35,770		47,735	
Town and city lots		43,945		52,670	
Improvements on town and city lots		71,900		87,665	
Metalliferous mining claims		250		500	
Improvements on metalliferous mining claims		3,000		3,700	
Gross output from metalliferous mining claims					
Miles of railroads, as returned by State Board of Equalization				-	
Other railroad property					
Miles of telegraph lines					
Miles of telephone lines				8,735	
Average value of merchandise		80,720		91,985	
Average amount of capital em-					
ployed in manufactures					
Horses	8,722	172,915	13,758	257,750	
Mules	45	1,340	81	1,985	
Asses	·				
Cattle	69,096	1,131,805	79,855	1,362,510	
Sheep	11,932	29,830	11,305	28,265	
Swine	301	1,260	283	1,375	
Goats					
All other animals	83	830	108	1,085	
Musical instruments	111	3,770	118	4,200	
Clocks and watches	182	1,495	143	1,305	
Jewelry, gold and silver plate, diamonds and other precious					
stones					

#### ROUTT—Concluded.

## ABSTRACTS OF THE ASSESSMENT FOR THE YEARS 1901 AND 1902.

	1	901	1902	
	No. of	Valuation	No. of	Valuation
Amount of money, credits, book accounts and other accounts not evidenced by writing		91,305		74,585
Cash value promissory notes, bonds, debentures and all other written evidence of indebtedness				
Cash value of special privileges and franchises not included in other items				
Average cash value bank deposits in state				
Average cash value bank deposits out of state				
Carriages and vehicles of every description	1,115	30,570	1,189	31,375
Household property (over and above exemption)		1,200		2,260
Libraries				
Furniture and fixtures				
All other property		38,420		42,830
Bank stock or shares in any bank				20,000
Stock or shares in any corpora- tion doing business in the state.				
Grand total valuation of county		\$ 2,462,655		\$ 2,949,155
Number of military polls	705		755	

#### SAGUACHE.

	1	901	19	902
	No. of	Valuation	No. of	Valuation
Acres of agricultural land	38,245 )		69,904 )	\$ 869,644
Acres of grazing land	268,308	\$ 873,997	269,440 ∫	\$ 009,044
Acres of hay land	31,480 )			
Acres of oil land				
Acres of other mineral land and				
kind thereof				
Improvements on lands and the				
kind of lands thereof, agricul- tural, grazing and hay		277,462	eloci (ne. )	208,255
Improvements on public lands		39,250		35,035
Town and city lots		89,381	require and	33,822
Improvements on town and city				
lots		82,839		78,100
Metalliferous mining claims		31,246		47,915
Improvements on metalliferous				A. 01191
mining claims		14,698		9,670
Gross output from metalliferous mining claims		23,363		25,907
Miles of railroads, as returned by				a mana sia
State Board of Equalization	102.4	2,302,690	109.65	861,635
Other railroad property		24,985.23		3,773
Miles of telegraph lines		11,285		13,171
Miles of telephone lines				5,321
Average value of merchandise		72,205		72,130
Average amount of capital em-		350		
ployed in manufactures				
Horses	5,260 163	93,007 4.086	4,863	87,279
Mules	163	4,080	165	3,809
Asses		393,198		
Cattle	25,731	63,248	27,387 36,598	421,206
Sheep	36,118 672	3.024		54,881
Swine		724	779	3,030
Goats	530		1,090	1,439
All other animals		8.510	101	
Musical instruments	127	2,307	131	8,245
Clocks and watches	242	2,001	280	2,430

## SAGUACHE—Concluded.

# ABSTRACTS OF THE ASSESSMENT FOR THE YEARS 1901 AND 1902.

	1901		1902	
Jewelry, gold and silver plate, diamonds and other precious	No. of	Valuation	No. of	Valuation
stones		20		20
Amount of money, credits, book accounts and other accounts not evidenced by writing. Cash value promissory notes, bonds, debentures and all other written evidence of indebtedness. Cash value of special privileges and franchises not included in other items. Average cash value bank deposits in state. Average cash, value bank deposits out of state		65,614		58,525
Carriages and vehicles of every				
description	956	26,620	958	25,482
Household property (over and above exemption)		1,475		928
Hay and grain		15,161		
Furniture and fixtures				
All other property		33,101		87,578
Tools and machinery		75,717		
Stock or shares in any corporation doing business in the state				
Grand total valuation of county		\$4,629,568.23		\$3,019,230
Number of military polls	695		578	

## SAN JUAN.

	1901		1902	
	No. of	Valuation	No. of	Valuation
Acres of agricultural land				
Acres of grazing land			40	\$ 400
Acres of coal land				
Acres of oil land				
Acres of other mineral land and kind thereof				
Improvements on lands and the kind of land thereof				
Improvements on public lands		5,530		3,125
Town and city lots		79,220		94,026
Improvements on town and city lots		186,670		228,390
Metalliferous mining claims		564,846		424,369
Improvements on metalliferous		004,040		424,009
mining claims		199,325		222,261
Gross output from metalliferous mining claims		220,959		398,376
Miles of railroads, as returned by State Board of Equalization		475,991.60		
Other railroad property		470		
Miles of telegraph lines				
Miles of telephone lines	57.5	2,205		217,828
Average value of merchandise		87,250		95,352
Average amount of capital em- ployed in manufactures		1,000		2,950
Horses	182	4.310	242	6,525
Mules	47	710	50	1,150
Asses	60	300	177	885
Cattle	214	3,030	653	10,095
Sheep			11,752	17,628
Swine				
Goats			600	600
All other animals				
Musical instruments	55	4,155	84	6,560
Clocks and watches		855	53	1,037
Jewelry, gold and silver plate,				1,001
diamonds and other precious stones		1,310		1,565

# SAN JUAN—Concluded.

### ABSTRACTS OF THE ASSESSMENT FOR THE YEARS 1901 AND 1902.

	-	1901	1902		
Amount of money, credits, book accounts and other accounts	No. of	Valuation	No. of	Valuation	
not evidenced by writing		17,760		33,834	
Cash value promissory notes, bonds, debentures and all other written evidence of indebted- ness					
Cash value of special privileges and franchises not included in other items					
Average cash value bank deposits in state			·		
Average cash value bank deposits out of state					
Carriages and vehicles of every description	70	2,380	91	2,655	
Household property (over and above exemption)		7,525		8,660	
Libraries					
Furniture and fixtures				/	
All other property		63,605		28,325	
Bank stock or shares in any bank					
Stock or shares in any corpora-					
tion doing business in the state		45,320		45,350	
Grand total valuation of county		\$ 1,974,726.60		\$ 1,851,946	
Number of military polls	171		206		

### SAN MIGUEL.

	1901		1	1902	
	No. of	Valuation	No. of	Valuation	
Acres of agricultural land	5,359	\$ 49,518.75	5,858	\$ 54,645	
Acres of grazing land	27,861	34,826.25	31,327	39,130	
Acres of coal land					
Acres of oil land					
Acres of other mineral land and kind thereof					
Improvements on farming lands		43,455		56,230	
Improvements on public lands		200,425		153,750	
Town and city lots		393,850		327,680	
Improvements on town and city lots		446,980		412,635	
Metalliferous mining claims (gross output included in this item)	11,063.55	753,185	11,280.35	273,180	
Improvements on metalliferous mining claims		671,705		623,905	
Twenty-five per cent. of gross output from metalliferous min- ing claims (\$520,526.00)				537,480	
Miles of railroads, as returned by State Board of Equalization	55.43	707,800	48.76	252,368	
Other railroad property					
Miles of telegraph lines	49	5,265	49	5,100	
Miles of telephone lines				4,455	
Average value of merchandise		252,455		204,180	
Average amount of capital em- ployed in manufactures					
Horses	1,744	41,275	1,788	45,630	
Mules	280	7,025	227	5,215	
Asses	152	1,210	63	475	
Cattle	8,847	173,660	9,334	141,735	
Sheep	4,234	9,980	4,648	9,195	
Swine	103	295	114	490	
Goats					
All other animals					
Musical instruments	65	7,245	58	5,555	
Clocks and watches	77	1,880	78	1,995	

## SAN MIGUEL—Concluded.

# ABSTRACTS OF THE ASSESSMENT FOR THE YEARS 1901 AND 1902.

	1901		1902	
	No. of	Valuation	No. of	Valuation
Jewelry, gold and silver plate, diamonds and other precious stones		1,345		1,255
Amount of money, credits, book accounts and other accounts not evidenced by writing		24,820		27,200
Cash value promissory notes, bonds, debentures and all other written evidence of indebtedness		23,755		
Cash value of special privileges and franchises not included in other items				
Average cash value bank deposits in state		·		
Average cash value bank deposits out of state				
Carriages and vehicles of every description	345	12,010	402	12,515
Household property (over and above exemption)		6,650		7,100
Libraries				
Furniture and fixtures		30,740		35,615
All other property		29,720		25,680
Bank stock or shares in any bank		140,865		137,050
Stock or shares in any corporation doing business in the state				
Grand total valuation of county		\$ 4,071,940		\$ 3,401,343
Number of military polls	608		517	

### SEDGWICK.

	1901		1902	
	No. of	Valuation	No. of	Valuation
Acres of agricultural land	19,900	\$ 120,673	15,017	\$ 60,447
Acres of grazing land	214,120	287,655	219,983	152,908
Acres of coal land				
Acres of oil land				
Acres of other mineral land and kind thereof				
Improvements on lands and the kind of land thereof		19,380		• 14,250
Improvements on public lands		1,705		
Town and city lots		17,431		10,495
Improvements on town and city lots		37,300		29,280
Metalliferous mining claims				
Pacific Express Co		19,350		
Adams Express Co		775		
Miles of railroads, as returned by State Board of Equalization	37.67	1,138,005	32.07	495,480
Other railroad property, Pullman Palace Car Co	37.67	7,564.67		5,549
Miles of telegraph lines	37.67	5,215	·	4,780
Car line		1,360		
Average value of merchandise		16,593		11,150
Average amount of capital em-				
ployed in manufactures				
Horses	1,079	24,069	1,257	16,542
Mules	18	455	15	377
Asses				
Cattle	7,885	133,920	10,693	101,012
Sheep	3,931	10,128	3,000	3,750
Swine	237	931	139	390
Goats				
All other animals				
Musical instruments	44	2,870	19	485
Clocks and watches	36	320	13	77
Jewelry, gold and silver plate, diamonds and other precious				
stones				

## SEDGWICK—Concluded.

	1	901	1902	
	No. of	Valuation	No. of	Valuation
Amount of money, credits, book accounts and other accounts not evidenced by writing		875		1,300
Cash value promissory notes, bonds, debentures and all other written evidence of indebtedness		4,000		2,170
Cash value of special privileges and franchises not included in other items				
Average cash value bank deposits in state		1,320		
Average cash value bank deposits out of state				
Carriages and vehicles of every description	158	3,080	191	2,550
Household property (over and above exemption)		200		250
Libraries				
Furniture and fixtures		605		845
All other property		4,970		3,035
Bank stock or shares in any bank		4,250		3,000
Stock or shares in any corpora- tion doing business in the state				· · ·
Grand total valuation of county		\$ 1,864,999.67		\$ 920,122
Number of military polls	145		154	

### SUMMIT.

	1901		1902	
	No. of	Valuation	No. of	Valuation
Acres of agricultural land	1,720	\$ 8,600	1,814	\$ 9,070
Acres of grazing land	9,808	12,259	10,573	13,217
Acres of coal land			. 406	3,248
Acres of oil land				
Acres of timber and stone land	320	2,560		
Improvements on ranch lands		12,330		13,300
Improvements on public lands		4,925		7,925
Town and city lots		39,192		37,908
Improvements on town and city				
lots		164,245		161,175
Metalliferous mining claims		296,254		316,143
Improvements on metalliferous mining claims		256,102		313,995
Gross output from metalliferous mining claims		62,685		58,987
Miles of railroads, as returned by State Board of Equalization	79.06	1,157,101	68.89	488,894
Other railroad property		31,886		190
Miles of telegraph lines	65.—	8,135	65.50	7,560
Wells, Fargo & Co. Express			.,	3,014
Miles of telephone lines	205.23	9,530	205.23	8,746
Average value of merchandise		57,812		59,901
Average amount of capital em-				
ployed in manufactures				1,000
Horses	778	21,035	700	19,710
Mules	15	265	10	170
Asses	50	250	47	235
Cattle	1,821.	36,886	2,239	37,175
Sheep	132	329	100	150
Swine	32	110	17	85
Goats				
All other animals				
Musical instruments	70	5,350	74	5,725
Clocks and watches	65	910	65	883
Jewelry, gold and silver plate, diamonds and other precious stones		20		20

# SUMMIT—Concluded.

	1	1901	1	1902	
Amount of money, credits, book	No. of	Valuation	No. of	Valuation	
accounts and other accounts not evidenced by writing				16,885	
Cash value promissory notes, bonds, debentures and all other written evidence of indebtedness		30,135			
Cash value of special privileges and franchises not included in other items		0,100			
Average cash value bank deposits					
in state					
Average cash value bank deposits out of state					
Bicycles			14	130	
Carriages and vehicles of every description, and bicycles	387	8,500	397	9,375	
Household property (over and above exemption)		1,200		990	
Libraries					
Furniture and fixtures		3,500		5,580	
All other property		14,650		14,185	
Bank stock or shares in any bank					
Stock or shares in any corpora- tion doing business in the state					
Grand total valuation of county		\$ 2,246,665		\$ 1,615,481	
Number of military polls	400		410		

### TELLER.

	1901		1902	
	No. of	Valuation	No. of	Valuation
Acres of agricultural land				
Acres of grazing land	77,414	\$ 112,680	79,246	\$ 120,960
Acres of coal land				
Acres of oil land				
Acres of other mineral land and kind thereof				
Improvements on lands and the kind of land thereof-grazing		48,040		50,290
Improvements on public lands		108,910		161,340
Town and city lots	26,360	1,204,420	27,701	2,166,020
Improvements on town and city lots		1,586,035		3,009,645
Metalliferous mining claims	21,695	4,573,830	32,045	4,680,780
Improvements on metalliferous mining claims		1,258,410		1,580,260
Gross output from metalliferous mining claims		3,033,950		4,076,150
Miles of railroads, as returned by State Board of Equalization	81.70	3,440,655	112.67	1,347,774
Other railroad property		25,562		13,331
Miles of telegraph lines	400 ap	prox. 15,625	214.05	14,213
Miles of telephone lines	1,549.06	71,945	1,549.06	43,600
Average value of merchandise		862,930		1,384,670
Average amount of capital em- ployed in manufactures		179,595		248,000
Horses	2,544	68,635	2,174	63,800
Mules	152	4,740	115	3,160
Bicycles	14	200	8	160
Cattle	4,942	91,750	5,457	125,970
Sheep	4,004	10,010	4,101	10,440
Swine	85	330	46	170
Goats	5	110		
Belgian hares	200	70		
Musical instruments	633	47,105	617	89,595
Clocks and watches	339	7,595	358	10,350
Jewelry, gold and silver plate, diamonds and other precious				
stones		8,320		10,980

# TELLER—Concluded.

# ABSTRACTS OF THE ASSESSMENT FOR THE YEARS 1901 AND 1902.

	1901		1902	
	No. of	Valuation	No. of	Valuation
Amount of money, credits, book accounts and other accounts not evidenced by writing		34,700		163,070
Cash value promissory notes, bonds, debentures and all other written evidence of indebtedness		82,110	·	46,020
Cash value of special privileges and franchises not included in other items		100,000		90,000
Average cash value bank deposits in state		35,160		35,360
Average cash value bank deposits out of state		3,000		
Carriages and vehicles of every description	1,240	36,950	1,188	40,460
Household property (over and above exemption)		50,400		48,450
Libraries		10,690		12,000
Furniture and fixtures		94,710		142,785
All other property		301,635		180,950
Bank stock or shares in any bank		216,000		330,000
Stock or shares in any corpora- tion doing business in the state.				
Grand total valuation of county		\$ 17,726,807		\$ 20,300,753
Number of military polls	3,384		4,834	

### WASHINGTON.

# ABSTRACTS OF THE ASSESSMENT FOR THE YEARS 1901 AND 1902.

. 1901			1902	
	No. of	Valuation	No. of	Valuation
Acres of agricultural land	6,240	\$ 59,410	6,475	\$ 64,750
Acres of grazing land	283,512	185,876	279,107	279,605
Acres of coal land				
Acres of oil land	<i></i>			
Acres of other mineral land and kind thereof				
Improvements on grazing and agricultural lands		30,070		29,285
Improvements on public lands		7,450		7,165
Town and city lots	833	5,759	874	6,659
Improvements on town and city				
lots		20,745		21,420
Metalliferous mining claims				
Improvements on metalliferous mining claims				
Gross output from metalliferous mining claims				
Miles of railroads, as returned by State Board of Equalization	45.65	1,197,290	. 40.33	796,189
Other railroad property		49,311.43		12,362
Miles of telegraph lines	45.65	370		335
Miles of telephone lines	19	885		1,045
Average value of merchandise		14,150		11,336
Average amount of capital em- ployed in manufactures		675		675
Horses	2.017	42,299	2,157	Gelbrary Ch
Mules	2,011	705		41,235
Asses			23	445
Cattle	18,269	321,499	18,422	289,184
Sheep	13,547	34,220	. 8,629	17,075
Swine	296	1,070	259	829
Goats				
All other animals				
Musical instruments	57	2,945	65	3,030
Clocks and watches	78	* 590	79	580

# WASHINGTON—Concluded.

	1	901	1	1902	
	No. of	Valuation	No. of	Valuation	
Jewelry, gold and silver plate, diamonds and other precious stones				335	
Amount of money, credits, book accounts and other accounts not evidenced by writing		12,310		3,900	
Cash value promissory notes, bonds, debentures and all other written evidence of indebted-					
ness					
Cash value special privileges and franchises not included in					
other items					
Average cash value bank deposits					
in state					
Average cash value bank deposits out of state					
Carriages and vehicles of every description	281	4,150	284	3,520	
Household property (over and above exemption)		200		300	
Libraries					
Furniture and fixtures		500		595	
All other property		4,085		2,630	
Bank stock or shares in any bank					
Stock or shares in any corpora- tion doing business in the state					
Grand total valuation of county		\$ 1,996,570.43		\$ 1,594,484	
Number of military polls	180		162		

### WELD.

# ABSTRACTS OF THE ASSESSMENT FOR THE YEARS 1901 AND 1902.

	1901		1902		
	No. of	Valuation	No. of	Valuation	
Acres of agricultural land	249,168	\$ 5,412,845	226,224	\$ 5,214,960	
Acres of grazing land	1,117,175	1,453,675	900,114	1,419,350	
Acres of coal land	2,235	70,795	4,201	139,225	
Acres oil land					
Acres of other mineral land and kind thereof					
Improvements on lands and the kind of land thereof		726,975		658,160	
Improvements on public lands				16,730	
Town and city lots		501,220		609,015	
Improvements on town and city lots		1,042,545		1,000,785	
Metalliferous mining claims					
Improvements on metalliferous mining claims					
Gross output from metalliferous					
Miles of railroads, as returned by					
State Board of Equalization	265.44	7,237,880	238	3,207,974	
Other railroad property		218,075.58		41,838	
Miles of telegraph lines		27,585	586	27,745	
Miles of telephone lines	560.06	26,015	910	32,508	
Average value of merchandise, average amount of capital em- ployed in manufactures					
		321,185		315,935	
Horses	15,010	423,315	15,739	443,775	
Mules	461	20,455	553	21,970	
Asses	49,405	830,094			
Cattle	85,456	204,935	51,178	792,190	
Sheep	3,459	14,790	85,112	158,865	
Swine			2,750	13,360	
Goats					
All other animals					
Musical instruments	702	35,710	739	28,325	
Clocks and watches	774	7,365	506	3,950	
Jewelry, gold and silver plate, diamonds and other precious					
stones		3,855		590	

,

)

. 0

### WELD—Concluded.

# ABSTRACTS OF THE ASSESSMENT FOR THE YEARS 1901 AND 1902.

	1	901	1902	
Amount of money, credits, book accounts and other accounts not evidenced by writing; cash value promissory notes, bonds, debentures and all other written evidence of indebtedness; cash value of special privileges and franchises not included in other items; average cash value bank	No. of	Valuation	No. of	Valuation
deposits in state; average cash value bank deposits out of state		742,310	:	302,190
Carriages and vehicles of every description	4,822	107,985	4,971	109,655
Household property (over and above exemption)		7,785		4,165
Libraries				
Furniture and fixtures				140,595
All other property		148,786		
Bank stock or shares in any bank				136,415
Stock or shares in any corpora- tion doing business in the state				
Grand total valuation of county		\$19,586,180.58		\$14,840,270
Number of military polls	2,243		2,425	

# YUMA.

# ABSTRACTS OF THE ASSESSMENT FOR THE YEARS 1901 AND 1902.

	1901		1902	
	No. of	Valuation	No. of	Valuation
Acres of agricultural land				
Acres of grazing land	269,290	\$ 265,330	275,333	\$ 268,045
Acres of coal land				
Acres of oil land				
Acres of other mineral land and kind thereof				
Improvements on lands and the kind of land thereof		26,820		25,895
Improvements on public lands		3,220		3,310
Town and city lots		29,335		28,220
Improvements on town and city				75. 24. 19.
lots		46,325		49,645
Metalliferous mining claims				
Improvements on metalliferous				
Gross output from metalliferous				
mining claims				
Miles of railroads, as returned by				
State Board of Equalization	43.36	1,173,490.56	.40.51	824,345
Other railroad property				
Miles of telegraph lines				
Miles of telephone lines				
Average value of merchandise		25,195		25,890
Average amount of capital em-				
ployed in manufactures				
Horses	2,213	50,435	2,712	56,665
Mules	26	870	53	1,520
Asses				
Cattle	17,353	288,740	21,926	343,915
Sheep	4,139	11,385	4,305	8,610
Swine	860	2,960	509	1,600
Goats				
All other animals	1	20		
Musical instruments	46	1,835	45	1,255
Clocks and watches	48	540	41 `	445
Jewelry, gold and silver plate,				
diamonds and other precious stones		495		
		100		

.

# YUMA—Concluded.

# ABSTRACTS OF THE ASSESSMENT FOR THE YEARS 1901 AND 1902.

	1901		1902	
	No. of	Valuation	No. of	Valuation
Amount of money, credits, book accounts and other accounts not evidenced by writing		32,655		19,420
Cash value promissory notes, bonds, debentures and all other written evidence of indebtedness				······
Cash value of special privileges and franchises not included in other items				
Average cash value bank deposits in state				·
Average cash value bank deposits out of state				
Carriages and vehicles of every description	406	7,120	343	4,025
Household property (over and above exemption)				50
Bicycles		65		
Furniture and fixtures				
All other property		5,955		4,280
Bank stock or shares in any bank				
Stock or shares in any corpora- tion doing business in the state				
Grand total valuation of county		\$ 1,972,790.56		\$ 1,667,135
Number of military polls	129		182	

198

.

#### RECAPITULATION OF ALL COUNTIES.

#### ABSTRACTS OF THE ASSESSMENT FOR THE YEARS 1901 AND 1902.

		1901	101	1902
	No. of	Valuation	No. of	Valuation
Acres of agricultural land	3,032,522	\$ 30,710,932	2,488,896	\$ 26,696,729
Acres of grazing land	10,938,115	15,094,570	12,278,977	15,077,532
Acres of coal land	164,240	4,560,199	149,722	3,404,891
Acres of oil land	5,626	128,220	5,626	106,895
Acres of other mineral land and kind thereof	34,039	168,749	17,905	71,603
Improvements on lands and the kind of land thereof		14,358,571		14,454,238
Improvements on public lands		1,173,235		1,044,689
Town and city lots		94,956,272		79,782,312
Improvements on town and city				
lots		60,553,176		54,651,378
Metalliferous mining claims		11,222,782		9,698,553
Improvements on metalliferous mining claims		4,832,654		5,150,605
Gross output from metalliferous mining claims		6,658,348		7,904,629
Miles of railroads, as returned by State Board of Equalization	*17,541	121,770,775	**4,519	55,850,048
Other railroad property		2,443,666		843,525
Miles of telegraph lines		682,759		719,939
Miles of telephone lines		1,113,650		1,219,186
Average value of merchandise		18,762,409		17,099,622
Average amount of capital em-		-		
ployed in manufactures		2,467,020		1,544,972
Horses	206,545	4,837,107	221,864	4,956,740
Mules	7,057	223,023	7,224	226,032
Asses	1,064	6,146	1,133	4,977
Cattle		16,860,620	1,126,729	16,778,478
Sheep		2,371,921	1,160,316	2,153,454
Swine	35,051	131,229	36,312	129,870
Goats	11,883	18,134	13,914	20,178
All other animals	6,308	28,029	4,971	27,108
Musical instruments	23,242	1,951,408	24,286	1,589,250

\* No mileage reported in Chaffee, Costilla, Douglas, El Paso, Garfield, Kit Carson and San Juan counties.

\*\* No mileage reported in Boulder, Mesa and San Juan counties-Also sidetracks not included.

# RECAPITULATION OF ALL COUNTIES—Concluded.

	1901		1902	
	No. of	Valuation	No. of	Valuation
Clocks and watches	26,711	411,761	28,268	350,043
Jewelry, gold and silver plate, diamonds and other precious stones		502,729		378,350
Amount of money, credits, book accounts and other accounts not evidenced by writing		11,137,978		7,426,513
Cash value promissory notes, bonds, debentures and all other written evidence of indebtedness		1,698,330		352,370
Cash value of special privileges and franchises not included in other items		762,352		875,300
Average cash value bank deposits in state		1,275,927		669,490
Average cash value bank deposits out of state		27,423		3,410
Carriages and vehicles of every description	66,105	1,891,116	67,871	1,759,863
Household property (over and above exemption)		2,455,813		1,922,483
Libraries		18,005		21,870
Bicycles	10,146	140,143	9,203	81,134
Furniture and fixtures		2,499,129		2,049,040
All other property		18,064,050		11,620,065
Bank stock or shares in any bank		5,939,536		4,969,032
Stock or shares in any corpora- tion doing business in the state		964,392		306,105
Grand total valuation of state		\$465,874,288		\$354,002,501
Number of military polls	46,913	· · · · · · · · · · · · · · · · · · ·	50,813	

### ACRES OF AGRICULTURAL LAND.

DIE	1901		1	1902	
COUNTIES	No.	Amount	No.	Amount	
Arapahoe	371,898	\$ 6,510,035	375,898	\$ 5,195,625	
Archuleta	6,722	21,585	7,425	29,700	
Baca					
Bent	32,854	436,599	36,816	383,018	
Boulder	108,936	1,673,965	103,912	1,967,205	
Chaffee	16,236	168,545	14,782	155,290	
Cheyenne					
Clear Creek					
Conejos	*249,864	737,445	127,270	506,513	
Costilla '	172,197	438,760	176,154	458,663	
Custer	15,554	155,540	14,419	131,975	
Delta	66,867	674,791	64,858	710,898	
Dolores	*3,500	10,135	8,553	19,856	
Douglas					
Eagle	13,156	131,294	13,899	147,345	
Elbert			23,346	71,238	
El Paso	130,680	1,772,330	84,733	686,320	
Fremont	40,007	449,471	34,903	456,720	
Garfield	24,725	500,770	24,466	269,955	
Gilpin					
Grand	10,738	89,622	11,161	55,805	
Gunnison	30,402	307,450	27,660	218,205	
Hinsdale					
Huerfano	16,008	180,128	17,312	170,927	
Jefferson	67,533	1,713,090	67,557	1,499,530	
Kiowa	2,320	5,720	2,352	3,304	
Kit Carson	878	1,756	217,539	163,133	
Lake					
La Plata	13,731	241,764	14,851	278,182	
Larimer	118,465	1,437,570	85,733	1,404,668	
Las Animas	61,690	. 677,555	43,111	427,660	
Lincoln	563,086	386,220			
Logan	26,960	215,595	81,589	395,495	

\* Conejos-Grazing, coal, oil and mineral lands included, 1901.

\* Dolores-Grazing and timber lands included.

	190	)1	19	02
COUNTIES	No.	Amount	No.	Amount
Mesa	84,653	1,205,704	92,869	985,236
Mineral	1,422	7,110	1,400	5,600
Montrose	71,102	446,320	64,355	440,405
Montezuma	12,808	97,495	13,843	95,809
Morgan	39,976	360,768	40,562	386,244
Otero	79,675	1,011,485	80,699	973,485
Ouray	9,660	105,851	9,665	98,487
Park	26,313	227,969	21,534	150,738
Phillips				
Pitkin	13,934	80,395	14,531	93,890
Prowers	99,155	881,825	65,545	524,360
Pueblo	39,970	759,829	40,560	864,607
Rio Blanco	18,420	154,684	14,585	121,579
Rio Grande	55,902	463,210	55,355	373,700
Routt	32,138	319,505	37,606	371,487
Saguache				
San Juan				
San Miguel	5,359	49,519	5,858	54,645
Sedgwick	19,900	120,673	15,017	60,447
Summit	1,720	8,600	1,814	9,070
Teller				
Washington	6,240	59,410	6,475	64,750
Weld	249,168	5,412,845	226,224	5,214,960
Yuma .:				
Totals	3,032,522	\$ 30,710,932	2,488,896	\$ 26,696,729

# ACRES OF AGRICULTURAL LAND-Concluded.

## ACRES OF GRAZING LAND.

	1901		1902	
COUNTIES.	No.	Amount	No.	Amount
Arapahoe	920,386	\$ 732,445	955,581	\$ 614,110
Archuleta	115,395	90,474	121,404	99,081
Baca	149,860	29,972	287,236	158,519
Bent	97,375	196,808	98,611	147,908
Boulder	96,685	210,360	101,904	205,580
Chaffee*	50,787	66,679	58,452	62,681
Cheyenne	59,422	398,534	592,685	400,060
Clear Creek	23,500	83,135	23,800	64,675
Conejos			138,229	199,409
Costilla	766,050	113,696	767,958	115,782
Custer	73,724	98,324	78,303	113,945
Delta	44,148	55,185	51,609	64,511
Dolores				
Douglas	*350,877	658,665	324,820	672,635
Eagle	38,792	48,568	38,202	74,910
Elbert	652,687	525,869	662,053	545,687
El Paso	404,032	652,090	479,616	758,720
Fremont	113,778	227,684	119,635	209,360
Garfield	98,183	146,000	101,375	143,950
Gilpin	19,892	37,365	20,013	39,935
Grand	46,457	46,457	48,913	52,913
Gunnison	43,790	55,585	48,234	65,595
Hinsdale	1,753	2,878	2,483	3,540
Huerfano	201,286	250,226	213,468	248,252
Jefferson	202,996	525,810	210,451	460,090
Kiowa	310,954	247,142	324,412	252,206
Kit Carson	444,698	222,349	246,789	185,091
Lake	23,974	217,682	24,839	98,115
La Plata	76,635	101,173	82,458	103,710
Larimer	520,845	567,250	560,034	632,204
Las Animas	469,670	1,092,307	530,576	799,340
Lincoln			563,570	384,790
Logan	403, 490	382,620	356,337	269,050
Mesa	73,725	118,148	61,804	88,468
Mineral	12,837	25,675	13,766	22,183

\*Douglas-Agricultural land included.

	19	901	1902	
COUNTIES.	No.	Amount	No.	Amount
Montezuma	51,672	65,915	53,705	67,135
Montrose	63,849	83,818	73,826	106,254
Morgan	98,721	148,085	98,738	156,960
Otero	92,986	221,770	98,543	175,385
Ouray	24,701	24,701	25,553	31,941
Park	154,541	154,541	*154,043 *	158,161
Phillips	315,797	398,430	320,537	400,671
Pitkin	22,281	32,810	23,221	34,790
Prowers	158,244	270,175	197,134	198,755
Pueblo	504,892	1,714,801	507,181	1,732,916
Rio Blanco	45,549	75,846	50,983	89,863
Rio Grande	89,161	210,575	89,650	158,085
Routt	119,825	239,650	123,176	246,352
Saguache	*338,033	873,997	339,344	869,644
San Juan			40	400
San Miguel	27,861	34,826	31,327	39,130
Sedgwick	214,120	287,655	219,983	152,908
Summit	9,808	. 12,259	10,573	13,217
Teller	77,414	112,680	79,246	120,960
Washington	283,512	185,876	297,107	279,605
Weld	1,117,175	1,453,675	900,114	1,419,350
Yuma	269, 290	265,330	275,333	268,045
Totals	10,988,115	\$ 15,094,570	12,278,977	\$ 15,077,532

### ACRES OF GRAZING LAND-Concluded.

\*Saguache-Agricultural land included. \*Park-Timber land included.

### ACRES OF COAL LAND.

	1901		1902	
COUNTIES	No.	Amount	No.	Amount
Arapahoe	3,365	\$ 4,150	3,365	\$ 3,320
Archuleta	80	1,200	80	1,200
Baca				
Bent				
Boulder,	*13,196	328,500	12,819	284,485
Chaffee				
Cheyenne				
Clear Creek				
Conejos				
Costilla				
Custer				
Delta	280	4,000	500	5,200
Dolores			560	5,600
Douglas				
Eagle				
Elbert	*			
El Paso	800	38,880	609	34,320
Fremont	15,890	386,850	15,390	384,700
Garfield	3,616	472,700	2,798	252,600
Gilpin				
Grand				
Gunnison	11,549	621,670	14,050	532,020
Hinsdale				
Huerfano	5,966	172,333	9,544	222,430
Jefferson	*3,141	40,980	2,459	30,185
Kiowa				
Kit Carson				
Lake				
La Plata	4,213	82,655	3,856	76,073
Larimer				
Las Animas	80,581	2,109,070-	55,773	1,179,580
Lincoln				
Logan				
Mesa	1,402	16,823	1,675	19,455

\* Boulder-Oil and mineral lands included.

\* Jefferson-Clay land included.

		1901	1 C. /	1902
COUNTIES	No.	Amount	No.	Amount
Mineral				
Montezuma				
Montrose	120	440	40	320
Morgan				
Otero				
Ouray	58	537	58	537
Park	1,532	15,320	2,689	10,756
Phillips				
Pitkin	9,908	141,795	10,342	143,895
Prowers				
Pueblo				
Rio Blanco	4,148	34,221	4,188	31,730
Rio Grande				
Routt	2,160	17,280	4,726	47,260
Saguache				
San Juan				
San Miguel				
Sedgwick				
Summit				
Teller		1		
Washington				
Weld	2,235	70,795	4,201	139,225
Yuma				
Totals	164,240	\$ 4,560,199	149,722	\$ 3,404,891

# ACRES OF COAL LAND—Concluded.

# ACRES OF OIL LAND.

	1901		1902		
COUNTIES.	No.	Amount.	No.	Amount.	
Arapahoe					
Archuleta			·		
Baca					
Bent					
Boulder					
Chaffee					
Cheyenne					
Clear Creek					
Conejos					
Costilla					
Custer					
Delta*				,	
Dolores					
Douglas					
Eagle					
Elbert					
El Paso					
Fremont	5,626	\$ 97,270	5,626	\$ 106,895	
Garfield					
Gilpin					
Grand					
Gunnison					
Hinsdale					
Huerfano					
Jefferson					
Kiowa					
Kit Carson					
Kit Carson					
Lake			·····		
Lake La Plata	······		······ ·····		
Lake La Plata Larimer	······		······ ······		
Lake La Plata Larimer Las Animas	······		·····	······	
Lake La Plata Larimer Las Animas Lincoln	·····		·····	······	
Lake La Plata Larimer Las Animas Lincoln Logan	·····	30,950	·····	······	

	1	901	1	902
COUNTIES.	No.	Amount.	No.	Amount.
Montezuma				
Morgan				
Otero				
Ouray				
Park				
Phillips				
Pitkin				
Prowers				
Pueblo				
Rio Blanco				
Rio Grande				
Routt				
Saguache				
San Juan				
San Miguel				
Sedgwick				
Summit				
Teller				
Washington				
Weld				
Yuma				
Totals	5,626	\$ 128,220	5,626	\$ 106,895

# ACRES OF OIL LAND-Concluded.

# ACRES OF OTHER MINERAL LAND AND KIND THEREOF.

	1901		1902	
COUNTIES	No.	Amount	No.	Amount
Arapahoe				
Archuleta	19,932	\$ 64,704	99	\$ 550
Baca				
Bent				
Boulder				
Chaffee				
Cheyenne				
Clear Creek				
Conejos				
Costilla	946	3,756	946	3,892
Custer	2,293	24,285		
Delta				
Dolores				
Douglas				
Eagle				
Elbert				
El Paso				
Fremont	2,227	6,500	2,450	6,125
Garfield			184	495
Gilpin				
Grand				
Gunnison				
Hinsdale	738	24,129		
Huerfano				
Jefferson				
Kiowa				
Kit Carson				
Lake				
La Plata			*4,316	9,968
Larimer	*934	6,290	2,601	7,864
Las Animas				
Lincoln				
			A.,	

\*Includes timber and stone land.

	1901		1902	
COUNTIES	No.	Amount	No.	Amount
Logan				
Mesa				
Mineral				
Montezuma	4,036	12,020	4,123	12,375
Montrose	109	847	261	7,935
Morgan				
Otero				
Ouray				
Park				
Phillips				
Pitkin				
Prowers				
Pueblo				
Rio Blanco	54	1,513	69	2,475
Rio Grande	1,850	19,745	1,801	14,080
Routt	600	2,400	649	2,596
Saguache				
San Juan				
San Miguel				
Sedgwick				
Summit	320	2,560	406	3,248
Ťeller				
Washington				
Weld				
Yuma				
Totals	34,039	\$ 168,749	17,905	\$ 71,603

# ACRES OF OTHER MINERAL LAND AND KIND THEREOF—Concluded.

## IMPROVEMENTS ON LANDS AND KIND OF LAND THEREOF.

	190	01 '	190	2
COUNTIES.	No.	Amount	No.	Amount
Arapahoe	1,929	\$ 2,159,775	2,290	\$ 2,461,880
Archuleta		19,125		25,272
Baca		17,698		5,328
Bent		52,900		50,948
Boulder	·	581,895		612,045
Chaffee		99,720		79,725
Cheyenne		3,095		3,680
Clear Creek		20,505		19,460
Conejos		219,520		221,404
Costilla		71,691	*	74,812
Custer		155,200		78,365
Delta		240,147		240,998
Dolores		10,300		22,312
Douglas		244,455		280,800
Eagle		46,194		49,115
Elbert		77,270		79,115
El Paso		1,912,250		1,370,620
Fremont	11,169	838,500		774,755
Garfield		239,695		267,180
Gilpin		11,880		11,055
Grand		32,830		29,619
Gunnison		159,660		108,925
Hinsdale		99,150		6,955
Huerfano		140,705		483,019
Jefferson		521,500		552,390
Kiowa		24,690		23,149
Kit Carson	·	13,784		24,720
Lake		425,699		164,665
La Plata		274,944		224,955
Larimer		552,335		663,700
Las Animas		846,445		1,074,120
Lincoln		2,190		31,310
Logan		35,270		43,970
Mesa		216,459		332,158

	1901		19	1902	
COUNTIES.	No.	Amount .	No.	Amount	
Mineral					
Montezuma		163,175		192,805	
Montrose		73,854	,	76,743	
Morgan		62,550		82,065	
Otero		236,680		206,385	
Ouray		39,843		40,960	
Park		289,080		110,065	
Phillips		21,895		19,688	
Pitkin		138,325		242,905	
Prowers		117,275		115,350	
Pueblo		1,284,858		1,453,663	
Rio Blanco	352	81,698	354	77,450	
Rio Grande		153,835		129,025	
Routt		143,495		158,945	
Saguache		277,462		208,255	
San Juan					
San Miguel		43,455		56,230	
Sedgwick		19,380		14,250	
Summit		12,330		13,300	
Teller		48,040		50,290	
Washington		30,070		29,285	
Weld		726,975		658,160	
Yuma		26,820		25,895	
Totals		\$ 14,358,571		\$ 14,454,238	

# IMPROVEMENTS ON LANDS AND KIND OF LAND THEREOF—Concluded.

# IMPROVEMENTS ON PUBLIC LANDS.

1901			1902		
COUNTIES	No.	Amount	No.	Amount	
Arapahoe	343	\$ 58,385			
Archuleta		8,590		\$ 4,160	
Baca		3,950		17,171	
Bent		16,987		13,775	
Boulder '		10,300		10,300	
Chaffee		9,800		17,540	
Cheyenne		3,360		4,720	
Clear Creek		13,000		12,730	
Conejos		7,031		8,832	
Costilla		7,612		2,802	
Custer		7,170		7,540	
Delta		5,783		5,590	
Dolores		3,635		3,990	
Douglas		7,670		20,270	
Eagle		3,915		4,140	
Elbert		12,915		8,130	
El Paso		23,005		25,610	
Fremont		8,120		11,715	
Garfield		40,140		4,665	
Gilpin		152,260		73,755	
Grand		5,020		4,265	
Gunnison		4,715		11,235	
Hinsdale		26,471		19,935	
Huerfano		10,080		14,909	
Jefferson		5,835		5,070	
Kiowa		5,220		2,270	
Kit Carson		5,045		12,740	
Lake					
La Plata		14,069		13,665	
Larimer		21,125		21,332	
Las Animas		43,110		30,615	
Lincoln				3,570	
Logan		5,025	·	4,080	
Mesa		5,634		5,230	
Mineral		6,610		28,628	

in the second second	1901		1902	
COUNTIES	No.	Amount	No.	Amount
Montrose		3,535	·	2,800
Montezuma		8,965		8,110
Morgan		5,280		
Otero		70,805		62,140
Ouray		2,495		1,490
Park		24,162		17,765
Phillips		4,165	· 4	3,845
Pitkin		7,450		5,495
Prowers		7,995		7,765
Pueblo		27,830		27,480
Rio Blanco	68	7,491	81	7,570
Rio Grande		34,290		29,135
Routt		35,770		47,735
Saguache		39,250		35,035
San Juan		5,530	·	3,125
San Miguel		200,425		153,750
Sedgwick		1,705		
Summit		4,925		7,925
Teller		108,910		161,340
Washington		7,450		7,165
Weld				16,730
Yuma		3,220		3,310
Totals'	 	\$ 1,173,235		\$ 1,044,689

# IMPROVEMENTS ON PUBLIC LANDS-Concluded.

# TOWN AND CITY LOTS.

	1901		1902	
COUNTIES	No.	Amount	No.	Amount
Arapahoe	300,798	\$66,171,478	293,608	\$53,753,075
Archuleta	1,171	45,496	1,171	47,432
Baca		154		915
Bent		65,588		67,381
Boulder		956,565		1,318,135
Chaffee		305,110		218,844
Cheyenne	2,545	3,433		3,446
Clear Creek		369,900		493,420
Conejos		96,073		93,717
Costilla		13,220		20,327
Custer		23,400		24,735
Delta		107,341		126,029 -
Dolores		69,213		74,426
Douglas		95,055		90,000
Eagle		22,685		26,035
Elbert		6,615		7,180
El Paso		10,098,550	,	6,223,530
Fremont		950,180		995,090
Garfield		528,465		227,270
Gilpin		8,639		13,934
Grand		6,852		6,197
Gunnison		185,796		116,270
Hinsdale		50,634		53,459
Huerfano		82,500		83,529
Jefferson		487,900		374,195
Kiowa		8,048		• 7,839
Kit Carson		9,486		14,564
Lake		1,026,971		573,670
La Plata		515,741		534,922
Larimer		409,545		472,316
Las Animas		1,249,077		1,195,350
Lincoln		5,270		3,900
Logan		31,580		36,261
Mesa	7,687	694,137		568,036
Mineral		15,897		12,176

	52. " - T	1901	1	902
COUNTIES	No.	Amount	No.	Amount
Montezuma		87,635		89,495
Montrose	3,230	25,564		41,497
Morgan		53,827		60,967
Otero		381,040		330,025
Ouray		207,138		200,341
Park		25,404		24,427
Phillips	1,746	11,297		11,199
Pitkin		190,240		141,215
Prowers		139,430		100,675
Pueblo		6,528,803		7,383,209
Rio Blanco	1,384	32,247	1,384	29,247
Rio Grande		153,300		125,895
Routt		43,945		52,670
Saguache		89,381		33,822
San Juan		79,220		94,026
San Miguel		393,850		327,680
Sedgwick		17,431		10,495
Summit		39,192		37,908
Teller	26,360	1,204,420	27,701	2,166,020
Washington	833	5,759	874	6,659
Weld		501,220		609,015
Yuma		29,335		28,220
Totals		\$94,956,272		\$79,782,312

# TOWN AND CITY LOTS—Concluded.

# IMPROVEMENTS ON TOWN AND CITY LOTS.

	1901		1902	
COUNTIES	No.	Amount	No.	Amount
Arapahoe	34,740	\$ 28,275,617	35,143	\$ 25,804,635
Archuleta		26,760		30,100
Baca		2,700		2,885
Bent		102,885		99,020
Boulder' *	,	1,862,815		1,975,735
Chaffee		758,832		407,964
Cheyenne		6,597		6,362
Clear Creek		668,075		539,095
Conejos		145,709		147,326
Costilla		49,576		47,235
Custer		53,290		54,485
Delta		245,373		248,033
Dolores		73,865		
Douglas		55,450		58,625
Eagle		55,975		64,125
Elbert		24,385		24,140
El Paso		9,167,160		6,383,390
Fremont		744,620		754,990
Garfield		445,010		281,720
Gilpin		1,141,552		876,635
Grand		14,810		15,485
Gunnison		365,195		228,575
Hinsdale		99,794		106,370
Huerfano		177,346		174,843
Jefferson		280,205		241,205
Kiowa		3,374		2,120
Kit Carson		16,302		21,572
Lake		2,037,845		1,060,100
La Plata		493,307		532,629
Larimer		797,840		701,420
Las Animas		1,492,965		1,408,505
Lincoln		8,385		9,770
Logan		63,605		89,135
Mesa		522,433	*	436,814
Mineral		81,810		74,116

	19	1901		1902	
COUNTIES	No.	Amount	No.	Amount	
Montezuma		212,735		221,930	
Montrose		80,740		73,980	
Morgan		71,092	·	96,345	
Otero	· · · · · ·	689,435		• 611,495	
Ouray		350,681		320,620	
Park		75,233		55,589	
Phillips		29,555		28,485	
Pitkin		277,545		206,840	
Prowers		171,535		130,630	
Pueblo		4,244,623		4,660,693	
Rio Blanco	313	68,906	330	68,707	
Rio Grande		234,050		188,165	
Routt	.,	71,900		87,665	
Saguache		82,839		78,100	
San Juan		186,670		228,390	
San Miguel		446,980		412,635	
Sedgwick		37,300		29,280	
Summit		164,245		161,175	
Teller		1,586,035		3,009,645	
Washington		20,745		21,420	
Weld		1,042,545		1,000,785	
Yuma		46,325		49,645	
Totals		\$ 60,553,176		\$ 54,651,378	

## IMPROVEMENTS ON TOWN AND CITY LOTS— Concluded.

# METALLIFEROUS MINING CLAIMS.

	1	901	1902	
COUNTIES.	No.	Amount	No.	Amount
Arapahoe				
Archuleta	99	\$ 550		
Baca				
Bent				
Boulder		416,245		\$ 437,560
Chaffee	11,260	140,785		121,205
Cheyenne				
Clear Creek		559,976	·	449,487
Conejos		8,265		8,240
Costilla	677	10,478	677	12,399
Custer				26,295
Delta				
Dolores		82,365		73,316
Douglas				
Eagle		85,909		85,711
Elbert				
El Paso		8,220	702	4,220
Fremont	1,391	19,620	1,520	22,800
Garfield				
Gilpin		1,089,886		951,905
Grand				
Gunnison		*413,185		260,665
Hinsdale		*107,353		118,520
Huerfano				
Jefferson				
Kiowa				
Kit Carson				
Lake	32,933	1,830,873	32,838	615,705
La Plata		35,100		39,553
Larimer				
Las Animas				
Lincoln				
Logan				
Mesa				
Mineral		125,300	2,159	99,795
				1-

	1	901	1902	
COUNTIES.	No.	Amount	No.	Amount
Montrose				
Montezuma		·		
Morgan				
Otero				
Ouray		239,972		286,834
Park		*186,900 .		169,391
Phillips				
Pitkin		162,715		172,065
Prowers				
Pueblo				
Rio Blanco				
Rio Grande				
Routt		250		500
Saguache		31,246		47,915
San Juan		564,846		424,369
San Miguel	11,063	232,659	11,280	273,180
Sedgwick				
Summit		296,254		316,143
Teller	21,695	4,573,830	32,045	4,680,780
Washington				
Weld				
Yuma				
Totals		\$ 11,222,782		\$ 9,698,553

## METALLIFEROUS MINING CLAIMS-Concluded.

\*Improvements on and Gross, Output from Metalliferous Mining Claims included.

### IMPROVEMENTS ON METALLIFEROUS MIN-ING CLAIMS.

COUNTIES.	1901	1902
Arapahoe		
Archuleta		
Baca		
Bent		
Boulder	\$ 424,660	\$ 472,610
Chaffee	62, 215	48,855
Cheyenne		
Clear Creek	287,330	293,850
Conejos	4,200	6,000
Costilla	1,850	
Custer		85,330
Delta		
Dolores	22,952	92,628
Douglas		
Eagle	23,030	23,255
Elbert		
El Paso		
Fremont	800	1,900
Garfield		
Gilpin		
Grand		
Gunnison		73,930
Hinsdale		107,100
Huerfano		
Jefferson		
Kiowa		
Kit Carson		
Lake	1,272,738	
	8,600	715,330
La Plata	3,000	9,300
Larimer		
Las Animas		
Lincoln		
Logan		
Mesa		
Mineral	66,784	65,964

## IMPROVEMENTS ON METALLIFEROUS MIN-ING CLAIMS—Concluded.

COUNTIES.	1901	1902
Montezuma	10,230	11,050
Montrose		
Morgan		
Otero		
Ouray	184,770	211,160
Park		114,127
Phillips		
Pitkin	59,255	64,425
Prowers		
Pueblo		
Rio Blanco		
Rio Grande		
Routt	3,000	3,700
Saguache	14,698	9,670
San Juan	199,325	222,261
San Miguel	671,705	623,905
Sedgwick		
Summit	256,102	313,995
Teller	1,258,410	1,580,260
Washington		
Weld		
Yuma		
same in the state of the second state		and the second of the second of the second s
Totals	\$ 4,832,654	\$ 5,150,605

## GROSS OUTPUT METALLIFEROUS MINING CLAIMS.

COUNTIES	1901	1902
Arapahoe		
Archuleta		
Baca		
Bent		
Boulder		
Chaffee		
Cheyenne		
Clear Creek	*\$ 177,346	\$ 186,360
Conejos		
Costilla		
Custer	12,500	
Delta		
Dolores	65,543	49,659
Douglas		
Eagle	49,200	27,613
Elbert		
El Paso		
Fremont		
Garfield		
Gilpin		
Grand		
Gunnison		
Hinsdale	83,510	, 70,364
Huerfano		
Jefferson		
Kiowa		
Kit Carson		
Lake	*1,333,818	1,190,400
La Plata	30,710	2,318
Larimer		
Las Animas		
Lincoln		
Logan		
Mesa/		
Mineral	*204,302	325,009

## GROSS OUTPUT METALLIFEROUS MINING CLAIMS—Concluded.

COUNTIES	1901	1902
Montezuma	29,395	7,775
Montrose	·	
Morgan		
Otero		
Ouray	335,080	422,810
Park	22,786	13,261
Phillips		
Pitkin	*452,675	512,160
Prowers		
Pueblo		
Rio Blanco		
Rio Grande		
Routt		
Saguache	23,363	25,907
San Juan	220,959	398,376
San Miguel	*520,526	537,480
Sedgwick		
Summit	62,685	58,987
Teller	3,033,950	4,076,150
Washington		
Weld		
Yuma		
Totals	\$ 6,658,348	\$ 7,904,629

\* Twenty-five per cent.

## MILES OF RAILROADS.

#### BY BOARD OF EQUALIZATION.

	1901		1902	
COUNTIES	No.	Amount	No.	Amount
Arapahoe	12,046	\$ 10,327,908	205	\$ 2,975,490
Archuleta	33	890,570	75	420,451
Baca				
Bent	43	1,142,035	37	666,468
Boulder	1,256	2,559,695		**1,230,097
Chaffee		*3,715,956	162	1,662,250
Cheyenne	72	2,188,190	63	990,943
Clear Creek	29	*343,200	26	231,930
Conejos	81	1,821,465	74	615,882
Costilla		1,520,140	75	620,796
Custer			13	93,196
Delta	33	753,325	33	279,317
Dolores	25	328,170	22	100,514
Douglas		2,460,620	120	1,636,279
Eagle	102	2,064,980	88	1,102,285
Elbert	85	2,048,030	112	1,369,060
El Paso		5,706,747	279	4,017,800
Fremont	192	5,185,425	142	2,340,987
Garfield		4,615,730	133	1,658,075
Gilpin	14	157,010	12	106,290
Grand				
Gunnison	212	3,998,170	172	1,426,657
Hinsdale	10	238,365	9	65,092
Huerfano	152	2,900,380	125	1,223,559
Jefferson	90	956,255	78	655,657
Kiowa	92	2,074,685	. 87	1,085,342
Kit Carson		884,095	60	907,967
Lake	157	2,859,979	94	918,174
La Plata	119	2,331,620	102	735,410
Larimer	68	719,315	56	456,001
Las Animas	267	4,602,285	229	2,782,559
Lincoln	245	1,981,026	74`	1,128,320
Logan	146	4,065,315	134	1,471,612
Mesa	77	3,805,257		1,256,393

## MILES OF RAILROADS-Concluded.

### BY BOARD OF EQUALIZATION.

	1901		1902	
COUNTIES	No.	Amount	No.	Amount
Mineral	21	487,970	18	**156,782
Montrose	58	1,304,260	52	475,570
Montezuma	67	864,605	. 63	330,463
Morgan	101	2,836,565	91	1,527,057
Otero	134	3,413,035	106	1,736,476
Ouray	50	892,580	42	298,284
Park	167	1,867,955	154	1,219,785
Phillips	40	1,058,500	36	242,267
Pitkin	118	1,491,285	99	784,235
Prowers	44	1,186,965	38	694,810
Pueblo	346	7,330,095	196	3,305,216
Rio Blanco				
Rio Grande	42	960,205	41	365,863
Routt				
Saguache	102	2,302,690	110	861,635
San Juan		475,992		**217,828
San Miguel	55	707,800	49	252,268
Sedgwick	37	1,138,005	32	495,480
Summit	79	1,157,010	69	488,894
Teller	. 81	3,440,655	113	1,347,774
Washington	45	1,197,290	40	796,189
Weld	265	7,237,880	238	3,207,974
Yuma	43	1,173,490	41	824,345
Totals	17,451	\$121,770,775	4,519	\$55,860,048

\*Other railroad property and telegraph lines included.

\*\*Other railroad property and telegraph lines included; also telephone lines.

# OTHER RAILROAD PROPERTY.

	1901		1902	
COUNTIES	No.	Amount	No.	Amount
Arapahoe		\$ 15,900		\$ 49,165
Archuleta		8,203 "		3,704
Baca				
Bent				8,572
Boulder		76,946		
Chaffee				29,404
Cheyenne	72	55,503		12,711
Clear Creek				2,400
Conejos		19,765		12,706
Costilla				234
Custer				23,692
Delta		5,723		
Dolores				
Douglas				30,838
Eagle		30,799		20,704
Elbert		87,734		19,233
El Paso		186,686		
Fremont		52,655		20,954
Garfield		63,537		28,129
Gilpin		7,217		1,063
Grand				
Gunnison		67,539		18,122
Hinsdale		3,219		
Huerfano		, 387,399		11,917
Jefferson		40,406		10,055
Kiowa		71,551	•	19,599
Kit Carson				15,477
Lake		39,035	•	32,433
La Plata		20,166		4,826
Larimer		32,547		8,200
Las Animas	267	119,870		47,586
Lincoln		19,999		19,208
Logan		120,444		
Mesa		2,520		156,823
Mineral		855		

	1901		1902	
COUNTIES	No.	Amount	No.	Amount
Montezuma		14,181		4,785
Montrose				
Morgan		92,486		17,636
Otero		74,147		33,718
Ouray	29	7,322		
Park		81,277		16,849
Phillips	40	35,075		3,274
Pitkin		34,460		
Prowers		21,769		16,047
Pueblo		157,011		63,398
Rio Blanco				
Rio Grande		10,380		
Routt				
Saguache		24,985		3,773
San Juan		470		
San Miguel				
Sedgwick	37	29,050		5,549
Summit		31,886		3,204
Teller		25,562		13,331
Washington		49,311		12,362
Weld		218,076		41,838
Yuma				
· · · ·				
Totals		\$ 2,443,666		\$ 843,525

# OTHER RAILROAD PROPERTY-Concluded.

## MILES OF TELEGRAPH LINES.

	19	1901		1902	
COUNTIES.	No.	Amount	No.	Amount	
Arapahoe		\$ 55,089		\$ 47,900	
Archuleta		2,825		2,535	
Baca					
Bent	73	18,360		16,708	
Boulder		4,375			
Chaffee				25,462	
Cheyenne	63	20,835		16,035	
Clear Creek				1,840	
Conejos		10,015	74	9,055	
Costilla		9,310	75	8,365	
Custer				820	
Delta				3,865	
Dolores		1,645		1,665	
Douglas		42,790		39,807	
Eagle		12,375		11,050	
Elbert	85	17,215		14,230	
El Paso		69,550		66,270	
Fremont		20,840		21,226	
Garfield		17,450		18,933	
Gilpin		1,035		1,055	
Grand					
Gunnison	156	16,645		*21,300	
Hinsdale		845		855	
Huerfano		21,710		22,384	
Jefferson	69	9,305		8,490	
Kiowa	87	13,620		13,854	
Kit Carson				9,515	
Lake	60	16,135		13,440	
La Plata		11,760	102	11,190	
Larimer		4,055		4,475	
Las Animas	366	35,840		38,760	
Lincoln				13,252	
Logan		4,195		4,525	
Mesa		14,075		15,680	
Mineral		1,880		20,000	

	1901		1902	
COUNTIES.	No.	Amount	No.	Amount
Montezuma		7,665		6,775
Montrose	61	5,785	61	5,845
Morgan	46	2,255		2,845
Otero		32,135		30,531
Ouray		5,860	24	5,065
Park		22,205	175	20,605
Phillips				
Pitkin				*19,405
Prowers	308	19,220		16,439
Pueblo	434	56,620		54,985
Rio Blanco				
Rio Grande		3,760		
Routt				
Saguache		11,285		13,171
San Juan				
San Miguel	49	5,265	49	5,100
Sedgwick	37	5,215		4,780
Summit	65	8,135	66	7,560
Teller	400	15,625	214	14,213
Washington	45	370		335
Weld		27,585	586	27,745
Yuma				
Totals		\$ 682,759		\$ 719,939

# MILES OF TELEGRAPH LINES-Concluded.

\*Includes telephone lines

### MILES OF TELEPHONE LINES.

	1901		1902	
COUNTIES.	No.	Amount	No.	Amount
Arapahoe	10,550	\$ 490,035		\$ 628,085
Archuleta	45	2,000		
Baca				
Bent	46	3,790		5,989
Boulder	842	39,125		
Chaffee				13,374
Cheyenne				
Clear Creek				• 10,483
Conejos			26	3,186
Costilla	17	350		1,494
Custer	109	5,065		5,592
Delta	103	4,790	103	7,273
Dolores				
Douglas	760	35,325	51	15,346
Eagle	13	635		6,439
Elbert				
El Paso		135,775		122,530
Fremont	467	21,710		16,476
Garfield		9,225		15,278
Gilpin	271	12,605		7,845
Grand				
Gunnison				
Hinsdale		400		400
Huerfano	116	5,425		5,340
Jefferson	418	19,460	419	14,733
Kiowa				
Kit Carson				
Lake	644	29,955		18,539
La Plata		18,750	·	11,298
Larimer	492	22,865		34,750
Las Animas	505	29,205		25,371.
Lincoln				
Logan	150	6,975	`	
Mesa	224	10,415	*	15,731
Mineral				

	1901		1902	
COUNTIES.	No.	Amount	No.	Amount
Montrose	58	2,705		7,025
Montezuma			·	
Morgan	134	6,240	134	11,266
Otero	310	14,415		16,016
Ouray	130	6,060	190	8,584
Park	126	5,865	63	6,944
Phillips				
Pitkin	171	7,970		
Prowers				
Pueblo	1,168	54,285		76,387
Rio Blanco	35	1,650	35	1,482
Rio Grande				1,520
Routt				8,735
Saguache				5,321
San Juan	57	2,205		
San Miguel				4,455
Sedgwick				
Summit	205	9,530	205	-8,746
Teller	1,549	71,945	1,549	43,600
Washington	19	885		1,045
Weld	560	26,015	910	32,508
Yuma				
Totals		\$ 1,113,650		\$ 1,219,186

## MILES OF TELEPHONE LINES-Concluded.

## AVERAGE VALUE OF MERCHANDISE.

COUNTIES	1901	1902
Arapahoe	*\$ 8,991,985	\$ 7,133,990
Archuleta	25,045	24,375
Baca	7,912	5,835
Bent	25,220	24,900
Boulder '	*397,545	435,370
Chaffee	151,283	108,390
Cheyenne	2,420	2,550
Clear Creek	155,365	94,110
Conejos	92,676	87,910
Costilla	59,735	48,350
Custer	18,532	21,085
Delta	136,042	134,165
Dolores	25,191	26,781
Douglas	30,685	* 28,905
Eagle	38,475	39,310
Elbert	18,720	20,290
El Paso	*1,573,750	988,740
Fremont,.	164,965	162,700
Garfield	165,360	149,415
Gilpin	241,026	196,875
Grand	7,950	8,070
Gunnison	176,670	80,520
Hinsdale	25,200	27,233
Huerfano	168,406	170,968
Jefferson	76,185	69,410
Kiowa	3,694	7,150
Kit Carson	15,050	25,690
Lake	891,820	383,175
La Plata	292,569	264,305
Larimer	265,185	203,240
Las Animas	*640,687	553,310
Lincoln	29,380	20,800
Logan	36,273	42,911
Mesa	168,485	` 185,710
Mineral	52,420	38,228
Montezuma	91,605	97,695

COUNTIES	1901	1902
Montrose	59,180	62,544
Morgan	59,090	*63,805
Otero	171,545	225,220
Ouray	143,838	110,830
Park	33,400	24,120
Phillips	10,655	10,070
Pitkin	120,850	101,645
Prowers	58,725	61,745
Pueblo	908,279	*2,114,397
Rio Blanco	37,846	53,906
Rio Grande	104,995	86,350
·Routt	80,720	91,985
Saguache	72,205	72,130
San Juan	87,250	95,352
San Miguel	252,455	204,180
Sedgwick	16,593	11,150
Summit	57,812	59,901
Teller	862,930	1,384,670
Washington	14,150	11,336
Weld	* 321,185	*315,935
Yuma	25,195	25,890
Totals	\$ 18,762,409	\$ 17,099,622

## AVERAGE VALUE OF MERCHANDISE-Concluded.

\*Average amount of capital employed in manufactures included.

234.

### AVERAGE AMOUNT CAPITAL EMPLOYED IN MANUFACTURES.

COUNTIES	1901	1902
Arapahoe		
Archuleta	\$ 11,550	\$ 20,500
Baca		
Bent		
Boulder		
Chaffee		
Cheyenne		
Clear Creek	5,900	4,875
Conejos	4,825	
Costilla	26,200	26,200
Custer	2,315	2,200
Delta	9,800	8,382
Dolores	8,850	14,650
Douglas	6,450	6,200
Eagle		
Elbert		
El Paso		218,520
Fremont	38,650	235,160
Garfield		
Gilpin	7,150	3,550
Grand	1,860	1,850
Gunnison	38,800	25,035
Hinsdale	950	1,550
Huerfano		
Jefferson	44,815	37,800
Kiowa	·	
Kit Carson	2,900	
Lake	132,425	67,080
La Plata	75,800	61,450
Larimer	17,160	30,220
Las Animas		
Lincoln		
Logan		·
Mesa	173,000	47,890
Mineral	4,710	5,160

## AVERAGE AMOUNT CAPITAL EMPLOYED IN MANUFACTURES—Concluded.

COUNTIES	1901	1902
Montezuma	17,955	14,325
Montrose	17,600	18,310
Morgan	725	
Otero	560,310	427,780
Ouray	100	2,000
Park	10,480	7,065
Phillips		
Pitkin		2,295
Prowers		
Pueblo	1,050,555	
Rio Blanco	5,500	
Rio Grande	8,065	2,300
Routt		
Saguache	350	• ••••••
San Juan	1,000	2,950
San Miguel		
Sedgwick		
Summit		1,000
Teller	179,595	248,000
Washington	675	675
Weld		
Yuma		
Totals	\$ 2,467,020	\$ 1,514,972

#### HORSES.

	1901		1902	
COUNTIES	No.	Amount	No.	Amount
Arapahoe	22,696	\$ 674,085	22,073	\$ 538,505
Archuleta	1,233	31,090	1,174	37,941
Baca	2,330	32,930	2,912	36,645
Bent	2,524	57,183	2,637	54,403
Boulder	6,835	173,620	7,140	209,345
Chaffee	1,499	35,530	1,595	32,510
Cheyenne	1,088	12,906	1,182	17,280
Clear Creek	745	27,310	738	23,065
Conejos	3,839	62,974	3,631	63,092
Costilla	2,718	- 42,590	2,302	38,544
Custer	1,859	36,685	1,887	34,940
Delta	4,816	97,679	4,153	105,020
Dolores	194	4,376	328	7,680
Douglas	2,499	65,705	2,479	78,680
Eagle	1,897	43,286	2,100	49,100
Elbert	3,050	49,575	2,897	57,885
El Paso	6,958	188,910	6,793	185,620
Fremont	3,230	70,205	4,432	67,225
Garfield	2,858	92,670	3,445	90,305
Gilpin	692	25,200	627	22,865
Grand	1,790	33,528	1,785	35,864
Gunnison	2,468	58,065	2,431	41,120
Hinsdale	329	8,072	410	9,014
Huerfano	3,199	68,383	2,324	75,855
Jefferson	5,301	125,495	5,299	108,315
Kiowa	1,589	19,937	1,305	21,205
Kit Carson	2,790	43,208	3,702	57,299
Lake	1,500	76,572	1,451	37,520
La Plata	1,888	56,461	2,001	61,000
Larimer	10,555	263,605	11,075	229,532
Las Animas	8,637	178,665	9,858	206,145
Lincoln	1,389	13,890	1,618	34,800
Logan	5,209	75,670	5,192	96,341
Mesa	4,587	80,146	5,377	136,607
Mineral	663	14,670	762	13,976

## HORSES-Concluded.

		190	01	1902	
	COUNTIES	No.	Amount	No.	Amount
Montrose		3,302	69,500	3,740	79,470
Montezum	1a	1,895	46,598	2,330	55,975
Morgan .		4,029	87,367	4,933	98,459
Otero		7,631	177,040	9,119	169,030
Ouray		1,226	26,204	1,221	28,585
Park		2,527	42,755	2,387	29,225
Phillips .		1,974	33,015	1,895	40,740
Pitkin		1,504	36,505	1,652	40,350
Prowers .		3,836	85,665	4,977	99,535
Pueblo		6,838	193,618	7,483	220,329
Rio Blan	co	3,083	58,709	4,782	61,568
Rio Gran	de	3,697	97,960	2,840	79,320
Routt		8,722	172,915	13,758	257,750
Saguache		5,260	93,007	4,863	87,279
		182	4,310	242	6,525
San Migu	el	1,744	41,275	1,788	45,630
Sedgwick		1,079	24,069	1,257	16,542
Summit		778	21,035	700	19,710
Teller		2,544	68,635	2,174	63,800
	on	2,017	42,299	2,157	41,235
		15,010	423,315	15,739	443,775
		2,213	50,435	2,712	56,665
Totals		206,545	\$4,837,107	221,864	\$4,956,740

X

## MULES.

	1901		1902	
COUNTIES.	No.	Amount	No.	Amount
Arapahoe	554	\$ 18,165	486	\$ 11,635
Archuleta	63	1,490	61	1,935
Baca	75	1,525	77	1,670
Bent	128	3,913	125	3,385
Boulder	308	8,335	290	9,310
Chaffee	46	1,060	39	900
Cheyenne	26	318	11	165
Clear Creek		670	19	510
Conejos	65	1,230	83	1,433
Costilla	99	2,055	93	2,137
Custer	24	505	. 23	390
Delta	135	3,340	137	4;005
Dolores	28	710	22	520
Douglas	63	2,110	55	1,850
Eagle	18	325	27	870
Elbert	108	2,050	82	2,050
El Paso	301	13,050	270	8,160
Fremont	59	1,510	132	4,780
Garfield	72	2,745	54	1,735
Gilpin	18	590	20	695
Grand	15	290	10	205
Gunnison	91	5,938	97	2,910
Hinsdale	65	752	11	525
Huerfano	219	12,869	238	10,445
Jefferson	119	2,590	132	2,395
Kiowa	21	445	27	540
Kit Carson	21	365	31	535
Lake	*74	2,238	46	615
La Plata	98	3,310	114	3,615
Larimer	265	8,650	269	6,996
Las Animas	688	21,785	683	32,840
Lincoln	21	220	11	240
Logan	136	2,275	84	1,549
Mesa	157	3,353	184	4,705
Mineral	35	820	29	452

## MULES—Concluded.

	1901		1902	
COUNTIES.	No.	Amount	No.	Amount
Montezuma	125	2,975	142	4,230
Montrose	25	841	39	1,100
Morgan	91	2,980	108	3,150
Otero	397	12,170	482	14,320
Ouray	114	3,526	75	2,030
Park	27	340	32	325
Phillips	22	310	28	550
Pitkin	67	1,690	103	2,765
Prowers	315	9,230	410	10,460
Pueblo	298	11,924	329	17,270
Rio Blanco	35	635	37	714
Rio Grande	96	4,155	75	2,615
Routt	45	1,340	81	1,985
Saguache	163	4,086	165	3,809
San Juan	47	710	50	1,150
San Miguel	280	7,025	227	5,215
Sedgwick	18	455	15	377
Summit	15	265	10	170
Teller	152	4,740	115	3,160
Washington	23	705	23	445
Weld	461	20,455	553	21,970
Yuma	26	870	53	1,520
Totals	7,057	\$ 223,023	7,224	\$ 226,032

\*Asses included.

#### 1901 1902 COUNTIES No. Amount No. Amount Arapahoe ..... Archuleta ..... 132 \$ 296 100 \$ 225 Baca .... 2 70 2 60 Bent ..... Boulder ..... Chaffee ..... Cheyenne ..... Clear Creek..... 65 665 77 770 Conejos ..... Costilla ..... 50 200 20 40 Custer ..... Delta ..... Dolores ..... Douglas ..... Eagle ..... 3 30 Elbert ..... El Paso..... Fremont ..... Garfield ..... Gilpin ..... Grand ..... Gunnison ..... 299 897 271 470 Hinsdale ..... 85 425 Huerfano ..... 5 209 12 625 Jefferson ..... Kiowa ..... Kit Carson..... 11 22 Lake ..... La Plata..... 8 27 Larimer ..... 15 855 Las Animas..... Lincoln ..... Logan ..... Mesa ..... 1 150 Mineral .....

ASSES.

241

# ASSES—Concluded.

	1901		1902		
COUNTIES	No.	Amount.	No.	Amount.	
Montezuma			189	505	
Montrose					
Morgan					
Otero					
Ouray	161	735			
Park	68	274	71	213	
Phillips					
Pitkin					
Prowers					
Pueblo					
Rio Blanco					
Rio Grande					
Routt					
Saguache	1	5			
San Juan	60	300	177	885	
San Miguel	152	1,210	63	475	
Sedgwick					
Summit	50	250	47	235	
Teller					
Washington					
Weld					
Yuma					
Totals	1,064	\$ 6,146	1,133	\$ 4,977	

## CATTLE.

		1901	1	902
COUNTIES	No.	Amount	No.	Amount
Arapahoe	62,053	\$ 1,196,415	67,080	\$ 975,750
Archuleta	5,905	95,203	11,296	159,487
Baca	36,830	608,679	43,289	678,336
Bent	12,334	239,627	19,191	293,755
Boulder	13,915	271,165	18,077	327,780
Chaffee	5,697	82,450	6,070	66,487
Cheyenne	16,189	240,622	10,960	164,585
Clear Creek	698	13,940	775	14,745
Conejos	10,321	153,254	9,902	' 150,336
Costilla	9,628	122,700	15,734	197,524
Custer	10,642	160,595	12,246	184,160
Delta	17,227	293,758	17,800	290,977
Dolores	1,779	32,474	2,678	48,626
Douglas	14,733	271,195	16,382	315,545
Eagle	13,918	210,067	15,816	249,304
Elbert	18,182	274,430	19,436	293,135
El Paso	22,337	415,215	27,014	443,460
Fremont	13,429	214,160	14,094	226,520
Garfield	26,833	536,590	24,696	335,340
Gilpin	464	8,720	459	8,550
Grand	14,756	234,679	15,383	224,160
Gunnison	18,706	339,594	20,362	291,150
Hinsdale	2,800	42,370	1,389	21,369
Huerfano	12,495	207,189	15,216	235,320
Jefferson	13,682	261,480	13,527	217,205
Kiowa	18,644	268,718	18,571	272,267
Kit Carson	17,874	265,336	27,701	415,954
Lake	1,058	39,930	1,113	19,070
La Plata	8,638	156,994	9,688	138,432
Larimer	53,735	891,655	60,484	641,972
Las Animas	33,180	664,155	34,251	616,460
Lincoln	16,652	238,570	18,937	272,760
Logan	35,057	519,830	34,483	502,500
Mesa	20,453	328,939	24,214	316,108
Mineral	2,147	35,710	1,839	22,552

## CATTLE—Concluded.

	1	1901		902
COUNTIES	No.	Amount	No.	Amount
Montrose	17,393	234,075	21,397	316,765
Montezuma	6,369	107,097	9,167	150,026
Morgan	20,436	328,986	21,239	307,388
Otero	29,174	467,125	33,441	436,885
Ouray	5,441	84,906	5,386	85,135
Park	15,266	244,256	18,173	204,592
Phillips	11,932	185,085	12,123	179,090
Pitkin	5,168	89,895	5,809	83,255
Prowers	26,052	388,110	35,603	404,195
Pueblo	38,507	700,821	33,566	652,745
Rio Blanco	41,487	555,634	44,706	582,424
Rio Grande	8,140	133,640	8,822	119,305
Routt	69,096	1,131,805	79,855	1,362,510
Saguache	25,731	393,198	27,387	421,206
San Juan	214	3,030	653	10,095
San Miguel	8,847	173,660	9,334	141,735
Sedgwick	7,885	133,920	10,693	101,012
Summit	1,821	36,886	2,239	37,175
Teller	4,942	91,750	5,457	125,970
Washington	18,269	321,499	18,422	289,184
Weld	49,405	830,094	51,178	792,190
Yuma	17,353	288,740	21,926	343,915
Totals	1,011,918	\$ 16,860,620	1,126,729	\$ 16,778,478

### SHEEP.

	1901		1902	
COUNTIES	No.	Amount	No.	Amount
Arapahoe	95,346	\$ 223,075	85,357	\$ 167,710
Archuleta	69,524	139,048	92,075	184,150
Baca,	25,800	51,600	28,162	56,324
Bent	44,572	92,591	30,928	61,930
Boulder	2,596	5,760	3,947	14,095
Chaffee	14	40		
Cheyenne	9,820	24,000	11,175	22,350
Clear Creek			4,300	10,750
Conejos	69,319	88,956	47,322	61,692
Costilla	22,281	29,012	17,423	22,899
Custer	38	90	39	80
Delta	4,012	12,029	3.764	10,093
Dolores	1,400	3,500	509	1,273
Douglas			2	5
Eagle	44,540	89,085	31,170	63,740
Elbert	28,728	57,460	23,183	46,410
El Paso	22,875	53,540	32,604	65,220
Fremont				
Garfield	30	100	30	100
Gilpin				
Grand	221	513	252	625
Gunnison	14,474	43,561	11,206	20,085
Hinsdale			4,800	7,200
Huerfano	46,800	71,176	47,646	71,342
Jefferson	3,754	9,410	3,827	8,525
Kiowa	4,550	8,662	5,080	8,026
Kit Carson	10,938	25,102	11,754	24,865
Lake	*319	841	338	565
La Plata	7,752	19,405	10,494	20,988
Larimer	14,984	31,190	11,932	15,324
Las Animas	112,168	239,475	135,807	253,635
Linçoln	61,700	123,400	76,950	153,900
Logan	16,627	33,250	15,557	25,560
Mesa	. 3,813	9,557	2,141	5,328
Mineral				

## SHEEP—Concluded.

	190	1901		)2
COUNTIES	No.	Amount	No.	Amount
Montezuma	46,522	112,140	46,431	88,550
Montrose	5,960	11,484	5,462	8,881
Morgan	58,090	145,430	57,351	95,346
Otero	28,496	70,755	23,793	42,595
Ouray	7,630	17,835	20	80
Park	19,640	49,102	18,595	35,335
Phillips	7,503	16,354	9,703	15,700
Pitkin	23	65	30,850	77,145
Prowers	14,459	30,135	12,400	18,600
Pueblo	11,036	26,330	8,305	17,649
Rio Blanco	15	53	20	50
Rio Grande	18,382	32,765	28,062	39,875
Routt	11,932	29,830	11,305	28,265
Saguache	36,118	63,248	36,598	54,881
San Juan			11,752	17,628
San Miguel	4,234	9,980	4,648	9,195
Sedgwick	3,931	10,128	3,000	3,750
Summit	132	329	100	150
Teller	4,004	10,010	4,101	10,440
Washington	13,547	34,220	8,629	17,075
Weld	85,456	204,935	85,112	158,865
Yuma	4,139	11,385	4,305	8,610
Totals	1,120,244	\$2,371,921	1,160,316	\$2,153,454

\*Swine included.

### SWINE.

	1901		1902	
COUNTIES	No.	Amount	No.	Amount
Arapahoe	6,789	\$ 31,050	6,546	\$ 22,960
Archuleta	69	207	108	541
Baca	113	347	97	272
Bent	464	1,304	466	1,090
Boulder	672	2,785	816	3,395
Chaffee	407	1,294	382	1,339
Cheyenne	11	33	9	27
Clear Creek				
Conejos	599	1,767	533	1,620
Costilla	283	988	356	1,201
Custer	154	530	142	395
Delta	957	2,483	824	2,923
Dolores			9	45
Douglas	506	2,590	630	3,580
Eagle	103	545	157	792
Elbert	219	720	162	740
El Paso	1,023	2,465	1,068	4,470
Fremont	356	1,205	260	820
Garfield	478	1,600	279	1,085
Gilpin				
Grand	48	144	50	150
Gunnison	89	440	65	215
Hinsdale			10	65
Huerfano	392	1,366	347	1,067
Jefferson	689	2,255	719	2,050
Kiowa			6	30
Kit Carson	237	823	276	811
Lake				
La Plata	286	1,111	311	928
Larimer	867	3,465	1,379	3,872
Las Animas	398	1,528	481	1,965
Lincoln	76	270	50	180
Logan	365	1,057	389	1,009
Mesa	1,129	3,349	862	3,750
Mineral	3	10	4	12

## SWINE—Concluded.

	19	901	190	02
COUNTIES	No.	Amount	No.	Amount
Montezuma	425	1,435	349	1,565
Montrose	951	2,265	616	1,738
Morgan	3,768	11,333	4,833	14,499
Otero	2,048	7,180	2,802	7,255
Ouray	63	226	43	147
Park	62	233	39	137
Phillips	361	1,083	223	669
Pitkin	119	405	193	605
Prowers	637	1,800	375	1,125
Pueblo	1,257	4,602	1,006	5,136
Rio Blanco	155	510	125	364
Rio Grande	1,378	7,650	3,019	11,902
Routt	301	1,260	283	1,375
Saguache	672	3,024	779	3,030
San Juan				
San Miguel	103	295	114	490
Sedgwick	237	931	139	390
Summit	32	110	17	85
Teller	85	330	46	170
Washington	296	1,076	259	829
Weld	3,459	14,790	2,750	13,360
Yuma	860	2,960	509	1,600
A Contraction of the second se				
Totals	35,051	\$ 131,229	36,312	\$ 129,870

### GOATS.

	1901		1902	
COUNTIES	No.	Amount	No.	Amount
Arapahoe				
Archuleta	598	\$ 720	245	\$ 487
Baca				
Bent				
Boulder				
Chaffee				
Cheyenne				
Clear Creek				
Conejos				
Costilla	1,252	1,644	1,051	1,370
Custer				
Delta				
Dolores				
Douglas				
Eagle				
Elbert				
El Paso				
Fremont				
Garfield				
Gilpin				
Grand				
Gunnison				
Hinsdale				
Huerfano	1,002	1,866	1.364	2,016
Jefferson				
Kiowa				
Kit Carson			7	13
Lake				
La Plata			1,705	1,705
Larimer				
Las Animas	8,125	12,119	9,311	14,130
Lincoln				
Logan			160	280
Mesa	281	703		200
Mineral				
anitoral				

# GOATS-Concluded.

	19	01	190	2
COUNTIES	No.	Amount	No.	Amount
Montrose				
Montezuma				
Morgan				
Otero			• •••••	
Ouray				
Park				
Phillips				
Pitkin				
Prowers				
Pueblo				
Pueblo				
Rio Blanco	90	248	71	177
Rio Grande				
Routt				
Saguache	530	724		
San Juan				
San Miguel				
Sedgwick				
Summit				
Teller	5	110		
Washington				
Weld				
Yuma				
Totals	11,883	\$ 18,134	13,914	\$ 20,178

## ALL OTHER ANIMALS.

		1901	19	002
COUNTIES	No.	Amount	No.	Amount
Arapahoe	1,534	\$ 8,420	457	\$ 4,045
Archuleta				
Baca				
Bent	1	100		60
Boulder	54	1,940	92	690
Chaffee	55	285	57	340
Cheyenne				
Clear Creek				115
Conejos	* 355	976	265	676
Costilla				
Custer	5	30	11	25
Delta	2,565	5,263	37	149
Dolores	67	350	76	380
Douglas	1	5	41	1,165
Eagle			56	125
Elbert				
El Paso	177	1,080	303	1,690
Fremont	38	205	28	35
Garfield				
Gilpin				
Grand				
Gunnison				40
Hinsdale	25	110		
Huerfano				
Jefferson	69	1,225	22	300
Kiowa				
Kit Carson		115		
Lake				
La Plata	576	728		
Larimer			37	356
Las Animas				
Lincoln				
Logan	7	520		
Mesa	91	404	981	2,679
Mineral	2	8		2,010
	-	0		

	1901		1902	
COUNTIES	No.	Amount	No.	Amount
Montezuma	116	265		
Montrose	52	440	490	610
Morgan				
Otero	146	1,360		
Ouray			165	645
Park				
Phillips	22	205		
Pitkin	56	160	32	110
Prowers	10	900	14	1,600
Pueblo		2,015		7,969
Rio Blanco			9	180
Rio Grande				
Routt	83	830	108	1,085
Saguache			1,090	1,439
San Juan			600	600
San Miguel				
Sedgwick				
Summit	·			
Teller	200	70		
Washington				
Weld				
Yuma	1	20		
Maria Carlana -				
Totals	6,308	\$ 28,029	4,971	\$ 27,108

## ALL OTHER ANIMALS—Concluded.

### MUSICAL INSTRUMENTS.

	1901		1902	
COUNTIES	No.	Amount	No.	Amount
Arapahoe	11,566	\$ 1,160,425	11,304	\$ 844,845
Archuleta	18	800	43	4,384
Baca,	20	303	19	268
Bent	45	2,019	27	910
Boulder	987	50,555	1,083	61,990
Chaffee	293	21,195	287	17,230
Cheyenne	15	440	15	612
Clear Creek		11,925		10,245
Conejos	156	4,265	162	3,999
Costilla	53	1,924	48	1,857
Custer	85	2,930	82	3,325
Delta	205	12,262	252	13,190
Dolores	26	1,265	35	1,798
Douglas	101	4,625	99	3,910
Eagle	76	4,650	75	6,120
Elbert	14	1,190		1,220
El Paso	1,198	123,260	1,579	91,940
Fremont	396	18,890	435	22,105
Garfield	93	6,875	77	4,650
Gilpin	116	8,900	114	8,445
Grand	51	778	37	777
Gunnison	158	12,140	207	8,070
Hinsdale	31	2,139	45	3,655
Huerfano	128	7,189	139	7,650
Jefferson	366	14,750	435	13,880
Kiowa	38	760	47	603
Kit Carson	95	1,070	95	2,186
Lake	678	105,589	710	49,000
La Plata	188	13,277	215	13,790
Larimer	574	30,400	759	25,504
Las Animas	284	21,985	343	27,005
Lincoln	26	750	21	930
Logan	148	4,715	161	5,715
Mesa	329	16,715	451	24,676
Mineral	66	3,758		3,504

	1901		1902	
COUNTIES	No.	Amount	No.	Amount
Montezuma	142	6,305	169	7,145
Montrose	68	4,829	83	4,961
Morgan	73	2,720	132	4,520
Otero	422	21,380	489	20,120
Ouray	133	13,172	111	6,890
Park	106	5,067	107	4,278
Phillips	31	685	25	650
Pitkin	308	19,380	334	17,990
Prowers	42	5,435	38	3,800
Pueblo	1,161	61,162	1,258	65,585
Rio Blanco	55	3,155	47	2,783
Rio Grande	168	13,910	142	7,565
Routt	111	3,770	118	4,200
Saguache	127	8,510	131	8,245
San Juan	55	4,155	84	6,560
San Miguel	65	7,245	58	5,555
Sedgwick	44	2,870	19	485
Summit	70	5,350	74	5,725
Teller	633	47,105	617	89,595
Washington	57	2,945	65	3,030
Weld	702	35,710	739	28,325
Yuma	46	1,835	45	1,255
Totals	23,242	\$ 1,951,408	24,286	\$ 1,589,250

# MUSICAL INSTRUMENTS-Concluded.

### CLOCKS AND WATCHES.

	1901		1902	
COUNTIES	No.	Amount	No.	Amount
Arapahoe	9,307	\$ 210,550	11,120	\$ 173,945
Archuleta	126	863	99	579
Baca	57	275	74	342
Bent	· 157	847	86	485
Boulder	1,272	9,330	974	10,245
Chaffee	603	7,216	511	5,277
Cheyenne	40	317	39	273
Clear Creek		1,915		1,610
Conejos	519	2,669	390	2,087
Costilla	125	688	79	341
Custer	42	514	34	440
Delta	201	1,521	258	1,663
Dolores	54	684	82	906
Douglas	166	1,670	116	1,200
Eagle	83	784	101	943
Elbert		620		785
El Paso	1,754	32,480	1,851	25,100
Fremont	319	3,845	243	2,790
Garfield	95	1,085	68	500
Gilpin	4	185		170
Grand	96	366	27	129
Gunnison /	299	4,180	362	4,095
Hinsdale	40	547		741
Huerfano	258	2,166	349	2,545
Jefferson	333	3,550	303	2,950
Kiowa	74	703	82	424
Kit Carson	- 212	606	215	840
Lake	1,419	23,225	958	11,115
La Plata	415	4,979	441	4,990
Larimer	448	5,350	935	6,124
Las Animas	673	8,239	564	7,195
Lincoln	21	125	9.	100
Logan	146	980	307	1,357
Mesa	594	5,614	1,081	10,026
Mineral	137	1,165		753

	19	001	190	)2
COUNTIES	No.	Amount	No.	Amount
Montrose	238	2,205	262	2,225
Montezuma	46	338	44	612
Morgan	62	- 405	156	850
Otero	567	7,160	601	4,615
Ouray	215	3,279	201	2,090
Park	407	3,143	404	2,495
Phillips	32	243	25	230
Pitkin	237	3,550	229	3,355
Prowers	20	420		
Pueblo	2,630	24,191	2,683	24,836
Rio Blanco	108	1,057	157	1,103
Rio Grande	180	2,060	132	1,515
Routt	182	1,495	143	1,305
Saguache	242	2,307	280	2,430
San Juan	39	855	53	1,037
San Miguel	77	1,880	78	1,995
Sedgwick	36	320	13	77
Summit	65	910	65	883
Teller	339	7,595	358	10,350
Washington	78	590	79	580
Weld	774	7,365	506	3,950
Yuma	48	540	41	445
Totals	26,711	\$ 411,761	28,268	\$ 350,043

# CLOCKS AND WATCHES-Concluded.

## JEWELRY, GOLD AND SILVER PLATE, DIAMONDS AND OTHER PRECIOUS STONES.

COUNTIES	1901	1902
Arapahoe	\$360,530	\$267,605
Archuleta	375	105
Baca!		
Bent		
Boulder	3,245	3,010
Chaffee	1,835	1,100
Cheyenne		
Clear Creek	1,790	725
Conejos	815	630
Costilla	.510	10
Custer	265	
Delta	145	290
Dolores	150	85
Douglas	255	180
Eagle	105	. 50
Elbert		
El ' Paso	60,130	52,330
Fremont	1,890	1.345
Garfield	155	400
Gilpin	735	1,550
Grand		
Gunnison	600	245
Hinsdale	845	
Huerfano	70	120
Jefferson	1,460	1,095
Kiowa		
Kit Carson		10
Lake	25,684	8,205
La Plata	2,458	1,829
Larimer	980	340
Las Animas	4,835	4,710
Lincoln		30
Logan		15
Mesa	590	1,070
Mineral	370	268

## JEWELRY, GOLD AND SILVER PLATE, DIAMONDS AND OTHER PRECIOUS STONES—Concluded.

COUNTIES	1901	1902
Montezuma	1,090	190
Montrose	11	
Morgan		
Otero	910	590
Ouray	2,205	1,065
Park	890	875
Phillips	50	50
Pitkin	2,055	2,110
Prowers		
Pueblo	9,078	10,808
Rio Blanco	28	35
Rio Grande	225	510
Routt		
Saguache	20	- 20
San Juan	1,310	1,565
San Miguel	1,345	1,255
Sedgwick		· · · · · · · · · · · · · · · · · · ·
Summit	20	20
Teller	8,320	10,980
Washington		335
Weld	3,855	590
Yuma	495	
Totals	\$502,729	\$378,350

## MONEY, CREDITS, BOOK ACCOUNTS AND OTHER ACCOUNTS NOT EVIDENCED BY WRITING.

COUNTIES	1901	1902
Arapahoe	*\$ 7,194,245	*\$ 4,606,820
Archuleta		1,000
Baca	5,116	7,415
Bent	3,165	2,025
Boulder	*333,985	*324,689
Chaffee		19,610
Cheyenne	1,085	500
Clear Creek	*144,453	*11,385
Conejos	*43,451	*19,194
Costilla	6,620	10,271
Custer		34,519
Delta	39,541	19,623
Dolores		7,169
Douglas	*37,220	*18,740
Eagle	11,602	7,660
Elbert	13,800	13,500
El Paso	158,960	103,090
Fremont	*65,335	*53,555
Garfield	25,870	14,945
Gilpin	3,250	250
Grand	10,775	5,130
Gunnison	*282,196	*25,350
Hinsdale	*76,110	*15,685
Huerfano	*45,644	*45,574
Jefferson	10,165	9,365
Kiowa	5,000	285
Kit Carson	4,050	- 2,850
Lake	265,324	36,690
La Plata	*107,798	*62,523
Larimer	*319,720	*150,272
Las Animas	*160,836	*175,045
Lincoln	8,600	·
Logan	34,610	29,960
Mesa	64,695	55,326
Mineral	17,743	1.085

## MONEY, CREDITS, BOOK ACCOUNTS AND OTHER ACCOUNTS NOT EVIDENCED BY WRITING—Concluded.

COUNTIES	1901	1902
Montezuma	46,980	27,445
Montrose	34,820	27,700
Morgan	28,560	40,450
Otero	*69,205	*36,325
Ouray	56,626	17,748
Park	47,055	29,400
Phillips	2,584	2,170
Pitkin		183,375
Prowers	4,180	
Pueblo	*254,915	*430,051
Rio Blanco		1,825
Rio Grande	69,740	38,015
Routt	91,305	74,585
Saguache	*65,614	*58,525
San Juan	17,760	33,834
San Miguel	24,820	27,200
Sedgwick	875	1,300
Summit		16,885
Teller	34,700	163,070
Washington	12,310	3,900
Weld	*742,310	*302,190
Yuma	32,655	19,420
Totals	\$ 11,137,978	\$ 7,426,513

\*Cash value promissory notes, etc., included.

## CASH VALUE PROMISSORY NOTES, BONDS, DEBEN-TURES, AND ALL OTHER WRITTEN EVI-DENCE OF INDEBTEDNESS.

COUNTIES	1901	1902
Arapahoe		
Archuleta	\$ 2,800	
Baca		
Bent		
Boulder		
Chaffee		
Cheyenne	1,130	
Clear Creek		
Conejos		
Costilla	2,401	
Custer	38,925	
Delta		
Dolores	6,500	
Douglas		
Eagle		
Elbert		
El Paso	738,495	\$ 238,490
Fremont		
Garfield		
Gilpin		
Grand		
Gunnison		
Hinsdale		
Huerfano		
Jefferson	33,055	18,920
Kiowa	8,405	8,450
Kit Carson		
Lake	433,308	25,235
La Plata		•
Larimer		
Las Animas		·
Lincoln		
Logan		
Mesa		

## CASH VALUE PROMISSORY NOTES, BONDS, DEB-ENTURES, AND ALL OTHER WRITTEN EVI-DENCE OF INDEBTEDNESS—Concluded.

COUNTIES	1901	1902
Mineral		
Montrose		
Montezuma		
Morgan		
Otero		
Ouray		
Park		
Phillips	2,000	2,050
Pitkin	277,980	
Prowers		
Pueblo		
Rio Blanco	13,331	11,035
Rio Grande		
Routt		
Saguache		
San Juan		
San Miguel	23,755	
Sedgwick	4,000	2,170
Summit	30,135	
Teller	82,110	46,020
Washington		
Weld		
Yuma		
Totals	\$ 1,698,330	8 352,370

## CASH VALUE SPECIAL PRIVILEGES AND FRAN-CHISES NOT INCLUDED IN OTHER ITEMS.

COUNTIES	1901	1902
Arapahoe	\$ 120,530	\$ 96,300
Archuleta		
Baca		
Bent		
Boulder		
Chaffee		10,800
Cheyenne		
Clear Creek		
Conejos		
Costilla		
Custer		
Delta		
Dolores		
Douglas		
Eagle		
Elbert		
El Paso	364,500	241,900
Fremont		
Garfield		······
Gilpin		
Grand		
Gunnison	·	
Hinsdale		
Huerfano		
Jefferson		
Kiowa		
Kit Carson		
Lake	128,122	41,900
La Plata		
Larimer		
Las Animas		
Lincoln		
Logan		
Mesa		
Mineral		
Montezuma		

## CASH VALUE SPECIAL PRIVILEGES AND FRAN-CHISES NOT INCLUDED IN OTHER ITEMS—Concluded.

COUNTIES	1901	1902
Montrose		
Morgan		
Otero	1,200	
Ouray		
Park		
Phillips		
Pitkin		
Prowers		
Puéblo		360,000
Rio Blanco		
Rio Grande	48,000	34,400
Routt		
Saguache		
San Juan		
San Miguel		
Sedgwick		
Summit		
Teller	100,000	90,000
Washington		
Weld		
Yuma		
10 - a - l -	2 500 959	0 075 000
Totals	\$ 762,352	\$ 875,300

### AVERAGE CASH VALUE BANK DEPOSITS IN STATE.

A, BRACE CASH VALUE DANK	DELOSI	10 IN DIAIR.
COUNTIES	1901	1902
Arapahoe		
Archuleta		
Baca		
Bent		
Boulder		
Chaffee		
Cheyenne		
Clear Creek		
Conejos		
Costilla		
Custer		
Delta		
Dolores	\$ 3,378	
Douglas		
Eagle		
Elbert'		
El Paso	678,620	\$ 393,490
Fremont		
Garfield		
Gilpin		
Grand		
Gunnison		
Hinsdale		
Huerfano		
Jefferson	46,355	29,255
Kiowa	975	950
Kit Carson		5,000
Lake	499,612	155,815
La Plata		······
Larimer		
Las Animas		
Lincoln		
Logan		•
Mesa		
Mineral		
Montezuma		47,720

# AVERAGE CASH VALUE BANK DEPOSITS IN STATE—Concluded.

COUNTIES	1901		1902
Montrose			
Morgan			
Otero			
Ouray			
Park			
Phillips	5,776		
Pitkin			
Prowers			
Pueblo			
Rio Blanco	4,731		1,900
Rio Grande			
Routt			
Saguache			
San Juan		• 1	
San Miguel			
Sedgwick	1,320		
Summit			
Teller	35,160		35,360
Washington			
Weld			······
Yuma			
Totals	\$ 1,275,927		\$ 669,490

#### AVERAGE CASH VALUE BANK DEPOSITS OUT OF STATE.

COUNTIES	1901	1902
Arapahoe		
Archuleta		
Baca		
Bent		
Boulder		
Chaffee		
Cheyenne		
Clear Creek		
Conejos		
Costilla		
Custer		
Delta	/	
Dolores		
Douglas		
Eagle		
Elbert		
El Paso	\$20,260	······
Fremont		
Garfield		
Gilpin		
Grand		
Gunnison		
Hinsdale		
Huerfano	*	
Jefferson		
Kiowa		·····
Kit Carson		
Lake	4,163	3,410
La Plata		
Larimer		
Las Animas		
Lincoln		
Logan		
Mesa		
Mineral		

## AVERAGE CASH VALUE BANK DEPOSITS OUT OF STATE—Concluded.

COUNTIES	1901	1902
Montrose		
Montezuma		
Morgan		
Otero		
Ouray		
Park		
Phillips		
Pitkin		
Prowers		
Pueblo		
Rio Blanco		
Rio Grande		
Routt		
Saguache		
San Juan		
San Miguel		
Sedgwick		
Summit		
Teller	3,000	
Washington		
Weld		
Yuma		
Totals	\$27,423	\$3,410

### CARRIAGES AND VEHICLES OF EVERY DE-SCRIPTION.

		1901	19	02
COUNTIES	No.	Amount	No.	Amount
Arapahoe	12,795	\$ 575,325	12,429	\$ 479,830
Archuleta	356	10,555	368	12,510
Baca	261	4,050	156	2,820
Bent	449	8,681	370	6,841
Boulder	*3,872	74,270	3,470	72,405
Chaffee	925	19,740	922	17,170
Cheyenne	78	1,105	99	1,480
Clear Creek		13,670		10,330
Conejos	1,395	22,957	1,336	21,880
Costilla	567	14,483	549	11,950
Custer	634	13,015	595	1,2,055
Delta,	1,358	38,134	1,769	45,191
Dolores	60	1,500	95	2,088
Douglas	971	16,810	867	18,990
Eagle	407	8,518	520	11,288
Elbert		11,280		11,295
El Paso	2,925	97,440	3,049	81,660
Fremont	1,435	32,480	1,210	29,000
Garfield	850	.25,715	942	25,685
Gilpin	389	13,578	370	12,870
Grand	217	4,002	247	5,000
Gunnison	670	17,295	733	16,060
Hinsdale	168	3,862	197	4,570
Huerfano	1,120	22,900	1,113	25,848
Jefferson	2,118	44,700	2,111	43,255
Kiowa	130	1,500	131	1,201
Kit Carson	410	4,050	483	6,027
Lake	*1,659	65,986	1,490	33,215
La Plata	704	/21,714	773	23,757
Larimer	3,066	73,040	3,605	59,452
Las Animas	1,927	55,278	2,389	68,455
Lincoln	176	2,370	161	2,210
Logan	675	11,035	750	11,801
Mesa	1,630	35,138	1,934	50,647
Mineral	195	4,916		4,854

	1	901	19	02 -
COUNTIES	No.	Amount	No.	Amount
Montezuma	1,001	24,340	1,130	28,840
Montrose	588	13,624	868	15,349
Morgan	635	12,765	808	12,070
Otero	2,129	44,420	2,451	44,010
Ouray	414	11,181	335	8,975
Park	676	14,487	669	10,724
Phillips	421	4,237	408	4,040
Pitkin	663	16,040	690	16,975
Prowers	600	11,140	700	9,270
Pueblo	3,060	85,826	2,950	90,965
Rio Blanco	512	9,909	542	9,578
Rio Grande	1,034	32,690	1,073	23,765
Routt	1,115	30,570	1,189	31,375
Saguache	956	26,620	958	25,482
San Juan	70	2,380	91	2,655
San Miguel	345	12,010	402	12,515
Sedgwick	158	3,080	191	2,550
Summit	*387	8,500	397	9,375
Teller	1,240	36,950	. 1,188	40,460
Washington	281	4,150	284	3,520
Weld	4,822	107,985	4,971	109,655
Yuma	- 406	7,120	343	4,025
Totals	66,105	\$ 1,891,116	\$ 67,871	\$ 1,759,863

## CARRIAGES AND VEHICLES OF EVERY DE-SCRIPTION—Concluded.

\* Bicycles included.

### HOUSEHOLD PROPERTY OVER AND ABOVE EXEMPTION.

COUNTIES	1901	1902
Arapahoe	\$ 1,720,570	\$ 1,299,820
Archuleta		
Baca		
Bent	1,500	
Boulder	7,025	7,490
Chaffee	12,370	4,900
Cheyenne	200	100
Clear Creek	*24,280	17,750
Conejos		2,900
Costilla	75	75
Custer	790	340
Delta	3,500	1,050
Dolores		800
Douglas	425	200
Eagle	800	950
Elbert		
El Paso	338,465	241,170
Fremont	9,370	8,485
Garfield		*18,105
Gilpin	1,800	1,500
Grand		
Gunnison	2,675	1,075
Hinsdale	6,315	8,220
Huerfano	1,975	1,680
Jefferson	7,200	9,055
Kiowa		
Kit Carson		
Lake	*121,566	*62,055
La Plata	8,940	7,978
Larimer	6,815	3,160
Las Animas	13,175	12,495
Lincoln	200 •	*
Logan		230
Mesa	12,681	6,305
Mineral	290	5,132

## HOUSEHOLD PROPERTY OVER AND ABOVE EXEMPTION—Concluded.

COUNTIES	1901	1902
Montezuma	2,135	300
Montrose		
Morgan		1,100
Otero	4,530	3,880
Ouray	4,076	5,900
Park	4,905	4,625
Phillips	850	
Pitkin	6,360	6,185
Prowers	3,650	2,245
Pueblo	49,450	96,740
Rio Blanco	220	575
Rio Grande		4,850
Routt	1,200	2,260
Saguache	1,475	928
San Juan	7,525	8,660
San Miguel	6,650	7,100
Sedgwick	200	250
Summit	1,200	900
Teller	50,400	48,450
Washington	200	300
Weld	7,785	4,165
Yuma		50
Totals	\$ 2,455,813	\$ 1,922,483

\*Clear Creek-Libraries, furniture and fixtures included. \*Garfield-Fixtures included.

\*Lake-Includes furniture and fixtures.

### LIBRARIES.

COUNTIES.	1901	1902
Arapahoe		
Archuleta		
Baca		
Bent		
Boulder		
Chaffee		\$ 2,000
Cheyenne		
Clear Creek		
Conejos		
Costilla		
Custer		
Delta		
Dolores		
Douglas		
Eagle		
Elbert		
El Paso		
Fremont	\$ 2,500	2,500
Garfield		
Gilpin	2,360	2,425
Grand		
Gunnison		
Hinsdale		
Huerfano		
Jefferson	2,455	2,055
Kiowa		
Kit Carson		
Lake		
La Plata		
Larimer		
Las Animas		
Lincoln		
Logan		
Mesa		
Mineral		
Montrose		890

# LIBRARIES—Concluded.

COUNTIES.	1901	1902
Montezuma		
Morgan		
Otero		
Ouray		
Park		
Phillips		
Pitkin		
Prowers		
Pueblo		
Rio Blanco		
Rio Grande		
Routt		
Saguache		
San Juan		
San Miguel		
Sedgwick		
Summit,		
Teller	10,690	12,000
Washington		
Weld		
Yuma		
Totals	\$ 18,005	\$ 21,870

## BICYCLES.

	1901		1	1902	
COUNTIES	No.	Amount	No.	Amount	
Arapahoe	8,569	\$ 114,010	6,427	\$ 57,025	
Archuleta	6	53			
Baca					
Bent					
Boulder			375	2,745	
Chaffee					
Cheyenne					
Clear Creek				115	
Conejos					
Costilla					
Custer					
Delta					
Dolores					
Douglas					
Eagle					
Elbert					
El Paso		11,380	1,173	10,560	
Fremont	199	1,950	121	975	
Garfield					
Gilpin					
Grand					
Gunnison	200	1,775	180	1,175	
Hinsdale					
Huerfano					
Jefferson	132	1,345			
Kiowa					
Kit Carson					
Lake					
La Plata	162	1,678	119	1,243	
Larimer					
Las Animas	56	575	62	665	
Lincoln					
Logan	56	470		414	
Mesa	281	2,432	304	2,972	
Mineral					
Antiferen					

# BICYCLES—Concluded.

	1901		1902	
COUNTIES	No.	Amount	No.	Amount
Montezuma				
Montrose				
Morgan				
Otero				
Ouray				
Park				
Phillips				••••••
Pitkin	310	2,730	269	2,315
Prowers				
Pueblo				
Rio Blanco				
Rio Grande	155	1,480	95	640
Routt				
Saguache				
San Juan		• • • • • • • • • • • • • • • • • • • •		
San Miguel				
Sedgwick				
Summit			14	130
Teller	14	200	8	160
Washington				
Weld				
Yuma	6	65		
Totals	10,146	\$ 140,143	9,203	\$ 81,134

## FURNITURE AND FIXTURES.

COUNTIES	1901	1902
Arapahoe	\$1,813,235	\$1,331,365
Archuleta		2,575
Baca		
Bent		1,025
Boulder	49,465	53,605
Chaffee		6,460
Cheyenne		200
Clear Creek		
Conejos	3,670	
Costilla	150	
Custer	*	
Delta	11,084	12,145
Dolores	2,255	
Douglas	·	
Eagle		
Elbert		
El Paso	202,640	178,100
Fremont	15,130	15,200
Garfield	28,915	
Gilpin		
Grand		
Gunnison	2,360	3,000
Hinsdale		
Huerfano	10,029	10,229
Jefferson	4,835	3,540
Kiowa	130	
Kit Carson	100	
Lake		
La Plata		
Larimer		
Las Animas	43,375	47,435
Lincoln		
Logan	2,015	2,360
Mesa		
Mineral		
Montezuma	5,680	13,355

COUNTIES	1901	1902
Montrose	2,932	
Morgan		
Otero	22,290	19,340
Ouray		
Park		
Phillips		
Pitkin	20,255	15,740
Prowers		
Pueblo	*118,604	*142,626
Rio Blanco	3,945	5,320
Rio Grande	5,980	
Routt		
Saguache		:
San Juan		
San Miguel	30,740	35,615
Sedgwick	605	845
Summit	3,500	5,580
Teller	94,710	142,785
Washington	500	595
Weld		
Yuma		
Totals	\$2,499,129	\$2,049,040

# FURNITURE AND FIXTURES—Concluded.

\*Libraries included.

#### ALL OTHER PROPERTY.

COUNTIES	1901	1902
Arapahoe	\$ 14,783,280	\$ 8,992,000
Archuleta	19,864	*45,827
Baca	4,054	3,950
Bent	5,345	4,203
Boulder	81,465	78,230
Chaffee	35,337	32,790
Cheyenne	295	
Clear Creek	4,385	1,455
Conejos	35,457	32,203
Costilla	43,233	30,735
Custer	7,575	7,710
Delta	30,669	25,474
Dolores	7,860	
Douglas	77,480	23,975
Eagle	35,465	30,873
Elbert	4,665	. 1,420
El Paso	251,525	365,560
Fremont	65,700	24,035
Garfield	84,645	7,095
Gilpin	9,300	*56,025
Grand	2,280	9,516
Gunnison	19,935	15,860
Hinsdale	8,955	7,215
Huerfano	313,659	*101,837
Jefferson	126,670	48,665
Kiowa	390	135
Kit Carson	6,531	10,668
Lake	125,998	71,030
La Plata	102,998	110,689
Larimer	84,025	70,444
Las Animas	290,780	160,425
Lincoln		3,850
Logan	8,268	11,386

\*Archuleta—Pagosa Springs Company, \$30,000, included. \*Gilpin—Gilpin County Tramway included.

\*Huerfano-Coal mining claims and implements, \$40,112, included.

COUNTIES	1901	1902
Mesa	42,991	70,104
Mineral	3,496	2,313
Montrose	49,190	*69,590
Montezuma	10,770	17,047
Morgan	8,545	18,895
Otero	32,405	24,900
Ouray	44,908	24,565
Park	25,324	. 20,801
Phillips		7,610
Pitkin	182,625	187,470
Prowers	16,680	16,680
Pueblo	148,208	160,549
Rio Blanco	18,080	21,828
Rio Grande	76,935	62,345
Routt	38,420	42,830
Saguache	123,979	87,578
San Juan	63,605	28,325
San Miguel	29,720	25,680
Sedgwick	4,970	3,035
Summit	14,650	14,18 <del>5</del>
Teller	301,635	180,950
Washington	4,085	2,630
Weld	148,786	*140,595
Yuma	5,955	4,280
Totals	\$ 18,064,050	\$ 11,620,065

#### ALL OTHER PROPERTY-Concluded.

\*Montrose-Ditches, \$29,000, included.

\*Morgan-Corporations returned by state board.

\*Weld-Furniture and fixtures included.

## BANK STOCK OR SHARES IN ANY BANK.

	COUNTIES.	1901	1902
	Arapahoe	\$ 3,152,350	\$ 2,185,050
	Archuleta		
	Baca		
	Bent	15,000	19,473
	Boulder		
1	Chaffee	114,441	48,650
3	Cheyenne		1,900
1	Clear Creek	97,500	58,500
1	Conejos		700
	Costilla	6,500	6,000
1	Custer		
-	Delta	38,225	
1	Dolores	10,000	5,840
-	Douglas		
1	Eagle		
1	Elbert		
1	El Paso	581,940	678,060
3	Fremont	50,000	57,000
(	Garfield	55,230	46,645
(	Gilpin	110,000	88,000
(	Grand		
(	Junnison	65,130	31,800
]	Hinsdale		
]	Auerfano	10	
	Jefferson	*15,720	• 13,125
]	Kiowa		
]	Kit Carson		
]	Lake	236,248	160,865
]	a Plata	194,220	*75,605
I	arimer		*137,308
]	as Animas	94,898	·
I	Jincoln		
I	Jogan		
I	Iesa		2,765
I	dineral		
I	dontezuma	35,000 '	

## BANK STOCK OR SHARES IN ANY BANK-Concluded.

COUNTIES.	1901	1902
Montrose		
Morgan		
Otero	99,190	85,545
Ouray	250	
Park		
Phillips		
Pitkin	22,220	27,410
Prowers		
Pueblo	584,349	604,826
Rio Blanco		7,500
Rio Grande		
Routt		20,000
Saguache		
San Juan		
San Miguel	140,865	137,050
Sedgwick	4,250	3,000
Summit		
Teller	216,000	330,000
Washington		
Weld		136,415
Yuma		• • • • • • • • • • • • • • • • • • • •
Totals	\$ 5,939,536	\$ 4,969,032

\*Jefferson-Stock or shares in any corporation doing business in the state included.

\*La Plata-Stock or shares in any corporation doing business in the state included.

\*Larimer-Stock or shares in any corporation doing business in the state included.

## STOCK OR SHARES IN ANY CORPORATION DOING BUSINESS IN THE STATE.

COUNTIES	1901	1902
Arapahoe		
Archuleta		
Baca		
Bent	\$ 21,365	
Boulder		
Chaffee		
Cheyenne		
Clear Creek	17,075	
Conejos	275	
Costilla		
Custer	640	
Delta		50,143
Dolores		5,125
Douglas	735	10,000
Eagle	1,620	37
Elbert		
El Paso		*64,940
Fremont		
Garfield		
Gilpin		
Grand		
Gunnison		
Hinsdale	40	
Huerfano		225
Jefferson		
Kiowa		
Kit Carson		
Lake		
La Plata		
Larimer	49,100	
Las Animas		
Lincoln		
Logan		
Mesa	5,517	
Mineral	795	

BIENNIAL REPORT AUDITOR OF STATE OF COLORADO.

### STOCK OR SHARES IN ANY CORPORATION DOING BUSINESS IN THE STATE—Concluded.

COUNTIES	1901	1902
Montezuma		
Montrose	55,000	80,120
Morgan		4,035
Otero		
Ouray		600
Park		
Phillips		
Pitkin		
Prowers	46,805	45,530
Pueblo	720,000	
Rio Blanco	105	
Rio Grande		
Routt		
Saguache		
San Juan	45,320	45,350
San Miguel		
Sedgwick		
Summit		
Teller		
Washington		
Weld		
Yuma		
Totals	\$ 964,392	\$ 306,105

\* Corporations returned by State Board.

# STATEMENT

Showing the Rate of Tax Levy for General and Special Purposes, for the Years 1876 to 1902, Inclusive,

AND

# ABSTRACT OF ASSESSMENTS

Of State, by Counties, from 1877 to 1902, Inclusive.

## STATEMENT

SHOWING THE RATE OF TAX LEVY FOR GENERAL AND SPECIAL PURPOSES, FOR THE YEARS 1876 TO 1902, BO

FUNDS	1876	1877	1878	1879	1880	1881	1882	1883	1884	1885	1886	1887	1888	1889	1890	1891	1892	1893	1894	1895	1896	1897	1898	1899	1900	1901	190
General Revenue	1 1-2	5	3	4	4	4	4	3 1-2	3 1-2	4	2 13-30	2 13-30	2 13-30	2 13-30	2 13-30	2 11-30	2 11-30	2 8-30	2 9-30	2 11-30	2 3-30	2 9-30	2 8-30	2 1-12	1 14-15	2	14
Mute and Blind	1-5	1-5	1-5	1-5	1-5	1-5	1-5	1-5	1-5	1-5	1-5	1-5	1-5	1-5	1-5	1-6	1-6	1-6	3-20	1-5	1-5	1-5	1-5	1-5	1-5	1-5	1
University		1-5	1-5	1-5	1-5	1-5	1-5	1-5	1-5	1-5	1-5	1-5	1-5	1-5	1-5	1-5	1-5	1-5	1-5	1-5	1-5	1-5	1-5	1-5	1-5	1-5	1
University Special								1-5	1-5									1-10									
Agricultural College		1-10	1-10	1-5	1-5	1-5	1-5	1-5	1-5	1-5	1-5	1-5	1-5	1-5	1-5	1-6	1-6	1-6	3-20	1-6	1-5	1-5	1-5	1-5	1-5	1-5	1
School of Mines		1-10	1-10	1-5	1-5	1-5	1-5	1-5	1-5	1-5	1-5	1-5	1-5	1-5	1-5	1-6	1-6	1-6	3-20	1-6	1-5	1-5	1-5	1-5	1-5	1-5	1
Normal School																1-6	1-6	1-6	. 3-20	1-6	1-6	1-6	1-6	1-5	1-5	1-5	1
Insane Asylum				1-5	1-5	1-5	1-5	1-5	1-5	1-5	1-5	1-5	1-5	1-5	1-5	1-5	1-5	1-5	1-5	1-5	1-5	1-5	1-5	1-5	1-5	, 1-5	1
Stock Inspection						1-15	1-15	1-15	1-15	1-15	1-15	1-15	1-15	1-15	1-15	1-15	1-15	1-15	1-15	1-30	1-15	1-30	1-15	1-15	1-15	1-30	1
Capitol Building						1-2	1-2	1-2	1-2	1-2	1-2	1-2	1-2	1-2	1-2	1-2	1-2	1-2	1-2	12-30	1-2	1-2	1-2	1-2	1-2	1-2	1
Interest on Capitol Building Bonds																2-15	2-15	1-6	2-15	1-10	1-6						
Capitol Building Bonds, Sinking Fund																								3-20	3-10	4-15	1
Ute War Debt																											
Interest on Insurrection Bonds																						1-10	1-10	1-10	1-10	1-10	
Round Up and Inspection				*2	*1																						
For Spanish-American War																								1-5			
Total Levy in Mills	1 7-10	5 3-5	3 3-5	7	6	.5 17-30	5 17-30	5 4-15	5 4-15	5 17-30	4	4	4	4	4	4 19-30	4 2-15	4 1-6	4	4	4	4 1-10	4 1-10	4 3-10	4 1-10	4 1-10	4
Military Poll Per Capita		\$ 0 50	\$ 0 50	\$ 0 50	\$ 0 50	\$ 1 00	\$ 1 00	\$ 1 00	\$ 1 00	\$ 1 00	\$ 1 00	\$ 1 00	\$ 1 00	\$ 1 00	\$ 1 00	\$ 1 00	\$ 1 00	\$ 1 00	\$ 1 00	\$ 1 00	\$100	\$100	\$ 1 00	\$ 1 00	\$100	\$ 1 00	\$ 1

\*Levied on cattle only.

.

TTETT	TRACIT	TTOTT	ET T 7
TH	INCL	. 5	V H2
1 7 7 7	TTICT	TONT	1 77.

.

Aud. H1

# LIST OF WARRANTS

Drawn Against the General Incidental Fund.

## LIST OF WARRANTS DRAWN AGAINST THE GENERAL INCIDENTAL FUND.

#### REVENUE, 1901.

Date	No.	NAME	Amount
Mar. 14, 1901	753	Smith-Brooks Printing Co	\$ 2,000 00
	. 754	Smith-Brooks Printing Co	2,000 00
	755	Smith-Brooks Printing Co	2,000 00
	756	Smith-Brooks Printing Co	2,000 00
	757	Smith-Brooks Printing Co	2,000 00
	758	Smith-Brooks Printing Co.	2,000 00
	759	Smith-Brooks Printing Co	2,000 00
inc in the	760	Smith-Brooks Printing Co	2,000 00
	761	Smith-Brooks Printing Co	2,000 00
	762	Smith-Brooks Printing Co	2,000 00
	763	Smith-Brooks Printing Co	566 69
	764	W. E. Sweet	1,029 25
	765	Albert Nance	100 00
Mar. 15, 1901	774	Will C. Ferril	4 65
Mar. 16, 1901	790	Smith-Brooks Printing Co	1,350 90
	791	Smith-Brooks Printing Co	1,852 23
Mar. 18, 1901	792	David A. Mills	300 00
	793	Elmer F. Beckwith	100 00
	794	G. E. Tyler, M. D.	20 00
	795	W. H. Kistler Stationery Co	542 25
MA - MA	796	W. H. Kistler Stationery Co	361 81
	797	W. H. Kistler Stationery Co	116 15
and the same	798	W. H. Kistler Stationery Co	193 22
Mar. 19, 1901	803	D. A. Mills	620 00
	809	W. W. Warr	. 100 00
Mar. 21, 1901	831	Bank Law Publishing Co	571 10
Mar. 22, 1901	834	Dan B. Carey	200 00
1.172	835	Mills Publishing Co	41 50
	836	Wyckoff, Seamans & Benedict	6 00

# LIST OF WARRANTS

#### DRAWN AGAINST THE GENERAL INCIDENTAL FUND-Continued.

#### REVENUE, 1901.

Date	No.	NAME	Amount
Mar. 22, 1901	837	City Transfer Co	\$ 5
	838	Jacob H. Robison	25 6
	839	Gerald Hughes	5 1
	840	Thomas M. Patterson	5 1
Mar. 23, 1901	841	E. T. Wells	1,000 0
	842	L, T. Twitchell	622 8
	843	J. A. Israel	500 0
	844	Isaac Pelton	\ 350 0
	845	Eloise Bellinger	75 0
	846	Clay B. Whitford	1,000 0
	847	Elmer E, Whitted	500 (
	848	B. F. Montgomery	500 0
	850	W. S. Buckley	300 (
	851	H. J. Holmes	* 33 6
	852	Daily Avalanche	178 2
	853	Weekly Avalanche Echo	33 (
	856	H. G. Clark	67 2
	857	Mancos Times	31 3
	858	Weekly Miner	33 (
Mar, 25, 1901	860	Western Union Telegraph Co	226 4
	861	Denver Post	66 (
	862	Postal Telegraph and Cable	' 2 :
	863	H. G. Clark	5 (
	864	K. C. Gustin	32 4
	865	John Hipp	4 8
	866	City Transfer Co	1 :
	867	J. S. Stahl & Co	43 8
	868	H, L, Grenfell	1 7
far. 26, 1901	871	S. H. Hastings	12 :
	872	Elias T. Dunlavy	3 (
	873	Adams Express Co	10 7
	874	A. S. Carter	2 6
	875	W. E. Sweet	200 (
	876	Pacific Express Co	36 4

### LIST OF WARRANTS

### DRAWN AGAINST THE GENERAL INCIDENTAL FUND-Continued.

Date	No.	NAME	Amount
Mar. 26, 1901	877	Wells-Fargo Express	\$ 117 0
1 al a haras	878	Denver and Rio Grande Express	113 9
	879	Weekly Inquirer	33 6
Mar. 27, 1901	880	Rocky Mountain News	205 3
	881	D. B. Carey	211 8
Mar. 29, 1901	885	W. E. Sweet	698 5
April 2, 1901	1002	J. S. Temple	33 6
April 3, 1901	1009	Wilbur F. Cannon	49 0
	1010	W. H. Adams	49 0
	1011	R. A. Chischolm	49 0
April 5, 1901	1051	Henry I,. Pierce	36 5
	1060	Smith-Brooks Printing Co	1,786 5
	1065	Smith-Brooks Printing Co	1,159 0
	1066	Smith-Brooks Printing Co	2,914 2
	1067	Smith-Brooks Printing Co	2,550 0
pril 6, 1901	1082	S. Bock	10 0
	1088	F A, Burton	33 6
	1001	Morning Times-Citizen.	178 2
pril 8, 1901	. 1110	Times Publishing Co	178 2
	1111	Elmer F. Beckwith	33 6
	1114	Lake City Phonograph	33 6
	4117	Advertiser Sentinel	178 2
	1119	Carter Rice & Co	279 0
mar all she	1120	Pulsiver & Young	178 2
	1123	Dan B. Carey	33 6
115-22	1124	J. S. Stahl	140 0
	1126	First National Bank, Denver	33 6
pril 10, 1901	1163	Denver Evening Post	202 7
pril 11, 1901	1164	San Luis Valley Courier	33 6
pril 12, 1901	1168	A, G. Herring.	9 1
	1169	M, J. Spears	19 9
	1174	J. N. Chipley	45 0
141 L	1175	Range Ledger	33 6
	1176	Boulder Weekly Herald	31 3

### LIST OF WARRANTS DRAWN AGAINST THE GENERAL INCIDENTAL FUND-Continued.

Date	No.	NAME	Amount
April 12, 1901	1177	Steamboat Pilot	\$ 33.6
	1178	Silver Star	33 6
	1179	Georgetown Herald	33 6
	1180	Yuma Pioneer	33 6
	1181	State Herald	33 €
	1182	Colorado Transcript	33 (
	1183	Telluride Journal	178 2
The standing of	1184	First National Bank, Gunnison	33 (
Constraint 1	1185	Breckeuridge Bulletin	33 (
Day Start 1	1186	The Enterprise	33 (
10000	1187	Elbert County Tribune	33
Charles State	1188	Evening Telegraph	2 :
Stan ( S. S.)	1190	Wyckoff, Seamans & Benedict	140
A STREET STREET	1191	Pacific Express Co	13
Service State	1192	The Democrat	2
No the lot	1193	Adams Express Co	6
	1194	Wells Fargo & Co	6
Consider Street	1195	J. T. Joyce	21
	1196	Idaho Springs News	2
	1197	San Miguel Examiner	2
	1198	D, & R. G. Express Co	65
April 15, 1901	1208	D, A, Mills	1,208
	1211	Springfield Herald	33
	1212	The Sentinel	178
April 16, 1901	1213	The Five Points Fuel and Feed Co	2
	1214	J. T. Joyce	50
	1215	Western Union Telegraph Co	9
-	1216	James Perchard	13
	1217	A. S. Carter	4
123	1218	Postal Telegraph Co	2
The last the	1219	Mills Publishing Co	27
	1220	Wyckoff, Seamans & Benedict	183
	1221	City Package and Express Co	26
	1222	H, L, Grenfell	3

### LIST OF WARRANTS

#### DRAWN AGAINST THE GENERAL INCIDENTAL FUND-Continued.

Date	No.	NAME	Amount
April 16, 1901	1223	A. J. McCune	\$ 60
	1224	D. M. Campbell	1 0
April 17, 1901	1238	Saguache Crescent	33 6
April 18, 1901	1260	First National Bank	62 9
April 19, 1901	1270	Evening Telegram	178 2
	1312	Rico News Sun	- 33 6
	1313	M. Strause	211 8
April 22, 1901	1351	Wray Weekly Times.	33 6
April 23, 1901	1358	W. H. Kistler Stationery Co	463 4
	1360	G. B. Wick	33 6
April 24, 1901	1375	Georgia Hoyt	100 0
	1386	Meeker Herald	33 6
April 25, 1901	1393	Dan B. Carey	233 7
	1400	Farmers' and Merchants' Bank, Delta	33 6
	1402	H. W. Preston	100 0
	1403	A. M. Nye	100 0
pril 27, 1901	1409	Albert E. Wilson	100 0
	1411	J. D. Merwin	25 2
pril 30, 1901	1497	H. De Lange	100 0
	1500	Smith Premier Typewriter	197 0
1	1515	Clara I., Cooper	50 0
	1516	W. C. Munsell	39 9
	1517	Velma C. Likens	83 3
Iay 2, 1901	1537	W. B. Osborn	5 0
	1538	Wells Fargo Express Co	22 0
a si anti	1539	G, E, Tyler	5 0
	1540	C. C. Post	1 5
	1541	Western Union Telegraph Co	1 0
	1542	W. F. Robinson Printing Co	4 0
	1543	Denver Post	4 0
	1544	Denver & Rio Grande Express Co	27 9
ALL AND	1545	David A, Mills	37 2
	1547	John G. Bennett	60 0
lay 3, 1901	1548	C. C. Post	350 0

### LIST OF WARRANTS DRAWN AGAINST THE GENERAL INCIDENTAL FUND-Continued.

Date	No.	NAME	Amount
May 6, 1901	1585	E. F. Beckwith	\$ 100 8
	1586	H. W. Preston	178 2
May 7, 1901	1590	Smith-Brooks Printing Co	5,860 1
	1591	Monte Vista Journal	33 6
May 8, 1901	1603	W. H. Kistler Stationery Co	13 3
	1606	Pacific Express Co	79 8
	1607	Rocky Ford Tribune	2 2
	1608	J. S. Stahl & Co	75 0
May 9, 1901	1612	Denver Post	3 5
	1613	Five Points Fuel and Feed Co	- 1 5
	1614	H, A. Lee	23 8
	1615	Times Sun Publishing Co	3 9
	1616	Republican Publishing Co	3 9
May 13, 1901	1627	Gilpin County Miner	33 6
	1629	Craig Courier	33 6
May 16, 1901	1651	Silverite Plain Dealer	33 €
May 17, 1901	1654	W. H. Kistler Stationery Co	315 (
	1655	Sheridan I,ake Press	33 €
May 20, 1901	1660	Colorado Typewriter Exchange	18 0
	1661	The Republican	33 €
	1663	Silver Standard	33 6
	1665	G. M. Post	13 7
May 22, 1901	1671	Mills Publishing Co	10 (
May 27, 1901	1702	W. C. Munsell	100 0
May 29, 1901	1707	Durango Democrat	178 2
uly 24, 1901	2254	Thos, A. Bradford	100 (
Nov. 30, 1901	3505	M. I. Pollok	100 (
	3506	T. A. Bradford	100 (
	3513	Helen De Lange	100 (
Dec. 2, 1901	3574	Ben Simon	100 (
Dec. 3, 1901	3590	W. C. Munsell	100 (
Dec. 5, 1901	3600	Smith-Brooks Printing Co	5,785 €
Dec. 10, 1901	3616	D. A. Mills	570 (
Dec. 13, 1901	3661	American District Telegraph Co	20 4

### LIST OF WARRANTS

DRAWN AGAINST THE GENERAL INCIDENTAL FUND-Continued.

Date	No.	NAME	Amount
Dec. 13, 1901	3663	Western Union Telegraph Co	\$ 32 39
	3665	Dan B. Carey	214 50
	3667	Colorado Telegraph Co	90
	3669	Postal Telegraph and Cable Co	2 47
	3670	M. Lenihan	50 00
Dec. 18, 1901	3703	M. I. Pollok	100 00
Dec. 19, 1901	3710	W. J. Hamilton	• 75 00
	3711	Georgia Hoyt	100 00
Dec. 20, 1901	3713	Adams Express Co	3 15
	3714	Crystal Co., The	7 75
	3715	Helen L. Grenfell	4 31
10.1	3716	Haswell Drug Co	5 60
	3721	Denver & Rio Grande Express Co	26 41
	3724	C, T, Baker	62 50
an. 4, 1902	3749	J. I., Hilton	150 50
	3750	Chas. Post	1 00
	3751	Dan B. Carey	218 75
an. 6, 1902	3752	D. A. Mills	850 00
an. 9, 1902	3753	Trunk Bros	40 10
	3754	Denver Post	3 37
	3755	J, S. Stahl & Co	53 20
	3756	Wyckoff, Seamans & Benedict	10 50
	3757	Thomas, Bryan & Lee	66 25
	3758	Wells Fargo & Co. Express.	3 45
	3759	Republican Publishing Co	3 00
an. 10, 1902	3764	T. W. McCurdy	54 20
an. 11, 1902	3765	Smith-Brooks Printing Co	2,115 70
an. 17, 1902	3769	W. H. Kistler Statiouery Co	231 00
an. 22, 1902	3771	C. C. Post	200 00
Feb. 19, 1902	4017	David A, Mills	121 00
	4018	Smith-Brooks Printing Co	334 00
Mar. 1, 1902	4057	W. H. Kelly	90 00
	4058	M. M. Detch	75 00
	4059	Samuel C. Edwards	75 0

# LIST OF WARRANTS

#### DRAWN AGAINST THE GENERAL INCIDENTAL FUND-Continued.

#### REVENUE, 1901.

Date	No.	NAME	Amount
Mar. 1, 1902	4060	John C. Connelly	\$ 60 0
	4061	Peter Jenning.	75 0
	4062	A, K. Hill	60 0
14.8 mil	4063	John Schultz	60 0
	4064	Jose Inez Garcia	60 0
	4065	Mary Schuff.	60 0
	4066	Carrie A, Tanner	60 0
	4067	W. T. Kemp	60 0
	4068	W. N. Moore	60 (
	4069	Rev. Bruce Brown	45 (
	4070	John Ifinger	45 (
	4071	Mary Killduf	45 (
	4072	J. H. Brinkman	60 (
	4073	Edna Eno	60 (
	4074	Thomas Taylor	45 (
	4075	Harry C. Fletcher	45 (
	4076	Frank L. Faulkner	45 (
	4077	Tim Crowley	60 (
	4078	T. A. Wheeler	60 (
	4079	F. T. Tanquary	60 (
	4080	B, P, Peck	45 (
	4081	Frank A, Robertson	45 (
	4082	S. A. Porter	60 (
	4083	Mary Rogers	60 (
	4084	Daisy Dwelle	60 (
	4085	James Galligan	30
	4086	Charles Dunfield	30
	4087	Arnold T. Schooley	30
	4088	Tim Walsh	30
	4089	W. N. Haas	60
	4090	E. M. Anderson	60 (
	4091	Charles W. Steele	60 (
	4092	J. M. Hurley	45 (
	4093	Patsy Ahern	75 (

296

### LIST OF WARRANTS

#### DRAWN AGAINST THE GENERAL INCIDENTAL FUND-Continued.

#### Date No. NAME Amount Mar. 21, 1902 4162 W. C. Edwards \$ 95 00 Mahlon McNair 4163 76 00 4164 D. H. Hill 95 00 4165 Wm. Roatcap 76 00 4166 John W. Platt 76 00 4167 A.E.R. Lyons 76 00 Rev. S. W. Sample\_\_\_\_\_ 4168 57 00 Nellie Fisher 4169 76 00 4170 Mrs. I. A. Lucas 76 00 4171 W. B. Felton 76 00 G A. Montgomery 4172 76 00 E. I. Alexander 4173 76 00 4174 Frank Zavitts 76 00 Agnes Shimin 4175 76 00 Mrs. E. I. Christenson 4176 76 00 4177 A. E. Etzel 76 00 4178 W. H. Dunlavy 76 00 E. N. Burdick 4179 76 00 4180 C. K. O'Byrne 76 00 Mrs. C. G. Belden 4181 76 00 4182 Mrs. Mary Hall 76 00 Jno. W. Dwyer 4183 57 00 Thos. Cain 4184 57 00 4185 Welsey Nethers 57 00 Kittie Davis 4186 57 00 L. E. Howard 4187 57 00 B. Schradsky 4188 57 00 4189 Francis Noel 57 00 W. A. Guyselman 4190 76 00 Herman Gabrin 4191 57 00 John Pekas 4192 57 00 Jno. Gaffney 4193 57 00 Harry Grant ..... 4194 38 00 4195 Bernard Devinney 38 00

### LIST OF WARRANTS DRAWN AGAINST THE GENERAL INCIDENTAL FUND-Continued.

#### REVENUE, 1901.

Date	No.	NAME	Amount
Mar. 21. 1902	4196	Leo McFeeley	\$ 38 0
	4197	Vincent Leahy	38 0
	4198	Harry David	38 0
	4199	Gaylord Llyod	38 0
	4200	B. I., Pollok	76 0
	4201	Patsy Ahern	95 0
West With L	4202	W. J. Hamilton	24 0
1 ( L. S.	4203	T. M. Lyons	20 0
Oct. 3, 1902	4224	Morrison & De Sota	860 0
Oct. 4, 1902	4225	The Mills Publishing Co	447 (
	4226	Dan. B. Carey	23 5
Oct. 9, 1902	4227	Frank E. Gove	20 8
	4228	The Pacific Express Co	1 4
	4229	Denver & Rio Grande Express Co	10 1
oct. 14, 1902	4242	David F. How	100 (
oct. 15, 1902	4251	Smith-Brooks Printing Co	1,856
Oct. 20, 1902	4264	W. H. Kistler Stationery Co	744
	4265	David A, Mills	502 (
Oct. 21, 1902	4269	Helen L. Grenfell	34 8
Oct. 31, 1902	4290	M. I. Pollok	100
	4291	Katherine Maloney	100 (
Alex III	4292	Thomas A. Bradford	100 (
	4293	David A, Frazer	40 (
Constant of the	4294	Dan B. Carey	225
Nov. 7, 1902	4299	H. M. Clay	100
	4301	Denver & Rio Grande Express Co	37
-	4302	Wyckoff, Seamans & Benedict	. 1
	4303	Pacific Express Co	5
	4304	The Denver Post	68
	4305	Colorado Telephone Co	2
Martin State	4306	Western Union Telegraph Co	12
	4307	The Haswell Drug Co	б.
	4308	The City Transfer Co	1
	4309	City Package Delivery and Express Co	1

298

### LIST OF WARRANTS DRAWN AGAINST THE GENERAL INCIDENTAL FUND Continued.

Date	No.	NAME	Amount
Nov. 7, 1902	4310	Crystal Water Co	\$ 1.8
1	4311	Mrs. M. A. Shute	18
	4312	American District Telegraph Co	11 0
	4313	Wells Fargo Express Co	10 8
	4314	United States Express Co	14
Nov. 11, 1902	4319	Smith-Brooks Printing Co	1,952 7
Nov. 12, 1902	4320	W. H. Kistler Stationery Co	133 2
	4321	Iler & Co	. 14 7
	4322	R. R. Kirk	215 0
	4323	J. B. Cromwell	215 0
	4324	H. W. Preston	215 0
	4325	D. A. Frazer	26 6
Nov. 18, 1902	4334	G. M. Post	10 0
Nov. 19, 1902	4337	P. Ahern	85 0
	4338	Chas. C. Post	36 6
	4339	Dan B. Carey	200 0
lov. 21, 1902	4340	Denver Type Foundry Co	2 (
	4341	American Arithmeter Co	375 (
	4342	Otis B. Spencer	5 (
	4343	Wells Fargo Express Co	31 8
	4344	Denver & Rio Grande Express Co	16 8
	4345	Wyckoff, Seamans & Benedict	99 8
	4346	Marshall M. Jones	12 7
	4347	M. A. Shute	1 9
	4348	The Denver Post	1 (
	4349	The Smith Premier Typewriter	9 8
	4350	American District Telegraph Co	15 9
	4351	Western Union Telegraph Co	29 1
	4352	Thos, A. Bradford	100 (
ov. 22, 1902	4353	A. C. Montgomery	200 0
lov. 28, 1902	4355	J. M. Jackson	225 0
	4356	Dan B. Carey	500 0
	4358	M. I. Pollok	100 0
	4359	Katherine Maloney	100 (

### LIST OF WARRANTS DRAWN AGAINST THE GENERAL INCIDENTAL FUND-Continued.

#### REVENUE, 1901.

Date	No.	NAME	Amount
Nov. 28, 1902	4360	F. D. McKenney	\$ 350 0
	4361	M. J. Spears	41 7
	4362	H. B. Edgerton	120 0
	4363	C. W. Crouter	24 4
	4364	C. B. Ward	80 0
	4365	C. S. Thomas	250 0
	4366	John A. Bennett	250 0
	4367	I. M. Goddard	750 0
	4368	James D. Merwin	1 2
	4369	J. L. Hilton	162 5
	4370	H. T. O'Reilly	100 :
	4371	The Western Bank	1,200 (
	4372	Geo. H. Leroy	240
	4373	B. B. Bloom	240
	4374	American National Bank, Leadville	1,200
	4375	Colorado Banking and Trust Co	1,200
	4376	David Day	1,200
	4377	Fannie E. McCabe	240
	4378	J. E. Pope	240
	4379	F. J. Altvater	240
	4380	Geo. H. Hutt	240
	4381	Flynn Ward	240
	4382	Juo, A. Murphy	240 1
	4383	M. R. McCauley	1,200
	4384	Chas, T. Price	240
	4385	D. H. Dickason	240 1
	4386	C. Frost Liggett	240 1
	4387	F. N. King	240
	4388	J. B. Campbell	240
	4389	Chas, S. Conant	240 1
	4390	Geo, M. Braxton	240 1
	4391	Clarence N. Miles	240 1
2000	4392	William G. Connelly	1,200 6
	4393	Joe H. De Witt	240 1

.300

### LIST OF WARRANTS

#### DRAWN AGAINST THE GENERAL INCIDENTAL FUND-Continued.

Date	No.	NAME	Amount
Nov. 28, 1902	4394	James Flannigan	\$ 240 1
	4395	Richard M, Ballinger	240 1
	4396	Ellen Cassidy	240 1
	4397	Fred W. White, Jr	1,200 6
	4398	Charles H. Leckenby	240 1
	4399	I., A. Klinger	240 1
	4400	C. Frost Liggett	240 1
	4401	Fred W. Fedwisch	1,200 €
	4402	J. F. Eidler	448 9
lov. 29, 1902	4403	The Western Bank	1,247 4
	4404	Velma C, Likens	100 (
	4405	Colorado Telephone Co	3 4
	4406	W. H. Kistler Stationery Co	90 :
	4407	G. W. Campbell	1,619
	4408	The Western Bank	1,440
	4409	Mack Postlewaite	389
	4410	E. W. Bowen	3,605
	4411	The Western Bank	2,616
	4412	S. A. Heckethorn	240
	4413	Klo Hamilton	240
	4414	O.C. Zuigg	240
	4415	George B. Sherman	1,200
	4416	J. B. Patton	240
	4417	S. N. Francis	1,200
	4418	A. J. Dickson	240
	4419	V. H. Driver	240
	4420	C. T. Sills	240
	4421	William C. Blair	240
	4422	W. C. Hunt	240
	4423	Robert D. Blair	240
	4424	A. H. Lacey	240
	4425	The Daily Journal	1.200
	4426	Charles H. Reed	240
	4427	J. D. Frazey	240

### LIST OF WARRANTS DRAWN AGAINST THE GENERAL INCIDENTAL FUND-Continued.

Date	No.	NAME	Amount
Nov. 29, 1902	4428	John D. Williams	\$ 240 1;
1.1.1	4429	Lee Fairbanks	240 12
14 35 31	4430	O, W. Garrison	240 12
12.11.11.1	4431	L. W. Smith	240 12
	4432	Carl Anderson	1,200 60
	4434	Orla J. Sweet	240 12
	4435	James I, Riland	240 12
	4436	O. K. Goyman	240 12
	4437	A. G. Pickett	240 12
	4440	Helen L. Grenfell	2 80
La sa la la	4441	Martha A. Shute	2 00
	4442	E. M. McCullis	60 00
State I.M.	4443	David A. Mills	820 00
	4444	J. S. Stahl & Co	32 00
	4445	Pacific Express Co	7 13
	4446	Smith Premier Typewriter Co	11 00
	4448	Smith-Brooks Printing Co	1,026 10
	4449	Smith-Brooks Printing Co	7.235 14
1. 1. 1. 1. 1. 1. 1. 1. 1. 1. 1. 1. 1. 1	4450	W. H. Kistler Stationery Co	464 72
	4451	Pacific Express Co	2 11
	4452	Adams Express Co	85
	4453	Western Union Telegraph Co	85
	4454	United States Express Co	30
	4455	Postal Telegraph Cable Co	75
	4456	The Gazette Publishing Co	10 00
	4457	The Denver & Rio Grande Express Co.	13 85
	4458	The Banks Law Publishing Co	493 00
	4459	Postal Telegraph Cable Co	7 70
1	4460	American District Telegraph Co	9 95
	4461	Western Union Telegraph Co	14 17
	4463	Morrison & De Soto	250 00
		Total Revenue 1901	\$ 134,754 82

### LIST OF WARRANTS DRAWN AGAINST THE GENERAL INCIDENTAL FUND-Continued.

Date	No.	NAME	Amount
Mar. 14, 1901	331	Smith-Brooks Printing Co	\$ 2,000 00
	332	Smith-Brooks Printing Co	2,000 00
	333	Smith-Brooks Printing Co	2,000 00
	334	Smith-Brooks Printing Co	2,000 00
	335	Smith-Brooks Printing Co	1,950 97
	336	Smith-Brooks Printing Co	2,000 00
1	337 `	Smith-Brooks Printing Co	2,000 00
	338	Smith-Brooks Printing Co	. 338 05
Mar. 22, 1901	339	Smith-Brooks Printing Co	1,786 80
April 3, 1901	353	Smith-Brooks Printing Co	1,223 79
	354	Smith-Brooks Printing Co	1,220 52
April 11, 1901	401	Smith-Brooks Printing Co	747 10
	402	Pagosa News	33 61
May 22, 1901	403	Smith-Brooks Printing Co	3,248 33
May 24, 1901	404	Thomas A. Bradford	100 00
May 31, 1901	405	Clara I, Cooper	100 00
	406	H. De Lange	100 00
	407	M. I. Pollok	100 00
	408	John A. Bennett	22 61
June 1, 1901	409	Local Security Co.	33 61
June 5, 1901	410	The Gucca	33 61
June 7, 1901	411	Dan B. Carey	228 80
June 8, 1901	412	W. C. Munsell.	100 00
June 11, 1901	413	Thomas, Bryant & Lee	2,580 15
	414	E.Z. Bills	658 18
une 13, 1901	416	W. H. Kistler Stationery Co	279 41
June 18, 1901	418	L. M. Goddard	2,500 00
	419	D. A. Mills	275 00
	420	David F. Howe	22 96

### LIST OF WARRANTS

### DRAWN AGAINST THE GENERAL INCIDENTAL FUND-Continued.

Date	No.	NAME	Amount
une 19, 1901	421	Gazette Publishing Co	\$ 35.00
	422	Smith Premier Typewriter Co	4 0
June 24, 1901	423	Denver Post	39 4
	424	City Transfer Co	1 0
	425	Adams Express Co	1 5
	426	Wells-Fargo & Co. Express	8 9
	427	Otis B. Spencer	5 0
June 26, 1901	428	Postal Telegraph and Cable Co	6 7
	429	Field and Farm	5
a market	430	The Denver Post	54 6
1	431	D. & R. G. Express Co	64 8
	432	Pacific Express Co	15 6
	. 433	Clara I., Cooper	100 0
	434	J. A. Bennett	100 0
	435	M. I. Pollok	100 0
	436	Ben Simon	23 3
	437	Thos. A, Bradford	100 (
June 27, 1901	438	David A. Mills	250 (
June 28, 1901	439	H. De Lange	100 0
	440	Smith Premier Typewriter Co	72 2
June 29, 1901	441	American District Telegraph Co	14 9
	442	H. T. O'Reilly	103 8
July 9, 1901	443	W. H. Middaugh	5 1
July 12, 1901	444	Ballenger & Richards	48 (
July 13, 1901	445	W. H. Kistler Stationery Co	363 2
July 19, 1901	446	A. C. Montgomery	228
	447	D. A. Mills	441
	448	Colorado Telephone Co	i may a se
	449	Wells Fargo & Co. Express	10
	450	Smith-Brooks Printing Co	13
	451	Western Union Telegraph Co	53 (
	452	Pacific Express Co	7
July 26, 1901	453	W. C. Munsell	100
July 30, 1901	454	Smith-Brooks Printing Co	4,350

### LIST OF WARRANTS

DRAWN AGAINST THE GENERAL INCIDENTAL FUND-Continued.

#### NAME Date No Amount 455 Smith-Brooks Printing Co 1,190 10 July 30, 1901 \$ 456 Katherine M. Maloney 100 00 B. Simon 457 100 00 M, I, Pollok 458 100 00 459 Clara L. Cooper 100 00 Mrs. W. C. Munsell 100 00 460 J. A. Bennett 461 26 66 July 31, 1901 462 W. B. Osborn 2 10 Ballenger & Richards 6 00 463 Wyckoff, Seamans & Benedict 464 13 50 H. DeLange 100 00 Aug. 1, 1901 465 Aug. 7, 1901 466 W. H. Kistler Stationery Co\_\_\_\_\_ 287 15 Aug. 8, 1901 H. B. Emmons 38 25 467 468 J. H. Gabriel 258 00 D. B. Carey 231 30 469 470 G. M. Post\_\_\_\_\_ 10 00 Caesar A. Roberts 16 70 471 Morrison & De Sota 1,000 00 472 C. E. Hager Printing Co 21 15 Aug. 9, 1901 473 474 Haswell Drug Co 6 25 5 00 475 Otis B. Spencer Western Union Telegraph Co 39 88 476 22 95 477 American District Telegraph Co Postal Telegraph Cable Co 90 478 479 Wells Fargo Express Co 7 25 Denver & Rio Grande Express Co 5 08 480 5 90 481 Pacific Express Co Adams Express Co\_\_\_\_\_ 7 25 Aug. 12, 1901 482 Mills Publishing Co 60 00 Aug. 13, 1901 483 150 00 Aug. 19, 1901 484 D. A. Mills 485 City Package Delivery and Express 1 25 10 50 Aug. 22, 1901 486 Wyckoff, Seamans & Benedict L. B. Strait 49 05 487 488 Margaret E. Fallon 4 50

#### REVENUE, 1902.

20

### LIST OF WARRANTS DRAWN AGAINST THE GENERAL INCIDENTAL FUND-Continued.

Date	No.	NAME	Amount
Aug. 22, 1901	489	H. W. Nash	\$ 46 80
20 M C 1	490	H. A. Lee	11 00
	491	Grace P. Lindsley	8 75
to No. 1	492	C. C. Post	10 00
Aug. 24, 1901	493	T. A. Bradford	100 00
Aug. 26, 1901	494	W. C. Munsell	100 00
Aug. 29, 1901	495	B. Simon	100 00
and the market	496	M. I. Pollok	100 00
Aug. 30, 1901	497	K. M. Maloney	100 00
	498	Clara L. Cooper	100 00
	499	Thos. F. Dillon, Jr	15 00
Sept. 4, 1901	500	H. De Lange	100 00
Sept. 6, 1901	501	Pueblo Courier	4,183 47
	502	The Denver Post	4,183 47
Sept. 7, 1901	503	B. Simon	100 00
Sept. 9, 1901	504	Smith-Brooks Printing Co	5,000 00
	505	Smith-Brooks Printing Co	4,043 98
	506	Smith-Brooks Printing Co	416 50
Sept. 12, 1901	507	W. C. Munsell	100 00
Sept. 16, 1901	508	W. H. Kistler Stationery Co	193 91
Sept. 17, 1901	529	D. A. Mills	248 00
Sept. 18, 1901	536	J. H. Gabriel	366 00
	537	C. A. Roberts	11 65
	538	J. G. Price	21 70
	539	J. D. Merwin	5 0
Real Property	540	C. C. Post	10 0
2010 C	- 541	G, M, Post	11 7
	542	Dan B. Carey	233 2
	544	Smith-Brooks Printing Co	390 8
Sept. 20, 1901	545	L. B. Henderson	75 0
	548	Denver Post	53 24
	549	Western Union Telegraph Co	3 5
	550	Pacific Express Co	17 9
	551	Wells Fargo & Co, Express	1 8

### LIST OF WARRANTS

#### DRAWN AGAINST THE GENERAL INCIDENTAL FUND-Continued.

#### Date No NAME Amount 552 Postal Telegraph Co Sept. 20, 1901 \$? 1 03 553 American District Telegraph Co ..... 10 00 Sept. 24, 1901 558 Adams Express Co 21 00 Thos. A. Bradford 559 100 00 Sept. 25, 1901 561 A. B. Gray 125 00 W. T. Perkins Sept. 27, 1901 564 445 00 M. I. Pollok Sept. 30, 1901 565 100 00 Clara L. Cooper 566 100 00 K. M. Maloney 567 100 00 H. De Lange 100 00 569 Oct. 1, 1901 570 D. A. Mills 440 00 Guy La Caste 9 00 572 Oct. 4, 1901 W. S. Whinnery 573 148 30 574 A. J. Hogan 163 00 M. J. Layden 122 40 S. H. Alexander 576 116 40 A. M. Thomas 125 95 577 Oct. 5, 1901 Thos, Colmer 578 91 80 Oct. 7, 1901 J. K. Bozzard 579 70 00 580 Morrison & De Sota 70 00 Hugh Taylor\_\_\_\_\_ 102 55 581 Oct. 8, 1901 582 Nellie Preston 42 60 583 Dan B. Carey 200 00 Oct. 9, 1901 586 Smith-Brooks Printing Co 3,513 71 Smith-Brooks Printing Co 587 181 00 Oct. 14, 1901 588 Salida Mail, The 2 66 D, & R. G, Express Co 46 99 589 E. H. Stevens 115 00 590 J. A. Weber 132 95 591 C. P. Link 129 45 592 E. O. Price\_\_\_\_\_ 177 90 593 G. N. Lysight 115 00 594 F. N. Brush 112 00 595 L. J. Neff 596 109 80

### LIST OF WARRANTS DRAWN AGAINST THE GENERAL INCIDENTAL FUND-Continued.

Date	No.	NAME	Amount
Oct. 14, 1901	597	W. G. Lewis	\$ 51 5
torun al	598	W. C. Munsell	100 (
Oct. 15, 1901	599	Thos, A. Bradford	100 (
11 11	600	R. Murley	52 8
Oct. 18, 1901	601	M. G. Osborn	53 7
and a second	602	E. S. Mathias	78 (
Oct. 19, 1901	604	A. B. Gray	80 (
Oct. 22, 1901	605	W. H. Kistler Stationery Co	668 8
Oct. 23, 1901	606	T. J. Looney	61 8
Oct. 28, 1901	608	David A. Mills	661 (
	609	R, R, Kirk	100 (
	610	A. E. Mulnix	100 (
-	611	C. C. Hendrie	100 (
	612	M. I. Pollok	100 (
oct. 29, 1901	613	H. De Lange	100 (
	614	Smith-Brooks Printing Co	3,000
	615	Smith-Brooks Printing Co	2,108
ar 29 - 24	616	A. C. Montgomery	25
oct. 31, 1901	617	B. Simon	100
	618	G. B. Weir	63
- 1	619	K, M. Maloney	100
initial and initial	620	Clara L. Cooper	100
ov. 1, 1901	621	A. B. Gray	90
	622	J. B. Orman	11
and a second	623	Guy La Caste	4 1
	624	I. H. Stone	25
	625	Crystal Co	2
mar in the	626	Haswell Drug Co	9
ov. 4, 1901	627	J. S. Stahl & Co	2
1. Sec. 2. Sec. 1	628	A, S, Carter	1
	629	J. H. Gabriel	84
-	630	Colorado Telephone Co	1
Section 1	631	Denver Post	2 :
Vov. 6, 1901	632	Adams Express Co	7 :

### LIST OF WARRANTS

#### DRAWN AGAINST THE GENERAL INCIDENTAL FUND-Continued.

#### Date No. NAME Amount Nov. 6, 1901 633 American District Telegraph Co \$ 10 95 634 Nov. 8, 1901 M. A. Carey 57 00 Nov. 9, 1901 635 Thos. Keyser 66 90 636 E. E. Hatcher 92 70 637 H. L. Curtiss 64 00 Geo. S. Hicks 638 50 00 639 Martin Channan 51 55 Geo. H. Bell 640 50 00 641 A. J. Sanchez 63 40 J. W. Bertsch 642 68 60 R, C. Callen 643 50 00 A. M. Wilsey 644 50 00 S. M. Dowden 645 80 00 H, Kroger 646 91 80 W. B. Phillips 647 69 30 E. D. Smith 648 89 30 F. M. Alexander 649 72 10 P. A. Lilley 650 80 00 651 D. F. Englehart 50 00 W. C. Boggs 652 62 10 653 J. S. Jones 80 30 W. C. Munsell\_\_\_\_\_ 654 100 00 655 Wells Fargo & Co 19 22 656 W. H. Kistler Stationery Co..... 154 89 Postal Telegraph Cable Co 657 1 60 Mills Publishing Co 658 32 85 Denver & Rio Grande Express Co 659 21 87 660 Pacific Express Co 16 28 Nov. 11, 1901 661 B. Simon 100 00 662 R. R. Kirk 100 00 H. E. Mulnix 663 100 00 Nov. 15, 1901 665 K. M. Maloney 50 00 Clara L. Cooper 666 50 00 Nov. 20, 1901 667 D. A. Mills 400 00

#### REVENUE, 1902.

1

### LIST OF WARRANTS . DRAWN AGAINST THE GENERAL INCIDENTAL FUND-Continued.

Date	No.	NAME	Amount
Nov. 21, 1901	668	Morrison & De Soto	\$ 530 0
basic and	669	J. L. Hilton	124 5
Nov. 22, 1901	670	D, B, Carey	219 1
and the second	671	Adams Express Co	10
and when the	672	Denver & Rio Grande Express Co	194 0
and the state	673	Colorado Telephone Co	4 1
	674	Pacific Express Co	98
to the loss	675	Wells Fargo & Co, Express	11 2
as and the	676	Western Union Telegraph Co	14 5
and a second	677	Denver Post	18
Nov. 25, 1901	678	J. L. Taggart	81 (
Dec. 5, 1901	683	Smith-Brooks Printing Co	1,783 6
Dec. 16, 1901	699	W. H. Kistler Stationery Co	434 7
Dec. 18, 1901	712	T. A. Bradford	100 (
Dec. 19, 1901	715	Guy LaCaste	1 5
Dec. 21, 1901	730	J. A. McDowell	66 9
Dec. 24, 1901	831	H. W. Adsmond	62
Dec. 28, 1901	844	J. H. Duncan	59 (
Jan. 3, 1902	877	W. F. Clifford	50
Mary Land	881	W. C. Munsell	100
Jan. 4, 1902	904	Leroy B. Cartter	64
Jan. 11, 1902	945	Smith-Brooks Printing Co	1,343
Jan. 30, 1902	1030	M. I. Pollok	100
	1031	T. A. Bradford	100
and IN 201	1032	Clara D'Arcy	28
Tan. 31, 1902	1122	M. I. Pollok	17
	1123	Georgia Hoyt	21
	1124	F. J. Emperor	21
	1126	David A. Mills	321
	1135	The Mills Publishing Co	7
	1136	Katherine Maloney	100
	1140	N. O. North	100
	1142	Georgia Hoyt	100
	1144	W. J. Hamilton	110

### LIST OF WARRANTS

DRAWN AGAINST THE GENERAL INCIDENTAL FUND-Continued.

Date	No.	NAME	An	nount
Feb. 1, 1902	1149	Alfred C. Montgomery	\$	200 00
	1154	Carrie Shimpfky		17 50
Feb. 4, 1902	1183	The Mills Publishing Co		141 35
	1184	Dan B. Carey		223 50
Feb. 5, 1902	1187	Ben Simon		100 00
Feb. 6, 1902	1191	American District Telegraph Co		7 90
	1193	State Engineering Gauging Fund		100 00
	1194	C. C. Post		4 75
	1195	Western Union Telegraph Co		12 99
	1196	Postal Telegraph Cable Co		2 03
	1197	City Package Delivery & Express Co		2 00
Feb. 8, 1902	1253	Denver & Rio Grande Express Co		76 77
	1254	Wells Fargo Express Co		23 66
	1255	Wyckoff, Seamans & Benedict		8 50
	1256	Denver Post		2 98
	1257	Tesdora Abeyta		68 10
Feb. 11, 1902	1271	W. H. Kistler Stationery Co		367 87
Feb. 17, 1902	1359	W. C. Munsell		100 00
	1362	L. M. Goddard		100 00
Feb. 18, 1902	1363	C. C. Post		150 00
	1367	J. L. Hilton		75 00
	1369	Pacific Express Co		14 63
	1373	The Mills Publishing Co		180 70
Feb. 19, 1902	1374	Smith-Brooks Printing Co		3,103 74
	1375	Smith-Prooks Printing Co		1,348 06
Feb. 20, 1902	1378	Colorado Springs Gazette		3 75
	1379	Smith Premier Typewriter Co		1 50
	1380	Daily Press		3 75
	1382	Leadville Publishing and Printing Co		3 75
	1383	Times-Sun Publishing Co		3 75
	1384	Pueblo Star Journal		3 75
	1385	Denver Post		3 02
	1386	Denver & Rio Grande Express Co		26 57
	1387	Republican Publishing Co		3 75

### LIST OF WARRANTS

#### DRAWN AGAINST THE GENERAL INCIDENTAL FUND-Continued.

Date	No.	NAME,	Amount
Feb. 20, 1902	1388	Rocky Mountain News	\$ 3 75
Feb. 24, 1902	1396	W. M. Bridges	60 25
Feb. 25, 1902	1401	Western Union Telegraph Co	31 09
	1402	American District Telegraph Co	13 93
an ball	1407	Smith Premier Typewriter Co	5 00
Feb. 26, 1902	1408	Wells Fargo Express Co	17 15
Feb. 27, 1902	1421	T. A. Bradford	100 00
	1422	M. I. Pollok	100 00
mad 2 Strall	1423	K. Maloney	100 00
	1424	Georgia Hoyt	100 00
Feb. 28, 1902	1536	W. F. Robinson	27 50
Mar. 1, 1902	1648	G. A. Montgomery	60 00
Instant State	1649	E. L. Alexander	60 0
	1650	Frank Zavitts	60 0
THE LAND	1651	Agnes Shimin	60 0
	1652	E. L. Christianson	60 0
and the second	1653	A, Etzel	60 0
In age - State	1654	Edwin N. Burdick	60 0
an and the	1655	E. K. O'Burne	60 0
	1656	C. G. Beldan	60 0
	1657	Mary Hall	60 0
	1658	John W. Dwyer	45 0
and the state	1659	Thos, Kane	45 0
15 mars	1660	Wesley Nethers	45 0
Sen	1661	Katie Davis	45 0
-	1662	L. E. Howard	45 0
10.00	1663	B. Schradsky	45 0
	1664	Francis Nowell	45 0
22301	1665	W. A. Guyselman	60 0
	1666	Herman Gabrin	45 0
2	1667	John Paker	45 0
	1668	John Gaffnay	45 0
2.16	1669	Harry Grant	30 0
	1670	Burnard Deveiny	30 0

### LIST OF WARRANTS

#### DRAWN AGAINST THE GENERAL INCIDENTAL FUND-Continued.

Ďate	No.	NAMĘ	Amount
Mar. 1, 1902	1671	I,eo. McFeeley	\$ 80 00
	1672	Vincent Leahy	30 00
	1673	Harry David	30 00
	1674	Gaylord Lloyd	30 00
	1675	B. L. Pollock	60 00
	1679	W. J. Thompson	45 00
Mar. 3, 1902	1682	M. R. Downing	60 00
	1684	C. V. Clay	25 00
Mar. 4, 1902	1685	Geo, Meyers	53.60
	1691	D. A. Mills	325 00
Mar. 5, 1902	1692	W. J. Hamilton	20 00
Mar. 6, 1905	1694	W. H. Kistler Stationery Co	321 02
	1699	Alfred C. Montgomery	125 00
	1703	W. H. Funderburk	65 10
Mar. 8, 1902	1709	W. H. Kistler Stationery Co	72 33
	1710	Thiel Detective Co	162 50
	1711	City Transfer Co	1 00
	1714	Ben Simon	100 00
Mar. 10, 1902	1715	Sterling News	33 61
Mar. 12, 1902	1731	W. C. Munsell	100 00
	1732	J. M. Olguin	71 30
	1740	W. H. Kistler Stationery Co	538 92
Mar. 13, 1902	1750	Pacific Express Co	6 70
Mar. 15, 1902	1781	Robt. J. Jones	7 40
	1782	C. C. Post	111 5
	1783	James D, Merwin	9 10
	1784	J. S. Stahl & Co	83 50
	1785	E. McCullis	60 00
Mar. 17, 1902	1797	H. Aarons	13.50
	1798	Dan B. Carey	200 00
	1799	Western Union Telegraph Co	31 48
1111	1800	Denver & Rio Grande Express Co	7 7
	1801	Wells Fargo Express Co	18
11.52 11.51	1802	American District Telegraph Co	9 6

### LIST OF WARRANTS

### DRAWN AGAINST THE GENERAL INCIDENTAL FUND-Continued.

Date	No.	NAME	Amount
Mar. 17, 1902	1803	Postal Telegraph Cable Co	\$ 13 04
hanne Tar	1804	C. S. Thomas	187 35
An real lines	1805	Colorado Telephone Co	4 45
Ser State	1806	Frank I., Bishop	7 50
Mar. 18, 1902	1809	T. M. Lyons	75 00
le es Stat	1810	W. J. Hamilton	90 00
Mar. 19, 1902	1813	W. J. Hamilton	50 00
Mar. 20, 1902	1818	Smith-Brooks Printing Co	1,276 68
Mar. 21, 1902	1822	N. Buchholz	50 00
Mar. 22, 1902	1830	W. H. Kelly	114 00
and and	1831	M. M. Detch	95 00
	1832	Samuel C. Edwards	95 00
	1833	John C. Connelly	76 00
	1834	Peter Jennings	95 00
	1835	A. K. Hill	76 0
	1836	John Scholtz	26 0
	1837	Jose I. Garcia	76 0
	1838	Mary Shuff	76 0
	1839	Carrie A, Tanner	76 0
	1840	W. T. Kemp	76 0
	1841	W. N. Moone	76 0
	1842	Rev. Bruce Brown	. 57 0
	1843	David F. How	50 0
146 18 41	1844	John Ifinger	57 0
	1845	W. F. Thompson	57 0
	1846	Mary Kilduff	57 0
	1847	J. H. Brinkman	76 0
	1848	Thos. Taylor	57 0
	1849	H. C. Fletcher	- 57 0
	1850	Frank I., Faulkner	57 0
	1851	Tim Crowley	76 0
TT 1	1852	T. A. Wheeler	76 0
	1853	F. T. Tanquary	76 0
	1854	B. P. Peck	57 0

### LIST OF WARRANTS

#### DRAWN AGAINST THE GENERAL INCIDENTAL FUND-Continued.

#### Date No. NAME Amount Mar. 22, 1902 1855 Frank A. Robertson \$ 57 00 1856 S. A. Porter 76 00 1857 Mary Rogers 76 00 1858 Daisy Dwelle 76 00 James Galligan 1859 38 00 Chas, Dunfield 1860 38 00 Arnold T. Schooley 1861 38 00 Tim Walsh\_\_\_\_\_ 1862 38 00 W. N. Haas 1863 76 00 Eliza M. Anderson 1864 76 00 Charles W. Steele 1865 76 00 1866 J. M. Hurley 57 00 Edna Eno 1898 76 00 1905 W. H. Kistler Stationery Co 207 72 Mar. 25, 1902 1913 F. D. McKenney 50 00 1918 Henry Eastin 62 30 1919 Adams Express Co 10 65 Denver & Rio Grande Express Co 1920 18 00 1921 Dan B. Carey 225 00 Mar. 26, 1902 1924 E. L. Christensen 16 00 B. L. Pollock 1925 16 00 W. C. Edwards 1926 16 00 T. M. Lyons 1927 50 00 1930 W. H. Kelley 60 00 M. M. Detch 1931 50 00 Mar. 27, 1902 1932 David A, Mills 415 00 1933 A. Etzel 16 00 1934 W. J. Hamilton 60 00 Mar. 28, 1902 1937 D, H, Hill 15 00 Georgia Hoyt 1939 100 00 T. A. Bradford 100 00 Mar. 31, 1902 1947 Katherine Maloney 1948 100 00 1949 M. I. Pollok 100 00 April 2, 1902 2101 Ben Simon 100 00

# LIST OF WARRANTS

### DRAWN AGAINST THE GENERAL INCIDENTAL FUND-Continued.

Date	No.	NAME	Amount
April 3, 1902	2109	W. C. Munsell	\$ 100 0
	2110	Smith-Brooks Printing Co	1,280 9
	2111	Smith-Brooks Printing Co.	3,578 2
-	2112	Smith-Brooks Printing Co	380 9
April 4, 1902	2115	Grace P. Lindsley	99 50
April 5, 1902	2120	J. I., Hilton	132 0
	2121	M. N. Jones	15 0
	2122	E. O. Price	36 0
	2123	Western Union Telegraph Co	5 9
April 7, 1902	2155	W. H. Kistler Stationery Co	744 6
April 9, 1902	2174	M. A. Shute	2 0
	2176	Haswell Drug Co	2 6
	2177	Pacific Express Co	2 6
April 14, 1902	2197	J. S. Stahl & Co	87 7
April 17, 1902	2202	A. B. Gray	75 0
April 18, 1902	2203	Smith Premier Typewriter Co	70 0
	2206	David A. Mills	504 0
	2207	C. A. Roberts	75 0
and the state	2208	Geo. M. Post	75 0
April 21, 1902	2216	Smith Premier Typewriter Co	79 70
April 27, 1902	2221	Smith Premier Typewriter Co	6 50
April 22, 1902	2222	Wyckoff, Seamans & Benedict	10 00
	2223	Denver Typewriter Exchange Co	24 7
	2224	Denver & Rio Grande Express Co	23 55
and the first	2225	City Transfer Co	2 9
	2226	Denver Post	44 9
	2227	Harry A, Lee	5 19
10 mm	2229	A. B. Gray	100 0
April 29, 1902	2264	D. A. Mills	3 5
	2265	Herman Luders	1,525 3
April 30, 1902	2334	M. I. Pollok	100 00
	2335	T. A. Bradford	100 00
	2336	Katherine Maloney	100 00
a la companya da la	2396	Olney Newell	150 0

### LIST OF WARRANTS DRAWN AGAINST THE GENERAL INCIDENTAL FUND-Continued.

Date	No.	NAME,	Amount
April 30, 1902	2397	Smith-Brooks Printing Co	\$ 3,753 28
	2398	Smith-Brooks Printing Co	2,790 74
and a state	2399	Eliza Anderson	100 00
10 C	2400	Emma Marlow	100 00
1=12	2401	J. M. Hamvick	150 00
725	2402	R. R. Kirk	150 00
May 1, 1902	2404	Dan. B. Carey	235 70
	2413	W. H. Kistler Stationery Co	490 62
Course and	2416	R. S. Morrison	75 00
	2417	Morrison & De Sota	500 00
2.1	2418	C. C. Post	100 00
May 2, 1902	2432	Percy S. King	17 90
	2433	Kendall B, Castle	7 00
	2434	Bloodgood, Kemper & Bloodgood	6 15
	2435	Thiel Detective Service Co	115 50
	2436	L. M. Goddard	70 50
May 3, 1902	2438	Ben, Simon	100 00
May 5, 1902	2443	Crescencio Valdez	81 70
May 6, 1902	2449	Keith's Bureau	236 00
May 8, 1902	2451	W. C. Munsell	100 00
May 9, 1902	2455	J. L. Hilton	33 00
	2456	American District Telegraph Co	14 25
	2458	Postal Telegraph Cable Co	5 24
	2462	Rocky Mountain News	54 12
	2463	Republican Publishing Co	7 70
	2464	Pueblo Star-Journal	7 70
	2465	Pacific Express Co	5 54
	2466	Smith Premier Typewriter Co	80 00
	2467	Aspen Democrat	5 94
	2468	Denver Post	39 65
	2469	Denver Times	7 35
	2470	Durango Democrat	5 06
	2471	Cripple Creek Times	5 94
	2472	J. S. Stahl & Co	21 50

### LIST OF WARRANTS DRAWN AGAINST THE GENERAL INCIDENTAL FUND-Continued.

Date	No.	NAME	Amount
May 9, 1902	2473	Adams Express Co	\$ 15
1.1.1.1	2474	Wells Fargo & Co. Express	15 5
	2475	Pacific Express Co	2 0
and in the	2476	Denver & Rio Grande Express Co	25 6
May 10, 1902	2500	Wyckoff, Seamans & Benedict	5 7
May 12, 1902	2503	Western Union Telegraph Co	31 6
May 13, 1902	2511	W. J. Hamilton	500 0
	2512	S. J. Dunleavy	228 3
May 14, 1902	2514	Martha J. Spears	112 8
	2515	Colorado Springs Gazette Publishing Co	6 8
	2516	Colorado Telephone Co	2 3
	2517	The Record Printing and Publishing Co	5 0
	2518	The Rocky Mountain News	7 3
	2519	Wells Fargo & Co. Express	25 0
	2520	Denver & Rio Grande Express Co	26 9
	2521	American District Telegraph Co	9 8
May 16, 1902	2539	Smith-Brooks Printing Co	3,000 (
	2540	Smith-Brooks Printing Co	3,000 (
	2541	Smith Brooks Printing Co	1,163 (
May 17, 1902	2542	A. B. Gray	150 (
May 22, 1902	2569	W. H. Bryant	200 (
May 29, 1902	2591	Eliza M, Anderson	100 (
	2592	Emma Marlow	100
	2594	Lulu Fowkes	124 (
	2595	Helen M, Kane	130
May 31, 1902	2668	Richard Ballenger	10
	2669	M. I. Pollok	100
	2670	Katharine Maloney	100
	2707	Thomas A, Bradford	100
une 6, 1902	2751	W. H. Kistler Stationery Co	326
une 11, 1902	2777	David A, Mills	595
une 13, 1902	2855	Dan B. Carey	229
	2856	Frank E. Gove	27
	2857	Hadley's Delivery and Storage Co	1

### LIST OF WARRANTS

### DRAWN AGAINST THE GENERAL INCIDENTAL FUND-Continued.

	Date	No.	NAME	Amount
June	13, 1902	2859	Rocky Mountain News	\$ 558
		2860	J. L. Hilton	38 00
		2861	Western Union Telegraph Co	41 59
		2862	Wells, Fargo & Co., Express	7 89
June	16, 1902	2882	W. C. Munsell	100 00
		2886	American District Telegraph Co	17 75
		2887	Postal Telegraph Cable Co	3 74
		2888	Denver & Rio Grande Express Co	32 21
		2890	Lulu Fowkes	59 94
		2891	Smith-Brooks Printing Co	583 03
		2892	Republican Publishing Co	4 55
June	20, 1902	2929	The Denver Post	91 07
		2930	Pacific Express Co	17 35
		2931	Martha J. Spear	59 00
		2933	John H. Gabriel	248 50
		2934	Wells, Fargo & Co., Express	6 19
une	24, 1902	2953	Eliza M. Anderson	100 00
		2954	A, B. Gray	110 00
une	26, 1902	2958	T. A. Bradford	100 00
une	30, 1902	3031	M. I. Pollok	100 00
		3032	B, Simon	100 00
		3033	Katharine Maloney	100 00
		3070	Myra Ronald	100 00
		3081	Emma Marlow	100 00
uly	2, 1902	3103	W. C. Munsell	100 00
uly	3, 1902	3133	Wyckoff, Seamans & Benedict	50 75
		3135	Nellie Preston	59 10
uly	9, 1902	3185	Gazette Publishing Co	40 00
		3186	Ballenger & Richards	42 00
uly	15, 1902	3218	Smith-Brooks Printing Co	1,266 33
		3219	Smith-Brooks Printing Co	101 85
uly	17, 1902	3222	W. H. Kistler Stationery Co	473 24
uly	28, 1902	3267	Katherine Maloney	100 00
uly	30, 1902	3296	A. B. Gray	100 00

### LIST OF WARRANTS

### DRAWN AGAINST THE GENERAL INCIDENTAL FUND-Continued.

Date	No.	NAME	Amount
July 31, 1902	3359	M. I. Pollok	\$ 100 00
	3360	B. Simon	100 00
	3361	T. A. Bradford	100 00
Aug. 6, 1902	3461	John A. Webber	18 20
	3462	A, J. Hogan	59 6
Aug. 7, 1902	3490	C. P. Link	28 0
Aug. 8, 1902	3496	David A. Mills	661 0
	3497	Dan B. Carey	229 7
	3498	Smith-Brooks Printing Co	1,238 1
Aug. 9, 1902	3501	Dan B. Carey	240 3
Aug. 13, 1902	3518	Denver & Rio Grande Express Co	14 6
	3519	Adams Express Co	4 0
	3520	Pacific Express Co	1 2
	3521	Wells Fargo Express Co	10 1
	3522	The Crystal Co	21
	3523	The Haswell Drug Co	27
	3524	M. A. Shute	1 2
	3525	Autiseptic Manufacturing Co	4 5
	3526	Rocky Mountain News	46 9
	3527	Advertiser Publishing Co	5 6
	3628	The City Transfer Co	18
	3529	Otis B. Spencer	7 3
	3530	Western Union Telegraph Co	28 7
	3531	The Mills Publishing Co	25 0
Aug. 14, 1902	3560	American District Telegraph Co	28 2
	3561	Postal Telegraph Cable Co	1 5
Aúg. 15, 1902	3567	W. H. Kistler Stationery Co	118 8
	3568	H. T. O'Reilly	234 5
Aug. 16, 1902	3571	Duncan W. Miller	3 3
	3572	G. M. Post	7 3
Aug. 19, 1902	3584	E. C. Redman	13 2
	3585	John T. Joyce	4 5
Aug. 20, 1902	3588	Dr. W. C. Mitchell	102 1
Aug. 23, 1902	3607	Thos, A, Bradford	100 0

.

### LIST OF WARRANTS

### DRAWN AGAINST THE GENERAL INCIDENTAL FUND-Continued.

#### REVENUE, 1902.

	Date	No.	NAME	Amount
Aug.	27, 1902	3622	J. M. Jackson	\$ 100 0
		3626	W. C. Munsell	100 0
Aug.	28, 1902	3629	A. C. Montgomery	24 0
Aug.	29, 1902	3646	T. M. Lyons	65 00
Aug.	30, 1902	3755	M. I. Pollok	100 00
		3756	Ben Simon	100 00
		3757	Katherine Maloney	100 00
Sept.	3, 1902	3786	C. L. Stonaker	10 20
		3787	E. Blanche Badger	27 00
		3788	Denver Post	1 82
		3789	Otis B. Spencer	5 00
		3790	C. T. Pease & Co	50 00
		3791	Western Union Telegraph Co	8 89
Sept.	4, 1902	3796	Denver & Rio Grande Express Co	20 12
ept.	13, 1902	3881	Smith-Brooks Printing Co	2.031 10
		3882	Smith-Brooks Printing Co	385 67
Sept.	15, 1902	3887	W. H. Kistler Stationery Co	247 19
		3888	Ballenger & Richards	12 00
Sept.	18, 1902	3922	W. E. Rohde	10 00
		3924	Dan B. Carey	400 00
ept.	23, 1902	3952	David A. Mills	392 00
		3953	W. C. Munsell	100 00
ept.	30, 1902	3987	Katherine Maloney	100 00
		3988	M. I. Pollok	100 00
		3989	Thos, A. Bradford	100 00
		3991	J. L. Hilton	198 88
		3992	John T. Joyce	93 85
ect.	1, 1902	4130	American District Telegraph Co	14 05
		4131	Western Union Telegraph Co	25 24
		4132	James D. Merwin	5 00
		4133	Pacific Express Co	2 91
		4134	Wells Fargo Express Co	3 41
		4135	Adams Express Co	3 40
		4136	Postal Telegraph Co	2 26

21

BIENNIAL REPORT AUDITOR OF STATE OF COLORADO.

### LIST OF WARRANTS

### DRAWN AGAINST THE GENERAL INCIDENTAL FUND-Concluded.

#### REVENUE, 1902.

Date	No.	NAME	Amount	
Oct. 1, 1902	4137	W. F. Robinson Printing Co	'1	75
	4138	The Rocky Mountain News	60	27
	4139	Otis B. Spencer	5	00
	4140	J. D. Dunn	5	00
		Total Revenue, 1902	\$ 145,226	80

322

# STATEMENT

OF THE

Receipts and Disbursements of the State of Colorado for the Years 1877 to 1902, Inclusive.

### RECEIPTS AND DISBURSEMENTS OF THE STATE OF COLORADO FOR THE YEARS 1877 TO 1902, INCLUSIVE.

#### STATE VALUATION.

	Total State	TO	ſAL,
YEAR	Valuation	Biennial Receipts From all Sources	Biennial Disbursements
1877 1878	\$ 43,453,946 43,072,648	\$ 307,893 53	*\$ 431,696 63
1879 1880	58,315,389 ) 73,698,746 )	557,471 19	536,058 74
1881 1882	96,135,305 ) 104,440,683 )	953.286 60	821,684 49
1883 1884	110,759,756 ) 115,675,014 )	1,483,468 00	1,144,107 81
1885 1886	115,420,193 ) 124,269,710 )	1.791,813 98	1,515,951 80
1887 1888	$141,323,684 \\ 168,812,246 \\ $	2.280,179 85	1,720,830 31
1889 1890	193,254,127 ) 220,544,064 5	3,149,796 02	2,921,211 15
1891 1892	231,405,296 ) 236,884,449 )	4,104,356 83	4.301,609 07
1893 1894	228,722,417 208,905,279	3,356,841 42	3,638,893 32
1895 1896	202,584,334 ) 206,598,561 )	3,711,272 83	3,775,063 46
1897	199,324,940 ) 192,243,080 )	3,471,762 81	3,486,601 20
1899 1900	203,486,692 ) 216,776,356 )	3,425,404 55	3,108,273 89
<b>1901</b>	465,874,288 ) 354,002,501 )	4,616,276 83	4,672.850 43
Totals		\$ 33,209,823 44	\$ 32.074,832 30

\* \$46,008.34 of this amount is balance of territorial indebtedness assumed by the state.

326 BIENNIAL REPORT AUDITOR OF STATE OF COLORADO.

### RECEIPTS AND DISBURSEMENTS

OF THE STATE OF COLORADO FOR THE YEARS 1877 TO 1902, INCLUSIVE.

YEAR	Biennial General Revenue	Biennial Special Funds
1877	\$ 340,416 20	
1879	326,939 07	
881	568,588 58	
1883}	1,026,970 08	
1885}	951,082 32	\$ 97,350 50 E 400,000 00
1887}	860,886 21	) 72,118 22 E 400,000 00
1889}	1,755.440 92	{ 292,098 98 E 920,000 00
/	1,253,753 02	381,084 96
1893}	1,338,811 39	{ 148,016 00 E 550,000 00
1895	1,189,395 26	144,954 98
1897	1,195,173 18	1,500 00
1899 { 1900 {	1,178,398 75	217,660 00
1901	1,991,378 30	
Totals	\$ 13,977,233 28	\$ 3,624.783 64

#### APPROPRIATIONS.

E-Appropriation for Capitol Building.

# ANNUAL CORPORATION LICENSE TAX.

### ANNUAL CORPORATION LICENSE TAX.

Number of notices mailed during the year 1901		22,104								
Number of notices returned unclaimed, 1901		7,810								
Number of companies that responded, 1901		3,455								
Number of notices mailed during the year 1902										
Number of notices returned uuclaimed, 1902.										
Number of companies that responded, 1902.										
Received from 2,205 companies, without protest, for 1901 tax	\$23,877 51									
Received from 749 companies, under protest, for 1901 tax	34,172 81									
Total.		\$58,050 32								
Received from 2,456 companies, without protest, for 1902 tax	\$30,490 34									
Received from 144 companies, under protest, for 1902 tax	5,334 87									
Total		35,825 21								
Total receipts		\$93,875 53								

# INDEX.

### STATEMENT OF OUTSTANDING BONDS

	Per Cent	1890	1891	1892	1893	1894	1895	1896	1897	1898	1899	1900	1901	1902	1903	1904	1905	1906	1907	1908	1909	1910	1911	1912	1913	1914	1915	1916	1917	1918	1919	1920	1921	1922	TO	TALS
Capitol Building Bonds (Act of 1883), issued July 1, 1890 \$ 150,	,000 31/2																																			
Capitol Building Bonds (Act of 1883), issued Jan. 1, 1891 150,	,000 31/2	\$ 2,625	5 \$ 10,50	0 \$ 10,5	00 \$ 10,50	00 \$ 10,50	0 \$ 10,5	500 \$ 10,500	\$ 10,50	\$ 10,500	\$ 10,500	\$ 10,500	\$ 10,500	\$ 10,500	\$ 10,500	\$ 10,500	\$ 7,875																		\$	157,500
Sinking Fund for 1890 issue			• •••••••								30,000	30,000	30,000	30,000	30,000																					150,000
Sinking Fund for 1891 issue			• ••••••									30,000	30,000	30,000	- 30,000	30,000																				150,000
Capitol Building Bonds (Act of 1891), dated Jan. 1, 1892 300,	,000 4		• •••••••	. 9,3	00 12,00	00 12,00	0 12,0	12,000	12,000	12,000	12,000	12,000	12,000	12,000	12,000	12,000	12,000	\$ 12,000	\$ 2,700							*										180,000
Sinking Fund for above issue			• ••••••										60,000	60,000	60,000	60,000	60,000																			300,000
Casual Deficiency Bonds (Act of 1895), issued Sept. and Dec., 1895	,000 4							*** 4,000	* 4,00	* 4,000	4,000	4,000	4,000	4,000	4,000	4,000	4,000	4,000	4,000	\$ 4,000	\$ 4,000	\$ 4,000														60,000
Sinking Fund for above issue			• ••••••														20,000	20,000	20,000	20,000	20,000															100,000
Cripple Creek Insurrection Bonds (Act of 1865), issued Sept. and Dec., 1895	,500 4							*** 2,82	0 * 2,82	* 2,820	2,820	2,820	2,820	2,820	2,820	. 2,820	2,820	2,820	2,820	2,820	2,820	2,820														42,300
Sinking Fund for above issue			• ••••••														14,100	14,100	14,100	- 14,100	14,100															70,500
Leadville Insurrection Bonds (Act of 1897), issued Sept. 1, 1897	,000 4								. ** 2,97	** 8,920	8,920	8,920	8,920	8,920	8,920	8,920	8,920	8,920	8,920	8,920	8,920	8,920	\$ 8,920	\$ 8,920	\$ 8,920	\$ 8,920	\$ 8,920	\$ 8,920	\$ 8,920	\$ 8,92	0 \$ 8,92	\$ 8,92	20 \$ 8,92	0 \$ 5,94	5	223,000
Sinking Fund for above issue			• ••••••																						22,300	22,300	22,300	22,300	22,300	22,30	0 22,30	22,30	00 22,30	22,300	0	223,000
																															·				\$	1,656,300
Total Interest		\$ 2,625	\$ 10,50	0 \$ 19,8	00 \$ 22,50	00 \$ 22,50	0 \$ 22,5	500 \$ 29,320	\$ 32,29	\$ 38,240	\$ 38,240	\$ 38,240	\$ 38,240	\$ 38,240	\$ 38,240	\$ 38,240	\$ 35,615	\$ 27,740	\$ 18,440	\$ 15,740	\$ 15,740	\$ 15,740	\$ 8,920	\$ 8,920	\$ 8,920	\$ 8,920	\$ 8,920	\$ 8,920	\$ 8,920	\$ 8,92	0 \$ 8,92	\$ 8,92	0 \$ 8,92	0 \$ 5,94	5 \$	662,800
Total Principal \$ 993,	500										\$ 30,000	\$ 60,000	\$ 120,000	\$ 120,000	\$ 120,000	\$ 90,000	\$ 94,100	\$ 34,100	\$ 34,100	\$ 34,100	\$ 34,100				\$ 22,300	\$ 22,300.	\$ 22,300	\$ 22,300	\$ 22,300	\$ 22,30	6 \$ 22,30	0 \$ 22,30	00 \$ 22,30	0 \$ 22,30	0 \$	993,500
Grand Total		\$ 2,625	\$ 10,50	0 \$ 19,8	00 \$ 22,50	00 \$ 22,50	0 \$ 22,5	500 \$ 29,320	\$ 32,255	\$ 38,240	\$ 68,240	\$ 98,240	\$ 158,240	\$ 158,240	\$ 158,240	\$ 128,240	\$ 129,715	\$ 61,840	\$ 52,540	\$ 49,840	\$ 49,840	\$ 15,740	\$ 8,920	\$ 8,920	\$ 31,220	\$ 31,220	\$ 31,220	\$ 31,220	\$ 31,220	\$ 31,25	20 \$ 31,22	0 \$ 31,22	20 \$ 31,2	20 \$ 28,24	5 \$	1,656.300
	of 18	207		_									1	1	1							1	1	1								1				d T.I

4

\* Paid out of Interest Fund. (Laws of 1897, p. 136.)

\*\* Paid from General Revenue Fund.

\*\*\* Paid out of Interest Fund or General Revenue Fund. (Laws of 1895, p. 181.)

SHOWING IN DETAIL THE AMOUNTS DUE FOR INTEREST AND PRINCIPAL AS THEY FALL DUE IN EACH YEAR.

Aud. L1

.

# INDEX.

bstract	s of Assessment—	PAGI	E.
	Acres of agricultural land.	201,	202
	Acres of coal land	205,	206
	Acres of grazing land	203,	204
	Acres of oil land	207,	208
	Acres of other mineral land and kind thereof	209,	210
	Amount of capital employed in manufactures	235,	236
	Asses	241,	242
	Average value of merchandise	233,	234
	Bank stock or shares in any bank	281,	282
	Bicycles	275,	276
	By counties, for 1901 and 1902	85,	198
	Carriages and vehicles of every description	269,	270
	Cash value bank deposits in state	265,	266
	Cash value bank deposits out of state	267,	268
	Cattle	243,	244
	Clocks and watches	255,	256
	Diamonds, jewelry, gold and silver plate	257,	258
	For 1901 and 1902, with increase and decrease	81,	82
	Furniture and fixtures	277,	278
	Goats	249,	250
	Gross output, metalliferous mining claims	223,	224
	Horses	237,	238
	Household property, over and above exemption	271,	272
	Improvements on land, and kind of land thereof	211,	212
	Improvements on metalliferous mining claims	221,	222
	Improvements on public lands	213,	214
	Improvements on town and city lots		
	Libraries	273,	274
	List of warrants drawn against the general incidental fund		
	Metalliferous mining claims	219,	220
	Miles of railroad	225,	226
	Other railroad property	227,	228

334 INDEX.		
Abstract of Assessment-Continued	PAG	E.
Miles of telegraph lines	229,	230
Miles of telephone lines.	231,	232
Military polls, 1901 and 1902, with increase and decrease	83,	84
Miscellaneous animals	251,	252
Miscellaneous property		
Money, credits, book and other accounts.		
Mules	239.	240
Musical instruments	253,	254
Of state, by counties, from 1877 to 1902, inclusive	In	sert
Promissory notes, bonds, debentures, etc	261,	262
Recapitulation of all counties, for 1901 and 1902	199,	200
Sheep	245,	246
Special privileges and franchises	263,	264
Stock or shares in any corporation doing business in the state	283,	284
Swine	247,	248
Town and city lots	215,	216
Amounts charged each county for state taxes-		
For the fiscal year 1901	In	sert
For the fiscal year 1902.		sert
Annual Corporation License Tax		329
Auditor's report		1-8
Estimated expenditures for the fiscal years 1903 and 1904		13
Estimated general revenue fund income for the fiscal years 1903 and 1904.		14
General ledger accounts		7-63
Statement of outstanding bonds, showing in detail the amounts due for interest and		
principal as they fall due in each year	In	sert
Statement of the receipts and disbursements of the State of Colorado, for the years	5	
1877 to 1902, inclusive	325,	326
Statement showing-		
Additional assessments and increases on tax levies of all funds for two fiscal years ending June 30, 1902, as reported on county clerk's semi-	-	
annual statements		
Apportionment of public school income tund for the years 1901 and 1902	. 79,	, 80
Appropriations made by Twelfth General Assembly—		
From general fund		68
From capitol building revenues of 1901 and 1902 and unexpended balances		70
From excess revenues of years prior to 1901		69
From internal improvement permanent and income funds	- 2	69
From internal improvement permanent and income funds re maining unnaid		70

IN		


Statem	ent showing-Certificates of indebtedness-	PAGE.
	Issued during two years ending November 30, 1902	71
	Recapitulation	72
	Redeemed	71
	Delinquent tax levy balances due the state from the several counties, on all funds, June 30, 1902	
	Estimated floating debt of state, November 30, 1902	10, 11
	Rate of tax levy for general and special purposes, for the years 1876 to 1902, inclusive	
	Rebates, decreases in assessment, and taxes declared unavailable, on tax levies of all funds, for two years ending June 30, 1902, as reported on county clerks' semi-annual statements	

335

# RECEIVED

SEP 2 7 2017

STATE PUBLICATIONS Colorado State Library



No. COUNTIES	1877	1878	1879	1880	1881	1882	1883	1884	1885	1886	1887	1888	1889	1890	1891	1892	1893	1894	1895	1896	1897	1898	1899	1900	1901	1902	
1 Arapahoe	\$ 10,686,991 00	\$ 11,993,990 00	\$ 16,517,693 00	\$ 18,830,603 00	\$ 28,970,573 00	\$ 34,557,730 00	\$ 34,912,030 00	\$ 36,201,720 00	\$ 36,422,085 00	\$ 38,202,415 00	\$ 47,037,574 00	\$ 55,516,175 00	\$ 68,102,975 00	\$ 86,445,020 00	\$ 92,887,040 00	\$101,672,657 00	\$103,708,585 00	\$ 85,860,910 00	\$ 82,131,705 00	\$ 80,378,901 00	\$ 79,271,985 00	\$ 69,299,542 00	\$ 70,187,209 00	\$ 77,766,491 00	\$157,149,062 00	\$120,722,485 00 1	1
2 Archuleta		1							253,726 00	281,395 01	354,528 21	402,302 00	351,979 00	348,334 70	418,681 00	412,722 50	412,020 00	408,384 36	360,485 00	396,815 00	428,829 00	426,591 00	509,121 00	600,135 00	1,522,041 00	1,160,806 00	2
													956,868 00	945,161 00	823,128 00	658,033 00	688,167 00	519,639 00	296,482 00	312,226 00	254,382 00	252,410 00	203,134 00	276,730 00	771,335 00	978,755 00	
4 Bent	1,950,741 96	2,279,376 00	2,732,154 00	2,736,110 00	2,828,531 00	3,282,011 00	3,663,284 00	4,035,110 00	4,149,303 00	4,322,994 00	4,908,231 00	7.824,469 00	1,285,821 00	1,467,617 00	1,241,097 00	1,267,219 00	1,096,168 00	1,030,331 00	969,153 00	1,039,311 00	929,580 00	899,819 00 -	1,061,879 00	1,072,931 00	2,513,812 00	1,934,272 00	
5 Boulder 6 Chaffee	3,155,260 00	3,097,320 00	3,269,255 00	3,400,985 00	3,513,525 00	4,477,050 00	4,608,735 00	4,532,155 00	4,530,690 00	4,943,923 28	4,918,667 50	4,952,926 00	4,767,448 00	4,964,062 50	4,912,448 00	4,984,667 00	4,927,187 00	4,816,982 68	4,745,563 00	5,213,655 00	4,994,934 00	5,384,312 00	5,841,041 00	6,298,854 00	10,615,936 00 5,811,718 00	10,128,146 00 3,218,547 00	
7 Cheyenne			399,944 00	1,002,491 00	1,649,990 35	2,651,563 00	2,303,864 00	2,567,044 41	2,409,458 00	2,500,660 00	2,437,469 00	2,650,467 00	2,639,774 09	3,679,359 40	2,793,641 00	2,839,020 00	2,515,649 00	2,344,799 00	2,333,294 00	2,320,182 00	2,214,942 00	2,200,920 00 1,046,771 00	2,279,341 00 968,590 00	2,361,986 00 978,975 00	2.964.418 00	1.649,985 00	
8 Clear Creek	2,120,041 00	1,932,991 31	1,819,006 00	1,958,925 00	1,981,947 50	2,128,209 29	2,006,808 91	2,205,057 83					1,518,700 14	1,590,218 85	1,619,433 00	1,393,023 00	1,427,012 00	1,221,781 00 1,959,006 22	1,223,723 00 2,040,332 00	$1,249,290 \ 00$ $2,098,390 \ 00$	1,133,075 00 2,156,068 00	2,122,922 00	2,105,432 00	2.179.445 00	3,043,310 00	2,566,785 00	
9 Conejos	123,227 25	244,346 00	472,751 00	647,984 40	1,416,621 55	1,486,293 00	1,547,013 00	1,573,086 00	1,789,018 66 1,318,853 00	1,910,296 44 1,500,527 00	1,899,852 04 1,437,147 00	1,968,728 89 1,718,510 00	1,912,206 21 1,889,142 00	2,013,429 40 1,844,469 00	1,999,296 00 1,700,470 00	1,907,903 00 1,795,624 00	1,933,357 00 1,754,862 00	1,652,419 00	1,791,281 00	1.813.826 00	1,833,474 00	1,751,819 00	1,785,989 00	1,843,835 00	3,589,705 00	2,282,622 00	9
10 Costilla	229,870 00	319,571 92	579,896 60	716,833 26	789,673 22	958,981 43	936,399 51	780,872 90	743,513 61	724,407 78	824,647 27	912,318 00	1,129,135 00	1,135.063 00	1,165,005 00	1,247,658 00	1,231,475 00	1,259,375 00	1,180,751 00	1,256,139 00	1,248,401 00	1,230,545 00	1,289,405 00	1,293,904 00	2,602,148 00	1,766,304 00 1	10,
11 Custer	549,845 00	500,654 00	716,527 00	1,550,386 00	1,418,030 00	1,478,528 51	1,245,290 13	1,019,027 00	1,056,029 00	871,728 00	936,653 00	597,878 00	831,827 00	742,376 00	741,676 00	752,121 00	694,128 00	645,715 00	. 623,578 00	651,698 00	633,135 00	625,474 00	628,557 00	623,070 00	818,710 00	947,634 00 * 1	11
							450,964 82	473,721 94 .	586,228 94	761,441 50	900,046 87	929,604 00	923,024 00	991,538 00	1,065,202 00	1,055,234 00	982,598 00	933,495 00	990,057 00	1,003,396 00	1,005,534 00	1,109,055 00	1,090,494 00	1,158,581 00	2,831,933 00	2,416,197 00 1	
					345,066 00	434,550 00	532,310 00	366,338 00	313,689 00	340,915 00	353,713 00	400,020 00	352,978 00	481,480 00	707,236 00	945,539 00	1,179,100 00	1,041,343 00	608,374 00	681,611 00	542,223 00	466,284 00	478,190 00	514,563 00	776,866 00	567,732 00 1	
14 Douglas	868,354 61	951,713 00	1,086,245 00	1,130,887 00	1,034,963 00	1,242,144 00 .	1,200,931 00	1,328,371 00	1,339,479 00	1,589,730 00	1,565,777 00	1,937,590 00	1,991,211 60	2,003,434 00	2,054,266 00	1,969,978 00	2,043,442 00	1.717,564 92	1,752,506 00	2,025,112 00	1,811,608 00	1,853,256 00	1,938,270 00	1,987,504 00	4,117,990 00	3,357,725 00 1	
15         Eagle            16         Elbert	1,149,795 00	1 909 059 59					338,454 00	370,226 00	333,326 54	500,026 00	608,617 93	1,340,458 09	1,192,025 39	1,253,634 60	1,319,604 00	1,293,280 00	1,291,064 00	1,260,954 00	1,188,852 00	1,330,594 00	1,105,692 00	1,173,331 00	1,218,254 00 1,678,431 00	1,273,249 00 1,680,300 00	3,020,916 00 3,234,542 00 -	2,103,889 00 1 2,586,743 00 1	
17 El Paso	3,150,850 00	1,202,052 52 3,076,395 00	1,558,897 00 3,750,330 00	1,595,164 00	1,447,187 00	1,610,553 00	1,766,535 00	1,987,325 00	1,941,747 00	2,023,031 04	2,095,840 00	3,496,768 00	2,135,340 00	2,232,200 88	2,141,421 00	1,989,909 00	1,860,028 00	1,800,790 00	1,882,191 00	1,951,633 00	1,776,871 00 14,097,120 00	1,857,856 00 15,564,130 00	17.055.477 00	12,845,252 00	35.679.348 00	24,375,600 00 1	
18 Fremont	935,556 00	946,363 00	1,262,070 00	4,320,320 00 1,697,005 00	4,212,435 00 2,129,253 00	4,879,375 00 2,004,155 00	4,866,995 00 2,188,650 00	4,864,565 00 2,405,865 00	4,900,935 00 2,223,704 00	5,262,270 00 2,469,005 00	6,551,870 00	8,624,845 00	9,908,500 00 2,967,720 27	10,910,195 00 3,140,286 00	11,557,880 00 3,370,261 00	11,837,271 00 3,453,436 00	11,980,005 00 3,504,092 00	11,344,605 00 3,210,556 00	11,524,700 00 3,542,089 00	14,204,100 00 3,775,494 00	3,957,746 00	4,143,108 00	4,129,102 00	4,304,531 00	9,768,235 00	7,038,923 00 1	
19 Garfield				1,001,000 00	2,123,203 00	2,001,133 00	136,781 00	302,313 50	2,223,704 00	2,409,005 00 1,719,073 00	2,835,073 00 2,118,155 00	3,031,261 00 2,600,680 65	2,308,059 62	2,235,547 00	2,717,563 00	2,358,768 00	2,567,843 00	2,126,937 00	2,167,798 00	2,223,004 00	2,176,877 00	2,082,539 00	2,178,129 00	2,252,310 00	8,106,276 00	3,864,255 00 1	19
20 Gilpin	2,053,318 00	1,827,997 00	1,981,932 00	1,958,070 00	1,961,960 00	1,943,116 00	1,871,244 00	1,820,143 00	1,777,035 00	1,790,157 98	1,750,812 00	1,713,885 00	1,863,324 00	1,719,450 20	2,131,458 00	1,774,219 43	1,727,231 00	1,481,018 00	1,573,120 00	1,634,979 00	1,805,209 00	1,910,479 00	1,933,973 00	1,944,562 00	3,052,243 00	2,487,242 00 2	20
21 Grand	56,692 25	63,866 75	60,050 75	154,493 00	205,436 00	425,079 00	353,998 00	705,000 00	776,827 00	355,080 00	317,973 00	358,482 00	342,305 00	432,707 00	374,572 00	391,537 00	298,964 00	309,729 00	296,686 00	352,237 00	315,425 00	307,747 00	265,662 00	288,488 00	492,756 00	455,760 00 2	21
22 Gunnison	29,000 00	62,014 00	136,461 00	596,553 00	1,266,962 00	2,340,956 00	3,234,490 00	2,931,945 00	2,338,380 00	2,434,073 78	2,434,055 00	2,791,683 50	2,465,543 10	2,383,702 00	2,367,932 00	2,335,409 00	2,364,456 00	2,212,160 00	2,011,994 00	2,028,316 00	1,849,078 00	1,919,072 00	1,978,705 00	2,119,138 00	7,267,861 00	3,649,774 00 2	
23 Hinsdale	518,943 00	564,396 50	647,813 00	570,468 00	757,226 00	830,460 00	698,406 00	611,324 00	454,986 00	445,753 00	408,281 00	465,650 00	504,457 00	518,761 00	524,023 00	684,513 00	1,518,852 00	489,008 37	521,132 00	553,717 00	520,011 00	430,635 00	455,018 00	546,767 00	913,015 00	660,057 00 2	
24         Huerfano            25         Jefferson	734,178 69	796,018 39	998,012 30	949,450 63	1,053,789 96	1,305,586 04	1,321,825 94	1,330,028 40	1,496,288 64	1,343,580 11	1,637,765 29	1,754,298 00	1,862,088 40	2,094,535 00	1,532,349 00	1,740,498 00	1,657,994 00	1,571,326 00	1,590,880 00	1,785,713 00	1,665,144 00	1,696,870 00	2,053,475 00	1,877,344 00 3,393,194 00	5,263,338 00 5,436,461 00	3,424,455 00 2 4,492,760 00 2	
26 Kiowa	1,181,109 00	1,988,529 00	2,502,346 00	2,774,686 98	2,606,054 34	2,747,810 33	2,746,498 30	2,846,517 17	2,893,274 50	3,232,399 45	3,775,649 75	3,945,285 92	3,878,531 57	4,384,384 73	4,369,027 00	4,214,602 00	4,651,306 00	4,449,297 00	4,328,036 00	4,035,917 00	4,008,504 00 1,063,406 00	3,996,205 00 1,092,204 00	3,427,533 00 1,027,314 00	1.024,354 00	2,773,369 00	1,730,949 00 2	
27 Kit Carson													1,362,028 46	1,383,879 26	1,381,492 48	1,326,738 00	1,396,760 00	1,270,117 00 1,143,913 00	1,130,217 00 1,003,569 00	1,141,017 00 1,055,597 00	898,479 00	933,990 00	900,942 00	950,107 00	1,522,123 00	1,907,549 00 2	
28 Lake	364,511 40	603,858 92	3,478,857 00	11.126.174 00	16,434,073 00	4,586,075 00	3,906,599 00	2,896,175 00	2,454,703 00	2.581.251 00	2,903,320 00	4,569,370 00	$1,517,200 \ 00$ $4,521,855 \ 00$	1,646,664 03 4,492,989 60	1,379,843 00 4,485,280 00	1,359,616 00 4,483,860 00	1,393,668 00 4,411,204 00	4,325,434 00	4.174.446 00	* 4,135,863 00	3,874,738 00	3,914,679 00	4,242,426 00	4,462,593 00	14,269,381 00	6,567,131 00 2	28
29 La Plata	151,259 25	254,447 00	303,075 38	414,619 70	1,089,033 00	2,162,668 00	2,243,480 50	2,091,841 00	2,073,484 00	2,251,244 00	2,351,902 00	2,576,840 00	1,967,106 00	2,008,717 00	2,201,140 00	2,301,798 00	2,524,432 00	2,078,888 00	2,335,093 00	2,381,158 00	2,334,877 00	2,245,480 00	2,257,380 00	2,345,594 00	5,244,799 00	3,442,853 00 2	29
30 Larimer	997,835 00	1,502,330 00	1,724,820 00	2,079,805 00	2,306,055 00	3,005,260 00	3,012,040 00	3,206,525 00	3,879,875 00	4,056,595 00	4,627,625 00	4,532,550 00	4,394,670 00	4,424,420 00	4,352,225 00	5,136,480 00	4,512,155 00	4,274,435 00	4,154,639 00	3,938,499 00	4,211,449 00	4,374,026 00	4,428,227 00	4,377,755 00	6,621,932 00	5,991,046 00 3	30
31 Las Animas	1,271,268 00	1,455,230 00	2,553,632 83	2,060,623 82	2,454,966 00	3,001,743 00	3,654,987 00	4,790,917 00	4,223,980 00	4,889,913 00	5,026,381 00	6,308,927 00	7,236,511 00	6,990,910 21	6,741,039 00	6,123,725 00	5,299,285 00	5,088,959 00	5,178,446 00	6,261,826 00	5,870,515 00	5,259,824 00	6,338,669 00	6,630,786 00	14,750,119 00	11,191,361 00	31
32 Lincoln													1,670,448 47	1,763,856 62	1,794,135 00	1,675,266 00	1,420,492 00	1,497,629 00	1,533,666 00	1,391,656 00	1,353,331 00	1,260,572 00	1,203,925 00	1,172,775 00	2,851,815 00	2,083,920 00	
	••••••			·····							1,420,085 00	3,326,313 10	1,845,297 18	1,736,613 14	1,701,951 00	1,706,093 00	1,742,448 00	1,705,380 00	1,547,085 00	1,624,864 00	1,499,209 00	1,518,774 00	1,517,730 00	1,516,976 00	5,661,592 00	3,047,516 00	
34         Mesa            35         Mineral				,			965,143 60	1,327,554 00	1,242,384 00	1,387,777 00	1,428,964 00	1,594,031 00	1,546,092 00	2,106,673 00	2,413,438 00	2,604,944 00	2,309,233 00	1,918,067 00	2,131,070 00	2,234,296 00	2,304,523 00	2,291,093 00	2,457,841 00	2,764,537 00	7,566,064 00	4,806,692 00	
36 Montezuma																	878,665 00	734,205 00	568,531 00	439,292 00	305,129 00 1,255,478 00	494,561 00 1,153,867 00	578,597 00 1,274,906 00	611,103 00 1,394,883 00	1,165,074 00 3,062,646 00	888,542 00 3 2,340,730 00 3	
37 Montrose							575 449 00	757 979 00	1 119 710 00	1,305,381 00	1 447 000 00	1 719 900 00	589,858 00	595,603 00	652,086 00 2,153,693 00	805,507 00 1,980,921 00	791,634 00 1,594,859 00	791,102 00 1,372,568 00	725,908 00 1,335,957 00	736,966 00 1,287,834 00	729,374 00	714,041 00	* 761,025 00	758,288 00	1,609,942 00	1,191,929 00	
38 Morgan							575,448 00	757,878 00	1,112,710 00		1,445,033 00	1,713,200 00	1,910,114 00 1,229,869 64	1,885,187 50 1,289,246 22	1,300,096 41	1,245,809 00	1,330,385 00	1,218,640 00	1,157,293 00	1,199,206 00	1,073,369 00	1,302,353 00	1,277,633 00	1,426,803 00	4,328,054 00	3,005,952 00	
39 Otero													2,301,422 00	2,222,429 21	2,454,283 00	2,620,294 00	2,479,621 00	2,067,414 00	2,085,515 00	2,686,310 00	2,421,475 00	2,475,676 00	2,620,729 00	2,829,718 00	7,915,122 00	5,738,066 00	39
40 Ouray	165,319 25	220,622 95	249,507 00	334,425 00	441,998 00	657,533 00	482,993 00	540,191 00	387,905 00	512,536 00	589,098 00	928,647 00	923,946 00	1,255,399 00	1,603,358 00	1,399,298 00	1,323,807 00	901,655 00	965,712 00	1,071,201 00	1,085,685 00	1,162,265 00	1,258,139 00	1,259,048 00	2,815,957 00	2,224,398 00	40
41 Park	788,103 00	796,239 00	955,453 54	1,349,986 50	1,779,684 06	1,952,036 00	1,911,165 57	2,093,319 36	2,041,829 09	2,076,902 69	2,026,217 51	2,483,117 00	2,412,405 26	2,212,455 20	2,036,237 00	2,075,292 00	1,929,050 00	1,851,682 00	1,676,360 00	1,718,055 00	1,619,035 00	1,544,153 00	1,672,063 00	1,541,150 00	3,480,408 00	2,462,673 00	41
													854,246 26	844,161 00	847,272 00	804,359 00	835,369 00	820,383 00	746,324_00	682,944 00	651,883 00	659,561 00	686,333 00	744,093 00	1,822,049 00	973,048 00	
					227,341 00	309,940 00	319,107 00	637,678 00	1,176,805 00	1,179,058 00	1,345,738 00	2,383,787 90	3,286,215 00	3,524,305 00	3,532,675 00	4,021,791 00	4,441,899 00	3,684,830 00	3,707,295 00	2,338,075 00	2,532,940 00	2,387,015 00	2,215,605 00	2,128,375 00	3,879,685 00	3,192,415 00	
IF Durkl	5,405,310 00	2 000 000 00	2 280 400 00										1,320,434 00	1,338,950 00	1,371,522 00	1,291,365 00	1,291,077 00	1,260,638 00	1,301,032 00	1,716,451 00	1.351,023 00	1,348,235 00	1,453,427 00 13 087 852 00	1,608,868 00	3,479,064 00	2,479,616 00	
46 Rio Blanco		3,069,639 00	3,389,400 00	3,679,100 00	4,429,400 00	7,066,720 00 .	7,286,422 00	7,671,040 00	7,684,505 00	8,093,050 00	8,518,985 00	11,022,855 00	15,997,215 00	19,524,965 00	21,807,696 00	18,907,636 00	17,987,904 00	15,661,154 00	14,546,073 00	14,669,549 00 700,313 00	12,372,538 00 673,668 00	13,055,150 00 771,044 00	13,087,852 00 790,412 00	13,763,454 00 877,141 00	27,112,682 00 1,161,932 00	24,645,035 00 1,192,968 00	
47 Rio Grande		501,874 00	478,036 00	441,109 00	467,434 00	1,081,716 00	1,093,417 00		1,354,351 00	1,315,651 00	1,308,289 00	1,482,320 00	803,138 25 1,451,009 00	888,528 00 1,484,618 00	891,488 00 1,576,503 00	807,050 55 1,748,443 00	803,346 05 1,727,858 00	753,332 00 1,519,897 00	688,693 00 1,557,894 00	1,708,230 00	1,598,545 00	1,578,464 00	1,536,477 00	1,582,012 00	2,883,600 00	1,192,968 00	
48 Routt		74,661 00	59,655 00	85,864 00	119,934 00	169,950 00	241,564 00	1,332,169 00 550,509 00	576,448 00	1,050,029 00	857,699 00	885,393 00	1,248,620 00	1,094,037 00	1,316,849 00	1,148,797 00	1,136,446 00	988,430 00	909,993 00	1,103,866 00	1,105,023 00	1,240,578 00	1,248,762 00	1,461,723 00	2,462,655 00	2,949,155 00	
49 Saguache	722,671 00	637,607 00	724,034 00	910,335 00	1,318,653 00	1,593,612 97	1,696,931 00	1,624,667 00	1,600,509 00	1,783,565 00	1,791,251 00	1,906,115 00	1,907,951 00	2,029,011 00	2,137,588 00	2,093,043 00	2,049,854 00	1,934,585 00	1,929,286 00	1,950,831 00	1,930,062 00	1,996,977 00	2,034,913 00	2,094,700 00	4,629,568 00	3,019,230 00	49
50 San Juan	155,722 00	255,358 00	320,167 00	401,979 00	420,061 00	624,675 00	1,045,597 08	1,070,938 00	- 861,430 00	727,759 00	789,187 00	999,400 00	872,114 00	872,304 00	965,378 00	982,783 00	1,121,057 00	1,164,017 00	1,246,020 00	1,308,295 00	1,381,653 00	1,365,387 00	1,344,535 00	1,345,790 00	1,974,727 00	1,851,946 00	50
							449,856 85	502,305 00	563,725 00	641,755 00	775,240 00	834,765 00	837,135 00	918,748 00	1,274,282 00	1,398,221 00	1,261,734 00	1,222,344 00	1,170,984 00	1,294,327 00	1,314,042 00	1,312,586 00	1,369,201 00	1,488,772 00	4,071,940 00	3,401,343 00	51 ·
								,					715,714 75	721,416 22	808,204 15	759,945 00	868,484 00	855,242 00	857,104 00	818,346 00	689,423 00	664,971 00	571,856 00	602,308 00	1,865,000 00	920,122 00	
53 Summit		169,360 00	257,277 50	536,395 00	838,430 50	1,331,209 00	1,026,352 06	959,787 00	909,853 00	921,225 00	938,243 00	1,065,290 00	1,047,357 00	1,067,020 00	1,070,800 00	997,518 00	1,394,921 00	1,032,644 00	900,482 00	1,002,664 00	967,614 00	953,372 00	1,071,880 00	1,153,072 00	* 2,246,665 00	1,615,481 00	
54 Teller																					740.040.00	741 770 00	5,917,512 00	10,858,248 00	17,726,807 00	20,300,753 00	
55         Washington           56         Weld		2,583,827 00	3 330 190 00	2 604 115 00	4 910 095 00			0 500 505 00			1,733,124 00	1,777,500 88	999,004 10	1,172,091 14	914,961 00	915,048 00	998,071 00	1,043,792 00	936,143 00	890,739 00 7 878 610 00	749,848 00 7,489,540 00	741,778 00 7,771,638 00	768,100 00	831,830 00 8,696,330 00	1,996,570 00 19,586,181 00	1,594,484 00 14,840,270 00	
57 Yuma			3,330,190 00	3,694,115 00	4,219,025 00	6,113,395 00	7,907,145 00	8,563,765 00	8,488,475 00	9,971,136 00	9,339,905 00	8,087,540 00	7,208,771 00 995,396 62	7,906,993 00 1,165,008 00	8,712,415 00 992,637 00	8,214,195 00 973,763 00	8,399,145 00 1,051,969 00	8,027,984 60 1,027,783 00	. 7,804,710 00 904,042 00	7,878,610 00 925,425 00	7,489,540 00 881,229 00	907,074 00	953,714 00	991,031 00	1,972,791 00	14,840,270 00	
Totals	\$ 43,453,946 36	\$ 43,072,648 26	\$ 58,315,389 30	\$ 73,698,746 29	\$ 96,135,305 48	\$104,440,683 57	\$110,759,756 21	\$115,675,014 51	\$115,420,193 90	\$124,269,710 06	\$141,323,684 37	\$168.812,246 93	\$193,254,127 38	\$220,544,064 62	\$231,405,296 04	\$236,884,449 48	\$238,722,417 05	\$208,905,279 15	\$202,584,334 00	\$206,598,561 00	\$199,324,941 00	\$192,243,080 00	\$203,486,692 00	\$216,776,356 00	\$465,874,288 00	\$354,002,501 00	
							-		1												the second s						

## ABSTRACT OF ASSESSMENT OF STATE, BY COUNTIES, FROM 1877 TO 1902, INCLUSIVE.

.

Aud H2