Colorado Drinking Water Revolving Fund Summary Report

JANUARY 1, 2017 - DECEMBER 31, 2017







PREPARED BY

THE STATE OF COLORADO

APRIL 30, 2018

FOR THE ENVIRONMENTAL PROTECTION AGENCY REGION VIII

COLORADO DWRF SUMMARY REPORT TABLE OF CONTENTS

EXHIBITS

- A. DWRF LOAN SUMMARY (1997-2017)
- B. DWRF PLANNING AND DESIGN/ENGINEERING GRANTS ALL YEARS
- C. BINDING COMMITMENTS
- D. EPA CAPITAL CONTRIBUTIONS SUMMARY

ATTACHMENTS

- 1. 2017 INTENDED USE PLAN
- 2. 2018 INTENDED USE PLAN
- 3. AUDITED FINANCIAL STATEMENTS AS OF AND FOR THE YEARS ENDED DECEMBER 31, 2017 AND 2016

Exhibit A

DWRF Loan Summary (1997 – 2017)

DRINKING WATER REVOLVING FUND (DWRF) LOAN PROGRAM

		DETAIL	OF LOANS FIN	ANCED UNDER 1	THE DWRF PROG	RAM				
					DW SRF Funds	2009 ARRA	State Match	Reloan Funds		
			Loan Term	Effective Loan	Obligated to	Funds Obligated	Obligated to	Obligated to	Loan	1
Borrower	Loan Date	Loan Amount	(In Years)	Interest Rate	Loan (a)	to Loan (d)	Loan (b)	Loan (c)	Type	Notes
	J		, ,	•		, , , ,	, ,			
Arapahoe Estates WD	10/01/97	\$ 1,048,333	20	4.150%	\$ 388,359	\$ -		\$ -	LL	ļ
Englewood, City of	10/01/97	15,292,636	21	4.140%	5,361,910	-	1,357,636	-	LL	ļ
Fort Collins, City of	10/01/97	10,125,300	20	4.120%	3,614,928	-	915,300	-	LL	ļ
Grand Lake, Town of	10/29/97	495,000	20	4.500%	394,988	-	100,012	-	DL	
Buena Vista, Town of	06/01/98	1,324,120	20	4.010%	490,204	-	124,120	-	LL	
Fort Morgan, City of	06/01/98	15,433,355	21	4.020%	5,641,214	-	1,428,355	-	LL	ļ
Chatfield South WD	07/13/98	728,500	20	4.500%	581,310	-	147,190	-	DL	ļ
Left Hand W&SD	09/11/98	188,700	20	4.500%	150,574	-	38,126	-	DL	ļ
Aurora, City of	05/01/99	14,999,899	15	3.633%	4,751,500	-	1,024,899	-	LL	
Fort Collins, City of	05/01/99	4,998,395	20	3.808%	1,870,165	-	403,395	-	LL	
Glenwood Springs, City of	05/01/99	4,999,017	19	3.773%	1,710,790	-	369,017	-	LL	
Grand County W&SD	05/01/99	2,998,566	19	3.783%	1,036,468	-	223,566	-	LL	ļ
Greeley, City of	05/01/99	14,999,038	20	3.802%	5,280,660	-	1,139,038	-	LL	ļ
Julesburg, Town of	05/01/99	693,000	1	4.500%	543,757	-	149,243	-	DL	ļ
Julesburg, Town of	05/01/99	994,600	20	3.809%	392,210	-	84,600	-	LL	
Left Hand WD	05/01/99	6,571,538	20	3.802%	2,139,722	-	461,538	-	LL	
Thunderbird W&SD	06/01/99	285,000	20	4.500%	223,623	-	61,377	_	DL	ļ
La Junta, City of	10/15/99	490,000	20	4.500%	384,475	_	105,525	_	DL	ļ
Sedalia W&SD	03/09/00	326,000	20	4.500%	255,794	-	70,206	_	DL	
Evergreen MD	04/15/00	5,577,982	21	4.390%	1,786,069	-	452,982	-	LL	
Fountain Valley Auth	04/15/00	7,607,966	21	4.400%	2,633,735	-	667,966		LL	
Limon, Town of	04/15/00	1,440,809	21	4.410%	436,910	_	110,809	_	LL	ļ
Pueblo Board of WW	04/15/00	9,558,795	23	4.600%	2,499,000	_	633,795	_	LL	ļ
Westminster, City of	04/15/00	14,998,357	21	4.400%	4,764,452	_	1,208,357		LL	ļ
Springfield, Town of	07/28/00	349,471	20	4.500%	274,209	-	75,262		DL	
Craig, City of	12/15/00	450,000	5	4.000%	353.089	-	96.911	-	DL	
Wellington, City of	11/01/01	1,000,000	20	4.000%	716,007	<u> </u>	283,993	<u> </u>	DL	
Woodland Park, City of	03/13/02	800.000	20	4.000%	597.200		202.800		DL	
	03/13/02	2,036,130	20 21	4.000%	764,260	-	- ,	-	LL	ļ
Evergreen MD					,	-	181,130	-	LL	
Grand Junction, City of	04/01/02	3,566,522	21	4.020%	1,082,370		256,522	-		
Idaho Springs, City of	04/01/02	2,339,797	21	3.990%	906,316	-	214,797	-	LL LL	ļ
La Junta, City of	04/01/02	9,812,211	21	4.000%	3,300,469	-	782,211	4 000 000		ļ
Hayden, Town of	04/30/02	1,000,000	20	4.000%	-	-	-	1,000,000	DL	ļ
Thunderbird W&SD	08/27/02	343,684	20	4.000%	-	-	-	343,684	DL	
Dillon, Town of	10/18/02	1,000,000	10	4.000%	-	-	-	1,000,000	DL	
Basalt, Town of	12/19/02	948,246	20	4.000%	-	-	-	948,246	DL	
Westwood Lakes WD	05/15/03	500,000	20	4.000%		-		500,000	DL	ļ
Fountain Valley Auth	06/01/03	3,221,862	22	3.030%	1,463,552	-	346,862	-	LL	ļ
Longmont, City of	06/01/03	14,998,044	21	3.110%	6,046,601	-	1,433,044	-	LL	
Lyons, Town of	06/01/03	4,915,599	22	3.030%	2,196,621	-	520,599	-	LL	
Florence, City of	11/01/03	12,999,093	22	3.510%	5,502,502	-	1,304,093	-	LL	ļ
Oak Creek, Town of	11/18/03	900,689	20	4.000%	-	-	-	900,689	DL	ļ
Mustang WA	12/08/03	700,000	20	4.000%	-	-	-	700,000	DL	

DRINKING WATER REVOLVING FUND (DWRF) LOAN PROGRAM

		DETAIL OF	LOANS FINANC	ED UNDER THE	DWRF PROGRAM	/ (Cont'd)				
					DW SRF Funds	2009 ARRA	State Match	Reloan Funds		
			Loan Term	Effective Loan	Obligated to	Funds Obligated	Obligated to	Obligated to	Loan	
Borrower	Loan Date	Loan Amount	(In Years)	Interest Rate	Loan (a)	to Loan (d)	Loan (b)	Loan (c)	Type	Notes
Ourov City of	12/10/02	1 000 000	20	4.000%				1 000 000	DL	
Ouray, City of Swink, Town of	12/19/03 04/20/04	1,000,000 669,000	20	3.500%		-	<u> </u>	1,000,000 669,000	DL	
Pinewood Springs WD	07/26/04	,	20	3.500%		-	-	123,200	DL	
Florence, City of	01/25/05	123,200 769,899	20	3.500%				769,899	DL	
	04/20/05	,		0.000%	-	-	-	,	DC	
La Jara, Town of		200,000	20		-	-	-	200,000	DL	
Olde Stage WD	06/01/05	100,000	20	3.500%	-	-	-	100,000		
Victor, City of	06/17/05	283,000	10	0.000%	-	-	-	283,000	DC	
Log Lane Village, Town of	10/14/05	1,000,000	30	1.750%	-	-	-	1,000,000	DC	
Bristol W&SD	02/08/06	200,000	30	0.000%	-	-	-	200,000	DC	
Pritchett, Town of	03/31/06	200,000	30	0.000%	-	-	-	200,000	DC	
Pinewood Springs WD	04/03/06	752,425	20	3.500%	- 000 000	-	-	752,425	DL	
Craig, City of	04/27/06	6,056,378	21	3.650%	2,263,200	-	536,378	-	LL	
Little Thompson WD	04/27/06	6,383,774	21	3.650%	2,653,055	-	628,774	-	LL	
Sedgwick, Town of	05/15/06	419,000	30	0.000%	-	-	-	419,000	DC	
Castle Pines MD	05/25/06	2,000,000	20	3.750%		-		2,000,000	DL	
Palisade, Town of	05/26/06	2,000,000	30	0.000%	1,526,000	-	474,000	-	DC	
Platte Canyon W&SD #1	06/30/06	400,000	20	3.750%	-	-	-	400,000	DL	
Bethune, Town of	07/18/06	418,000	30	0.000%	-	-	-	418,000	DC	
Ralston Valley W&SD	08/09/06	1,255,857	20	3.750%	-	-	-	1,255,857	DL	
Boone, Town of	08/15/06	514,297	30	0.000%	-	-	-	514,297	DC	
Walden, Town of	09/06/06	898,731	25	1.750%	-	-	-	898,731	DC	
Alamosa, City of	11/02/06	11,865,063	20	3.420%	4,683,808	-	1,110,063	-	LL	
Arapahoe County W&SD	11/02/06	16,049,975	15	3.310%	6,223,525	-	1,474,975	-	LL	
Cottonwood W&SD	11/02/06	9,996,005	20	3.420%	3,801,710	-	901,005	-	LL	
Palisade, Town of	11/02/06	3,976,045	21	3.470%	1,502,300	-	356,045	-	LL	
Castle Pines MD	11/06/06	250,000	20	3.750%	-	-	-	250,000	DL	
Cucharas S&WD	11/29/06	269,000	20	3.750%	-	-	-	269,000	DL	
Genoa, Town of	12/20/06	175,000	30	0.000%	-	-	-	175,000	DC	
Ordway, Town of	12/20/06	200,000	30	0.000%	-	-	-	200,000	DC	
Hillrose, Town of	05/31/07	803,296	30	0.000%	-	-	-	803,296	DC	
Stratton, Town of	12/20/07	483,000	30	1.875%	-	-	-	483,000	DC	
Ordway, Town of	12/21/07	114,300	30	0.000%	-	<u>-</u>	-	114,300	DC	
Las Animas, City of	03/26/08	812,000	30	0.000%	-	-	-	812,000	DC	
La Veta, Town of	04/11/08	1,134,000	30	1.875%	-	-	-	1,134,000	DC	
Hotchkiss, Town of	04/23/08	756,653	20	0.000%	-	-	-	756,653	DC	
Kim, Town of	05/30/08	118,000	30	0.000%	-	-	-	118,000	DC	
Estes Park, Town of	06/12/08	5,494,410	20	3.260%	2,761,224	-	654,411	-	LL	
Pagosa Area W&SD	06/12/08	7,158,870	20	3.400%	3,223,080	-	763,870	-	LL	
Platte Canyon W&SD #2	07/15/08	415,203	20	3.500%	-	-	-	415,203	DL	
East Alamosa W&SD	07/24/08	2,000,000	30	0.000%	-	-	-	2,000,000	DC	
Eckley, Town of	07/30/08	100,000	20	0.000%	_	-	-	100,000	DC	
Olde Stage WD	10/17/08	150,000	20	3.500%	-	-	-	150,000	DL	
Paonia, Town of	11/05/08	395,969	20	1.750%	-	-	-	395,969	DC	

DRINKING WATER REVOLVING FUND (DWRF) LOAN PROGRAM

		DETAIL OF	LOANS FINANC	ED UNDER THE	DWRF PROGRAM	/ (Cont'd)				
				LD GRIDER THE	DW SRF Funds	2009 ARRA	State Match	Reloan Funds		
			Loan Term	Effective Loan	Obligated to	Funds Obligated	Obligated to	Obligated to	Loan	
Borrower	Loan Date	Loan Amount	(In Years)	Interest Rate	Loan (a)	to Loan (d)	Loan (b)	Loan (c)	Type	Notes
Berrowol	Loan Dato	Loan / inoant	(iii i caio)	intoroot reato	Loan (a)	to Louir (u)	Louii (b)	Loan (o)	1,700	110100
Project 7 Water Auth	11/25/08	10,176,512	21	3.820%	5,512,709	-	1,306,512	-	LL	
Stratton, Town of	12/03/08	90,000	30	1.750%	-	-	-	90,000	DC	
Del Norte, Town of	12/31/08	745,642	20	0.000%	-	-	-	745,642	DC	
Rye, Town of	03/27/09	561,939	30	1.750%	-	-	-	561,939	DC	
Creede, City of	04/15/09	1,224,169	30	1.750%	-	-	-	1,224,169	DC	
Arriba, Town of	05/29/09	505,000	30	0.000%	-	-	-	505,000	DC	
Nederland, Town of	06/15/09	2,325,277	20	2.000%	-	-	-	2,325,277	DL	
Rockvale, Town of	07/08/09	295,000	30	1.000%	-	-	-	295,000	DC	
Lake Durango WA	07/15/09	2,000,000	20	2.000%	-	-	-	2,000,000	DL	
Palmer Lake, Town of	07/22/09	1,722,788	20	2.000%	-	-	-	1,722,788	DL	
Bow Mar W&SD	08/06/09	454,914	20	2.000%	-	-	-	454,914	DL	
Baca Grande W&SD	08/19/09	1,483,750	19	2.000%	-	-	-	1,483,750	DL	
Siebert, Town of	08/26/09	1,719,500	N/A	N/A	-	1,719,500	-	· · · -	ARDC	FPF
Arabian Acres MD	08/28/09	287,440	N/A	N/A	-	287,440	-	-	ARDL	FPF
Kremmling, Town of	08/28/09	2,000,000	N/A	N/A		2,000,000	-	-	ARDL	FPF
Cheyenne Wells, Town of	09/02/09	1,732,517	N/A	N/A	_	1,732,517	_	_	ARDC	FPF
Hi-Land Acres W&SD	09/02/09	1,200,000	N/A	N/A	_	1,200,000	_	_	ARDL	FPF
Colorado City MD	09/02/09	1,780,000	N/A	N/A	_	1,780,000	_	_	ARDC	FPF
Kit Carson, Town of	09/03/09	392,000	N/A	N/A		392,000		-	ARDC	FPF
Norwood WC. Town of	09/03/09	540,150	N/A	N/A		540,150		-	ARDL	FPF
Rocky Ford, City of	09/04/09	945,337	N/A	N/A	_	945,337	_	_	ARDC	FPF
Blanca, Town of	09/09/09	50,000	N/A	N/A	_	50,000	_	_	ARDC	FPF
Hot Sulphur Springs, Town of	09/02/09	3,300,000	20	0.000%	_	3,300,000	_	_	ARDL	PPF
Divide MPC MD #1	09/04/09	145,930	20	0.000%	-	145,930	-	-	ARDL	
Fraser, Town of	09/17/09	652,255	N/A	N/A		652,255		_	ARDL	FPF
Brighton, City of	09/17/09	1.044.000	N/A	N/A	_	1.044.000	_	_	ARDL	FPF
Georgetown, Town of	09/22/09	3,340,000	20	0.000%	_	3,340,000	_	_	ARDL	PPF
La Junta, City of	09/24/09	1,830,000	20	0.000%	_	1,830,000	_	_	ARDL	
Manitou Springs, City of	09/28/09	1,486,026	20	0.000%		1,486,026			ARDL	PPF
Manitou Springs, City of	09/29/09	880,749	20	0.000%	_	880,749	_	_	ARDL	PPF
Manitou Springs, City of	09/30/09	1,486,026	20	0.000%		1,486,026			ARDL	PPF
Florence, City of	10/07/09	2,000,000	20	0.000%	_	2,000,000	_	_	ARDC	FFF
Ridgway, Town of	10/19/09	450,000	20	0.000%		450,000			ARDL	
Gateway MD	12/17/09	576,575	20	0.000%	-	576,575	•	•	ARDL	
Lamar, City of	12/17/09	3,952,375	20	0.000%	-	3,952,375	-		ARDL	
Lamar, City of	12/17/09	1,064,871	20	2.500%	1,064,871	3,332,373	-	-	DL	(A)
Ophir. Town of	12/17/09	500,000	20	0.000%	1,004,071	500,000	-	-	ARDL	(A)
Grand Junction, City of	02/02/10	3,783,923	20	2.500%	3,783,923	500,000			DL	(A)
Cortez, City of	02/02/10	447,119	20	2.000%	3,703,923	-	447,119	-	DL	
Pine Drive WD	04/29/10	241,154	20	2.000%	-	-	241,154	-	DL	(B)
Colorado Springs, City of	04/29/10	8,600,000	20 20	2.000% 2.500%	7,316,229	-	1,283,771	-	DL	(B)
Crested Butte South MD		, ,	20 20	2.500% 2.000%	1,310,229	-	, ,	-	DL	(D)
	07/20/10	1,000,000			2 000 000	-	1,000,000	-		(B)
Orchard City, Town of	07/28/10	2,000,000	N/A	N/A	2,000,000	•	-	-	DC	FPF (A)

DRINKING WATER REVOLVING FUND (DWRF) LOAN PROGRAM

		DETAIL OF	LOANS FINANC	ED UNDER THE	DWRF PROGRAM	/I (Cont'd)				
					DW SRF Funds	2009 ARRA	State Match	Reloan Funds		
			Loan Term	Effective Loan	Obligated to	Funds Obligated	Obligated to	Obligated to	Loan	
Borrower	Loan Date	Loan Amount	(In Years)	Interest Rate	Loan (a)	to Loan (d)	Loan (b)	Loan (c)	Type	Notes
Hatabidas Taura of	07/00/40	775 000	N/A	NI/A	700 554		70.440		DC	
Hotchkiss, Town of	07/30/10	775,000		N/A	702,551	-	72,449	-	-	FPF (D)
Sawpit, Town of	08/03/10	100,000	N/A	N/A	100,000	-	-	-	DC	FPF (A)
Holly, Town of	08/17/10	103,392	N/A	N/A	103,392	-	-	-	DC	FPF (A)
Kit Carson, Town of	08/18/10	379,125	N/A	N/A	379,125	-	-	-	DC	FPF (A)
Paonia, Town of	08/26/10	285,880	N/A	N/A	285,880	-		-	DC	FPF (A)
Divide MPC MD #1	10/19/10	139,580	20	2.000%	-	-	139,580	-	DL	(B)
BMR MD	10/22/10	1,034,840	20	2.000%	-	-	1,034,840		DL	(B)
Tree Haus MD	11/03/10	942,185	20	2.000%	-	-	877,251	64,934	DL	(C)
Teller County W&SD	11/10/10	1,718,000	20	2.000%	-	-	1,235,198	482,802	DL	(C)
Swink, Town of	11/10/10	547,138	30	1.000%	469,819	-	77,319	-	DC	(D)
Two Buttes, Town of	11/19/10	1,291,500	N/A	N/A	1,291,500	-	-	-	DC	FPF (A)
Rocky Ford, City of	12/13/10	2,000,000	N/A	N/A	1,998,893	-	1,107	-	DC	FPF (D)
Manassa, Town of	01/31/11	492,900	30	0.000%	-	-	492,900	-	DC	(B)
Sterling, City of	03/30/11	28,558,845	21	2.500%	15,881,203	-	3,763,845	-	LL	
Alma, Town of	04/27/11	435,564	20	2.000%	-	-	420,311	15,253	DL	(C)
Georgetown, Town of	05/19/11	734,165	20	2.000%	-	-	81,096	653,069	DL	(C)
Mountain W&SD	07/13/11	1,000,000	20	0.000%	-	-	-	1,000,000	DL	gr
El Rancho Florida MD	07/25/11	1,400,000	20	2.000%	-	-	-	1,400,000	DL	
Rico, Town of	08/10/11	1,522,210	N/A	N/A	1,494,751	-	27,459	-	DC	FPF (D)
Mesa W&SD	08/12/11	200,000	30	1.433%	-	-	200,000	-	DC	PPF (B)
Grover, Town of	08/19/11	518,000	N/A	N/A	518,000	-	-	-	DC	FPF (A)
La Jara, Town of	09/09/11	722,442	N/A	N/A	721,082	-	1,360	-	DC	FPF (D)
Monte Vista, City of	10/12/11	348,207	30	0.000%	· -	_	348,207	-	DC	(B)
Blanca. Town of	10/14/11	485,493	30	0.000%	485,493	-	-	-	DC	PPF (A)
Nunn, Town of	12/09/11	2,424,000	30	1.000%	2,253,690	_	170,310	-	DC	PPF (D)
Salida. City of	12/21/11	545,000	20	0.000%	-	-	396,273	148,727	DL	gr (C)
Crested Butte, Town of	02/29/12	400,000	20	2.000%	-	-	400,000	-,	DL	(B)
Navajo Western WD	05/03/12	1,011,099	30	0.000%	_	_	104,954	906,145	DC	(C)
Forest View Acres WD	06/15/12	2,000,000	20	0.000%	_	_	-	2,000,000	DL	gr
Rifle, City of	08/14/12	21,858,367	20	1.860%	16,406,610	_	3,888,367	_,,,,,,,,,	LL	9.
Rifle, City of	08/14/12	2,000,000	20	2.000%	-		-	2,000,000	DL	
Louviers W&SD	10/19/12	1,139,650	30	0.000%	973,955		165,695	_,000,000	DC	PPF (D)
Merino, Town of	11/07/12	1,110,000	30	1.000%	-	_	29,114	1,080,886	DC	PPF (C)
Crowley, Town of	11/19/12	100,000	30	0.000%	_	_	20,114	100,000	DC	gr
Elbert W&SD	11/21/12	497,000	N/A	N/A	408.188	_	88.812	100,000	DC	FPF (D)
Rye, Town of	12/03/12	107,476	N/A	N/A	96,728		10,748		DC	FPF (D)
Huerfano County Gardner W&S PID	12/05/12	593,000	N/A	N/A	469,079		123,921		DC	gr FPF (D)
Cucharas S&WD	12/03/12	87,000	20	2.000%	+03,079	-	69,461	17,539	DL	(C)
Vilas, Town of	01/31/13	655,000	N/A	2.000% N/A	514,405		140,595	17,039	DL	FPF (D)
Vona, Town of	01/31/13	182,000	N/A N/A	N/A N/A	152,779	-	29,221	-	DC	FPF (D)
Crested Butte South MD	02/20/13	500,000	1N/A 20	2.000%	152,779	-	419,390	80,610	DL	. ,
Timbers W&SD		,			•		,		DL	(C)
	03/07/13	350,000	20	0.000%	1 505 040	-	249,495	100,505		gr (C)
South Sheridan WSS&SDD	06/28/13	1,985,245	30	1.000%	1,525,918	-	459,327	-	DL	(D)

DRINKING WATER REVOLVING FUND (DWRF) LOAN PROGRAM

		DETAIL OF	LOANS FINANC	ED UNDER THE	DWRF PROGRAM	// (Cont'd)				
					DW SRF Funds	2009 ARRA	State Match	Reloan Funds		
			Loan Term	Effective Loan	Obligated to	Funds Obligated	Obligated to	Obligated to	Loan	
Borrower	Loan Date	Loan Amount	(In Years)	Interest Rate	Loan (a)	to Loan (d)	Loan (b)	Loan (c)	Туре	Notes
Evans, City of	08/12/13	1,495,884	10	0.000%	1,145,351	-	350,533	-	DL	gr (D)
Stratton, Town of	08/30/13	919,000	30	0.000%		-	71,206	847,794	DC	gr (C)
Rangely, Town of	10/02/13	1,500,000	20	2.000%	913,564	-	586,436		DL	(D)
Coal Creek, Town of	11/08/13	282,413	20	0.000%	-	-	60,004	222,409	DL	gr (C)
Larkspur, Town of	01/17/14	2,847,920	30	0.000%	2,173,481	-	674,439	-	DC	PPF
Yampa, Town of	05/06/14	1,370,241	30	1.000%		-	· -	1,370,241	DC	PPF
Williamsburg, Town of	05/09/14	826,000	30	1.000%	-	-	-	826,000	DC	
Kim, Town of	05/16/14	241,500	N/A	N/A	186,540	-	54,960	-	DC	FPF
Clifton WD	05/29/14	13,948,507	21	1.890%	8,432,204	_	2,316,303	_	LL	
Left Hand WD	05/29/14	29,900,336	20	1.980%	17.851.522	_	4.903.814	_	LL	
Paonia. Town of	05/29/14	2,996,494	21	2.080%	1,727,072	_	474,422	_	LL	
Paonia. Town of	05/29/14	847.920	N/A	N/A	663,077	_	184,843	_	DC	FPF
Granby, Town of	06/11/14	741,524	N/A	N/A	576,169	-	165,355	-	DC	FPF
Empire, Town of	06/13/14	847,920	N/A	N/A	650,010	-	197,910	-	DC	FPF
Florissant W&SD	06/24/14	847,920	N/A	N/A	660,773	_	187,147	_	DC	FPF
Larimer County LID 2013-3 (Fish Creek)	06/30/14	310,371	20	2.000%	241,460	_	68,911	_	DL	
Hayden, Town of	07/09/14	701,607	20	2.000%	538,883	_	162,724	_	DL	
La Plata County Palo Verde PID	08/08/14	272,500	20	2.000%	213,776		58,724		DL	
Shadow Mountain Village LID	10/28/14	599,427	N/A	N/A		-	-	599,427	DC	FPF
Manzanola, Town of	10/29/14	682,000	N/A	N/A	528,200	_	153,800	-	DC	FPF
Castle Pines MD	10/30/14	1,471,485	20	2.000%	1,144,097	_	327,388	_	DL	
Costilla County Garcia DWS	11/07/14	270,293	N/A	N/A	205,230	_	65,063	_	DC	FPF
Wiley, Town of	11/07/14	207,000	N/A	N/A	161,203	-	45,797	-	DC	FPF
Edgewater, City of	01/15/15	1,000,323	20	2.000%	766,939		233,384		DL	
Center, Town of	01/27/15	1,103,000	30	0.000%	138.147	_	14,100	734,240	DC	(E)
Antonito, Town of	02/20/15	3,210,841	30	0.000%	914,717	_	119,037	2,177,087	DC	(E) PPF
Dillon. Town of	03/16/15	1,800,000	20	2.000%	84,095	_	24,064	1,691,841	DL	(E)
Spring Canyon W&SD	04/15/15	2,200,000	20	2.000%		-	,001	2,200,000	DL	(E)
Denver Southeast Suburban W&SD	04/23/15	14,250,066	21	2.068%	1,634,141	-	3,309,062	2,186,696	LL	(E)
Genesee W&SD	04/23/15	9,790,312	19	2.174%	628,369	_	179,810	5,872,133	LL	(E)
Roxborough W&SD (Plum Valley Heights)	04/23/15	5,199,125	21	2.073%	-	_	-	2,579,303	LL	(E)
Columbine Lake WD	04/29/15	690,000	20	2.000%	414,191	_	118,091	157,718	DL	(E)
Yampa Valley HA (Fish Creek)	06/01/15	686,963	30	0.000%	466,185	-	133,401	87,377	DC	(E) PPF
Highland Lakes WD	06/17/15	2,000,000	20	2.000%	197,897	-	6,951	1,296,365	DL	(E)
Lake City, Town of	07/10/15	500,000	30	0.000%	112,623	_	32,227	355,150	DC	(E)
Flagler, Town of	11/20/15	652,900	30	0.000%	,-20	_	,	652,900	DC	(E)
Flagler, Town of	11/20/15	190,100	N/A	N/A	-	_	-	190,100	DC	(E) FPF de
Genesee W&SD	12/11/15	2,500,000	20	0.000%	1,420,331	-	225,615	445,904	DL	(E)
Lamar, City of	02/18/16	112,000	N/A	N/A	-	-		112,000	DC	(E) FPF de
Spring Canyon W&SD	02/19/16	300,000	20	2.000%	-	_	-	300,000	DL	(E)
La Plata Archuleta WD	02/19/16	2,500,000	20	2.000%	1,193,076	_	_	858,627	DL	(E)
Burlington, City of	06/24/16	250,000	N/A	N/A	-	_	-	250,000	DC	(E) FPF de
Forest View Acres WD	07/19/16	500,000	20	2.000%	51,471	-	-	448,529	DL	(E)

DRINKING WATER REVOLVING FUND (DWRF) LOAN PROGRAM

		DETAIL OF	LOANS FINANC	ED UNDER THE	DWRF PROGRAM	/I (Cont'd)				
			Loan Term	Effective Loan	DW SRF Funds Obligated to	2009 ARRA Funds Obligated	State Match Obligated to	Reloan Funds Obligated to	Loan	
Borrower	Loan Date	Loan Amount	(In Years)	Interest Rate	Loan (a)	to Loan (d)	Loan (b)	Loan (c)	Type	Notes
Lamar, City of	08/26/16	1,612,800	30	0.000%	69,709	-	-	113,383	DC	(E) PPF
Bennett, Town of	08/31/16	2,500,000	20	2.000%	342,461	-	76,769	2,025,311	DL	(E)
Brookside, Town of	09/16/16	27,500	N/A	N/A	-	-	-	27,500	DC	(E) FPF de
Lake City, Town of	10/14/16	70,000	N/A	N/A	-	-	-	-	DC	(E) FPF de
Lake City, Town of	10/14/16	500,000	N/A	N/A	-	-	-	-	DC	(E) PPF
Brookside, Town of	11/01/16	107,500	N/A	N/A	6,734	-	2,297	98,469	DC	(E) FPF
Burlington, City of	11/16/16	2,250,000	30	1.000%	1,047,092	-	49,102	724,756	DC	(E) PPF
Grand Junction, City of	11/17/16	1,615,100	20	2.000%	-	-	495,215	579,279	DL	(E)
Eads, Town of	12/23/16	157,000	N/A	N/A	-	-	-	157,000	DC	(E) FPF de
Eads, Town of	12/23/16	404,500	N/A	N/A	203,647	-	35,463	165,390	DC	(E) FPF
Spring Canyon W&SD	02/10/17	300,599	20	2.000%	-	-	-	290,000	DL	(E)
Oak Creek, Town of	02/10/17	1,000,000	30	1.000%	368,579	-	101,373	530,048	DC	(E) PF
Salida, City of	02/28/17	119,841	N/A	N/A	-	-	-	119,841	DC	(E) FPF de
Salida, City of	02/28/17	1,505,000	20	1.000%	473,789	-	-	15,637	DC	(E) PPF
Buena Vista, Town of	03/08/17	164,000	N/A	N/A	-	-	-	15,364	DC	(E) FPF
Merino, Town of	03/31/17	355,000	30	1.000%	-	-	-	-	DC	(E)
Burlington, City of	04/18/17	250,000	30	1.000%	-	-	-	-	DC	(E)
Cedaredge, Town of	06/09/17	22,900	N/A	N/A	-	-	-	-	DC	(E) FPF de
Central, City of	10/03/17	62,505	N/A	N/A	-	-	-	-	DC	(E) FPF de
Hotchkiss, Town of	10/10/17	72,000	N/A	N/A	-	-	-	-	DC	(E) FPF de
Poncha Springs, Town of	10/11/17	200,000	N/A	N/A	-	-	-	-	DC	(E) FPF de
Silverton, Town of	10/16/17	45,797	N/A	N/A	-	-	-	-	DC	(E) FPF de
Breckenridge, Town of	11/15/17	56,990,796	22	1.893%	-	-	-	-	LL	(E)
TOTALS		\$ 624,605,574			\$ 214,631,495	\$ 32,290,880	\$ 60,036,028	\$ 77,555,217		

	SUMMARY OF DW SRF LOANS BY TYPE OF LOAN										
								Undrawn			
	Number of	Total Amount of	Total DW SRF	Total 2009	Total State	Total Reloan		Portion of Open-			
	Loans	Financing	Funds Obligated	ARRA Funds	Funds Obligated	Funds Obligated	Bond Proceeds	sourced Funded			
Loan Type	Financed	Assistance- Loans	(a)	Obligated (d)	(b)	(c)	(Leveraging)	Loans			
Base Program:											
Disadvantaged Communities Direct Loans	95	\$ 65,103,566	\$ 28,077,132	\$ -	\$ 5,305,017	\$ 26,903,732	\$ -	\$ 4,817,685			
Direct Loans	76	79,703,284	25,307,643	-	12,420,391	40,013,354	-	1,961,896			
Leveraged Loans	43	447,507,844	161,246,720	-	42,310,620	10,638,131	187,156,588	46,155,785			
American Recovery & Reinvestment Act:											
Disadvantaged Communities Direct Loans	7	8,619,354	-	8,619,354	-	-	-	-			
Direct Loans	17	23,671,526	-	23,671,526	-	-	-	-			
Total Loans for SRF Program	238	\$ 624,605,574	\$ 214,631,495	\$ 32,290,880	\$ 60,036,028	\$ 77,555,217	\$ 187,156,588	\$ 52,935,366			

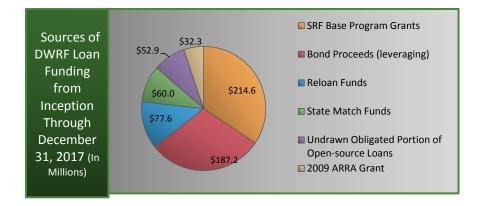
DRINKING WATER REVOLVING FUND (DWRF) LOAN PROGRAM

2017 BIENNIAL REPORT - EXHIBIT A - LOAN SUMMARY REPORT
As of December 31, 2017

Disadvantage Community Loans	Amount	No. of Loans
Base Program - reduced interest	\$ 9,499,053	13
Base Program - zero percent interest	15,038,395	26
Base Program - full principal forgiveness	19,023,172	40
Base Program - partial princ forgiv & reduced interest	10,406,379	8
Base Program - partial princ forgiv & zero percent interes	11,136,568	8
ARRA - full principal forgiveness	6,619,354	6
ARRA - zero percent interest	2,000,000	1
TOTAL	\$ 73,722,920	102

Green Project Loans	7,357,000.00	9

Certain green project loans are also disadvantaged community loans and are counted in each total.



STATE DIR	ECT LOAN PROGR	AM ***		
Borrower	Amount of Loan	Loan Date	Loan Term	Loan Rate
Idledale W&SD	\$ 250,000	07/10/95	20 YEARS	4.500%
Fairplay #1, Town of	250,000	08/01/95	20 YEARS	4.500%
Minturn, Town of	300,000	08/11/95	20 YEARS	4.500%
Empire, Town of	331,432	08/24/95	20 YEARS	4.500%
Elizabeth, Town of	500,000	10/01/95	20 YEARS	4.500%
Lake Creek MD	500,000	01/12/96	20 YEARS	4.500%
Fraser, Town of	200,000	04/15/96	5 YEARS	4.500%
Baca Grande, W&SD	500,000	02/01/96	10 YEARS	4.500%
Firestone, Town of	95,000	06/13/96	10 YEARS	4.500%
Nunn, Town of	330,260	08/12/96	20 YEARS	4.500%
Lochbuie, Town of	351,889	08/28/96	20 YEARS	4.500%
Lyons, Town of	500,000	08/19/96	21 YEARS	4.500%
Bayfield, Town of	350,000	11/15/96	20 YEARS	4.500%
Fairplay #2, Town of	200,000	07/30/97	20 YEARS	4.500%
Idaho Springs, Town of	500,000	10/15/97	20 YEARS	4.500%
Westlake W&SD	250,000	08/19/97	20 YEARS	4.500%
Redstone W&SD	410,000	12/01/97	20 YEARS	4.500%
TOTAL STATE DIRECT LOANS FUNDED	\$ 5,818,581	Number of No	on-SRF direct loans	17

^{***} All State Direct Loans have been paid in full as of December 31, 2017.

Explanation of DW SRF Loan Funding and/or Subsidization

- (a) DW SRF Funds = Drinking Water State Revolving Fund Received from EPA Capitalization Grant Awards
- (b) State Match Funds = (Required 20% match for Each Dollar Received From EPA Grants from State Funds) Provided Mainly from Authority Funds. Also see Note (B)
- (c) Reloan Monies = Recycled DW SRF funds No State Match Required
- (d) ARRA = 2009 American Recovery and Reinvestment Act funds received from USEPA capitalization grant award; no state match required

DRINKING WATER REVOLVING FUND (DWRF) LOAN PROGRAM

2017 BIENNIAL REPORT - EXHIBIT A - LOAN SUMMARY REPORT
As of December 31, 2017

Type of Loan:

LL = Leveraged Loan - Funded from bond proceeds

DL = Direct Loan - Funded from available sources: (1) Authority state funds, (2) Grant Funds or (3) Drinking Water SRF Reloan funds.

DC = Disadvantaged Community Loans

ARDL = American Recovery and Reinvestment Act (ARRA) Direct Loans = Funded in full from ARRA funds; no state match required.

ARDC = American Recovery and Reinvestment Act (ARRA) Disadvantaged Community Direct Loans = Funded in full from ARRA funds; no state match required.

Borrower Abbreviations Clarification:

DWS = Domestic Water System MD= Metropolitan District W&SD = Water and Sanitation District WD = Water District

HA = Housing Authority PID = Public Improvement District WA = Water Authority WSS&SDD = Water, Sanitary Sewer & Storm Drainage District

LID = Local Improvement District S&WD = Sanitation & Water District WC = Water Commission WW = Water Works

Notes / Comments:

(A) Loan funded entirely with Federal grant funds. State match deposited directly to Drinking Water SRF Reloan Account at execution of loan.

- (B) Loan funded entirely with State Match (from state match deposited directly to Drinking Water SRF Reloan Account when 100% grant funded loan is executed. -see comment A)
- (C) Loans with split funding from Direct Deposited State Match and Other Sources on Deposit in DW SRF Reloan
- (D) Remaining undrawn project funds of 100% grant-funded loan as of January 1, 2014 converted to using grant/state march proportionality.
- (E) Open-source funded loan Payments of project draws may be paid from grant and state match and/or reloan. Total sources of funding will not be known until project is completed. Until then, amounts shown reflect total amount of grant/state match / reloan (excludes bond proceeds) drawn on the project and may not equal total loan amount.

de = Design and engineering loan.

FPF = Loan received full principal forgiveness when executed.

PPF = Loan received partial principal forgiveness when executed.

gr = Project or portion of project qualified as green.

Exhibit B

DWRF Planning and Design/Engineering Grants

Exhibit B Colorado DWRF Planning and Design/Engineering Grants

Planning Grants From 2001-2017
(\$10,000 EACH)

	(,	\$10,000 EACH)			
Recipients of 2001 Funds	Received Application	Criteria Met	Agreement Date	Project Number	Expiration / Completion Date
1) La Junta, City of	4/12/2001	Both	4/18/2001	WQC01000040	10/3/2001
2) Aspen Springs MD	5/14/2001	Rate	6/18/2001	WQC02000018	6/30/2002
3) Cedaredge, Town of	5/25/2001	Income	6/15/2001	WQC02000006	12/2/2003
4) Pinewood Springs WD	11/28/2001	Rate	12/11/2001	WQC02000029	6/30/2003
5) Oak Creek, Town of	10/31/2001	Income	11/6/2001	WQC02000026	12/30/2003
Recipients of 2002 Authority Funds	Received Application	Criteria Met	Agreement Date	Project Number	Expiration / Completion Date
1) Grand County	4/30/2002	Rate	5/9/2002	WQC02000044	6/30/2003
2) Parkville WD	6/28/2002	Income	7/22/2002	WQC03000014	12/31/2003
3) Ouray , City of	12/19/2002	Income	Pending	030051	1/31/2004
4) Nucla, Town of	2/24/2003	Income/Rate	Pending	020027	3/31/2004
5) Naturita, Town of	2/24/2003	Income	Pending	020026	3/31/2004
6) Florence, City of	6/6/2003	Income/Rate	5/1/2003	960033	12/31/2003
7) Olde Stage WD	6/25/2003	Rate	Pending	960084	6/30/2004
8) Pinewood Springs WD	7/11/2003	Rate	Pending	960093	3/1/2004
9) East Alamosa WSD	6/27/2003	Income	9/1/2003	000007	12/31/2004
Recipients of 2003 Authority Funds	Received Application	Criteria Met	Agreement Date	Project Number	Expiration / Completion Date
1) Sedgwick, Town of	8/7/2003	Income	8/15/03?	8/2/2009	7/31/2004
2) Victor, City of	9/23/03	Income	10/1/03	010037	12/31/2004
3) Georgetown, Town of	10/17/2003	Income	11/1/2003	030026	12/31/2004
4) Haswell, Town of *	10/29/2003	Income	11/15/2003	010016	12/31/2004
5) Swink, Town of	11/4/2003	Income	12/10/2003	030065	12/31/2004
6) Mountain WSD*	11/12/2003	Rate	12/10/2003	040015D	12/31/2004
7) Forest View Acres WD	2/10/2003	Rate	12/15/2003	030022	6/30/2005
Recipients of 2004 Authority Funds	Received Application	Criteria Met	Agreement Date	Project Number	Expiration / Completion Date
1) Walden, Town of	1/16/2004	Income	2/29/2004	960115D	12/31/2004
2) Evans, City of	3/3/2004	Income	3/10/2004	960199D	12/31/2005
3) Lookout Mt.WD	4/28/2004	Rate	4/20/2004	990030D	12/31/2005
4) Larkspur	4/13/2004	Income	12/28/2004	960061D	12/31/2005
5) Platteville	4/14/2004	Rate/Income	6/1/2004	9600094D	8/30/2005

^{*}Grants cancelled (not ready to proceed)
**Design and Engineering Grant availability began in 2015

6) Sedalia WSD	6/17/2004	Income	7/1/2004	960105D	7/1/2005
7) Hillrose, Town of	8/4/2004	Income	8/1/2004	040033D	7/31/2005
8) La Jara, Town of	11/30/2004	Income	11/15/2004	040011D	12/31/2005
9) Eckley, Town of	12/7/2004	Income	12/30/2004	050021D	6/30/2006
10) Bristol, WSD	12/22/2004	Income	12/30/2004	05120006D	6/30/2006
					Expiration /
Recipients of 2005 Authority Funds	Received Application	Criteria Met	Agreement Date	Project Number	Completion Date
1) Pritchett, Town of	12/23/2004	Rate/Income	1/7/2005	050041D	6/30/2006
2) Hotchkiss, Town of	1/6/2005	Income	1/31/2005	010017D	6/30/2006
3) Hudson, Town of*	2/1/2005	Income	2/11/2005	020023D	8/30/2006
4) Alamosa, City of	2/10/2005	Income	2/15/2005	000001D	8/31/2006
5) DeBeque, Town of	5/16/2005	Income	6/1/2005	040005D	11/30/2006
6) Rifle, City of	6/28/2005	Income	7/15/2005	020007D	1/15/2007
7) Bethune, Town of	7/18/2005	Income	8/1/2005	050004D	1/30/2007
8) Boone, Town of	8/4/2005	Rate/Income	8/15/2005	050005D	2/15/2007
9) Palisade, Town of	8/16/2005	Income	9/1/2005	040022D	2/28/2007
10) Mountain WSD*	10/13/2005	Rate	10/17/2005	040015D	4/17/2007
					Expiration /
Recipients of 2006 Authority Funds	Received Application	Criteria Met	Agreement Date	Project Number	Completion Date
1) Cuchara WSD	11/9/2005	Rate/Income	8/1/2006	060002D	1/1/2008
2) Ordway, Town of	11/21/2005	Rate/Income	2/1/2006	030045D	7/31/2007
3) Hayden, Town of	12/8/2005	Income	2/1/2006	960137D-1	8/1/2007
4) Ralston Valley WD	1/27/2006	Rate	2/1/2006	060012D	8/1/2007
5) Kit Carson, Town of	10/18/2006	Income	11/1/2006	960056D	5/1/2008
6) Genoa, Town of	3/27/2006	Income	4/1/2006	960161D	10/1/2007
7) Bennett, Town of	4/13/2006	Income	5/1/2006	960007D	11/1/2007
8) Stratton, Town of	10/12/2006	Rate/Income	11/1/2006	050048D	5/1/2008
9) Wiggins, Town of	11/22/2005	Income	11/1/2006	050056D	5/1/2008
10) Alamosa, City of	2/10/2005	Income	12/15/2006	000001D	6/14/2008
					Expiration /
Recipients of 2007 Authority Funds	Received Application	Criteria Met	Agreement Date	Project Number	Completion Date
1) Las Animas, City of	3/1/2007	Rate/Income	3/15/2007	050032D	9/14/2008
2) Arriba, Town of	3/6/2007	Income	3/1/2007	030002D	8/31/2008
3) Williamsburg, Town of	3/14/2007	Rate/Income	4/1/2007	020015D	9/30/2008
4) La Veta, Town of	3/6/2007	Income	3/1/2007	020024D	8/31/2008
5) Kim, Town of	3/6/2007	Rate/Income	3/1/2007	030033D	8/31/2008
6) Florissant WSD	3/9/2007	Rate	5/1/2007	030021D	10/30/2008
7) Turkey Cannon WD	3/23/2007	Rate	4/1/2007	050050D	9/30/2008
8) Nederland, Town of	7/30/2007	Rate	8/1/2007	060027D	1/31/2009
9) Naturita , Town of	5/14/2007	Income	6/1/2007	070011D	11/30/2008
10) Estes Park, Town of	12/7/2007	Income	12/15/2007	990019D	6/15/2009

^{*}Grants cancelled (not ready to proceed)
**Design and Engineering Grant availability began in 2015

					Expiration /
Recipients of 2008 Authority Funds	Received Application	Criteria Met	Agreement Date	Project Number	Completion Date
1) Costilla County for San Luis WSD	1/8/2008	Income	1/15/2008	030059D	7/14/2009
2) Seibert, Town of	1/11/2008	Income	2/1/2008	000017D	7/31/2009
3) Paonia, Town of	2/11/2008	Income	2/29/2008	000015D	8/31/2009
4) Teller County WSD #1	3/6/2008	Rate	4/1/2008	040030D	9/30/2009
5) Red Rock Valley Estates	4/14/2008	Income	5/1/2008	040024D	10/31/2009
6) Rye, Town of	5/15/2008	Income	6/1/2008	960120D	11/30/2009
7) Cederedge, Town of	5/15/2008	Rate/Income	6/1/2008	000004D	11/30/2009
8) Idaho Springs, City of	8/8/2008	Rate/Income	8/15/2008	010018D	2/14/2010
9) Hot Sulphur Springs	8/11/2008	Rate/Income	8/15/2008	960047D	2/14/2010
10) Pagosa Area WSD*	10/3/2008	Income	10/15/2008	960087D	4/14/2010
					Expiration /
Recipients of 2009 Authority Funds	Received Application	Criteria Met	Agreement Date	Project Number	Completion Date
1) Lamar, City of	12/2/2008	Rate/Income	1/1/2009	050031D	6/30/2010
2) Rockvale, Town of	12/2/2008	Rate/Income	1/2/2009	090003D	7/1/2010
3) Turkey Canon Water District*	12/22/2008	Rate	1/1/2009	050050D	6/30/2010
4) La Plata Archuleta Water District	12/23/2008	Rate/Income	1/1/2009	090013D	6/30/2010
5) Baca Grande Water & San Dist	12/22/2008	Rate/Income	1/1/2009	960005D	6/30/2010
6) Ophir, Town of	1/13/2009	Rate	1/15/2009	030044D	7/15/2010
7) Lake Durango WA	1/21/2009	Rate	2/1/2009	090024D	7/30/2010
8) Wray, City of	1/26/2009	Income	2/1/2009	050058D	7/30/2010
9) Two Buttes, Town of	1/29/2009	Income	2/15/2009	040031D	8/15/2010
10) Palmer Lake, Town of	2/20/2009	Rate	3/1/2009	010028D	9/1/2010
					Expiration /
Recipients of 2010 Authority Funds	Received Application	Criteria Met	Agreement Date	Project Number	Completion Date
1) Vona, Town of	11/10/2009	Income	1/1/2010	060023D	6/30/2011
2) Walsenburg, City of	12/4/2009	Income	1/1/2010	050053D	6/30/2011
3) Manitou Springs, City of	12/9/2009	Income	1/1/2010	050034D	6/30/2011
4) Pine Drive WSD	12/11/2009	Rate	1/1/2010	990035D	6/30/2011
5) Elbert WSD	12/14/2009	Income	1/1/2010	100036D	6/30/2011
6) La Jara, Town of	1/25/2010	Income	2/15/2010	040011D & 100063D	8/14/2011
7) Oak Creek, Town of	12/16/2009	Rate/Income	1/15/2010	960082D	7/15/2011
8) Manassa, Town of	1/6/2010	Income	1/15/2010	100071D	7/15/2011
9) Divide MPC	1/14/2010	Rate	1/1/2010	050019D	6/30/2011
10) Granby, Town of	1/12/2010	Income	1/15/2010	090090D	7/15/2011
11) Arabian Acres MD	1/14/2010	Rate	1/1/2010	070006D	6/30/2011
12) Vilas, Town of	1/14/2010	Income	2/1/2010	090036D	7/31/2011
13) Grover, Town of	1/15/2010	Income	2/1/2010	070013D	7/31/2011
14) Cascade MD #1	1/14/2010	Rate	2/1/2010	100020D	7/31/2011

^{*}Grants cancelled (not ready to proceed)
**Design and Engineering Grant availability began in 2015

15) Bone Mesa Water District	3/26/2010	Rate/Income	4/1/2010	100005D	9/30/2011
					Expiration /
Recipients of 2011 Authority Funds	Received Application	Criteria Met	Agreement Date	Project Number	Completion Date
1) Strasburg Sanitation & Water District	10/22/2010	Rate	1/1/2011	090127D	6/30/2012
2) Cheyenne Wells, Town of	10/22/2010	Income	1/1/2011	090127D	6/30/2012
3) Salida, City of	12/6/2010	Income	1/1/2011	100001D	6/30/2012
4) Granby, Town of (Moraine Park)	10/28/2010	Income	1/1/2011	070001D	6/30/2012
5) Silt, Town of	12/10/2010	Income	1/1/2011	990039D	6/30/2012
6) Rifle, City of	12/8/2010	Income	1/1/2011	090090D	6/30/2012
7) Jamestown, Town of	12/27/2010	Rate	1/1/2011	020008D	6/30/2012
8) Cheraw, Town of	12/9/2010	Income	1/1/2011	020007D	6/30/2012
9) Crested Butte, Town of	12/10/2010	Income	1/1/2011	960051D	6/30/2012
10) Log Lane Village, Town of	12/10/2010	Rate/Income	1/1/2011	100095D	6/30/2012
11) Edgemont Ranch MD	12/10/2010	Rate/Income	1/1/2011	080009D	6/30/2012
12) Nunn, Town of	12/10/2010	Rate/Income	1/1/2011	030040D	6/30/2012
13) Ridgeway, Town of*	12/27/2010	Rate/Income	1/1/2011	100027D	6/30/2012
14) Winter Park WSD	12/30/2010	Income	1/15/2011	100013D	6/30/2012
15) Genoa, Town of	10/31/2011	Income	11/1/2011	080018D	4/30/2013
16) Oak Creek, Town of	12/21/2010	Rate/Income	6/1/2011	960082D	12/31/2012
17) Fowler, Town of	12/13/2010	Rate/Income	6/1/2011	960038D	12/31/2012
18) Cascade WSD #1	5/11/2011	Rate/Income	6/1/2011	100020D	12/31/2012
19) Merino, Town of	5/19/2011	Rate/Income	6/1/2011	090033D	12/31/2012
20) Cedaredge, Town of	1/3/2011	Income	6/1/2011	000004D	12/31/2012
21) Walden, Town of*	6/14/2011	Income	8/1/2011	960115D	2/28/2013
22) Conifer Metro District	8/2/2011	Rate	8/15/2011	100034D	2/14/2013
23) Lake Creek Metro Water District	8/11/2011	Rate	8/15/2011	090111D	2/14/2013
24) Jefferson County Park Water	8/9/2011	Rate	9/1/2011	030030D	2/28/2013
25) Forest View Acres Water District	8/12/2011	Rate	9/1/2011	030022D	2/28/2013
					Expiration /
Recipients of 2012 Authority Funds	Received Application	Criteria Met	Agreement Date	Project Number	Completion Date
Riverdale Peaks II MD	11/2/2011	Income/Rate	6/1/2011	121302D	6/30/2013
Greatrock North WSD	11/2/2011	Income/Rate	6/1/2011	110009D	6/30/2013
Hayden, Town of*	11/21/2011	Rate	6/1/2011	960137D	6/30/2013
Rangely, Town of	11/25/2011	Rate	6/1/2011	960052D	6/30/2013
Yampa, Town of	12/6/2011	Income/Rate	6/1/2011	960238D	6/30/2013
Paoli, Town of	12/13/2011	Income	8/1/2011	121301D	6/30/2013
Naturita, Town of	12/21/2011	Income	8/15/2011	070011D	7/15/2013
Branson, Town of	12/29/2011	Income	8/15/2011	780003D	7/15/2013
Nucla, Town of	12/29/2011	Income	9/1/2011	110015D	7/15/2013
Jamestown, Town of	1/3/2012	Rate	9/1/2011	960051D	7/31/2013
Florissant WSD	1/10/2012	Rate	2/1/2012	030021D	7/31/2013

^{*}Grants cancelled (not ready to proceed)
**Design and Engineering Grant availability began in 2015

Rainbow Valley WD	1/10/2012	Rate	2/1/2012	960225D	7/31/2013
Salida, City of	1/10/2012	Income	2/1/2012	990039D	7/31/2013
South Sheridan WS&SDD	1/11/2012	Income	3/15/2012	130003D	9/15/2013
Ordway, Town of	1/12/2012	Income	2/1/2012	030045D	7/31/2013
Central City, City of	1/12/2012	Income/Rate	3/15/2012	050009D	9/15/2013
St. Charles Mesa WD	1/17/2012	Income	3/15/2012	960145D	9/15/2013
Olney Springs, Town of	1/23/2012	Income	3/15/2012	100008D	9/15/2013
Coal Creek, Town of	1/23/2012	Income/Rate	3/15/2012	050012D	9/15/2013
Louviers SD	3/1/2012	Income/Rate	3/15/2012	100026D	9/15/2013
Larimer County Big Elk meadows	3/1/2012	Income/Rate	3/15/2012	130005D	9/15/2013
Navajo Western	3/5/2012	Income	3/15/2012	120031D	9/15/2013
Stratton, Town of	3/9/2012	Income	3/15/2012	050048D	9/15/2013
Westwood Lakes WD	3/9/2012	Rate	4/15/2012	990048D	10/12/2013
Peetz, Town of	3/13/2012	Income	4/15/2012	100078D	10/12/2013
					Expiration /
Recipients of 2013 Authority Funds	Received Application	Criteria Met	Agreement Date	Project Number	Completion Date
Delta County for Stucker Mesa Domestic WC	2/7/2013	мні	2/15/2013	130259D	8/15/2014
Burlington, City of	1/29/2013	MHI	2/15/2013	960189D	8/15/2014
Wiley, Town of	1/7/2013	MHI	2/15/2013	130251D	8/15/2014
Otero County for Valley Water Company	2/5/2013	MHI	5/15/2013	130271D	10/15/2014
County of Costilla	1/29/2013	MHI	2/15/2013	130007D	8/15/2014
Fowler, Town of*	1/30/2013	MHI	2/15/2013	130117D	8/15/2014
Sheridan Lake WD	1/7/2013	MHI	2/28/2013	130260D	8/28/2014
Williamsburg, Town of	1/8/2013	MHI	2/28/2013	020015D	8/28/2014
Manzanola, Town of	1/10/2013	MHI	2/28/2013	120017D	8/28/2014
Kim, Town of	1/25/2013	MHI	2/28/2013	130145D	8/28/2014
Flagler, Town of	1/25/2013	MHI	2/28/2013	130112D	8/28/2014
Buena Vista, Town of	1/31/2013	MHI	2/28/2013	130062D	8/28/2014
Grand Mesa Water Conservancy District -		MHI			
Enterprise Fund	1/29/2013		2/28/2013	090010D	8/28/2014
Kremmling, Town of	1/29/2013	MHI	2/28/2013	130147D	8/28/2014
Central City, City of	1/30/2013	MHI	2/28/2013	130071D	8/28/2014
					Expiration /
Recipients of 2014 Authority Funds	Received Application	Criteria Met	Agreement Date	Project Number	Completion Date
Eads, Town of	1/31/2014	MHI	3/1/2014	140074D	9/1/2015
Costilla County (Viejo San Acacio)	1/31/2014	MHI	3/1/2014		9/1/2015
Costilla County Water & Sanitation		MHI			• / / :-
District	1/31/2014		3/1/2014	140051D	9/1/2015
Paoli, Town of	1/31/2014	MHI	3/1/2014	130001D	9/1/2015
Branson, Town of	1/28/2014	MHI	3/1/2014	120003D	9/1/2015
Cripple Creek, City of	5/6/2014	MHI	5/1/2014	140058D	11/1/2015

^{*}Grants cancelled (not ready to proceed)
**Design and Engineering Grant availability began in 2015

St. Mary's Glacier	4/30/2014	MHI	5/1/2014	140259D	11/1/2015
Julesburg, Town of	10/3/2014	MHI	10/1/2014	140135D	4/1/2016
Shadow Mountain Villages	10/3/2014	MHI	10/1/2014	140249D	4/1/2016
Antonito, Town of	9/9/2014	MHI	3/1/2014	140302D	1/4/2016
Granada, Town of	11/21/2014	MHI	12/1/2014		6/1/2016
Ordway, Town of	12/1/2014	MHI	12/1/2014	140202D	6/1/2016
					Expiration /
Recipients of 2015 Authority Funds	Received Application	Criteria Met	Agreement Date	Project Number	Completion Date
Lamar, City of	7/8/2015	MHI	7/15/2015	141511D-I	7/15/2016
Antonito, Town of	11/1/2015	MHI	12/1/2015	140302D	12/1/2016
					Expiration /
Recipients of 2016 Authority Funds	Received Application	Criteria Met	Agreement Date	Project Number	Completion Date
Buena Vista, Town of	4/19/2016	MHI	4/1/2016	140321D-Q	4/01/2017
Cedaredge, Town of	12/21/2016	MHI	12/15/2016	140391D-I	12/15/2017
Central City, City of	9/26/2016	MHI	10/1/2016	140411D-I	10/1/2017
Deer Trail, Town of	8/9/2016	MHI	8/15/2016	160171D-Q	8/15/2017
Lake City, Town of	1/28/2016	MHI	2/1/2016	141472D-I	2/1/2017
Oak Creek, Town of*	3/16/2016	MHI	4/1/2016	141971D-Q	4/1/2017
Poncha Springs, Town of	6/1/2016	MHI	6/1/2016	1412191D-Q	6/1/2017
Ramah, Town of	11/3/2016	MHI	11/15/2016	170301D-Q	11/15/2017
Salida, City of	2/18/2016	MHI	2/15/2016	142421D-B	2/15/2017
Wiggins, Town of	3/2/2016	MHI	8/1/2016	090056D-B	8/1/2017
					Expiration /
Recipients of 2017 Authority Funds	Received Application	Criteria Met	Agreement Date	Project Number	Completion Date
Hotchkiss, Town of	1/31/2017	MHI	3/15/2017	141291D-T	3/15/2018
Rock Creek Mesa Water District	12/29/2017	MHI	4/15/2017	143070D	4/15/2018
Silverton, Town of	12/27/2016	MHI	2/15/2017	142521D-Q	2/15/2018
St. Charles Mesa Water District	6/24/2016	MHI	11/1/2017	961451D-Q	10/31/2018
St. Mary's Glacier Water and Sanitation		MHI	<u> </u>		
District	11/10/2016		3/15/2017	132331D-Q	3/15/2018
Walden, Town of	10/16/2017	MHI	10/15/2017	961151D-O	10/15/2018

^{*}Grants cancelled (not ready to proceed)
**Design and Engineering Grant availability began in 2015

Design & Engineering Grant Funds for Years 2015 Through 2017 (Up to \$250,000 each)

	Criteria Met	Amount	Approval/Agreement Date	Project Number	Expiration / Completion Date
Recipients of 2015 Funds					
Flagler, Town of	MHI	\$190,100	11/20/2015	140921D-A	8/16/2016
Lamar, City of	MHI	\$112,000	2/18/2016	141511D-I	4/06/2016
Recipients of 2016 Funds					
Brookside, Town of	MHI	\$27,500	9/16/2016	140030D-Q	12/29/2016
Burlington, City of	MHI	\$250,000	6/24/2016	960189D-L	2/2/2017
Eads, Town of	MHI	\$157,000	12/23/2016	140741D-I	9/30/2017
Lake City, Town of	MHI	\$70,000	10/14/2016	141472D-I	7/31/2017
Recipients of 2017 Funds					
Buena Vista	MHI	\$164,000	3/8/2017	140321D-Q	2018
Cedaredge, Town of	MHI	\$22,900	6/9/2017	140391D-I	2018
Central, City of	MHI	\$62,505	10/3/2017	140411D-I	2018
Hotchkiss	MHI	\$72,000	10/10/2017	141291D-T	2018
Poncha Springs, Town of	MHI	\$200,000	10/11/2017	141219D-Q	2018
Salida, City of	MHI	\$120,000	2/28/2017	142421D-B	6/21/2017
Silverton, Town of	MHI	\$45,797	10/16/2017	142521D-Q	2018

^{*}Grants cancelled (not ready to proceed)
**Design and Engineering Grant availability began in 2015

Exhibit C Binding Commitments

Colorado Water Resources & Power Development Authority DRINKING WATER REVOLVING FUND (DWRF)

2017 BIENNIAL REPORT - EXHIBIT C - BINDING COMMITMENTS

As of December 31, 2017

Federal			Base Program	2009 ARRA*	Total Deposits to	State Funds	Cumulative Federal Funds Deposits Plus	setc		Cumulative	Binding Commitments
Quarter	FED.	FED.	Grant Award	Grant Award	LOC (Loan	to Match		ž		Binding	Percentage
Ending	YEAR	QTR.	FS998832 -	2F-978814 -	Program Only)	Grant Funds	State Match		Loans	Commitments	(a)
	ļ. ,		1007 0010		¢477.070.405	#00.004.000			£400 400 007		
Cumulative Ba	FY12		1997 - 2010		\$177,973,125	\$38,621,320		(b)	\$406,133,007	400 F22 007	187.69%
03/31/12	FY12 FY12	2	44.0.40.0		F F40 477	4 047 050	216,594,445		400,000	406,533,007	
06/30/12	FY12 FY12	3	11-2, 12-0		5,510,177	1,617,950	223,722,572		3,011,099	409,544,106	189.08%
09/30/12		4	11-2, 12-0		5,510,178	1,617,950	230,850,700		23,858,367	433,402,473	200.10%
12/31/12	FY13	1	11-2, 12-0		5,510,177	1,617,950	237,978,827		3,634,126	437,036,599	201.78%
03/31/13	FY13	2	11-2, 12-0		5,693,718	1,671,150	245,343,695		1,687,000	438,723,599	202.56%
06/30/13	FY13	3	40.0		. =	=	245,343,695		1,985,245	440,708,844	196.99%
09/30/13	FY13	4	13-0		2,726,003	746,850	248,816,548		2,414,884	443,123,728	191.95%
12/31/13	FY14	1	13-0		2,726,002	746,850	252,289,400		1,782,413	444,906,141	186.95%
03/31/14	FY14	2	13-0		2,726,003	746,850	255,762,253		2,847,920	447,754,061	182.50%
06/30/14	FY14	3	13-0		2,726,002	746,850	259,235,105		52,878,734	500,632,795	204.05%
09/30/14	FY14	4	14-1		2,506,095	769,700	262,510,900		974,107	501,606,901	201.60%
12/31/14	FY15	1	14-1		2,506,095	769,700	265,786,695		3,230,205	504,837,106	200.10%
03/31/15	FY15	2	14-1		2,506,095	769,700	269,062,490		7,114,164	511,951,270	200.17%
06/30/15	FY15	3	14-1, 15-1		5,144,138	1,534,350	275,740,978		34,816,466	546,767,736	210.92%
09/30/15	FY15	4	15-1		2,638,043	764,650	279,143,671		500,000	547,267,736	208.47%
12/31/15	FY16	1	15-1		2,638,043	764,650	282,546,364		3,343,000	550,610,736	207.16%
03/31/16	FY16	2	15-1		2,638,043	764,650	285,949,057		2,912,000	553,522,736	205.72%
06/30/16	FY16	3	16-0		2,495,730	723,400	289,168,187		250,000	553,772,736	200.83%
09/30/16	FY16	4	16-0		2,495,730	723,400	292,387,317		4,640,300	558,413,036	200.05%
12/31/16	FY17	1	16-0		2,495,730	723,400	295,606,447		5,104,100	563,517,136	199.44%
03/31/17	FY17	2	16-0		2,495,730	723,400	298,825,577		3,444,440	566,961,576	198.27%
06/30/17	FY17	3					298,825,577		272,900	567,234,476	196.16%
09/30/17	FY17	4	17-0		4,948,680	1,434,400	305,208,657			567,234,476	194.00%
12/31/17	FY18	1	17-0		4,948,680	1,434,400	311,591,737		57,371,098	624,605,574	211.30%
					,	,	,		,	,	
TOTALS					\$251,558,217	\$60,033,520			\$624,605,574		

^{*} American Recovery and Reinvestment Act

⁽a) The required minimum percentage for binding commitments is 120%. (Calculated by dividing cumulative loan obligations (binding commitments) by cumulative payments to the LOC one year earlier.) This percentage reflects not only new loan funding and grant awards, but any adjustments made during the current year to existing loans and grants (amendments).

⁽b) To reduce the size of this report, the 1997 through 2010 grant details and fiscal years prior to 2011 have been combined in the cumulative balances - . Details of these years are available upon request.

Exhibit D EPA Capital Contributions Summaries

Colorado Water Resources & Power Development Authority DRINKING WATER REVOLVING FUND (DWRF) 2017 BIENNIAL REPORT - EXHIBIT D - EPA CAPITAL CONTRIBUTION SUMMARY

As of December 31, 2017

DRINKIN	DRINKING WATER SRF FEDERAL FUNDS AWARD SUMMARY						
EPA CAPITALIZATION GRANTS	1997 - 2013	2014	2015	2016	2017	TOTAL	
	CONSOLIDATED	GRANT	GRANT	GRANT	GRANT	GRANTS	
Grant ID Number	(including ARRA)	FS99883214-01	FS99883215-01	FS99883216-00	FS99883217-00		
Total Federal Share Award	\$275,020,600	\$ 15,394,000	\$ 15,293,000	\$ 14,468,000	\$ 14,344,000	\$334,519,600	
- Grant Award Date		March 30 2021	May 28, 2015	May 10, 2016	August 7, 2017		
- Project/Budget End Date		March 30, 2021	May 1, 2018	May 30, 2019	July 1, 2020		
Total Allocated to Set-Asides	\$ 63,919,215	\$ 5,369,620	\$ 4,740,830	\$ 4,485,080	\$ 4,446,640	\$ 82,961,385	
Total Allocated to Loan Program	\$211,101,385	\$ 10,024,380	\$ 10,552,172	\$ 9,982,920	\$ 9,897,360	\$251,558,217	

		DSRF SETA	SIDES SUMMAF	RY			
SETASIDE / ACTIVITY	Total	1997 - 2013 CONSOLIDATED (including ARRA)	2014 GRANT	2015 GRANT	2016 GRANT	2017 GRANT	TOTAL
	Awarded	\$ 10,403,344	\$ 1,213,240	\$ 611,720	\$ 578,720	\$ 573,760	\$ 13,380,784
CDANT ADMINISTRATION (DD)	Used	. , ,	. , ,			. ,	. , ,
GRANT ADMINISTRATION (DD)		(10,403,344)	(1,213,240)	(611,720)	(578,720)	(443,021)	(13,250,045)
	Remaining	-	-	-	-	130,739	130,739
	Awarded	5,218,880	307,880	305,860	289,360	286,880	6,408,860
SMALL SYSTEM TECHNICAL ASSIST. (DE)	Used	(5,218,880)	(307,880)	(305,860)	(289,360)	(46,888)	(6,168,868)
	Remaining	-	-	-	-	239,992	239,992
CTATE DROCDAM MANACEMENT. DWCC	Awarded	17,051,228	1,539,400	1,529,300	1,446,800	1,434,400	23,001,128
STATE PROGRAM MANAGEMENT - PWSS	Used	(17,051,228)	(1,539,400)	(1,529,300)	(991,048)	-	(21,110,976)
(DF)	Remaining	-	-	-	455,752	1,434,400	1,890,152
	Awarded	19,441,381	1,539,400	1,529,299	1,446,800	1,434,400	25,391,280
CAPACITY DEVELOPMENT (a) (DG)	Used	(19,441,381)	(1,539,400)	(1,529,299)	(1,238,717)	-	(23,748,797)
	Remaining	-	-	-	208,083	1,434,400	1,642,483
	Awarded	9,994,317	769,700	764,649	723,400	717,200	12,969,266
WELLHEAD PROTECTION (a) (DG)	Used	(9,994,317)	(769,700)	(764,649)	(64,832)	-	(11,593,498)
	Remaining	-	-	-	658,568	717,200	1,375,768
	Awarded	1,660,065	-	-	-	-	1,660,065
SOURCE WATER PROTECTION (a) (DG)	Used	(1,660,065)	-	-	-	-	(1,660,065)
	Remaining	-	-	-	-	-	
IN-KIND SERVICES AWARDED		150,000					150,000
IN-KIND SERVICES USED		(150,000)					(150,000)
Total Setaside Allocations		63,919,215	5,369,620	4,740,828	4,485,080	4,446,640	82,961,383
Total Setaside Draws		(63,919,215)	(5,369,620)	(4,740,828)	(3,162,677)	(489,910)	(77,682,250)
Total Unliquidated Obligations - Set Asides		\$ -	\$ -	\$ -	\$ 1,322,403	\$ 3,956,730	\$ 5,279,133

⁽a) Local Assistance Activities (1452k)

	DSRF LOAN PROGRAM SUMMARY						
		1997 - 2013 CONSOLIDATED (including ARRA)	2014 GRANT	2015 GRANT	2016 GRANT	2017 GRANT	TOTAL
Total Loan Program Draws as of	12/31/2015	\$205,710,659	\$ 10,024,380	\$ -	\$ -	\$ -	\$215,735,039
Total Loan Program Draws in	2016	5,390,726	-	10,552,172	4,505,382	-	20,448,280
Total Loan Program Draws in	2017	-	ı	1	5,477,538	4,701,548	10,179,086
Total Loan Program Draws as of	12/31/2017	211,101,385	10,024,380	10,552,172	9,982,920	4,701,548	246,362,405
Total Unliquidated Obligations - Loan Program		\$ -	\$ -	\$ -	\$ -	\$ 5,195,812	\$ 5,195,812

Attachment 1 2017 Intended Use Plan





Table of Contents

Long-term Goals
Drinking Water Revolving Fund Project Lists
Criteria, Methods and Evaluation for DWRF Distribution5
Application, Prioritization and Approval5
Allocation of Loan Proceeds6
Capitalization Grant 6
Capitalization Grants and Re-loan Funds9
Disadvantaged Communities (DAC) Loans
Planning Grants
Design/Engineering Grants
Financial Status of the DWRF
Transfer Activities
Public Review and Comment
Attachments
Attachment I: Colorado DWRF Priority Scoring Model
Attachment II: Application of Additional Subsidization
Attachment III: Calculation of DWRF Loan Capacity for 2017
Calculation of Loan Capacity for 2017
Attachment IV: Cash Draw Proportionality Percentages
DWRF Grant Funded Loans as of June 30, 2016
Attachment V: Net Funds Available for Transfer
Appendices
Appendix A: Drinking Water Revolving Fund 2017 Project Eligibility List
Appendix B: Drinking Water Revolving Fund 2017 Project Priority / Fundable List
Appendix C: Loan Summary Report
Appendix D: DWRF Set-Aside Activity
Appendix E: Funds Available to the DWRF Loan Program
Appendix F: DWRF Administrative Fee Account

Introduction to the Colorado DWRF

Colorado's Drinking Water Revolving Fund (DWRF) program provides financial assistance to government agencies and private nonprofit public water systems for the construction of water projects intended to improve public and environmental health, aid in compliance with the federal Safe Drinking Water Act (SDWA) and invest in Colorado's water infrastructure.

State legislation (SB 95-083) established the DWRF as an enduring and viable fund. The DWRF shall be maintained and be available in perpetuity to provide financial assistance as authorized and limited by the SDWA.

STATE REVOLVING FUND (SRF) PARTNERSHIP

The SRF program is administered by three partner agencies. Colorado statute directs the Colorado Department of Public Health and Environment, Water Quality Control Division (division); the Colorado Water Resources and Power Development Authority (authority) and the Colorado Department of Local Affairs, Division of Local Government (DLG) to jointly operate the SRF. These agencies administer the programs with the same common goals approved and supported by the Water Quality Control Commission (commission) and the authority board of directors.

	Agency Responsibilities	
Division	Authority	DLG
Primacy agency.	• Financial structure.	 Conducts financial capacity assessments.
 Program administration. Technical review and advisory role. 	 Manages budgets and investments. Disburses funds. 	 Financial and managerial assistance to systems.
Manages DWRF set asides.Federal reporting.	Federal reporting.Provides state match.	Coordinates funding collaboration.SRF outreach.
	Loan portfolio monitoring.	

Program Mission

- > Dedicated to providing affordable financing to systems by capitalizing on all available funds to address the state's priority water related public health and water quality issues.
- Actively target and allocate affordable resources to projects and initiatives that result in significant public health and environmental benefits, while also maintaining perpetual, self-sustaining revolving loan fund programs.
- > Manage funds in a manner to provide benefits for current and future generations.

The agencies also partner with the Colorado Water Conservation Board, USDA Rural Development, Colorado Rural Water Association and the Rural Community Assistance Corporation to collaborate financing when appropriate.

INTENDED USE PLAN (IUP)

The IUP is a federal Environmental Protection Agency (EPA) capitalization grant agreement requirement. The IUP describes the agencies' plan to utilize funds to finance drinking water infrastructure and support related program activities during the 2017 calendar year.

Long-term Goals

Colorado's long-term goals are established to protect public health, ensure the integrity and sustainability of the DWRF and provide support for the division strategic plan goals. Additional long-term goals include:

- The State Funding Coordination Committee will strengthen its ability to identify and influence funding decisions to maximize use of appropriate and available state and federal funds for the highest priority water-related public health and environmental projects. These priorities will include water-related public health risks, water quality protection and financial need. The committee includes staff from the division, authority, DLG, Colorado Water Conservation Board, USDA Rural Development, Colorado Rural Water Association and the Rural Community Assistance Corporation.
- The DLG will conduct trainings to build financial and managerial capacity (capability) of public water and wastewater systems across the state.
- To solicit projects into the programs, the division, authority and DLG will host training events and outreach activities throughout the year to provide consulting engineers and communities with information about funding availability, the funding process and program requirements.
- The agencies will provide affordable financial assistance for eligible applicants while maintaining a perpetual, self-sustaining revolving loan fund program. The program is sustained through re-loan funds, administrative fees, EPA annual appropriations through capitalization grants to the state each year and interest earnings.
- The authority will leverage funds in the DWRF to maximize the amount of available funding for projected loans identified in the Intended Use Plans (IUPs) adopted each year by the commission.

Short-term Goals

Short-term goals of the DWRF for fiscal year 2017 include:

- The agencies work together to provide outreach, technical and financial assistance to public water systems that pose a risk to public health due to exceedances of drinking water health-based standards or other substandard infrastructure conditions. Efforts will be focused on those systems that represent acute public health risks and those that exceed the health-based standards for uranium, radium and other radionuclides (CDPHE Drinking Water Winnable Battle).
- The DLG will evaluate the effectiveness of the new disadvantaged communities program criteria that
 utilizes various metrics to better define disadvantaged status and meets the federal program
 requirements.
- The agencies will work together to address some recent high profile items related to drinking water systems including lead, the unregulated contaminant monitoring rule and nitrates. The division is currently developing action plans regarding these three issues and considers the agencies key partners in a resolution. As these action plans come together, they will be shared and opportunities for executing the plans explored and discussed. One possible example includes launching a "Get the Lead Out" campaign to assist communities with resources to address lead issues with their systems.

- The division will market and encourage drinking water systems to participate in the Drinking Water Excellence program by offering grants and/or other incentives to systems that meet the various levels of the program, i.e. participant, bronze, silver and gold.
- The division will oversee work on a statewide assessment of early implementation of future rules.
- The division will oversee a study that looks at water quality issues on a regional level impacting public water systems (e.g., high nitrates on the eastern plains).
- The agencies will review the effectiveness and application of additional subsidy and related DWRF scoring model (Attachment I).

Drinking Water Revolving Fund Projects

Colorado SRF priority projects address risks to public health, disadvantaged communities and SDWA compliance. Examples of eligible and ineligible projects are listed below*.

ELIGIBLE PROJECT EXAMPLES

- Addresses present and future SDWA requirements.
- Replaces aging infrastructure.
- Restructure and consolidate water supplies to rectify contamination issues or to assist systems unable to maintain and ensure SDWA compliance for financial or managerial reasons.
- Purchase a portion of another system's capacity to cost-effectively rectify a SDWA compliance issue.
- Planning including required environmental assessment reports, design and construction costs associated with eligible projects.
- Land acquisition **
- Land must be integral to the project.
- Acquisition must be from a willing seller.

INELIGIBLE PROJECT EXAMPLES

- Dams or rehabilitation of dams.
- Water rights, except water rights owned by a system purchased to consolidate for capacity development.
- Reservoirs, except finished water reservoirs that are used for treatment processes which are located on the same property as treatment facility.
- Drinking water monitoring costs.
- Operation and maintenance costs.
- Projects primarily for fire protection.
- Projects for systems that lack adequate technical, managerial and financial capability, unless assistance will ensure compliance.
- Projects for systems in significant noncompliance under the SDWA, unless funding will ensure compliance.
- Projects primarily intended to serve future growth.

^{*}Water utilities distributing or supplying 2,000 acre feet, or more, of water per year must have an approved (by the Colorado Water Conservation Board) and updated water conservation plan as defined by Section 37-60-126, CRS.

^{**}The cost of complying with the Uniform Relocation Assistance and Real Property Acquisition Policies Act of 1970 (the Uniform Act) is an eligible cost.

Drinking Water Revolving Fund Project Lists

Appendix A: DWRF 2017 Project Eligibility List is an inventory of projects with a completed eligibility survey from 2016. The eligibility survey is released annually to potential borrowers to capture 20-year capital improvement needs. Appendix A includes the name of the public water system, a description of the project, population, the estimated cost of the project, and the type of project as described in the DWRF rules. Borrowers can add projects to Appendix A by completing an eligibility survey in June of each year.

Appendix B: DWRF 2017 Project Priority/Fundable List is an inventory of projects eligible to receive or have recently received a loan from the DWRF. This list includes an estimated project cost or approved loan amount, project description, preliminary disadvantaged community status and associated loan term and interest rate, and green infrastructure categories. Projects listed in Appendix B have a projected construction start date within 12-18 months and have been assigned a preliminary ranking score; however, this score is subject to change based on additional information from potential applicants and further prioritization. An up-to-date copy of Appendix B is maintained on the division's website.

Criteria, Methods and Evaluation for DWRF Distribution

This section describes the application process, including:

- The prioritization criteria and authority board action.
- How policies apply to the allocation of loan proceeds.
- The proposed federal fiscal year (2017 federal bill requirements, such as Green Project Reserve, additional subsidy, Davis-Bacon and Related Acts, American Iron and Steel Act and project signage).

Loan applications are accepted seven times a year. They're funded based on the funding capacity of the program. If there are more projects than funding, loan applications will be scored based on the ranking system found in Attachment I: Colorado DWRF Priority Scoring Model.

APPLICATION, PRIORITIZATION AND APPROVAL

Applicants should coordinate with their assigned division project manager to determine the appropriate application deadline to ensure board action and loan execution in a timely manner. The table below lists loan application deadlines, the type of loan, and the authority board meeting where the application is presented for approval.

Application Deadlines	Loan Type	Authority Board Meetings	
I	Direct loan	Marrala	
January 15	*Leveraged loan (bond issue spring)	March	
February 15	Direct Ioan	April	
April 15	Direct Ioan	June	
	Direct Ioan		
June 15	*Leveraged loan (bond issue fall)	August	
August 15	Direct loan	October	
October 15	Direct Ioan	December	
November 15	Direct Ioan	January	

All loans are subject to available funds and prioritization if needed

^{*}Leveraged loans are only funded twice a year (spring and fall); however, leveraged loan applications may be submitted at any authority board meeting with January 15 the last application date to submit for spring funding and June 15 the last application date for fall funding.

Attachment I: Colorado DWRF Priority Scoring Model is used to prioritize applications if funding requests exceed available funds. Loan applicants that do not rank high enough may be considered at the next applicable loan application date at the applicant's request.

All loan approvals are valid for 18 months from the approval date. Prioritized and approved loans that do not execute their loan within 18 months will be reprioritized upon the next application deadline, if necessary.

ALLOCATION OF LOAN PROCEEDS

The SRF programs have policies set by the commission, authority board and SRF committee that dictate use of loan proceeds. Proceeds from loans, EPA capitalization grants, and administration fees are be used to benefit communities through planning grants, design/engineering grants and disadvantaged community loans.

CAPITALIZATION GRANT

For FFY17 and consistent with the 2016 appropriations language, the following requirements may apply to each state receiving DWRF capitalization grants:

- Green Project Reserve (GPR).
- Additional Subsidy.
- Davis-Bacon and Related Acts.
- American Iron and Steel.
- Debarment, Suspension and Other Responsibility Matters.
- Prohibition Against Participation of Listed Violating Facilities.
- Disadvantaged Business Enterprise.
- Williams-Steiger Occupational Safety and Health Act.
- Archeological Discoveries.
- Environmental Assessment Compliance with the National Environmental Policy Act.
- Signage.

Green Project Reserve (GPR)

Historically, the capitalization grant agreement has required all SRF programs to direct a portion of their capitalization grant toward projects that address green infrastructure, water efficiency, energy efficiency or other environmentally innovative activities. This changed in FFY12 when EPA made this requirement optional for states under the DWRF program. If the 2017 appropriation grant or guidance requires a GPR set-aside, the incentive below will be offered.

Projects that implement eligible green components equal to, or greater than, 20 percent of the total project cost will receive its entire loan amount at a reduced loan interest rate of zero percent, for up to a maximum of \$2.5 million. Leveraged loan projects over \$2.5 million total cost are only eligible for the reduced interest rate on the first \$2.5 million. This incentive will only be offered until the state's requirement has been met. These terms are subject to final action by the authority board and are not guaranteed until such action has occurred.

In the event that the 2017 appropriation guidance does not require additional GPR set asides, the incentive will only be available for any remaining unobligated GPR funds.

Additional Subsidy

In 2016, the DWRF capitalization grant appropriation required 20 percent, but no more than 50 percent, of funds to be used by the state to provide additional subsidy to eligible recipients in the form of principal forgiveness, negative interest loans, grants or a combination of these.

A portion of the additional subsidy is issued as grants to disadvantaged community, governmental agencies for the design and engineering phase. This provides opportunity to assist with more design/engineering costs to those who otherwise could not afford the project and positions projects to move more quickly into the construction phase. The authority board determines annually the additional subsidy amount based on the capitalization grant conditions and guidance from the EPA along with program needs. Currently, only governmental agencies are eligible for additional subsidy.

Any remaining additional subsidy funds from previous year(s) will be distributed to disadvantaged communities in the subsequent year(s) on a first-come, first-served basis. If there are more applications than available subsidy, then the subsidy will be evenly split between projects.

For calendar year 2017, additional subsidy funds not allocated to design/engineering grants by year end will be allocated to Disadvantaged Communities who have executed a loan in 2017 and have prioritized based on the prioritization table shown in **Attachment II: Application of Additional Subsidization**. If, after prioritization there are remaining additional subsidy funds it will be evenly split between any remaining projects. Additional subsidy will be issued as principal forgiveness.

If there are remaining 2017 additional subsidy funds in 2018, the 2017 funds will be issued to disadvantaged communities on a first-come, first-served basis, per the 2018 IUP. Disadvantaged Communities with leveraged loans will be eligible for design and engineering grants but will not be eligible for any remaining additional subsidy. No one project can receive more than 50 percent of total amount of funds that have been set aside for additional subsidization for that fiscal year.

Davis-Bacon and Related Acts

The requirements of Section 1450(e) of the SDWA (42 U.S.C. 300j-9(e)) regarding prevailing wage rates shall apply to the construction of treatment works carried out in whole or in part with assistance made available by a state revolving loan fund as authorized by Section 1452 of the SDWA (42 U.S.C. 300j (12)).

American Iron and Steel

On January 17, 2014, Congress passed the American Iron and Steel (AIS) requirement as part of the EPA Consolidated Appropriations Act for iron and steel products used in SRF projects for construction, alteration, maintenance or repair. All DWRF projects are subject to AIS requirements.

The statute permits EPA to issue waivers for a case or category of cases where EPA finds (1) that applying these requirements would be inconsistent with the public interest; (2) iron and steel products are not produced in the US in sufficient and reasonably available quantities and of a satisfactory quality; or (3) inclusion of iron and steel products produced in the US will increase the cost of the overall project by more than 25 percent. States are allowed, on behalf of the borrower, to apply for waivers of the AIS requirement directly to EPA headquarters. The DWRF program will refer to compliance guidance issued by the EPA which can be found at the following website: http://water.epa.gov/grants_funding/aisrequirement.cfm.

The above requirements are subject to further interpretation by the EPA and will be implemented consistently with any formal guidance issued by the agency.

Debarment, Suspension and Other Responsibility Matters

Recipients of EPA financial assistance agreements must not be presently debarred, suspended, proposed for debarment, declared ineligible or voluntarily excluded from covered transactions by any federal department or agency. The borrower must also ensure that any consultants, prime contractors, subcontractors, vendors, suppliers and manufacturers meet the requirements and are not excluded from covered transactions by any federal department or agency.

Prohibition Against Participation of Listed Violating Facilities

Recipients of EPA financial assistance agreements and prime contractor must ensure that no portion of the work required by the prime contract will be performed in a facility listed on the EPA list of violating facilities on the date when the contract is awarded. The work must comply with the Clean Air Act and Clean Water Act, and comply with clean air and clean water standards at the facilities in which the contract is being performed.

Disadvantaged Business Enterprise

Recipients of EPA financial assistance agreements are required to seek, and encouraged to utilize small, minority and/or women-owned businesses for the procurement needs on projects designated for equivalency. The goal of the Disadvantaged Business Enterprise program is to ensure nondiscrimination in the award of contracts.

Williams-Steiger Occupational Safety and Health Act

Recipients of EPA financial assistance agreements are required to ensure that all contractors working on the project construction are subject to the provisions of the Williams-Steiger Occupational Safety and Health Act of 1970.

Archeological Discoveries

Recipients of EPA financial assistance agreements are required to ensure that archeological discoveries are protected through appropriate procedures.

Environmental Assessment - Compliance with the National Environmental Policy Act

All proposed actions funded by the SRF program must undergo an environmental review process to assess compliance with the National Environmental Policy Act and State Environmental Review Process. The state, borrower, engineer, contractor and subcontractors have a duty to cooperate fully with federal and local governments and all other concerned public and private organizations, to use all practical means and measures including financial and technical assistance, and to create and maintain conditions under which man and nature can exist in productive harmony and promote the general welfare of the public.

Signage

The EPA Capitalization Grant requires DWRF equivalency projects to comply with the SRF signage guidance in order to enhance public awareness of EPA assistance agreements nationwide.

The above requirements are subject to further interpretation by the EPA and will be implemented consistently with any formal guidance issued by the agency.

MISCELLANEOUS

The proposed payment schedule using FFY17 drinking water funds will be included in the application for the capitalization grant. The payment schedule identifies the anticipated amount of EPA Automated Clearinghouse withdrawal from the capitalization grant and state dollars to be deposited into the DWRF.

The state will provide the necessary assurance and certifications as part of the capitalization grant agreement and operating agreement between the state and EPA.

In accordance with federal statutes, states are authorized to provide loans at or below market interest rates, including interest free loans, at terms not to exceed the lesser of 20 (30 years for disadvantaged communities) plus construction or the projected useful life (as determined by the state) of the project to be financed with

proceeds of the loan. The authority board will determine the interest rate and loan terms on or before December 31 each year for the following calendar year.

CAPITALIZATION GRANTS AND RE-LOAN FUNDS

All executed loans will be funded with any available sources, grant or re-loan. Loans will not be designated solely grant or re-loan funded, rather, whichever funds are available at that time

DISADVANTAGED COMMUNITIES (DAC) LOANS

Disadvantaged communities are defined by having a population of 10,000 or less and by meeting certain primary and secondary factors. Governmental agencies that are determined to be disadvantaged are eligible for a reduced interest rate, up to 30-year loan term and/or additional subsidy if available. Private non-profits that are determined to be disadvantaged are eligible for a reduced interest rate and planning grants, but not design and engineering grants. Communities are evaluated during the pre-qualification phase and again at time of loan approval using three scenarios that test the primary factors and, if necessary, the secondary factors. The primary and secondary factors are described in detail below.

PRIMARY AND SECONDARY DAC FACTORS

Primary Factors	Benchmark		
P1 Community Median Household Income (MHI)	Less than or equal to 80 percent of the state MHI.		
P 2 Community Median Home Value (MHV)	Less than 100 percent of the state MHV.		
P3 County 24-Month Unemployment Rate OR County 10-Year Change in Jobs	Unemployment rate greater than state rate plus one percent or loss in total jobs over 10 year period.		
Secondary Factors	Benchmark		
S1 County Median Household Income (MHI)	Less than or equal to 80 percent of the state MHI.		
S2 10-Year Change in Population	Community has lost population over a ten year period.		
S3 Assessed Value/Household	Community's total assessed value is less than the median Colorado municipality.		
S4 Current & Projected System Debt per Tap to MHV	Current and projected system debt per tap to MHV is greater than that of the median Colorado municipality.		
S5 System Full-Cost per Tap to MHI OR Required Revenue per Tap to MHI	Full cost is greater than median Colorado municipality or Required Revenue is greater than median Colorado municipality.		
For details on factor data sources and definitions, see Colorado SRF DAC Data Glossary.			

DAC ELIGIBILITY SCENARIOS

Scenario	Primary Factors	Results	Secondary Factors	Results
1 (P1) MHI and	(P2) MHV or (P3) Unemployment/Jobs	DAC eligible	Unnecessary	
2(P1) MHI Only	Neither (P2) MHV or (P3) Unemployment/Jobs	Test secondary	Meet at least two of five	DAC eligible
3 (P1) Unreliable MHI but	Both (P2) MHV <u>and</u> (P3) Unemployment/Jobs	Test secondary	Meet at least two of five	DAC eligible

For communities where the factor data used does not represent recent, significant economic distress, or a scenario is marginally disqualifying, a business case may be presented to the authority board for determination of DAC eligibility.

Disadvantaged communities are classified as either Category 1 or Category 2. If a community meets any one of the three scenarios above, the community is a Category 1. If, at the time of loan application review, a community's Current and Projected System Debt to Median Home Value (MHV) and Required Revenue per Tap to Median Household Income (MHI) are greater than the median municipality, the applicant will be recommended to be a Category 2. The table below illustrates the loan terms and interest rate for each respective category.

DAC CATEGORIES

DAC	MHI	Loan Amount	Loan Terms	
Category 1	Meet one of the 3 scenarios	I 40 F 'II'	Loan terms up to 30 years*.	
		up to \$2.5 million per project	Interest rate is established at 50 percent of the direct loan rate**.	
Category 2	Meet one of the 3 scenarios and both Proposed System Debt to MHV and Required Revenue per Tap to MHI exceed the median	up to \$2.5 million per project	Loan terms up to 30 years*. Interest rate is established at zero percent**.	
	municipality.			

^{*} Not to exceed the project's design life.

DAC BUSINESS CASE

In the event that a community's primary or secondary factor data does not represent recent, significant economic distress, or a scenario is marginally disqualifying, a business case may be presented to the authority board for determination of DAC eligibility. The business case should be coordinated with the authority, division, and DLG project team and be quantitatively based on the factors the community has determined as not reflective of the community's current socio-economic or projected fiscal condition.

^{**} The authority board determines all interest rates on or before December 31 each year for the upcoming calendar year.

Note: All loan requests exceeding the direct loan limit of \$2.5 million will not be eligible for a DAC loan unless approved by the authority board.

DAC ELIGIBILITY PERIOD

The determination of DAC eligibility will be valid for a period of 18 months. DAC status will be re-determined if the applicant does not submit a complete loan application within 18 months.

All projects will be evaluated at loan application to determine if they meet the criteria for a Category 1 or Category 2 DAC. Applicants prequalified as a DAC prior to January 1, 2017 will retain or improve their DAC status as long as they submit a complete application within 18 months. For example, if an applicant is not a DAC prior to January 1, 2017, but submits a loan application in 2017 the applicant could qualify as a DAC using the new 2017 DAC criteria.

PLANNING GRANTS

The intent of the planning grant is to assist DWRF applicants with the costs of complying with program requirements such as: project needs assessment, environmental assessments, energy audits, and the legal and accounting fees that may be associated with the formation of a government entity. Planning grants are only intended to assist disadvantaged communities that expect to come through the SRF program. One planning grant in the amount of up to \$10,000 may be awarded per disadvantaged community, per project. Entities that meet the disadvantaged community criteria with the project on the current year DWRF IUP Appendix A Project Eligibility List or will be added to the subsequent year's project eligibility list, are eligible for planning grants. Planning grant requests are included as part of the pre-qualification process and requires a pre-application meeting. Currently, both governmental agencies and private non-profits are eligible for planning grants.

Planning grant invoices will be paid at no more than an 80:20 ratio to meet the 20 percent match requirement. Planning grant terms will be for no more than one year unless otherwise approved by the authority board or its executive director.

Design/Engineering Grants

Additional subsidy for FFY17 will be used to fund design/engineering activities for disadvantaged communities. A project, as approved in the project needs assessment, may be eligible for up to \$250,000 design/engineering grant. The amount of grant is determined by actual engineering fees relative to total project costs. Entities that meet the disadvantaged community criteria with the project on the current year DWRF IUP Appendix A Project Eligibility List or will be added to the subsequent year's project eligibility list, are eligible for design/engineering grants. The project must submit a project needs assessment and an environmental determination to initiate grant eligibility. Private nonprofits are not eligible for design/engineering grants.

Design/engineering grant invoices will be paid at an 80:20 ratio to meet 20 percent match requirement. The 20 percent match requirement may be reimbursed upon execution of the SRF loan. Design/engineering grants are only intended to assist entities that expect to come through the SRF program for loan funding.

SPECIAL PROJECTS

The division and authority work together and support the following projects and activities:

- Incentives for drinking water systems to participate in the drinking water excellence program.
- Online project management and project tracking system for SRF funded projects.
- If required by state law, the division may utilize administrative fees to provide grants and/or training to eligible entities for water loss audits.

EMERGENCY PROCEDURES

The commission may amend Appendix A: DWRF 2017 Project Eligibility List and Appendix B: DWRF 2017 Project Priority / Fundable List at any time throughout the year to include projects that it determines and declares to be emergency projects needed to prevent or address threats to public health. In cases where the

commission determines the amendments will result in substantial changes to Appendix A: DWRF 2017 Project Eligibility List or Appendix B: DWRF 2017 Project Priority / Fundable List, public notice and opportunity for comment on the proposed inclusions shall be provided.

SMALL SYSTEMS FUNDING GOAL

To the extent there are a sufficient number of eligible projects, the state shall use at least 15 percent of all funds credited to the DWRF account on an annual basis to provide loan assistance to systems serving 10,000 persons or fewer. It is anticipated that up to 15 small systems, with populations less than 10,000, will be funded from January 1, 2017 through December 31, 2017, for a total of up to \$20 million in DWRF loans. To further the small system-funding goal in 2017, planning grants will be made available to assist small public water systems. Design/engineering grants will be made available to assist small government public water systems.

Financial Status of the DWRF

A federally capitalized DWRF was authorized by the 1996 Amendments to SDWA and established in Colorado with the receipt of the first capitalization grant in September 1997. The DWRF requires the state to match the total amount of the federal grant with a 20 percent contribution of state funds. On June 1, 2016 \$2,893,600 was transferred and is available for state match. The DWRF provides both direct loans and leveraged loans to finance projects.

Direct loans are designed for smaller projects at or under \$2.5 million unless otherwise approved by the authority board. The program provides low interest direct loans to small public water systems that allow savings on cost of issuance. The direct loan sources are capitalization grant funds and re-loan funds.

Leveraged loans are designed primarily for investment grade borrowers with projects over \$2.5 million. This type of loan is used as the source of security for bonds that are sold to increase the DWRF loan capacity. The loan source comes from the capitalization grant funds, state match funds and bond proceeds. In 2015, the program issued leveraged loans using a cash flow fund concept, to further enhance the leveraging capabilities and liquidity of the DWRF program. The leveraged loan structure may use the cash flow or reserve fund model in the future based on the authority board and current economic conditions. In 2015, the leveraged loan interest rate was 70 percent of the market rate including the administrative fee of up to 1.25 percent. The market rate on bonds is determined on the day of sale as the all-in bond yield or all costs considered of the AAA rated drinking water revenue bonds sold by the authority.

The authority board determines the interest rate and length of term for direct loans and leveraged loans by the end of the calendar year, for the following year.

The administrative fee income is deposited into an account separate from the DWRF and is used for agencies staffing and operations expenses. Administrative fee income will continue to be used to fund in part the planning grants in 2017. Administrative fee income, as available, will be used to reimburse the authority for state match funds deposited to the DWRF. The program reserves the right to charge up to 1.25 percent administrative fee on all DWRF loans if it is determined that additional funds are needed to fund administrative costs and/or repay the state match provided by the authority. Up to \$1.0 million of WPCRF administrative fees collected from loans may be transferred to the DWRF to pay for administrative costs of the DWRF.

Administrative fees received from DWRF loans for 2017 are estimated to be \$3,955,000. These funds will be used for direct program costs including legal and accounting fees, trustee fees and other consultant fees, in addition to labor and overhead allocations of the authority, division and DLG. Total costs for administration of the DWRF are estimated to be \$1,925,000 and exclude any state match repayment. A portion of the state

match may be paid from DWRF set aside grant monies. **Appendix F**: **DWRF Administrative Fee Account** is a table showing the administrative fee account activity since inception.

Each year, the DWRF eligibility list needs (currently over \$5.0 billion) are compared against the loan capacity of the DWRF. Continued leveraging will assist more communities on Appendix A: DWRF 2017 Project Eligibility List to achieve SDWA compliance. To date, the leveraged loan rates have been in the range of 1.86 percent to 4.60 percent. Although no interest income on the grant funds and state match funds accrue to the DWRF from the leveraged loans, the long-term or perpetual nature of the DWRF remains in place. Please see Attachment III: Calculation of DWRF Loan Capacity for 2017.

Through June 30, 2016, the state has received a total of \$320,175,600 in federal capitalization grants (includes the \$6,666,667 transfer back to the WPCRF in 2003). Of this amount, \$78,514,745 has been set aside for non-loan activities. The state expects to receive, but is unable to anticipate, the amount and funding levels of the FFY17 capitalization grant. For appendices and table purposes, the FFY16 amounts were assumed for FFY17 and may or may not be accurate. Attachment IV: Cash Draw Proportionality Percentages, lists the open projects funded with capitalization grant funds and the ratio of federal funds that are drawn.

Appendix B: DWRF 2017 Project Priority / Fundable List documents six additional projects that have had a preliminary eligibility assessment completed through August 2016. The six projects added identified eligible project costs of \$110,983,000. Based on the 2016 eligibility survey responses, 42 new projects were added to Appendix B in the amount of \$538,129,587 and 47 projects were removed due to project completion or at the request of the entity.

Projects receiving an eligibility assessment during the calendar year will be added to **Appendix B** throughout the year.

TRANSFER ACTIVITIES

As authorized by Congress, Section 302 of the SDWA amendments authorizes a state to transfer up to 33 percent of the amount of a fiscal year's DWRF program capitalization grant to the Water Pollution Control State Revolving Fund (WPCRF) program or an equivalent amount from the WPCRF program to the Drinking Water State Revolving Fund (DWRF) program. In turn, 33 percent of the cumulative DWRF capitalization grants for FFY97 through FFY16 (total DWRF grants at \$320,175,600) may be reserved from the DWRF and transferred to the WPCRF and this same amount may be reserved from the WPCRF and transferred to the DWRF. See the table in Attachment V: Net Funds Available for Transfer, which itemizes the amount of net SRF funds available for transfer between the two programs.

Based on the commission and governor's approvals, a transfer of no more than \$10 million may be transferred to or from the DWRF into or out of the WPCRF in 2017. The exact amount of the transfer, if any, will be determined after the WPCRF and DWRF loan demands are determined. If a transfer is pursued, a stakeholder group will be notified of the state's intent to transfer capitalization funds from the DWRF to the WPCRF or from the WPCRF to the DWRF. None of the transferred funds will be used for administrative purposes.

It is estimated that a transfer of \$5 - \$10 million to or from either the DWRF or WPCRF will reduce the level of that program by \$1 - \$2.5 million per year over the next 20 years. The DWRF set-asides would not be affected and the remainder of the allocation would be deposited into the revolving fund. Given the low level of remaining grant funds in the DWRF, a transfer of grant funds out of the DWRF is unlikely in FY 2017.

This transfer of capitalization grant funds will be deposited in the appropriate program and will be available for loans. With the statutory language approved by the Colorado State General Assembly in 2002, transfers can be made from one account to the other with appropriate approvals.

CROSS-COLLATERALIZATION ACTIVITIES

Beginning calendar year 1999, the DWRF, along with the WPCRF, pledged monies on deposits in one fund to act as additional security for bonds secured by monies on deposits in the other fund. This mechanism was utilized for both programs in 1999 and, as a result, the bond ratings for both programs were upgraded to AAA by all three bond rating agencies. This upgrade translates to lower interest rates and therefore more savings to the borrowers of both programs.

OPERATOR CERTIFICATION

The 1996 amendments to the Federal Safe Drinking Water Act required that states develop certification programs for operators of water treatment plants and distribution systems. House Bill 00-1431 adopted by the Colorado General Assembly revised the existing Colorado operators certification program, in part to meet the new federal requirements. In accordance with revised state statute, the division and the Water and Wastewater Facility Operators Certification Board have developed a program to implement federal requirements. The EPA approved the program.

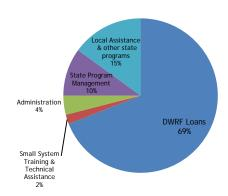
PRIVATE NONPROFIT PUBLIC WATER SYSTEMS

In May of 2015 Governor Hickenlooper signed Senate Bill 15-121 that amends the authority's statute to allow private nonprofit public water systems with projects listed on DWRF eligibility, to receive financial assistance. The authority board approved the funding parameters and eligibility for private nonprofit public water systems and are considered the same as government agencies, with the exception of design/engineering grants. Private nonprofits are not eligible to receive design/engineering grants. Similar to government agencies, private nonprofit public water systems projects will be evaluated on a case by case basis and may require additional covenants and conditions to ensure the success of projects and the continued perpetuity of DWRF funds.

DWRF Set Aside Activities

Colorado may set aside 31 percent of the capitalization grant for non-project or set-aside activities to fund activities necessary to accomplish the requirements of the SDWA. Work plans are developed and submitted to EPA describing the activities to be accomplished with the fund. The authority provides the 20 percent state match to receive the federal capitalization grant. Since FFY02 grant, the 20 percent match for the set-aside portion came from the loan administrative fee account. The division provides the additional 1:1 match required for Public Water System Supervision program.

Colorado DWRF Capitilization Grant Uses



The FFY16 capitalization grant amount was \$14,468,000. A description of each set-aside and the funding earmarked from the FFY16 capitalization grant for each activity are described below. It is the responsibility of the division to determine the amount of funds necessary under each set-aside and to meet the obligations of the SDWA. The financial status of the set-asides is summarized in **Appendix D: DWRF Set-aside Activity**. The administration of the 2017 set-aside funds are listed below and is based on actual 2016 set-aside amounts. If the FFY17 capitalization grant is higher than the FFY16, the division will set-aside the maximum amount of funds available.

FFY 16 Colorado Set Aside Requ	est Summary	
Administration and Technical Assistance	4%	\$578,720.00
Small System Training and Technical Assistance (SSTTA)	2%	\$289,360.00
State Program Management	10%	\$1,446,800.00
Local Assistance and Other State Programs	15%	\$2,170,200.00
*Capacity Development	10%	\$1,446,800
*Wellhead Protection	5%	\$723,400.00
Total		\$4,485,080.00

^{*}included in local assistance and other state program percentage

ADMINISTRATION AND TECHNICAL ASSISTANCE SET-ASIDE (4%), FFY17 Requested Estimated Amount \$578,720

Provides on-going administration for the DWRF and may provide technical assistance to public water systems established if Colorado opts to submit an EPA approved technical assistance work plan. Whether or not a work plan is approved, Colorado intends to take the full set-aside.

Use of funds and expected accomplishments

To cover administrative and technical assistance expenses related to projects and activities authorized under the SDWA, including the provision of technical assistance to public water systems as identified in the EPA approved work plan.

SMALL SYSTEM TRAINING AND TECHNICAL ASSISTANCE (SSTTA) (2%), FFY17 Requested Estimated Amount \$289,360

Provides on-going training and technical assistance to small systems serving less than 10,000 people established in the tri-annual EPA approved work plan focusing on the capacity development strategy. Colorado intends to take the full set-aside.

Use of funds and expected accomplishments

Provide technical assistance and training programs for small systems. A portion of the technical assistance provided will be concurrent with sanitary surveys conducted at small water systems.

STATE PROGRAM MANAGEMENT (10%), FFY17 Requested Estimated Amount \$1,446,800

Administration of the State Public Water System Supervision (PWSS) Program established in the EPA approved state program management work plan for state fiscal years 2017-2019.

The act requires this set-aside be matched one-for-one with available state expenditures. The dollar-for-dollar federal match requirement will be met by utilizing drinking water program general funds, drinking water operator certification fees, drinking water related expenditures from the state laboratory, and 1993 Drinking Water Grant matching funds from the division. The laboratory contribution includes analyses of drinking water samples. According to SDWA, state program match funds that were expended in 1993 can be used to provide up to 50 percent of the set-aside match. Current year state funds in excess of the minimum required for the PWSS Program grant included in the department's performance partnership grant may also be used.

Colorado's match allows the division to take the full set aside and the division intends to take the full amount.

Use of funds and expected accomplishments

A portion of this set-aside will be used to fund staff to accomplish SDWA program requirements including:

- Data management system upgrades and maintenance.
- Improved system communication resulting in compliance progress and attainment.
- Effective program oversight, compliance assurance, enforcement, rule adoption, regulatory development, public water system assistance and capacity development.
- Staffing for engineering, compliance assurance, compliance assistance, rule management, data management, enforcement, administration, sampling, SWAP support, sanitary surveys, program management, contract oversight, early rule implementation, training and technical assistance and for implementing a capacity development strategy.
- Computer acquisition and employee expenses including furniture, vehicles, operational costs and indirect costs.

LOCAL ASSISTANCE AND OTHER STATE PROGRAMS (15%), FFY17 REQUESTED ESTIMATED AMOUNT \$2,170,200

Provide assistance to five activities: capacity development programs, Wellhead Protection Program, source water protection activities (SWAP), SWAP land acquisition, and SWAP implementation. Colorado intends to take the full set-aside or 15 percent from the capitalization grant; however, no more than 10 percent may be allocated for a single activity. See the requested estimated amounts and targets below.

CAPACITY DEVELOPMENT (10%),
FFY17 REQUESTED ESTIMATED AMOUNT \$1,446,800

Assist new and existing systems to achieve and maintain technical, managerial and financial capacity as well as support SWAP activities.

Use of funds and expected accomplishments:

- Implement the Safe Drinking Water Program's public water system training strategy designed to establish the vision for Colorado public water system training services and to direct the local assistance unit's annual work planning and priority setting related to public water system training.
- Support and maintain source water assessment and protection program efforts designed to provide the public consumer with information about their drinking water, as well as provide the community a way to get involved in protecting the quality of their drinking water.
- Provide continued one-on-one water system training and technical assistance through the local assistance unit's capacity coaching and training workgroup and other Safe Drinking Water Program groups.
- Leverage the results of the Safe Drinking Water Program's Failure and Root Cause Analysis Project report to assess trends in water system compliance and performance. The report provides a valuable baseline for comparing, measuring, and evaluating the effectiveness of capacity development program activities in years ahead.
- Utilize the list of enforcement targeting tool outputs to identify systems that might lack technical, managerial or financial capacity and prioritize assistance efforts.
- Utilize system reported data and information to proactively identify trends that suggest a system might lack technical, managerial or financial capacity and prioritize assistance efforts.
- Support and enhance the efforts of the Safe Drinking Water Program to monitor water system compliance with water quality laws and regulations, detect non-compliance, and respond to violations quickly, fairly and consistently in order to limit harm to the public and the environment.
- Support and enhance the efforts of the Safe Drinking Water Program to conduct sanitary surveys of
 public water systems, review public water system designs for conformance with design criteria,
 prepare and distribute technical assistance materials and track system compliance with follow-up
 requirements.

- Collaborate with division staff to leverage and focus resources on systems with issues that are
 indicative of a lack of capacity. This may include but is not limited to disinfection, disinfection
 byproduct and/or radionuclide issues.
- Partner with drinking water technical assistance providers, associations and other non-profit organizations to apply their resources to assisting systems of concern.
- Develop a program that will support collaboration among all drinking water systems, assist those smaller systems understand their problems and potential solutions and use performance based approaches to developing training.
- Support and enhance the efforts of the Safe Drinking Water Program to promote treatment process optimization and provide training and recognition for surface water treatment facilities in Colorado.
- Expand and enhance performance based training based on the EPA area wide optimization program model
- Expand Safe Drinking Water Program excellence initiatives to source protection, distribution systems and other operations and management areas.
- Expand Safe Drinking Water Program excellence initiatives to ground water systems to enable all systems to strive for excellence.
- Expand Safe Drinking Water Program excellence initiatives to provide opportunities for individual certified operators to pursue excellence.
- Support and provide cross-media cooperation in inspections, enforcement, compliance assistance, and technical assistance coaching where possible; conserve resources where practical.
- Continue to provide technical expertise and assistance to local watershed initiatives, local
 governments, and community and non-community drinking water systems in obtaining technical and
 financial assistance to develop, implement and ensure the long-term success of source water
 protection plans.
- Conduct technical, managerial, and financial capacity reviews for all new water systems and water systems applying for loans under the DWSRF to ensure that these systems will operate into the future with fewer difficulties, be financially secure and be managed with the best interests of the water users in mind.
- Enhance communication and collaboration with the Colorado operator certification program to ensure that available training services meet operator training needs and professional development goals. Identify and overcome barriers associated with cross-program work planning and coordination.
- Continue to foster partnerships through Colorado's water/wastewater agency response network and national incident management system initiative to promote security and all-hazards preparedness throughout the state's drinking water community.
- Direct and support local health departments and counties utilizing set-aside funds to conduct field evaluations of non-community groundwater systems.
- Staffing related to the above activities, including grant and contract management when activities are performed by a third-party.

WELLHEAD PROTECTION PROGRAM (WPP) (5%), FFY17 REQUESTED ESTIMATED AMOUNT \$723,400

This is to delineate and assess source water areas for ground water systems, produce new WHP/SWAP assessment reports as necessary, and support development and implementation of local ground water protection plans.

Use of funds and expected accomplishments:

- Completion of new and/or revised ground water source water delineations.
- Enhanced ground water susceptibility assessments to improve compliance.

- Improved ground water protection plans to minimize source contamination.
- Enhanced WHP/SWAP data management.
- Enhanced community information and education.
- Improved data compilation and reporting.
- Financial and technical assistance to facilitate groundwater protection plans.
- Coordinate and perform community and non-community groundwater sanitary surveys.
- Compilation and reporting of the national source water protection measures to EPA.

Public Review and Comment

On September 9, 2016, the commission published this IUP information and held an administrative action hearing on October 11, 2016, at which time the state's 2017 IUP, including the 2017 DWRF project eligibility list and project priority/fundable list, was approved. Each year, the IUP will be amended to include additional DWRF projects and other appropriate changes. The division will continually seek public review and comment for the proposed list of eligible projects and IUP brought before the commission for annual approval. During the annual project eligibility list survey process, the division contacted government agencies and private nonprofit entities to identify potential projects for the 2017 DWRF IUP.

Attachment I: Colorado DWRF Priority Scoring Model

Drinking Water Quality and Public Health	Points
Project addresses a documented waterborne disease outbreak associated with the system within the last 24-months.	35
Project corrects or prevent violations of MCLs (primary standards) 1.	
Nitrate, nitrite, TCR.	30
 Total trihalomethanes, total haloacetic acids. 	25
Arsenic, selenium.	20
Other regulated contaminants.	15
Project corrects or prevents exceedances of MCLs for radionuclides.	35
Project corrects inadequate treatment techniques that are unable to satisfy the requirements for:	
Surface water.GWUDI.Groundwater.	20
Project corrects exceedances of secondary drinking water standards.	10
System has inadequate supply* to meet all current domestic water supply demands. *System must provide records of water usage to substantiate supply is inadequate.	25
Project will correct or prevent:	
 Inadequate distribution due to system deterioration (e.g., experiencing multiple line breakages). 	20
 Inadequate distribution due to chronic low pressure. 	15
 Inadequate storage. 	10
Demand exceeding design capacity.	5
Project incorporates fluoridation.	10
Affordability	Points
Median Household Income (MHI) of service area ² .	45
<50% of state MHI	45 35
 Between 51% and 60% of state MHI. 	35 25
 Between 61% and 80% of state MHI. 	25 15
Between 81% and 100% of state MHI.>100% of state MHI.	0

Affordability (continued)	Points
User Fees (proposed annual average residential fees/area MHI):	
Rates are >2.0% of service area's MHI.	45
 Rates are between 1.5% and 2% of the service area's MHI. 	35
 Rates are between 1% and 1.49% of the service area's MHI. 	25
 Rates are between 0.5% and 0.99% of the service area's MHI. 	15
 Rates are <0.5% of the service area's MHI. 	0
Indebtedness* = (existing debt + proposed debt)/Total ERT** MHI	
• >5% of area MHI.	45
 S5% of area MHI. Between 2% and 5% of area MHI. 	25
Setween 2% and 5% of alea wint.<2 % of area MHI.	15
• \2 %01 at ea ivii ii.	10
*Indebtedness is based on the amount of water debt only.	
**Total Equivalent Residential Taps (ERT)= Commercial ERT + Residential ERT.	
Population served criteria:	40
• <1,000.	30
Between 1,000 and 4,999. Between 5,000 and 10,000.	20
Between 5,000 and 10,000.	10
• >10,000.	
CPDWR Compliance	Points
Project addresses an enforcement action by a regulatory agency and the facility is currently in violation of CPDWRs.	30
Project addresses a facility's voluntary efforts to resolve a possible violation and will mitigate the issuance of a consent order, notice of violation or other enforcement action.	20
Project is designed to maintain CPDWR compliance or to meet new requirements.	15
System is currently meeting all CPDWRs.	10
Source Protection and Conservation	Points
Project addresses vulnerability to potential pollution by conditions identified in an approved source water protection area assessment: • Point source discharge within a delineated area. • Area impacted by agricultural chemical use or run-off. • Area subject to oil/gas/mineral operations. • Unprotected watershed area.	15 (for one or more)
Project establishes a protective zone to address potential pollution as a result of wildfires in burn scar areas.	10

 $^{^{1}}$ This accommodates repeat violations and provides indicators for both chronic and acute health hazards.

Source Protection and Conservation (continued)	Points
Utility rate structure currently in place: Increasing block rates. Seasonal rates. Uniform.	15 10 0
Project will implement water metering, leak detection and/or other water conservation and efficiency infrastructure applications at a minimum of 20% of total project costs.	10
Sustainability*	Points
 Project seeks to: Correct compliance issues, water quality problems, and/or water supply problems through physical consolidation and regionalization of water systems. Correct and/or improve security of the water system. Incorporate beneficial uses of water treatment plant sludge and/or alternative concentrate management options in an approved Beneficial Use Plan³. 	10 10 10
 Project promotes sustainable utilities and/or communities through a utility management plan that: Secures a replacement fund for the rehabilitation and replacement of aging and deteriorating infrastructure as needed. Provides sufficient revenues to meet O&M and capital needs. Demonstrates that the facility has maintained licensed/certified operators, adequate staffing to properly operate and maintain the facility and will continue to do so. 	5 5 5
Incorporates a fix-it-first planning methodology.	5
Readiness to Proceed	Points
 Project has secured one or more of the following: Basis of design report Submitted (for treatment). Radionuclide project has secured approval for residual handling if required. Radionuclide project has secured approval for impoundment if required. Water conservation plan has been approved, if required, Plans and specification submitted. Plans and specification approved. 	10 - for one or more.
Project has received prior DWRF loan and/or planning, design/engineering grant funding in the past 24 months	10
Project has funding secured by multiple assistance providers ² Current MHI for Colorado is \$58,433 pursuant to 2013 census data. Percent of MHI will be calculated using the most current M	5

² Current MHI for Colorado is \$58,433 pursuant to 2013 census data. Percent of MHI will be calculated using the most current MHI data that is available. For special districts, census block MHI data will be used if available; otherwise county MHI data will be used.

³ The Hazardous Materials and Waste Management Division is the agency responsible for implementing the Regulations Pertaining to the Beneficial Use of Water Treatment Sludge and Fees applicable to the Beneficial Use of Sludges pursuant to 5CCR1003-7.

Attachment II: Application of Additional Subsidization

Additional Subsidization							
Water Quality & Public Health + Affordability Score = Additional subsidization points	Percent of Project Costs as Principal Forgiveness*						
>175 points	80% principal forgiveness						
125-175 points	60% principal forgiveness						
100-124 points	40% principal forgiveness						
<100 points	25% principal forgiveness						

^{*}No one project can receive more than 50 percent of total amount of funds that have been set aside for additional subsidization for that fiscal year. For example, if Colorado has set aside \$2 million for FY2017 to be provided as additional subsidization, no project can receive more than \$1 million in principal forgiveness. The additional subsidy is on top of planning grants and design/engineering grants.

Attachment III: Calculation of DWRF Loan Capacity for 2017

Calculation of Loan Capac	CITY FOR	2017	
		<u>date</u>	<u>\$</u>
DWRF capitalization grants (to be used for loans)			\$ 241,660,857
DWRF capitalization grant obligated for loans	as of	6/30/2016	\$ 240,517,819
Total capitalization grant funds available to be obligated for new loans	as of	6/30/2016	\$ 1,143,038
Estimated 2017 Capitalization Grant - project funds only			\$ 9,982,920
less: transfer to WPCRF in 2017			-
Total grant funds available to obligate for future loans			\$ 11,125,958
Re-loan funds available for future loans in re-loan account	as of	6/30/2016	\$ 56,991,660
plus: de-allocation of reserves and transfer to re-loan	on	9/1/2016	\$ 13,803,747
plus: de-allocation of reserves and transfer to re-loan	on	9/1/2017	\$ 14,679,730
less: Re-loan funds obligated to loans - approved not executed			-
Total re-loan funds available			\$ 85,475,137
TOTAL GRANT plus RELOAN			\$ 96,601,095
less: Open pool loans remaining balance			\$ 37,094,824
less: Open pool loans approved but not executed			\$ 5,553,000
Total funds available:			\$ 53,953,271
Leveraged Loans x 1.4			\$ 75,534,580
2017 DWRF Loan Capacity			\$ 75,534,580

Attachment IV: Cash Draw Proportionality Percentages

DWRF GRANT FUNDED LOANS AS OF JUNE 30, 2016

LL-Leverage Loan / DL-Direct Loan

LL-Leverage Loan / DL-D	irect Loan					
Project	Loan Execution Date	Total Loan	Federal Share drawn as of 6/30/16	State Match Ratio*	State Share drawn as of 6/30/16	Additional Subsidization
Sterling, City Of (LL)	3/01/2011	\$29,000,000	\$15,524,183	23.70%	\$3,679,231	
Evans, City Of (DL)	8/12/2013	\$1,500,000	\$1,054,178	30.30%	\$319,438	
Larkspur , Town Of (DL)	1/17/2014	\$2,847,920	\$1,524,818	29.79%	\$454,284	\$847,920
Left Hand WD (LL)	5/1/2014	\$30,000,000	\$13,350,513	27.47%	\$3,667,387	
Granby, Town Of (DL)	6/11/2014	\$741,524	\$547,892	28.42%	\$155,711	
Empire , Town Of (DL)	6/13/2014	\$847,920	\$399,893	28.16%	\$112,608	
Hayden, Town Of (DL)	7/9/2014	\$915,000	\$317,426	27.47%	\$87,196	
Manzanola , Town Of (DL)	10/29/2014	\$682,000	\$524,286	29.08%	\$152,465	\$682,000
Costilla County Garcia DWS (DL)	11/7/2014	\$270,293	\$92,694	30.64%	\$28,398	\$270,293
Edgewater, City Of (DL)	1/15/2015	\$2,000,000	\$513,343	28.62%	\$146,895	
Antonito, Town Of (DL)	2/20/2015	\$3,400,000	\$371,243	28.00%	\$103,936	\$2,372,730
Dillon, Town Of (DL)	3/16/2015	\$1,800,000	\$84,095	28.62%	\$24,064	
Denver Southeast Suburban WSD (LL)	4/1/2015	\$14,204,500	\$371,241	28.60%	\$106,186	
Genesee WSD (LL)	4/1/2015	\$9,744,457	\$628,369	28.62%	\$179,810	
Paonia, Town Of (LL)	5/1/2015	\$3,000,000	\$475,127	27.47%	\$130,517	
Highland Lakes WD (DL)	6/17/2015	\$2,000,000	\$9,191	28.62%	\$2,630	
Lake City, Town Of (DL)	7/10/2015	\$500,000	\$112,623	28.62%	\$32,227	
Total**		\$103,453,614	\$35,901,118		\$9,354,586	\$4,172,943

In the DWRF, the 20 percent state match required for set-aside grant draws is incorporated and obligated in the loan program. Loans are funded with and all draws are paid at a proportionality rate which includes the set-aside state match requirement.

^{*}The program uses a rolling proportionality rate which is recalculated each time there is a change in available grant funds (awards, reductions, set-asides conversions to the loan program, etc.). Beginning January, 2015, all executed loans are funded with any available sources which includes, grant and state match, and/or re-loan funds. Loans are not designated solely grant or re-loan funded, rather, requisitioned draws will use whichever funds are available at that time. All grant-funded requisitioned draws for loans use the current calculated proportionality until the next change in proportionality. As a result, each loan may have requisitioned draws that have one or more proportionality rates and the total federal grant and state match allocation to the loans will change over time. Final grant and state match allocation for loans will not be known until the final draw. The amounts shown in the schedule reflect the federal and state match paid to the loan as of the report date and does not reflect any re-loan funds drawn for the loan and may not total the loan amount. (Leveraged loans made prior to January 2015, use an established state match/federal ratio that does not change.)

^{**} Totals may not be exact due to rounding

Attachment V: Net Funds Available for Transfer

Year	Transaction	Banked Transfer Ceiling	Transferred from WPCRF - DWRF	Transferred from DWRF- WPCRF	WPCRF Funds Available for Transfer	DWRF Funds Available for Transfer
1997	CG Award	\$5.6			\$5.6*	\$5.6*
1998	CG Award	\$8.8			\$8.8	\$8.8
1999	CG Award	\$12.1			\$12.1	\$12.1
1999	Transfer	\$12.1	\$6.7**		\$5.4	\$18.8
2000	CG Award	\$15.6			\$8.9	\$22.3
2001	CG Award	\$19.1			\$12.4	\$25.8
2002	CG Award	\$23.6			\$16.9	\$30.3
2003	CG Award	\$28.0			\$21.3	\$34.7
2003	Transfer	\$28.0		\$6.7**	\$28.0	\$28.0
2004	CG Award	\$32.2			\$32.2	\$32.2
2005	CG Award	\$36.7			\$36.7	\$36.7
2006	CG Award	\$41.5			\$41.5	\$41.5
2007	CG Award	\$46.3			\$46.3	\$46.3
2008	CG Award	\$51.0			\$51.0	\$51.0
2009	CG Award	\$55.7			\$55.7	\$55.7
2010	CG Award	\$75.1			\$75.1	\$75.1
2011	CG Award	\$80.5			\$80.5	\$80.5
2012	CG Award	\$85.8			\$85.8	\$85.8
2013	CG Award	\$90.8			\$90.8	\$90.8
2014	CG Award	\$95.8			\$95.8	\$95.8
2015	CG Award	\$101.0			\$101.0	\$101.0
2016	CG Award	\$105.7			\$105.7	\$105.7

All dollar figures are in millions.

^{*} Transfers could not occur until one year after the DWRF had been established.

 $[\]ensuremath{^{**}}$ \$6.7 million capitalization grant funds.

Project Number	Entity	Project Name	Project City	Project County	Project Description	Project Cost	Population	Entity Type
140010D	Academy Water & Sanitation District		Colorado Springs	El Paso	Improvement/Expansion of Water Treatment Facility; Construction or Rehabilitation of Distribution and/or Transmission Lines; Water Storage Facilities; Water Supply Facilities; Water Meters; Source Water Protection Plan	\$2,100,000	810	Gov
160050D	Agate Water Association		Agate	Elbert	Water Meters	\$10,202	85	PNFP
130350D	Aguilar, Town of		Aguilar	Las Animas	New Water Treatment Facilities; Construction or Rehabilitation of Distribution and/or Transmission Lines; Water Storage Facilities; Water Supply Facilities; Water Meters	\$17,000,000	492	Gov
140020D	Akron, Town of		Akron	Washington	Improvement/Expansion of Water Treatment Facility; Consolidation of Water Treatment Facilities; Construction or Rehabilitation of Distribution and/or Transmission Lines; Water Storage Facilities; Water Supply Facilities; Water Meters; Source Water Protection Plan; Green Infrastructure	\$80,000	1,701	Gov
140030D	Alamosa, City of		Alamosa	Alamosa	Improvement/Expansion of Water Treatment Facility; Construction or Rehabilitation of Distribution and/or Transmission Lines; Water Supply Facilities; Water Meters	\$5,500,000	9,500	Gov
140050D	Alma, Town of		Alma	Park	Improvement/Expansion of Water Treatment Facility; Water Meters	\$120,000	275	Gov
143020D	Antonito, Town of		Antonito	Conejos	Improvement/Expansion of Water Treatment Facility; Consolidation of Water Treatment Facilities; Construction or Rehabilitation of Distribution and/or Transmission Lines; Water Storage Facilities; Water Supply Facilities; Source Water Protection Plan	\$4,678,000	781	Gov
140080D	Arabian Acres Metropolitan District		Woodland Park	Teller	New Water Treatment Facilities; Improvement/Expansion of Water Treatment Facility; Consolidation of Water Treatment Facilities; Connection to a New or Existing Water Treatment Facility; Construction or Rehabilitation of Distribution and/or Transmission Lines; Water Supply Facilities; Water Meters; Green Infrastructure	\$3,110,000	620	Gov
143540D	Arapahoe County	Galbraith Estates	Strasburg	Arapahoe	Improvement/Expansion of Water Treatment Facility; Water Supply Facilities	\$225,000	17	PNFP
140090D	Arriba, Town of		Arriba	Lincoln	New Water Treatment Facilities; Improvement/Expansion of Water Treatment Facility; Construction or Rehabilitation of Distribution and/or Transmission Lines; Water Storage Facilities; Water Supply Facilities; Water Meters; Source Water Protection Plan; Green Infrastructure	\$1,275,000	217	Gov
130130D	Arvada, City of		Arvada	Jefferson	Improvement/Expansion of Water Treatment Facility; Construction or Rehabilitation of Distribution and/or Transmission Lines; Water Storage Facilities; Water Supply Facilities; Water Meter	\$203,200,000	108,000	Gov
143550D	Aspen Park Metropolitan District		Aspen Park	Jefferson	Construction or Rehabilitation of Distribution and/or Transmission Lines; Water Supply Facilities; Water Meters	\$141,600	200	Gov
140110D	Aspen Village Metropolitan District		Aspen	Pitkin	Construction or Rehabilitation of Distribution and/or Transmission Lines; Water Storage Facilities; Water Meters	\$1,554,550	500	Gov
010020D	Aspen, City of		Aspen	Pitkin	Improvement/Expansion of Water Treatment Facility; Construction or Rehabilitation of Distribution and/or Transmission Lines; Water Storage Facilities; Water Supply Facilities	\$50,000,000	6,642	Gov
140120D	Ault, Town of		Ault	Weld	Construction or Rehabilitation of Distribution and/or Transmission Lines; Water Storage Facilities; Water Meters	\$6,100,000	1,575	Gov
140130D	Aurora, City of		Aurora	Adams; Arapahoe	Improvement/Expansion of Water Treatment Facility; Construction or Rehabilitation of Distribution and/or Transmission Lines; Water Supply Facilities; Water Meters; Source Water Protection Plan; Green Infrastructure	\$507,110,373	350,000	Gov

Project Number	Entity	Project Name	Project City	Project County	Project Description	Project Cost	Population	Entity Type
160060D	Avondale Water & Sanitation District		Avondale	Pueblo	Construction or Rehabilitation of Distribution and/or Transmission Lines; Water Storage Facilities; Water Supply Facilities	\$145,000	1,585	Gov
960060D	Baca Grande Water & Sanitation District		Crestone	Saguache	Construction or Rehabilitation of Distribution and/or Transmission Lines; Water Storage Facilities; Green Infrastructure	\$658,000	1,200	Gov
170390D	Bailey Water & Sanitation District		Bailey	Park	Improvement/Expansion of Water Treatment Facility; Construction or Rehabilitation of Distribution and/or Transmission Lines; Water Storage Facilities	\$750,000	180	Gov
150020D	Bald Mountain Metropolitan District		Larkspur	Douglas	New Water Treatment Facilities; Construction or Rehabilitation of Distribution and/or Transmission Lines; Water Storage Facilities; Water Supply Facilities; Water Meters	\$2,840,000	534	PNFP
140140D	Baseline Water District		Boulder	Boulder	Construction or Rehabilitation of Distribution and/or Transmission Lines; Water Meters	\$1,040,000	1,000	Gov
140150D	Bayfield, Town of		Bayfield	La Plata	Construction or Rehabilitation of Distribution and/or Transmission Lines	\$1,500,000	2,333	Gov
140160D	Bear Creek Water & Sanitation District		Lakewood	Jefferson	Connection to a New or Existing Water Treatment Facility; Construction or Rehabilitation of Distribution and/or Transmission Lines	\$558,500	500	Gov
140170D	Bell Mountain Ranch Metropolitan District	BMR Metro Distric	t Castle Rock	Douglas	Improvement/Expansion of Water Treatment Facility; Consolidation of Water Treatment Facilities; Connection to a New or Existing Water Treatment Facility; Construction or Rehabilitation of Distribution and/or Transmission Lines; Water Storage Facilities; Water Supply Facilities	\$7,450,000	1,200	Gov
140180D	Bellyache Ridge Metropolitan District		Wolcott	Eagle	Construction or Rehabilitation of Distribution and/or Transmission Lines; Water Supply Facilities	\$885,000	180	Gov
960070D	Bennett, Town of		Bennett	Adams	New Water Treatment Facilities; Connection to a New or Existing Water Treatment Facility; Construction or Rehabilitation of Distribution and/or Transmission Lines; Water Storage Facilities; Water Supply Facilities; Water Meters; Source Water Protection Plan; Green Project	\$143,511,700	2,400	Gov
140190D	Berkeley Water & Sanitation District		Arvada	Adams	Construction or Rehabilitation of Distribution and/or Transmission Lines; Source Water Protection Plan	\$150,000	4,800	Gov
140200D	Berthoud, Town of		Berthoud	Larimer	Improvement/Expansion of Water Treatment Facility; Construction or Rehabilitation of Distribution and/or Transmission Lines; Water Meters	\$4,200,000	5,700	Gov
140210D	Bethune, Town of		Bethune	Kit Carson	Improvement/Expansion of Water Treatment Facility; Connection to a New or Existing Water Treatment Facility; Construction or Rehabilitation of Distribution and/or Transmission Lines; Water Storage Facilities; Water Supply Facilities; Water Meters; Green Infrastructure	\$235,000	244	Gov
160070D	Beulah Water Works District		Beulah	Pueblo	Improvement/Expansion of Water Treatment Facility; Construction or Rehabilitation of Distribution and/or Transmission Lines	\$350,000	320	Gov
140220D	Black Hawk, City of		Black Hawk	Gilpin	Improvement/Expansion of Water Treatment Facility; Construction or Rehabilitation of Distribution and/or Transmission Lines; Water Storage Facilities; Water Supply Facilities; Source Water Protection Plan	\$43,500,000	118	Gov
140230D	Blanca, Town of		Blanca	Costilla	Construction or Rehabilitation of Distribution and/or Transmission Lines; Water Supply Facilities; Source Water Protection Plan	\$1,000,000	374	Gov
090710D	Blue Mountain Water District		Golden	Jefferson	Improvement/Expansion of Water Treatment Facility	\$1,000,000	380	Gov
170020D	Blue River Valley Ranch Lakes		Silverthorne	Summit	Improvement/Expansion of Water Treatment Facility; Construction or Rehabilitation of Distribution and/or Transmission Lines; Water Storage Facilities; Water Supply Facilities; Water Meters	\$1,500,000	130	PNFP

Project Number	Entity	Project Name	Project City	Project County	Project Description	Project Cost	Population	Entity Type
090860D	Blue Valley Metropolitan District		Silverthorne	Grand	Improvement/Expansion of Water Treatment Facility; Construction or Rehabilitation of Distribution and/or Transmission Lines; Water Storage Facilities; Water Supply Facilities	\$1,070,000	350	Gov
140240D	Bobcat Meadows Metropolitan District		Falcon	El Paso	Improvement/Expansion of Water Treatment Facility	\$900,000	440	Gov
140250D	Bone Mesa Domestic Water District		Paonia	Delta	Construction or Rehabilitation of Distribution and/or Transmission Lines	\$1,200,000	425	Gov
130570D	Boone, Town of		Boone	Pueblo	New Water Treatment Facilities; Improvement/Expansion of Water Treatment Facility; Connection to a New or Existing Water Treatment Facility; Construction or Rehabilitation of Distribution and/or Transmission Lines; Water Storage Facilities; Water Supply Facilities; Water Meters; Source Water Protection Plan; Green Infrastructure	\$1,310,000	351	Gov
140260D	Boulder, City of		Boulder	Boulder	Improvement/Expansion of Water Treatment Facility; Construction or Rehabilitation of Distribution and/or Transmission Lines; Water Storage Facilities; Water Supply Facilities; Water Meters; Green Infrastructure	\$279,960,402	115,000	Gov
140270D	Branson, Town of		Branson	Las Animas	Improvement/Expansion of Water Treatment Facility; Construction or Rehabilitation of Distribution and/or Transmission Lines; Water Supply Facilities	\$1,020,000	65	Gov
140280D	Breckenridge, Town of		Breckenridge	Summit	New Water Treatment Facilities; Improvement/Expansion of Water Treatment Facility; Connection to a New or Existing Water Treatment Facility; Construction or Rehabilitation of Distribution and/or Transmission Lines; Water Storage Facilities; Water Meters	\$105,169,000	36,000	Gov
170030D	Brighton, City of		Brighton	Adams, Weld	New Water Treatment Facility; Improvement/Expansion of Water Treatment Facility; Water Storage Facilities; Water Supply Facilities; Water Meters	\$94,000,000	36,000	Gov
140290D	Bristol Water & Sanitation District		Bristol	Prowers	Improvement/Expansion of Water Treatment Facility; Source Water Protection Plan; Green Infrastructure	\$245,000	150	Gov
160080D	Brook Forest Water District		Evergreen	Jefferson	Construction or Rehabilitation of Distribution and/or Transmission Lines; Water Storage Facilities	\$750,000	994	Gov
140300D	Brookside, Town of		Brookside	Fremont	Construction or Rehabilitation of Distribution and/or Transmission Lines; Water Storage Facilities; Water Meters	\$440,000	233	Gov
130170D	Broomfield, City and County of		Broomfield	Broomfield	Improvement/Expansion of Water Treatment Facility	\$15,000,000	67,457	Gov
143660D	Brush, City of		Brush	Morgan	Construction or Rehabilitation of Distribution and/or Transmission Lines	\$877,750	5,400	Gov
140320D	Buena Vista, Town of		Buena Vista	Chaffee	New Water Treatment Facilities; Improvement/Expansion of Water Treatment Facility; Connection to a New or Existing Water Treatment Facility; Construction or Rehabilitation of Distribution and/or Transmission Lines; Water Storage Facilities; Water Supply Facilities; Water Meters; Source Water Protection Plan	\$5,160,000	2,600	Gov
130630D	Buffalo Creek Water District		Buffalo Creek	Jefferson	New Water Treatment Facility; Connection to a New or Existing Water Treatment Facility; Construction or Rehabilitation of Distribution and/or Transmission Lines; Water Storage Facilities; Water Supply Facilities; Water Meters	\$2,667,000	125	Gov
160090D	Buffalo Mountain Metropolitan District		Silverthorne	Summit	Construction or Rehabilitation of Distribution and/or Transmission Lines; Water Storage Facilities	\$4,200,000	5,000	Gov
961890D	Burlington, City of		Burlington	Kit Carson	New Water Treatment Facilities; Connection to a New or Existing Water Treatment Facility; Construction or Rehabilitation of Distribution and/or Transmission Lines	\$13,000,000	4,200	Gov

Project Number	Entity	Project Name	Project City	Project County	Project Description	Project Cost	Population	Entity Type
140330D	Calhan, Town of		Calhan	El Paso	New Water Treatment Facilities; Improvement/Expansion of Water Treatment Facility; Construction or Rehabilitation of Distribution and/or Transmission Lines; Water Storage Facilities; Water Meters	\$6,975,000	794	Gov
140340D	Campo, Town of		Campo	Baca	Improvement/Expansion of Water Treatment Facility; Connection to a New or Existing Water Treatment Facility; Construction or Rehabilitation of Distribution and/or Transmission Lines; Water Storage Facilities; Water Supply Facilities; Water Meters; Green Infrastructure	\$235,000	109	Gov
140350D	Canon City, City of		Canon City	Fremont	Improvement/Expansion of Water Treatment Facility; Construction or Rehabilitation of Distribution and/or Transmission Lines; Water Storage Facilities; Water Supply Facilities	\$32,000,000	34,800	Gov
140360D	Carbondale, Town of		Carbondale	Garfield	Construction or Rehabilitation of Distribution and/or Transmission Lines; Water Supply Facilities; Source Water Protection Plan; Green Infrastructure	\$5,405,000	6,600	Gov
140370D	Cascade Metropolitan District No. 1		Cascade	El Paso	New Water Treatment Facilities; Construction or Rehabilitation of Distribution and/or Transmission Lines; Water Storage Facilities; Water Meters	\$5,750,000	1,500	Gov
090210D	Castle Pines Metropolitan District		Castle Rock	Douglas	New Water Treatment Facilities; Improvement/Expansion of Water Treatment Facility; Construction or Rehabilitation of Distribution and/or Transmission Lines; Water Storage Facilities; Water Supply Facilities	\$17,210,000	4,000	Gov
140380D	Castle Rock, Town of		Castle Rock	Douglas	Improvement/Expansion of Water Treatment Facility; Construction or Rehabilitation of Distribution and/or Transmission Lines; Water Storage Facilities; Water Supply Facilities; Water Meters	\$329,429,032	62,000	Gov
140390D	Cedaredge, Town of		Cedaredge	Delta	Improvement/Expansion of Water Treatment Facility; Construction or Rehabilitation of Distribution and/or Transmission Lines; Water Storage Facilities; Water Supply Facilities; Water Meters; Source Water Protection Plan; Green Infrastructure	\$6,665,000	2,300	Gov
140400D	Center, Town of		Center	Saguache	Construction or Rehabilitation of Distribution and/or Transmission Lines; Water Storage Facilities; Water Supply Facilities; Water Meters	\$2,375,000	2,300	Gov
140410D	Central City, City of		Central City	Gilpin	New Water Treatment Facilities; Construction or Rehabilitation of Distribution and/or Transmission Lines; Water Storage Facilities; Water Supply Facilities; Source Water Protection Plan	\$5,710,000	724	Gov
130180D	Central Weld County Water District		Greeley	Weld	Construction or Rehabilitation of Distribution and/or Transmission Lines; Water Storage Facilities; Water Meters	\$53,000,000	75,427	Gov
160100D	CESS - Rocky Mountain Village		Empire	Clear Creek	Construction or Rehabilitation of Distribution and/or Transmission Lines; Water Storage Facilities; Water Supply Facilities; Water Meters	\$205,000	200	PNFP
140420D	Cheraw, Town of		Cheraw	Otero	Improvement/Expansion of Water Treatment Facility; Water Supply Facilities	\$70,000	252	Gov
140430D	Cherokee Metropolitan District		Colorado Springs	El Paso	Improvement/Expansion of Water Treatment Facility; Construction or Rehabilitation of Distribution and/or Transmission Lines; Water Storage Facilities; Water Supply Facilities	\$59,430,000	23,000	Gov
140440D	Cheyenne Wells, Town of		Cheyenne Wel	ls Cheyenne	New Water Treatment Facilities; Improvement/Expansion of Water Treatment Facility; Connection to a New or Existing Water Treatment Facility; Water Storage Facilities; Water Supply Facilities; Water Meters; Source Water Protection Plan; Green Infrastructure	\$10,722,000	945	Gov
170040D	City of Lakewood		Lakewood	Jefferson	Construction or Rehabilitation of Distribution and/or Transmission Lines	\$5,000,000	5,500	Gov
140450D	Clifton Water District		Clifton	Mesa	Improvement/Expansion of Water Treatment Facility; Construction or Rehabilitation of Distribution and/or Transmission Lines; Water Supply Facilities; Water Meters; Source Water Protection Plan; Green Project	\$37,750,000	35,000	Gov

Project Number	Entity	Project Name	Project City	Project County	Project Description	Project Cost	Population	Entity Type
140460D	Coal Creek, Town of		Coal Creek	Fremont	Construction or Rehabilitation of Distribution and/or Transmission Lines; Water Storage Facilities; Water Supply Facilities; Water Meters; Source Water Protection Plan; Green Infrastructure	\$800,000	339	Gov
140470D	Collbran, Town of		Collbran	Mesa	Improvement/Expansion of Water Treatment Facility: Construction or Rehabilitation of Distribution and/or Transmission Lines; Water Storage Facilities; Water Supply Facilities	\$1,525,000	660	Gov
160110D	Colorado Centre Metropolitan District		Colorado Springs	El Paso	New Water Treatment Facilities; Water Supply Facilities	\$2,300,000	3,193	Gov
160120D	Colorado City Metropolitan District		Colorado City	Pueblo	Consolidation of Water Treatment Facilities; Construction or Rehabilitation of Distribution and/or Transmission Lines; Water Storage Facilities; Water Supply Facilities; Water Meters	\$6,418,000	2,500	Gov
170430D	Colorado Outward Bound School		Leadville	Lake	Improvement/Expansion of Water Treatment Facility; Construction or Rehabilitation of Distribution and/or Transmission Lines; Water Storage Facilities; Water Supply Facilities; Water Meters; Source Water Protection Plan	\$82,000	73	PNFP
130190D	Colorado Springs Utilities		Colorado Springs,	El Paso	Improvement/Expansion of Water Treatment Facility; Construction or Rehabilitation of Distribution and/or Transmission Lines; Water Storage Facilities; Water Supply Facilities; Water Meters	\$208,693,571	400,000	Gov
140490D	Columbine Lake Water District		Grand Lake	Grand	Improvement/Expansion of Water Treatment Facility; Construction or Rehabilitation of Distribution and/or Transmission Lines	\$2,000,000	1,550	Gov
140500D	Conifer Metropolitan District		Littleton	Jefferson	Improvement/Expansion of Water Treatment Facility: Construction or Rehabilitation of Distribution and/or Transmission Lines; Water Storage Facilities; Water Meters	\$950,000	500	Gov
160130D	Conifer Water Association		Littleton	Jefferson	Improvement/Expansion of Water Treatment Plant; Construction or Rehabilitation of Distribution and/or Transmission Lines; Water Storage Facilities; Water Supply Facilities	\$235,000	900	PNFP
170050D	Copper Mountain Consolidated Metropolitan District		Copper Mountain	Summit	New Water Treatment Facility; Construction or Rehabilitation of Distribution and/or Transmission Lines; Water Supply Facilities	\$15,000,000	5,000	Gov
130790D	Cortez, City of		Cortez	Montezuma	Improvement/Expansion of Water Treatment Facility; Construction or Rehabilitation of Distribution and/or Transmission Lines; Water Storage Facilities; Water Supply Facilities	\$5,505,500	8,500	Gov
130070D	Costilla County	Garcia Domestic Water System	San Luis	Costilla	New Water Treatment Facilities; Improvement/Expansion of Water Treatment Plant; Construction or Rehabilitation of Distribution and/or Transmission Lines; Water Storage Facilities; Water Supply Facilities; Water Meters	\$845,000	100	Gov
140510D	Costilla County	Costilla County Water & Sanitation System	San Luis	Costilla	New Water Treatment Facilities; Improvement/Expansion of Water Treatment Facility; Construction or Rehabilitation of Distribution and/or Transmission Lines; Water Storage Facilities	\$1,300,000	500	Gov
150030D	Costilla County	Viejo San Acacio	Viejo San Acacio	Costilla	New Water Treatment Facilities; Improvement/Expansion of Water Treatment Facility; Construction or Rehabilitation of Distribution and/or Transmission Lines; Water Storage Facilities	\$1,600,000	45	Gov
160140D	Cottonwood Water & Sanitation District		Parker	Douglas	Improvement/Expansion of Water Treatment Facility; Construction or Rehabilitation of Distribution and/or Transmission Lines; Water Storage Facilities; Water Supply Facilities; Water Meters	\$21,750,000	5,000	Gov
140520D	Craig, City of		Craig	Moffat	Construction or Rehabilitation of Distribution and/or Transmission Lines; Water Storage Facilities	\$2,000,000	9,500	Gov

Project Number	Entity	Project Name	Project City	Project County	Project Description	Project Cost	Population	Entity Type
170060D	Crawford Mesa Water Association		Crawford	Delta	Improvement/Expansion of Water Treatment Facility; Construction or Rehabilitation of Distribution and/or Transmission Lines; Water Storage Facilities; Water Meters; Green Infrastructure	\$1,750,000	550	PNFP
140530D	Crawford, Town of		Crawford	Delta	Improvement/Expansion of Water Treatment Facility; Construction or Rehabilitation of Distribution and/or Transmission Lines; Water Storage Facilities; Water Meters	\$570,000	425	Gov
160150D	Creede, City of		Creede	Mineral	Improvement/Expansion of Water Treatment Facility; Water Supply Facilities	\$100,000	422	Gov
160160D	Creek Side Estates Water District	Creek Side Estates HOA	Brighton	Adams	New Water Treatment Facilities; Construction or Rehabilitation of Distribution and/or Transmission Lines; Water Storage Facilities; Water Meters	\$2,200,000	225	Gov
140550D	Crested Butte South Metropolitan District		Crested Butte	Gunnison	Water Supply Facilities; Water Meters	\$500,000	1,400	Gov
140560D	Crested Butte, Town of		Crested Butte	Gunnison	Improvement/Expansion of Water Treatment Facility; Construction or Rehabilitation of Distribution and/or Transmission Lines	\$4,000,000	1,647	Gov
170070D	Crestone, Town of		Crestone	Saguache	Improvement/Expansion of Water Treatment Facility; Water Supply Facilities	\$12,500	405	Gov
140580D	Cripple Creek, City of		Cripple Creek	Teller	Improvement/Expansion of Water Treatment Facility; Construction or Rehabilitation of Distribution and/or Transmission Lines; Water Storage Facilities; Water Supply Facilities; Green Infrastructure	\$1,440,000	1,300	Gov
140590D	Crook, Town of		Crook	Logan	Improvement/Expansion of Water Treatment Facility; Construction or Rehabilitation of Distribution and/or Transmission Lines; Water Storage Facilities; Water Supply Facilities; Water Meters; Source Water Protection Plan; Green Infrastructure	\$610,000	110	Gov
170080D	Crowley County	Crowley County Water System	Ordway	Crowley	Construction or Rehabilitation of Distribution and/or Transmission Lines	\$375,000	5,050	Gov
140610D	Crowley, Town of		Crowley	Crowley	Improvement/Expansion of Water Treatment Facility; Construction or Rehabilitation of Distribution and/or Transmission Lines; Water Storage Facilities; Water Supply Facilities; Water Meters; Source Water Protection Plan; Green Infrastructure	\$400,000	166	Gov
140620D	Cucharas Sanitation & Water District		Cucharas	Huerfano	New Water Treatment Facilities; Improvement/Expansion of Water Treatment Facility; Connection to a New or Existing Water Treatment Facility; Construction or Rehabilitation of Distribution and/or Transmission Lines; Water Storage Facilities; Water Supply Facilities; Water Meters; Source Water Protection Plan; Green Infrastructure	\$1,018,175	1,200	Gov
140630D	Dacono, City of		Dacono	Weld	Construction or Rehabilitation of Distribution and/or Transmission Lines	\$2,754,869	4,200	Gov
170090D	De Beque, Town of		DE Beque	Mesa	Improvement/Expansion of Water Treatment Facility; Consolidation of Water Treatment Facilities; Construction or Rehabilitation of Distribution and/or Transmission Lines; Water Supply Facilities; Water Meters	\$2,170,000	550	Gov
160170D	Deer Trail, Town of		Deer Trail	Arapahoe	Improvement/Expansion of Water Treatment Facility; Construction or Rehabilitation of Distribution and/or Transmission Lines; Water Storage Facilities; Water Supply Facilities; Water Meters; Source Water Protection Plan; Green Infrastructure	\$800,000	386	Gov
150040D	Del Norte, Town of		Del Norte	Rio Grande	New Water Treatment Facilities; Improvement/Expansion of Water Treatment Facility; Construction or Rehabilitation of Distribution and/or Transmission Lines; Water Storage Facilities; Water Supply Facilities	\$1,400,000	1,655	Gov

Project Number	Entity	Project Name	Project City	Project County	Project Description	Project Cost	Population	Entity Type
143560D	Delta County Ginters Grove Public Improvement District		Cedaredge	Delta	Construction or Rehabilitation of Distribution and/or Transmission Lines	\$400,000	31	Gov
140650D	Delta, City of		Delta	Delta	Construction or Rehabilitation of Distribution and/or Transmission Lines	\$27,000,000	9,000	Gov
143100D	Denver Southeast Suburban Water & Sanitation District		Parker	Douglas	Improvement/Expansion of Water Treatment Plant; Construction or Rehabilitation of Distribution and/or Transmission Lines; Water Supply Facilities	\$11,000,000	11,000	Gov
140660D	Dillon Valley Metropolitan District		Dillon	Summit	Construction or Rehabilitation of Distribution and/or Transmission Lines; Water Storage Facilities; Water Supply Facilities; Source Water Protection Plan	\$7,005,000	3,000	Gov
140670D	Dillon, Town of		Dillon	Summit	Construction or Rehabilitation of Distribution and/or Transmission Lines; Water Supply Facilities	\$4,500,000	3,294	Gov
170100D	Dinosaur, Town of		Dinosaur	Moffat	Construction or Rehabilitation of Distribution and/or Transmission Lines	\$850,000	339	Gov
140690D	Divide MPC Metropolitan District No. 1		Divide	Teller	Improvement/Expansion of Water Treatment Facility; Construction or Rehabilitation of Distribution and/or Transmission Lines; Water Supply Facilities; Water Meters	\$275,000	189	Gov
160180D	Divide South Water User's Association & Ditch Company		Divide	Teller	Improvement/Expansion of Water Treatment Facility; Water Storage Facilities; Water Supply Facilities	\$44,500	50	PNFP
140710D	Donala Water & Sanitation District		Colorado Springs	El Paso	Consolidation of Water Treatment Facilities; Construction or Rehabilitation of Distribution and/or Transmission Lines; Water Storage Facilities; Water Supply Facilities; Green Infrastructure	\$18,000,000	8,550	Gov
140720D	Durango West Metropolitan District No. 2		Durango	La Plata	Construction or Rehabilitation of Distribution and/or Transmission Lines; Water Storage Facilities; Water Supply Facilities; Water Meters	\$1,062,000	624	Gov
140730D	Durango, City of		Durango	La Plata	New Water Treatment Facilities; Improvement/Expansion of Water Treatment Facility; Construction or Rehabilitation of Distribution and/or Transmission Lines; Water Storage Facilities; Water Supply Facilities; Water Meters	\$76,885,000	18,048	Gov
140740D	Eads, Town of		Eads	Kiowa	Improvement/Expansion of Water Treatment Facility; Construction or Rehabilitation of Distribution and/or Transmission Lines; Water Supply Facilities; Water Meters; Source Water Protection Plan	\$966,000	603	Gov
140750D	Eagle River Water & Sanitation District		Vail	Eagle	Construction or Rehabilitation of Distribution and/or Transmission Lines; Water Supply Facilities	\$2,863,600	19,000	Gov
140760D	Eagle, Town of		Eagle	Eagle	New Water Treatment Facilities; Improvement/Expansion of Water Treatment Facility; Construction or Rehabilitation of Distribution and/or Transmission Lines; Water Storage Facilities	\$42,832,958	7,000	Gov
140770D	East Alamosa Water & Sanitation District		Alamosa	Alamosa	Construction or Rehabilitation of Distribution and/or Transmission Lines	\$3,900,000	1,700	Gov
170110D	East Cherry Creek Valley Water & Sanitation District		Aurora	Arapahoe	Improvement/Expansion of Water Treatment Facility; Consolidation of Water Treatment Facilities; Construction or Rehabilitation of Distribution and/or Transmission Lines; Water Storage Facilities; Water Supply Facilities; Source Water Protection Plan	\$152,700,000	50,600	Gov
140780D	East Dillon Water District		Dillon	Summit	Construction or Rehabilitation of Distribution and/or Transmission Lines; Water Storage Facilities; Source Water Protection Plan	\$8,000,000	2,000	Gov
170120D	East Valley Metropolitan District		Centennial	Arapahoe	Construction or Rehabilitation of Distribution and/or Transmission Lines	\$250,000	350	Gov
140790D	Eckley, Town of		Eckley	Yuma	Construction or Rehabilitation of Distribution and/or Transmission Lines; Water Storage Facilities	\$500,000	257	Gov
060160D	Edgewater, City of		Edgewater	Jefferson	Improvement/Expansion of Water Treatment Facility; Construction or Rehabilitation of Distribution and/or Transmission Lines; Water Meters	\$3,300,000	5,407	Gov

Project Number	Entity	Project Name	Project City	Project County	Project Description	Project Cost	Population	Entity Type
140800D	El Rancho Florida Metropolitan District		Bayfield	La Plata	Construction or Rehabilitation of Distribution and/or Transmission Lines; Water Storage Facilities	\$842,000	450	Gov
140810D	Elbert Water & Sanitation District		Elbert	Elbert	Improvement/Expansion of Water Treatment Facility; Construction or Rehabilitation of Distribution and/or Transmission Lines; Water Storage Facilities; Water Supply Facilities; Water Meters; Source Water Protection Plan; Green Infrastructure	\$655,000	230	Gov
160190D	Eleven Mile Ranch Association HOA		Lake George	Park	Improvement/Expansion of Water Treatment Facility; Construction or Rehabilitation of Distribution and/or Transmission Lines	\$70,000	77	PNFP
060040D	Elizabeth, Town of		Elizabeth	Elbert	Construction or Rehabilitation of Distribution and/or Transmission Lines	\$800,000	1,500	Gov
140830D	Empire, Town of		Empire	Clear Creek	Improvement/Expansion of Water Treatment Facility; Water Supply Facilities; Water Meters	\$1,290,825	282	Gov
140840D	Erie, Town of		Erie	Boulder; Weld	Improvement/Expansion of Water Treatment Facility; Construction or Rehabilitation of Distribution and/or Transmission Lines; Water Storage Facilities; Water Supply Facilities; Water Meters; Green Infrastructure	\$108,000,000	22,000	Gov
140850D	Estes Park, Town of	Park Entrance Estate Mutual Pipeline & Water Company	Estes Park	Larimer	Connection to a New or Existing Water Treatment Facility; Water Meters	\$1,000,000	12,000	Gov
160510D	Estes Park, Town of		Estes Park	Larimer	Consolidation of Water Treatment Facilities; Construction or Rehabilitation of Distribution and/or Transmission Lines; Water Supply Facilities	\$11,870,000	12,000	Gov
140860D	Evans, City of		Evans	Weld	Construction or Rehabilitation of Distribution and/or Transmission Lines; Water Meters	\$1,450,000	19,500	Gov
140870D	Evergreen Metropolitan District		Evergreen	Jefferson	Improvement/Expansion of Water Treatment Facility; Construction or Rehabilitation of Distribution and/or Transmission Lines; Water Storage Facilities; Water Supply Facilities; Source Water Protection Plan	\$17,791,500	13,900	Gov
140880D	Fairplay, Town of		Fairplay	Park	Improvement/Expansion of Water Treatment Facility; Construction or Rehabilitation of Distribution and/or Transmission Lines; Water Storage Facilities	\$7,000,000	750	Gov
140890D	Falcon Highlands Metropolitan District		Colorado Springs	El Paso	Water Supply Facilities	\$2,500,000	1,200	Gov
170450D	Falls Creek Ranch Homeowners Association		Durango	La Plata	Connection to a New or Existing Water Treatment Facility; Construction or Rehabilitation of Distribution and/or Transmission Lines; Water Storage Facilities	\$1,100,000	235	PNFP
143420D	Fayette Water Company		Manzanola	Otero	Improvement/Expansion of Water Treatment Facility; Construction or Rehabilitation of Distribution and/or Transmission Lines; Water Storage Facilities; Water Supply Facilities; Green Infrastructure	\$480,000	58	PNFP
140900D	Federal Heights, City of		Federal Heigh	ts Adams	Construction or Rehabilitation of Distribution and/or Transmission Lines	\$1,000,000	11,467	Gov
140920D	Flagler, Town of		Flagler	Kit Carson	New Water Treatment Facilities; Improvement/Expansion of Water Treatment Facility; Connection to a New or Existing Water Treatment Facility; Construction or Rehabilitation of Distribution and/or Transmission Lines; Water Storage Facilities; Water Supply Facilities; Water Meters; Source Water Protection Plan; Green Infrastructure	\$1,590,000	564	Gov
170130D	Fleming, Town of		Fleming	Logan	Improvement/Expansion of Water Treatment Facility; Construction or Rehabilitation of Distribution and/or Transmission Lines; Water Supply Facilities; Water Meters	\$1,000,000	415	Gov

Improvement/Expansion of Water Transmission Lines, Water Statilities and State Sta	Project Number	Entity	Project Name	Project City	Project County	Project Description	Project Cost	Population	Entity Type
Order Forest Nature As Sanitation District Fiorisant Fio	140930D	Florence, City of		Florence	Fremont	Distribution and/or Transmission Lines; Water Storage Facilities; Water Supply Facilities;	\$21,250,000	7,495	Gov
Forest Clain Sports Association Florisant Toller Rehabilitation of Distribution and/or Transmission Lines: Water Storage Facilities: Water Storage F	140940D	Florissant Water & Sanitation District	t	Florissant	Teller	9	\$3,150,000	250	Gov
140900 Forest Hills Metropolitan District 140900 Forest Lakes Metropolitan District 140900 Forest Lakes Metropolitan District 1409700 Forest Lakes Metropolitan District 1409700 Forest Lakes Metropolitan District 1409700 Forest View Acros Water District 1409700 Forest View Acros V	010480D	Forest Glen Sports Association		Florissant	Teller	Rehabilitation of Distribution and/or Transmission Lines; Water Storage Facilities; Water	\$880,239	76	PNFP
Distribution and/or Transmission Lines: Water Storage Facilities. Water Supply Facilities Say Supp	140950D	Forest Hills Metropolitan District		Genesee	Jefferson		\$2,325,000	350	Gov
14000D Fort Lupton, City of Fort Collins, City of Fort Lupton Weld Treatment Facilities: Water Meters: Green Infrastructure \$107,000,000 Fort Lupton, City of Fort Lupton Weld Treatment Facility: Connection to a New or Existing Water Treatment Facility: Connection to a New or Existing Water Treatment Facility: Connection to a New or Existing Water Treatment Facility: Connection to a New or Existing Water Treatment Facility: Connection to a New or Existing Water Treatment Facility: Connection to a New or Existing Water Treatment Facility: Connection to a New or Existing Water Treatment Facility: Connection to a New or Existing Water Treatment Facility: Connection to a New or Existing Water Treatment Facility: Connection to a New or Existing Water Treatment Facility: Connection to a New or Existing Water Treatment Facilities: Water Storage Facilities: Water Storage Facilities: Water Storage Facilities: Water Meters 141020D Fountain, City of Fountain El Paso New Water Treatment Facilities: Construction or Rehabilitation of Distribution and/or Transmission Lines: Water Storage Facilities: Water Supply Facilities Water Supply Facilities Storage Facilities: Water Supply Facilities Storage Facilities: Water Supply Facilities Storage Facilities: Water Supply Facilities: Water Storage Facilities: Water Supply	140960D			Forest Lakes	La Plata	·	\$3,500,000	2,005	Gov
1410000 Fort Lupton, City of Utilities Fort Collins Larimer Facilities: Water Supply Facilities: Water Meters: Green Infrastructure \$107,000,0000	140970D	Forest View Acres Water District		Monument	El Paso		\$4,800,000	855	Gov
141000 Fort Lupton, City of Fort Lupton Weld Treatment Facility: Construction or Rehabilitation of Distribution and/or Transmission Lines: \$25,000,000 Water Storage Facilities (Insprovement/Expansion of Water Treatment Facility: Construction or Rehabilitation of Distribution and/or Transmission Lines: Water Meters 1410200 Fountain, City of Fountain City of Fountain El Paso New Water Treatment Facilities: Construction or Rehabilitation of Distribution and/or Transmission Lines: Water Storage Facilities: Water Supply Facilities: Water Meters 1410300 Fowler, Town of Fowler Oter New Water Treatment Facilities: Construction or Rehabilitation of Distribution and/or Transmission Lines: Water Storage Facilities: Water Supply Facilities 1410400 Franktown Business Area Metropolitan District 1410500 Fraser, Town of Fraser GRAND New Water Treatment Facilities: Improvement/Expansion of Water Treatment Facilities: Construction or Rehabilitation of Distribution and/or Transmission Lines: Water Storage Facilities: Water Storage	140980D	Fort Collins, City of		Fort Collins	Larimer	9	\$107,000,000	159,000	Gov
Distribution and/or Transmission Lines; Water Meters S9,499,000	141000D	Fort Lupton, City of		Fort Lupton	Weld	Treatment Facility; Construction or Rehabilitation of Distribution and/or Transmission Lines;	\$25,000,000	7,500	Gov
Transmission Lines; Water Storage Facilities; Water Supply Facilities; Water Meters 141030D Fowler, Town of Fowler Otero New Water Treatment Facilities; Construction or Rehabilitation of Distribution and/or Transmission Lines; Water Storage Facilities; Water Supply Facilities 141040D Franktown Business Area Metropolitan District Franktown Douglas Construction or Rehabilitation of Distribution and/or Transmission Lines; Water Storage Facilities; Water Supply Facilities 141050D Fraser, Town of Fraser GRAND New Water Treatment Facilities; Improvement/Expansion of Water Treatment Facility; Construction or Rehabilitation of Distribution and/or Transmission Lines; Water Storage Facilities; Water Supply Facilities New Water Treatment Facilities; Improvement/Expansion of Water Treatment Facility; Construction or Rehabilitation of Distribution and/or Transmission Lines; Water Storage Facilities; Water Supply Faci	141010D	Fort Morgan, City of		Fort Morgan	Morgan		\$9,450,000	12,000	Gov
Transmission Lines; Water Storage Facilities; Water Supply Facilities Franktown Business Area Metropolitan District Franktown of Franktown Business Area Metropolitan District Franktown of Franktown of Franktown of Franktown of Fraser, Town of Fraser, Town of Fraser, Town of Fraser, Town of Fraser of GRAND Fraser of Construction of Mater Treatment Facilities; Water Supply Facilities; Water Mater of Grand of Transmission Lines; Water Supply Facilities; Water Supply Facilities; Water Mater of Grand of Transmission Lines; Water Supply Facilities; Water Supply	141020D	Fountain, City of		Fountain	El Paso		\$91,000,000	22,250	Gov
Hetropolitan District Franktown bouglas Facilities; Water Supply Facilities New Water Treatment Facility; Construction or Rehabilitation of Distribution and/or Transmission Lines; Water Supply Facilities; Supply Facilities; Water Supply Facilities; Water Supply Facilities; Water Meters; Source Water Protection Plan; Green Infrastructure Water Meters; Source Water Protection Plan; Green Infrastructure	141030D	Fowler, Town of		Fowler	Otero		\$3,068,000	1,163	Gov
Fraser, Town of Fraser, Town of Fraser, Town of Fraser GRAND Connection to a New or Existing Water Treatment Facility; Construction or Rehabilitation of Distribution and/or Transmission Lines; Water Storage Facilities; Water Supply Facilities; Water Supply Facilities; Water Storage Facilities; Water Supply Facilities \$400,000 143410D Fruitland Domestic Water Company Crawford Montrose Water Supply Facilities \$90,000 141070D Gardner Water & Sanitation District Sanitation Public Improvement District Sanitation Public Improvement District Source Water Supply Facilities; Water Meters; Source Water Protection Plan; Green Infrastructure	141040D			Franktown	Douglas	ů	\$5,095,000	15	Gov
143410D Fruitland Domestic Water Company Crawford Montrose Water Supply Facilities Sanitation District Gardner Water & Sanitation Public Improvement District Water Meters; Source Water Protection Plan; Green Infrastructure \$90,000	141050D	Fraser, Town of		Fraser	GRAND	Connection to a New or Existing Water Treatment Facility; Construction or Rehabilitation of Distribution and/or Transmission Lines; Water Storage Facilities; Water Supply Facilities;	\$21,100,000	1,153	Gov
Gardner Water & Sanitation District Gardner Water & Sanitation District Gardner Water & Sanitation District Sanitation Public Improvement District Gardner Water & Huerfano District Water Meters; Source Water Protection Plan; Green Infrastructure Improvement/Expansion of Water Treatment Facility; Construction or Rehabilitation of Distribution and/or Transmission Lines; Water Storage Facilities; Water Supply Facilities; \$593,000	170140D	Frederick, Town of		Frederick	Weld	Construction or Rehabilitation of Distribution and/or Transmission Lines	\$400,000	10,551	Gov
Sanitation District Sanitation Public Improvement/Expansion of Water Treatment Facility; Construction or Rehabilitation of Distribution and/or Transmission Lines; Water Storage Facilities; Water Supply Facilities; \$593,000 Water Meters; Source Water Protection Plan; Green Infrastructure	143410D	Fruitland Domestic Water Company		Crawford	Montrose	Water Supply Facilities	\$90,000	350	PNFP
141080D Gateway Metropolitan District Snowmass Pitkin Construction or Rehabilitation of Distribution and/or Transmission Lines \$5,496,074	141070D	Gardner Water & Sanitation District	Sanitation Public Improvement	Gardner	Huerfano	Distribution and/or Transmission Lines; Water Storage Facilities; Water Supply Facilities;	\$593,000	113	Gov
	141080D	Gateway Metropolitan District		Snowmass	Pitkin	Construction or Rehabilitation of Distribution and/or Transmission Lines	\$5,496,074	418	Gov
141090D Genesee Water & Sanitation District Genesee Jefferson Construction or Rehabilitation of Distribution and/or Transmission Lines; Green Infrastructure \$3,500,000	141090D	Genesee Water & Sanitation District		Genesee	Jefferson	Construction or Rehabilitation of Distribution and/or Transmission Lines; Green Infrastructure	\$3,500,000	4,010	Gov

Project Number	Entity	Project Name	Project City	Project County	Project Description	Project Cost	Population	Entity Type
141100D	Genoa, Town of		Genoa	Lincoln	Improvement/Expansion of Water Treatment Facility; Construction or Rehabilitation of Distribution and/or Transmission Lines; Water Storage Facilities; Water Supply Facilities; Water Meters; Source Water Protection Plan; Green Infrastructure	\$1,095,000	137	Gov
141110D	Georgetown, Town of		Georgetown	Clear Creek	Construction or Rehabilitation of Distribution and/or Transmission Lines	\$500,000	1,100	Gov
141120D	Gilcrest, Town of		Gilcrest	Weld	Construction or Rehabilitation of Distribution and/or Transmission Lines	\$2,800,000	1,200	Gov
141140D	Glenwood Springs, City of		Glenwood Springs	Garfield	Improvement/Expansion of Water Treatment Facility; Construction or Rehabilitation of Distribution and/or Transmission Lines; Water Storage Facilities	\$3,700,000	9,614	Gov
150050D	Grace Mar Water District		Lafayette	Boulder	Improvement/Expansion of Water Treatment Facility; Water Storage Facilities; Water Supply Facilities	\$60,000	40	PNFP
143490D	Granada Water Association		Lamar	Prowers	Improvement / Expansion of Water Treatment Facility; Construction or Rehabilitation of Distribution and/or Transmission Lines; Water Supply Facilities; Water Meters	\$170,000	254	PNFP
160210D	Granada, Town of		Granada	Prowers	New Water Treatment Facilities; Improvement/Expansion of Water Treatment Facility; Connection to a New or Existing Water Treatment Facility; Construction or Rehabilitation of Distribution and/or Transmission Lines; Water Storage Facilities; Water Supply Facilities; Water Meters; Source Water Protection Plan; Green Infrastructure	\$600,000	503	Gov
141150D	Granby, Town of		Granby	Grand	Improvement/Expansion of Water Treatment Facility; Water Storage Facilities	\$1,050,000	1,275	Gov
170150D	Granby, Town of	South Service Area Enterprise	Granby	Grand	New Water Treatment Facility; Source Water Protection Plan; Green Infrastructure	\$6,850,000	1,900	Gov
141160D	Granby/Silver Creek Water & Wastewater Authority		Granby	Grand	New Water Treatment Facilities	\$6,000,000	12,500	Gov
141170D	Grand County Water & Sanitation District No. 1		Winter Park	Grand	Improvement/Expansion of Water Treatment Facility; Construction or Rehabilitation of Distribution and/or Transmission Lines; Water Storage Facilities; Green Infrastructure	\$2,750,000	5,400	Gov
141180D	Grand Junction, City of		Grand Junction	ı Mesa	Improvement/Expansion of Water Treatment Facility; Construction or Rehabilitation of Distribution and/or Transmission Lines; Water Meters; Source Water Protection Plan	\$40,190,000	27,000	Gov
131260D	Grand Lake, Town of		Grand Lake	Grand	New Water Treatment Facilities; Construction or Rehabilitation of Distribution and/or Transmission Lines; Green Infrastructure	\$2,311,983	471	Gov
160220D	Grand Mesa Metropolitan District No. 2		Mesa	Mesa	Improvement/Expansion of Water Treatment Facility; Construction or Rehabilitation of Distribution and/or Transmission Lines; Water Storage Facilities	\$4,000,000	2,000	Gov
141190D	Greatrock North Water & Sanitation District		Lakewood	Adams	New Water Treatment Facilities; Improvement/Expansion of Water Treatment Facility	\$4,200,000	1,100	Gov
143370D	Greetville / Carbondale Water Association		Trinidad	Las Animas	Construction or Rehabilitation of Distribution and/or Transmission Lines; Water Storage Facilities; Water Meters	\$415,800	127	PNFP
143190D	Guadalupe Water Association		Guadalupe	Conejos	Improvement/Expansion of Water Treatment Plant; Construction or Rehabilitation of Distribution and/or Transmission Lines; Water Storage Facilities; Water Supply Facilities; Water Meters	\$2,143,400	41	PNFP
141210D	Gunnison County - Dos Rios Water		Gunnison	Gunnison	Improvement/Expansion of Water Treatment Facility; Connection to a New or Existing Water Treatment Facility; Construction or Rehabilitation of Distribution and/or Transmission Lines; Water Storage Facilities	\$3,900,000	1,200	Gov
141220D	Gunnison County - Somerset Domestic WD		Somerset	Gunnison	Improvement/Expansion of Water Treatment Facility; Construction or Rehabilitation of Distribution and/or Transmission Lines; Water Supply Facilities	\$1,000,000	250	Gov

Project Number	Entity	Project Name	Project City	Project County	Project Description	Project Cost	Population	Entity Type
160230D	Hahn's Peak Village Subdivision		Hahn's Peak Village	Routt	Improvement/Expansion of Water Treatment Facility; Construction or Rehabilitation of Distribution and/or Transmission Lines; Water Storage Facilities; Water Supply Facilities	\$116,500	52	PNFP
131330D	Haxtun, Town of		Haxtun	Phillips	Construction or Rehabilitation of Distribution and/or Transmission Lines; Green Infrastructure	\$2,325,000	952	Gov
141250D	Hayden, Town of		Hayden	Routt	Improvement/Expansion of Water Treatment Facility; Construction or Rehabilitation of Distribution and/or Transmission Lines; Water Storage Facilities; Water Supply Facilities; Water Meters; Source Water Protection Plan; Green Infrastructure	\$6,132,000	1,814	Gov
170160D	Hazeltine Heights Water & Sanitation District	ı	Henderson	Adams	Improvement/Expansion of Water Treatment Facility; Connection to a New or Existing Water Treatment Facility; Construction or Rehabilitation of Distribution and/or Transmission Lines	\$125,071	250	Gov
160240D	Hidden Valley Municipal Water Company	Hidden Valley Mutual Water Company	Evergreen	Jefferson	Improvement/Expansion of Water Treatment Facility; Consolidation of Water Treatment Facilities; Construction or Rehabilitation of Distribution and/or Transmission Lines	\$1,500,000	150	PNFP
150010D	High Valley Park		Alamosa	Alamosa	Improvement/Expansion of Water Treatment Plant; Connection to a New or Existing Water Treatment Facility; Water Meters	\$378,000	85	PNFP
141260D	Highland Lakes Water District		Divide	Teller	New Water Treatment Facilities; Improvement/Expansion of Water Treatment Facility; Consolidation of Water Treatment Facilities; Construction or Rehabilitation of Distribution and/or Transmission Lines; Water Storage Facilities; Water Supply Facilities; Water Meters; Source Water Protection Plan; Green Infrastructure	\$3,769,000	732	Gov
130220D	Highview Water District		Lakewood	Jefferson	Construction or Rehabilitation of Distribution and/or Transmission Lines; Water Storage Facilities	\$1,350,000	2,100	Gov
141270D	Hi-Land Acres Water & Sanitation District		Brighton	Adams	New Water Treatment Facilities; Improvement/Expansion of Water Treatment Facility; Construction or Rehabilitation of Distribution and/or Transmission Lines; Water Storage Facilities	\$2,000,000	420	Gov
160250D	Hilltop Water Company		Rocky Ford	Otero	New Water Treatment Facilities; Improvement / Expansion of Water Treatment Facility; Construction or Rehabilitation of Distribution and/or Transmission Lines	\$500,000	300	PNFP
170170D	Holly, Town of		Holly	Prowers	Construction or Rehabilitation of Distribution and/or Transmission Lines; Water Storage Facilities; Water Supply Facilities	\$810,000	787	Gov
150110D	Homestead Improvement Association	ı	La Junta	Otero	Construction or Rehabilitation of Distribution and/or Transmission Lines; Water Meters	\$174,000	67	PNFP
143030D	Hooper, Town of		Hooper	Alamosa	New Water Treatment Facilities; Connect to Existing Facility; Construction or Rehabilitation of Distribution and/or Transmission Lines; Water Storage Facilities; Water Supply Facilities; Water Meters	\$600,000	120	Gov
160520D	Hope Ditch Company		Brighton	Adams	Water Storage Facilities	\$200,000	75	PNFP
141280D	Hot Sulphur Springs, Town of		Hot Sulphur Springs	Grand	Improvement/Expansion of Water Treatment Facility; Construction or Rehabilitation of Distribution and/or Transmission Lines; Water Meters	\$850,000	658	Gov
141290D	Hotchkiss, Town of		Hotchkiss	Delta	New Water Treatment Facilities; Improvement/Expansion of Water Treatment Facility; Construction or Rehabilitation of Distribution and/or Transmission Lines; Water Storage Facilities; Water Supply Facilities; Source Water Protection Plan; Green Infrastructure	\$10,400,000	1,500	Gov
170180D	Hudson, Town of		Hudson	Weld	Improvement/Expansion of Water Treatment Facility; Construction or Rehabilitation of Distribution and/or Transmission Lines; Water Supply Facilities	\$3,900,000	2,400	Gov

Project Number	Entity	Project Name	Project City	Project County	Project Description	Project Cost	Population	Entity Type
160260D	Hugo, Town of		Hugo,	Lincoln	Improvement/Expansion of Water Treatment Facility; Construction or Rehabilitation of Distribution and/or Transmission Lines; Water Storage Facilities; Water Supply Facilities; Water Meters; Source Water Protection Plan	\$1,560,000	720	Gov
141310D	Idaho Springs, City of		Idaho Springs	Clear Creek	Improvement/Expansion of Water Treatment Facility; Construction or Rehabilitation of Distribution and/or Transmission Lines; Water Storage Facilities; Water Meters; Source Water Protection Plan; Green Infrastructure	\$14,700,000	9,884	Gov
020180D	Idledale Water & Sanitation District		Lakewood	Jefferson	Improvement/Expansion of Water Treatment Facility; Construction or Rehabilitation of Distribution and/or Transmission Lines; Water Supply Facilities; Water Meters	\$2,108,000	187	Gov
141320D	Ignacio, Town of		Ignacio	La Plata	Construction or Rehabilitation of Distribution and/or Transmission Lines; Water Meters	\$678,000	872	Gov
141330D	lliff, Town of		lliff	Logan	Improvement/Expansion of Water Treatment Facility; Construction or Rehabilitation of Distribution and/or Transmission Lines; Water Storage Facilities; Water Supply Facilities; Water Meters; Source Water Protection Plan; Green Infrastructure	\$660,000	260	Gov
160270D	Inverness Water & Sanitation District		Englewood	Douglas; Arapahoe	Construction or Rehabilitation of Distribution and/or Transmission Lines; Water Storage Facilities; Water Supply Facilities; Water Meters	\$13,100,000	10,000	Gov
141340D	Jamestown, Town of		Jamestown	Boulder	New Water Treatment Facilities; Improvement/Expansion of Water Treatment Facility; Construction or Rehabilitation of Distribution and/or Transmission Lines; Water Storage Facilities; Water Meters	\$1,000,000	265	Gov
141350D	Julesburg, Town of		Julesburg	Sedgwick	Improvement/Expansion of Water Treatment Facility; Construction or Rehabilitation of Distribution and/or Transmission Lines	\$1,500,000	1,225	Gov
141360D	Keenesburg, Town of		Keenesburg	Weld	New Water Treatment Facilities; Improvement/Expansion of Water Treatment Facility; Consolidation of Water Treatment Facilities; Connection to a New or Existing Water Treatment Facility; Construction or Rehabilitation of Distribution and/or Transmission Lines; Water Storage Facilities; Water Supply Facilities; Water Meters	\$11,250,000	1,200	Gov
141370D	Kersey, Town of		Kersey	Weld	Construction or Rehabilitation of Distribution and/or Transmission Lines; Water Storage Facilities	\$56,160,000	1,498	Gov
141380D	Kim, Town of		Kim	Las Animas	New Water Treatment Facilities; Improvement/Expansion of Water Treatment Facility; Construction or Rehabilitation of Distribution and/or Transmission Lines; Water Storage Facilities; Water Supply Facilities; Water Meters; Source Water Protection Plan; Green Infrastructure	\$520,000	68	Gov
141390D	Kit Carson, Town of		Kit Carson	Cheyenne	Improvement/Expansion of Water Treatment Facility; Connection to a New or Existing Water Treatment Facility; Construction or Rehabilitation of Distribution and/or Transmission Lines; Water Storage Facilities; Water Supply Facilities; Water Meters; Source Water Protection Plan; Green Infrastructure	\$1,800,000	223	Gov
170190D	La Jara, Town of		La Jara	Conejos	Water Meters	\$250,000	818	Gov
141410D	La Junta, City of		La Junta	Otero	Construction or Rehabilitation of Distribution and/or Transmission Lines; Water Storage Facilities; Green Infrastructure	\$2,330,000	8,000	Gov
141420D	La Plata Archuleta Water District		Durango	La Plata	New Water Treatment Facilities; Connection to a New or Existing Water Treatment Facility; Construction or Rehabilitation of Distribution and/or Transmission Lines; Water Storage Facilities; Water Supply Facilities; Water Meters	\$122,600,000	200	Gov
141440D	La Plata West Water Authority		Durango	La Plata	Connection to a New or Existing Water Treatment Facility; Construction or Rehabilitation of Distribution and/or Transmission Lines; Water Storage Facilities; Water Meters; Green Infrastructure	\$7,900,000	850	Gov

Project Number	Entity	Project Name	Project City	Project County	Project Description	Project Cost	Population	Entity Type
141450D	La Veta, Town of		La Veta	Huerfano	New Water Treatment Facilities; Improvement/Expansion of Water Treatment Facility; Construction or Rehabilitation of Distribution and/or Transmission Lines; Water Storage Facilities; Water Supply Facilities; Water Meters; Source Water Protection Plan; Green Infrastructure	\$1,795,000	763	Gov
141460D	Lafayette, City of		Lafayette	Boulder	New Water Treatment Facilities; Construction or Rehabilitation of Distribution and/or Transmission Lines; Water Storage Facilities	\$24,500,000	27,000	Gov
141470D	Lake City, Town of		Lake City	Hinsdale	Construction or Rehabilitation of Distribution and/or Transmission Lines; Water Storage Facilities	\$1,750,000	2,500	Gov
141480D	Lake Creek Metropolitan District		Edwards	Eagle	Improvement/Expansion of Water Treatment Facility; Construction or Rehabilitation of Distribution and/or Transmission Lines	\$2,050,000	210	Gov
141490D	Lake Durango Water Authority		Durango	La Plata	Improvement/Expansion of Water Treatment Facility; Connection to a New or Existing Water Treatment Facility; Construction or Rehabilitation of Distribution and/or Transmission Lines; Water Storage Facilities; Water Supply Facilities; Water Meters; Source Water Protection Plan; Green Infrastructure	\$7,087,180	3,000	Gov
170200D	Lake Forest Mutual Water Company		Grand Lake	Grand	Improvement/Expansion of Water Treatment Facility; Construction or Rehabilitation of Distribution and/or Transmission Lines; Water Storage Facilities; Water Meters	\$3,745,000	235	PNFP
141510D	Lamar, City of		Lamar	Prowers	New Water Treatment Facilities; Improvement/Expansion of Water Treatment Facility; Consolidation of Water Treatment Facilities; Construction or Rehabilitation of Distribution and/or Transmission Lines; Water Storage Facilities; Water Supply Facilities; Source Water Protection Plan; Green Infrastructure	\$7,950,000	7,800	Gov
141520D	Larimer County	Charles Heights Water Association	Estes Park	Larimer	Construction or Rehabilitation of Distribution and/or Transmission Lines	\$975,000	150	Gov
141530D	Larimer County	Glacier View Meadows 12th Filing	Livermore	Larimer	Improvement/Expansion of Water Treatment Facility; Construction or Rehabilitation of Distribution and/or Transmission Lines	\$170,000	85	PNFP
141540D	Larimer County	Glacier View Meadows Water and Sewer Association	Livermore	Larimer	Construction or Rehabilitation of Distribution and/or Transmission Lines	\$350,000	500	PNFP
141550D	Larimer County	Hondius Water Users Association	Estes Park	Larimer	Construction or Rehabilitation of Distribution and/or Transmission Lines; Water Storage Facilities; Water Meters	\$3,200,000	300	Gov
141560D	Larimer County	Lower Venner Ranch, Upper Venner Ranch, Koral Heights, Little Prospect Mountain	Estes Park	Larimer	Construction or Rehabilitation of Distribution and/or Transmission Lines; Water Storage Facilities; Water Meters	\$7,763,800	300	PNFP
141570D	Larimer County	Red Feather Lakes	Fort Collins	Larimer	Connection to a New or Existing Water Treatment Facility; Construction or Rehabilitation of Distribution and/or Transmission Lines; Water Supply Facilities	\$1,500,000	500	PNFP
143040D	Larimer County	Big Elk Meadows Water Association	Lyons	Larimer	Improvement/Expansion of Water Treatment Facility	\$1,000,000	400	PNFP

Project Number	Entity	Project Name	Project City	Project County	Project Description	Project Cost	Population	Entity Type
150060D	Larimer County	Wonderview Condominium Association	Estes Park	Larimer	Construction or Rehabilitation of Distribution and/or Transmission Lines; Water Meters	\$600,000	60	PNFP
160280D	Larimer County	Little Prospect Mountain	Estes Park	Larimer	Consolidation of Water Treatment Facilities; Construction or Rehabilitation of Distribution and/or Transmission Lines; Water Meters	\$300,000	18	PNFP
170210D	Larimer County	High Country Estates	Fort Collins	Larimer	New Water Treatment Facility; Construction or Rehabilitation of Distribution and/or Transmission Lines; Water Storage Facilities; Water Supply Facilities; Water Meters	\$1,150,000	56	PNFP
141580D	Larkspur, Town of		Larkspur	Douglas	New Water Treatment Facilities; Construction or Rehabilitation of Distribution and/or Transmission Lines; Water Storage Facilities; Water Supply Facilities; Water Meters	\$3,000,000	187	Gov
141590D	Las Animas, City of		Las Animas	Bent	Improvement/Expansion of Water Treatment Facility; Construction or Rehabilitation of Distribution and/or Transmission Lines; Water Storage Facilities; Water Supply Facilities; Water Meters; Green Infrastructure	\$4,220,000	2,234	Gov
170220D	Last Dollar PUD		Telluride	San Miguel	Improvement/Expansion of Water Treatment Facility; Construction or Rehabilitation of Distribution and/or Transmission Lines; Water Storage Facilities; Water Supply Facilities; Water Meters; Source Water Protection Plan; Green Infrastructure	\$891,000	66	PNFP
141600D	Left Hand Water District		Niwot	Boulder	Construction or Rehabilitation of Distribution and/or Transmission Lines; Water Supply Facilities	\$18,500,000	19,775	Gov
141610D	Limon, Town of		Limon	Lincoln	Improvement/Expansion of Water Treatment Facility; Construction or Rehabilitation of Distribution and/or Transmission Lines; Water Meters	\$1,200,000	6,044	Gov
160290D	Lincoln, County of		Hugo	Lincoln	New Water Treatment Facilities; Improvement/Expansion of Water Treatment Facility; Consolidation of Water Treatment Facilities; Connection to a New or Existing Water Treatment Facility; Construction or Rehabilitation of Distribution and/or Transmission Lines; Water Storage Facilities; Water Supply Facilities; Water Meters; Source Water Protection Plan; Green Infrastructure	\$620,000	5,420	Gov
170230D	Little Thompson Water District		Berthoud	Larimer	New Water Treatment Facility; Improvement/Expansion of Water Treatment Facility; Construction or Rehabilitation of Distribution and/or Transmission Lines; Water Storage Facilities; Water Supply Facilities; Water Meters	\$70,000,000	20,000	Gov
091080D	Lochbuie, Town of		Lochbuie	Weld	Improvement/Expansion of Water Treatment Facility; Construction or Rehabilitation of Distribution and/or Transmission Lines; Water Supply Facilities; Water Meters	\$3,550,000	5,400	Gov
141620D	Log Lane Village, Town of		Log Lane Village	Morgan	New Water Treatment Facilities; Connection to a New or Existing Water Treatment Facility; Improvement/Expansion of Water Treatment Facility; Water Storage Facilities	\$3,700,000	1,006	Gov
141640D	Longmont, City of		Longmont	Boulder	Improvement/Expansion of Water Treatment Facility; Consolidation of Water Treatment Facilities; Construction or Rehabilitation of Distribution and/or Transmission Lines; Water Supply Facilities; Water Meters	\$69,309,500	93,000	Gov
141650D	Lookout Mountain Water District		Golden	Jefferson	Improvement/Expansion of Water Treatment Facility; Construction or Rehabilitation of Distribution and/or Transmission Lines; Water Storage Facilities; Water Supply Facilities; Water Meters; Source Water Protection Plan; Green Infrastructure	\$9,220,000	1,300	Gov
141660D	Louisville, City of		Louisville	Boulder	Improvement/Expansion of Water Treatment Facility; Construction or Rehabilitation of Distribution and/or Transmission Lines; Water Storage Facilities; Water Supply Facilities; Source Water Protection Plan	\$18,873,000	18,376	Gov

Project Number	Entity	Project Name	Project City	Project County	Project Description	Project Cost	Population	Entity Type
141670D	Louviers Water & Sanitation District		Louviers	Douglas	Construction or Rehabilitation of Distribution and/or Transmission Lines; Water Meters	\$9,367,500	269	Gov
143090D	Lower Arkansas Valley Rural Water Authority		Manzanola	Otero	Improvement/Expansion of Water Treatment Plant; Water Storage Facilities; Water Supply Facilities; Green Project	\$455,000	325	Gov
170240D	Lyons, Town of		Lyons	Boulder	Connection to a New or Existing Water Treatment Facility; Construction or Rehabilitation of Distribution and/or Transmission Lines; Water Storage Facilities; Green Infrastructure	\$6,500,000	2,500	Gov
141700D	Mancos, Town of		Mancos	Montezuma	Construction or Rehabilitation of Distribution and/or Transmission Lines	\$1,500,000	1,400	Gov
141710D	Manitou Springs, City of		Manitou Spring	js El Paso	Improvement/Expansion of Water Treatment Facility; Construction or Rehabilitation of Distribution and/or Transmission Lines; Water Storage Facilities; Water Supply Facilities; Water Meters; Source Water Protection Plan; Green Infrastructure	\$56,485,000	5,200	Gov
141720D	Manzanola, Town of		Manzanola	Otero	Improvement/Expansion of Water Treatment Facility; Construction or Rehabilitation of Distribution and/or Transmission Lines; Water Storage Facilities; Water Supply Facilities; Water Meters; Source Water Protection Plan; Green Infrastructure	\$650,000	427	Gov
143500D	May Valley Water Association		Wiley	Prowers	New Water Treatment Facilities; Improvement/Expansion of Water Treatment Facility; Construction or Rehabilitation of Distribution and/or Transmission Lines; Water Storage Facilities	\$16,300,000	1,500	PNFP
143140D	McClave Water Association		McClave	Bent	Construction or Rehabilitation of Distribution and/or Transmission Lines; Water Storage Facilities	\$850,000	450	PNFP
030070D	Meadow Mountain Water Supply Company		Allenspark	Boulder	Construction or Rehabilitation of Distribution and/or Transmission Lines; Water Supply Facilities	\$2,851,000	80	PNFP
170250D	Meridian Lake Park Water System		Town of Mt. Crested Butte	Gunnison	Improvement/Expansion of Water Treatment Facility; Construction or Rehabilitation of Distribution and/or Transmission Lines; Water Storage Facilities; Water Supply Facilities; Water Meters; Source Water Protection Plan; Green Infrastructure	\$4,440,000	100	Gov
170440D	Meridian Ranch Metropolitan District		Falcon	El Paso	Construction or Rehabilitation of Distribution and/or Transmission Lines	\$500,000	4,000	Gov
141730D	Merino, Town of		Merino	Logan	New Water Treatment Facilities; Water Storage Facilities; Water Meters	\$2,680,000	295	Gov
141740D	Mesa Cortina Water & Sanitation District		Dillon	Summit	Improvement/Expansion of Water Treatment Facility; Construction or Rehabilitation of Distribution and/or Transmission Lines; Water Storage Facilities; Water Supply Facilities	\$7,500,000	800	Gov
141750D	Mesa Water & Sanitation District		Mesa	Mesa	Improvement/Expansion of Water Treatment Facility; Construction or Rehabilitation of Distribution and/or Transmission Lines; Water Supply Facilities; Water Meters	\$638,000	170	Gov
160300D	Mill Creek Park Water Improvement Association		Dumont	Clear Creek	Improvement/Expansion of Water Treatment Facility; Construction or Rehabilitation of Distribution and/or Transmission Lines; Water Supply Facilities	\$1,280,000	100	PNFP
141770D	Milliken, Town of		Milliken	Weld	New Water Treatment Facilities; Improvement/Expansion of Water Treatment Facility; Consolidation of Water Treatment Facilities; Construction or Rehabilitation of Distribution and/or Transmission Lines; Water Storage Facilities; Water Supply Facilities; Water Meters	\$25,700,000	5,900	Gov
141780D	Minturn, Town of		Minturn	Eagle	Improvement/Expansion of Water Treatment Facility; Construction or Rehabilitation of Distribution and/or Transmission Lines; Water Storage Facilities; Water Supply Facilities; Water Meters	\$7,960,000	1,500	Gov

Project Number	Entity	Project Name	Project City	Project County	Project Description	Project Cost	Population	Entity Type
141790D	Monte Vista, City of		Monte Vista	Rio Grande	Improvement/Expansion of Water Treatment Facility; Construction or Rehabilitation of Distribution and/or Transmission Lines; Water Storage Facilities	\$1,700,000	4,700	Gov
170260D	Montrose, City of		Montrose	Montrose	Construction or Rehabilitation of Distribution and/or Transmission Lines; Water Storage Facilities; Green Infrastructure	\$12,720,000	19,015	Gov
030420D	Monument, Town of		Monument	El Paso	New Water Treatment Facilities; Construction or Rehabilitation of Distribution and/or Transmission Lines; Water Storage Facilities; Water Supply Facilities	\$29,908,000	2,450	Gov
131740D	Morgan County Quality Water District		Fort Morgan	Morgan	Improvement/Expansion of Water Treatment Facility; Construction or Rehabilitation of Distribution and/or Transmission Lines; Water Storage Facilities; Water Supply Facilities; Water Meters; Source Water Protection Plan	\$22,499,000	5,980	Gov
141800D	Morrison Creek Metropolitan Water & Sanitation District		Stagecoach	Routt	Connection to a New or Existing Water Treatment Facility; Construction or Rehabilitation of Distribution and/or Transmission Lines; Water Storage Facilities; Water Supply Facilities	\$8,750,000	800	Gov
141810D	Morrison, Town of		Morrison	Jefferson	Improvement/Expansion of Water Treatment Facility; Consolidation of Water Treatment Facilities; Construction or Rehabilitation of Distribution and/or Transmission Lines; Water Storage Facilities; Water Supply Facilities; Water Meters	\$5,050,000	1,382	Gov
141820D	Mount Vernon Country Club Metropolitan District		Golden	Jefferson	Construction or Rehabilitation of Distribution and/or Transmission Lines; Water Storage Facilities; Water Supply Facilities	\$1,300,000	200	Gov
141830D	Mount Werner Water & Sanitation District		Steamboat Springs	Routt	Improvement/Expansion of Water Treatment Facility; Construction or Rehabilitation of Distribution and/or Transmission Lines; Water Supply Facilities; Source Water Protection Plan	\$12,150,382	17,000	Gov
141840D	Mountain View Village Water & Sanitation District		Leadville	Lake	Improvement/Expansion of Water Treatment Facility; Connection to a New or Existing Water Treatment Facility; Construction or Rehabilitation of Distribution and/or Transmission Lines; Water Storage Facilities	\$2,000,000	1,000	Gov
160310D	Mountain View, Town of		Mountain View	Jefferson	Construction or Rehabilitation of Distribution and/or Transmission Lines; Water Meters	\$3,500,000	529	Gov
141850D	Mountain Water & Sanitation District		Conifer	Jefferson	Construction or Rehabilitation of Distribution and/or Transmission Lines; Water Supply Facilities; Water Meters	\$2,000,000	900	Gov
170270D	Mt. Crested Butte Water & Sanitation District		Town of Mt. Crested Butte	Gunnison	Improvement/Expansion of Water Treatment Facility; Construction or Rehabilitation of Distribution and/or Transmission Lines; Water Storage Facilities; Water Supply Facilities; Water Meters; Source Water Protection Plan; Green Infrastructure	\$22,295,000	800	Gov
141870D	Naturita, Town of		Naturita	Montrose	Construction or Rehabilitation of Distribution and/or Transmission Lines: Water Storage Facilities; Water Meters	\$1,350,000	528	Gov
141890D	Nederland, Town of		Nederland	Boulder	Improvement/Expansion of Water Treatment Facility; Construction or Rehabilitation of Distribution and/or Transmission Lines; Water Storage Facilities; Water Supply Facilities; Water Meters	\$5,600,000	2,000	Gov
143430D	Newdale - Grand Valley Water Company		Rocky Ford	Otero	Improvement/Expansion of Water Treatment Facility; Consolidation of Water Treatment Facilities; Connection to a New or Existing Water Treatment Facility; Construction or Rehabilitation of Distribution and/or Transmission Lines; Water Storage Facilities; Water Supply Facilities; Water Meters	\$1,800,000	580	PNFP
143440D	North Holbrook Water Company		Cheraw	Otero	New Water Treatment Facility; Improvement/Expansion of Water Treatment Facility	\$930,000	45	PNFP
141910D	North Shore Water District		Granby	Grand	Water Storage Facilities; Water Supply Facilities	\$2,000,000	378	Gov
170280D	North Washington Water Users Association		Eastlake	Adams	Construction or Rehabilitation of Distribution and/or Transmission Lines; Water Supply Facilities	\$1,600,000	130	PNFP

Project Number	Entity	Project Name	Project City	Project County	Project Description	Project Cost	Population	Entity Type
160320D	North Weld County Water District		Lucerne	Weld	Improvement/Expansion of Water Treatment Facility; Construction or Rehabilitation of Distribution and/or Transmission Lines; Water Storage Facilities; Water Meters; Green Infrastructure	\$18,500,000	10,000	Gov
141930D	Northern Douglas County Water & Sanitation District		Littleton	Douglas	Connection to a New or Existing Water Treatment Facility	\$16,000,000	5,500	Gov
100690D	Northglenn, City of		Northglenn	Adams	Improvement/Expansion of Water Treatment Facility; Construction or Rehabilitation of Distribution and/or Transmission Lines; Water Supply Facilities; Water Meters; Green Infrastructure	\$10,410,000	37,500	Gov
141940D	Norwood Water Commission, Town of Norwood		Norwood	San Miguel	Improvement/Expansion of Water Treatment Facility; Construction or Rehabilitation of Distribution and/or Transmission Lines; Water Storage Facilities; Water Meters; Green Infrastructure	\$7,599,110	1,500	Gov
141950D	Nucla, Town of		Nucla	Montrse	Construction or Rehabilitation of Distribution and/or Transmission Lines; Water Meters	\$1,300,000	711	Gov
141970D	Oak Creek, Town of		Oak Creek	Routt	Improvement/Expansion of Water Treatment Facility; Construction or Rehabilitation of Distribution and/or Transmission Lines; Water Storage Facilities; Water Supply Facilities; Water Meters	\$9,905,000	884	Gov
143250D	Oak Meadows Water Association Inc.		Glenwood Springs	Garfield	Improvement / Expansion of Water Treatment Facility; Construction or Rehabilitation of Distribution and/or Transmission Lines; Water Storage Facilities; Water Supply Facilities	\$1,800,000	64	PNFP
141980D	Olathe, Town of		Olathe	Montrose	Construction or Rehabilitation of Distribution and/or Transmission Lines; Water Meters	\$1,600,000	1,850	Gov
141990D	Olde Stage Water District		Boulder	Boulder	Construction or Rehabilitation of Distribution and/or Transmission Lines; Water Storage Facilities; Water Supply Facilities	\$139,800	250	Gov
142000D	Olney Springs, Town of		Olney Springs	Crowley	Improvement/Expansion of Water Treatment Facility; Construction or Rehabilitation of Distribution and/or Transmission Lines; Water Storage Facilities; Water Supply Facilities; Water Meters; Source Water Protection Plan	\$220,000	326	Gov
142010D	Ophir, Town of		Ophir	San Miguel	Construction or Rehabilitation of Distribution and/or Transmission Lines; Water Storage Facilities; Water Supply Facilities; Water Meters; Green Infrastructure	\$700,000	191	Gov
142020D	Ordway, Town of		Ordway	Crowley	Improvement/Expansion of Water Treatment Facility; Connection to a New or Existing Water Treatment Facility; Construction or Rehabilitation of Distribution and/or Transmission Lines; Water Storage Facilities; Water Supply Facilities; Water Meters; Source Water Protection Plan; Green Infrastructure	\$1,900,000	1,025	Gov
160330D	Otis, Town of		Otis	Washington	Construction or Rehabilitation of Distribution and/or Transmission Lines; Water Storage Facilities; Water Meters; Green Infrastructure	\$2,750,000	600	Gov
142030D	Ouray, City of		Ouray	Ouray	Improvement/Expansion of Water Treatment Facility; Construction or Rehabilitation of Distribution and/or Transmission Lines; Water Storage Facilities; Water Supply Facilities; Water Meters; Source Water Protection Plan	\$3,500,000	1,000	Gov
142040D	Ovid, Town of		Ovid	Sedgwick	Construction or Rehabilitation of Distribution and/or Transmission Lines	\$750,000	318	Gov
142050D	Pagosa Area Water & Sanitation District		Pagosa Springs	Archuleta	Construction or Rehabilitation of Distribution and/or Transmission Lines; Green Infrastructure	\$5,297,595	10,000	Gov
142060D	Paint Brush Hills Metropolitan District		Falcon	El Paso	New Water Treatment Facilities; Consolidation of Water Treatment Facilities; Construction or Rehabilitation of Distribution and/or Transmission Lines; Water Storage Facilities; Water Meters	\$3,100,000	3,250	Gov
142070D	Palisade, Town of		Palisade	Mesa	Construction or Rehabilitation of Distribution and/or Transmission Lines; Green Infrastructure	\$543,000	3,060	Gov

Project Number	Entity	Project Name	Project City	Project County	Project Description	Project Cost	Population	Entity Type
142080D	Palmer Lake, Town of		Palmer Lake	El Paso	Construction or Rehabilitation of Distribution and/or Transmission Lines; Water Storage Facilities	\$2,100,000	2,500	Gov
160340D	Panorama Ranches Homeowners Association		Carbondale	Garfield	Improvement/Expansion of Water Treatment Facility; Construction or Rehabilitation of Distribution and/or Transmission Lines; Water Storage Facilities; Green Infrastructure	\$575,000	110	PNFP
130200D	Paonia, Town of		Paonia	Delta	Construction or Rehabilitation of Distribution and/or Transmission Lines; Water Storage Facilities; Water Meters	\$9,950,000	2,499	Gov
142110D	Park Forest Water District		Colorado Springs	El Paso	New Water Treatment Facilities; Improvement/Expansion of Water Treatment Facility; Connection to a New or Existing Water Treatment Facility; Construction or Rehabilitation of Distribution and/or Transmission Lines; Water Storage Facilities; Water Supply Facilities; Water Meters; Source Water Protection Plan; Green Infrastructure	\$4,800,000	1,000	Gov
143270D	Park Water Company		Evergreen	Jefferson	Construction or Rehabilitation of Distribution and/or Transmission Lines	\$70,000	100	PNFP
142120D	Parkville Water District		Leadville	Lake	New Water Treatment Facilities; Improvement/Expansion of Water Treatment Facility; Construction or Rehabilitation of Distribution and/or Transmission Lines; Water Storage Facilities; Water Supply Facilities	\$8,050,000	5,000	Gov
160350D	Patterson Valley Water Company		Rocky Ford	Otero	Improvement/Expansion of Water Treatment Facility; Construction or Rehabilitation of Distribution and/or Transmission Lines; Water Storage Facilities	\$3,100,000	150	PNFP
142130D	Peetz, Town of		Peetz	Logan	Construction or Rehabilitation of Distribution and/or Transmission Lines; Water Storage Facilities; Water Supply Facilities; Water Meters	\$670,000	238	Gov
143050D	Penrose Water District		Penrose	Fremont	Improvement/Expansion of Water Treatment Facility; Construction or Rehabilitation of Distribution and/or Transmission Lines; Water Storage Facilities; Water Supply Facilities; Water Meters; Source Water Protection Plan; Green Infrastructure	\$3,190,000	3,280	Gov
142140D	Perry Park Water & Sanitation District		Larkspur	Douglas	New Water Treatment Facilities; Improvement/Expansion of Water Treatment Facility; Construction or Rehabilitation of Distribution and/or Transmission Lines; Water Storage Facilities; Water Supply Facilities	\$9,345,000	3,500	Gov
160360D	Peyton Pines Filing 4 Water Association		Peyton	El Paso	Improvement/Expansion of Water Treatment Facility; Construction or Rehabilitation of Distribution and/or Transmission Lines; Water Storage Facilities; Water Meters	\$345,550	100	PNFP
142160D	Pine Brook Water District		Boulder	Boulder	Water Storage Facilities; Water Meters	\$650,000	1,100	Gov
990350D	Pine Drive Water District		Beulah	Pueblo	Improvement/Expansion of Water Treatment Facility; Construction or Rehabilitation of Distribution and/or Transmission Lines; Water Supply Facilities	\$602,200	241	Gov
142170D	Pinewood Springs Water District		Pinewood Springs	Larimer	Improvement/Expansion of Water Treatment Facility; Construction or Rehabilitation of Distribution and/or Transmission Lines; Water Storage Facilities; Water Supply Facilities; Water Meters	\$3,080,000	750	Gov
160530D	Pitkin Mesa Pipe Line Company		Paonia	Delta	Improvement/Expansion of Water Treatment Facility; Construction or Rehabilitation of Distribution and/or Transmission Lines; Water Storage Facilities; Water Meters	\$945,000	492	PNFP
142180D	Platteville, Town of		Platteville	Weld	Improvement/Expansion of Water Treatment Facility; Construction or Rehabilitation of Distribution and/or Transmission Lines; Water Storage Facilities; Water Supply Facilities	\$2,200,000	2,700	Gov
142190D	Poncha Springs, Town of		Poncha Springs	Chaffee	Consolidation of Water Treatment Facilities; Construction or Rehabilitation of Distribution and/or Transmission Lines; Water Storage Facilities; Water Supply Facilities	\$1,410,000	760	Gov

Project Number	Entity	Project Name	Project City	Project County	Project Description	Project Cost	Population	Entity Type
150120D	Ponderosa Retreat & Conference Center		Larkspur	Douglas	New Water Treatment Facilities; Construction or Rehabilitation of Distribution and/or Transmission Lines; Water Storage Facilities; Water Supply Facilities; Water Meters	\$4,200,000	634	PNFP
160370D	Presbyterian Highlands Water Treatment Plant		Allenspark	Boulder	Improvement/Expansion of Water Treatment Plant; Construction or Rehabilitation of Distribution and/or Transmission Lines; Connection to a New or Existing Water Treatment Facility; Water Storage Facilitie	\$535,000	2,000	PNFP
160380D	Prince Creek HOA		Carbondale	Pitkin	Improvement/Expansion of Water Treatment Plant; Consolidation of Water Treatment Facilities; Construction or Rehabilitation of Distribution and/or Transmission Lines; Water Storage Facilities; Water Supply Facilities; Water Meters; Source Water Protection Plan	\$305,000	50	PNFP
142200D	Pritchett, Town of		Pritchett	Baca	New Water Treatment Facilities; Improvement/Expansion of Water Treatment Facility; Construction or Rehabilitation of Distribution and/or Transmission Lines; Water Storage Facilities; Water Supply Facilities; Water Meters; Source Water Protection Plan; Green Infrastructure	\$230,000	135	Gov
142210D	Project 7 Water Authority		Montrose	Montrose, Delta, Ouray	New Water Treatment Facilities; Improvement/Expansion of Water Treatment Facility; Construction or Rehabilitation of Distribution and/or Transmission Lines; Water Supply Facilities	\$46,000,000	49,500	Gov
160390D	Prosperity Lane Water & Sewer Association		Lamar	Prowers	Construction or Rehabilitation of Distribution and/or Transmission Lines; Water Meters	\$1,600,000	400	PNFP
142220D	Pueblo Board of Water Works		Pueblo	Pueblo	Construction or Rehabilitation of Distribution and/or Transmission Lines; Water Storage Facilities; Water Meters	\$33,491,542	109,000	Gov
142230D	Pueblo West Metropolitan District		Pueblo West	Pueblo	Improvement/Expansion of Water Treatment Facility; Water Storage Facilities; Water Meters; Green Infrastructure	\$16,470,000	35,000	Gov
170290D	Purgatory Metropolitan District		Durango	Laplata	Improvement/Expansion of Water Treatment Facility; Water Supply Facilities	\$1,000,000	1,500	Gov
170400D	Quartz Creek Property Owners Association		Gunnison	Gunnison	New Water Treatment Facility; Construction or Rehabilitation of Distribution and/or Transmission Lines; Water Storage Facilities; Water Supply Facilities	\$1,000,000	39	PNFP
142240D	Rainbow Valley Water District		Woodland Park	Teller	Improvement/Expansion of Water Treatment Facility; Water Supply Facilities	\$375,000	150	Gov
142250D	Ralston Valley Water & Sanitation District		Arvada	Jefferson	Construction or Rehabilitation of Distribution and/or Transmission Lines	\$2,000,000	1,620	Gov
170300D	Ramah, Town of		Ramah	El Paso	New Water Treatment Facility; Improvement/Expansion of Water Treatment Facility; Construction or Rehabilitation of Distribution and/or Transmission Lines; Water Storage Facilities; Water Meters	\$5,155,000	127	Gov
170310D	Ranch Domestic Water Company		Collbran	Mesa	Improvement/Expansion of Water Treatment Facility; Consolidation of Water Treatment Facilities; Construction or Rehabilitation of Distribution and/or Transmission Lines; Water Storage Facilities; Water Supply Facilities; Water Meters; Source Water Protection Plan; Green Infrastructure	\$570,000	63	PNFP
142260D	Rangely, Town of		Rangely	Rio Blanco	Improvement/Expansion of Water Treatment Facility; Construction or Rehabilitation of Distribution and/or Transmission Lines; Water Storage Facilities; Water Supply Facilities; Water Meters; Source Water Protection Plan; Green Infrastructure	\$20,650,000	2,300	Gov
142270D	Red Cliff, Town of		Red Cliff	Eagle	Improvement/Expansion of Water Treatment Facility; Construction or Rehabilitation of Distribution and/or Transmission Lines; Water Storage Facilities; Water Supply Facilities	\$428,000	383	Gov
142280D	Red Rock Valley Estates Water District		Colorado Springs	EL PASO	Connection to a New or Existing Water Treatment Facility; Construction or Rehabilitation of Distribution and/or Transmission Lines; Water Meters	\$390,000	300	Gov

Project Number	Entity	Project Name	Project City	Project County	Project Description	Project Cost	Population	Entity Type
160400D	Redhill Forest Property Owners Mutual Water & Cattle Association		Fairplay	Park	Construction or Rehabilitation of Distribution and/or Transmission Lines; Water Storage Facilities; Water Meters	\$900,000	240	PNFP
160410D	Redstone Water & Sanitation District		Redstone	Pitkin	Improvement/Expansion of Water Treatment Facility	\$125,000	360	Gov
142290D	Rico, Town of		Rico	Dolores	New Water Treatment Facility; Improvement/Expansion of Water Treatment Facility; Construction or Rehabilitation of Distribution and/or Transmission Lines	\$3,000,000	350	Gov
160420D	Ridgewood Water District		Woodland Park	Teller	Consolidation of Water Treatment Facilities; Construction or Rehabilitation of Distribution and/or Transmission Lines; Water Supply Facilities	\$1,200,000	200	Gov
142310D	Ridgway, Town of		Ridgway	Ouray	Construction or Rehabilitation of Distribution and/or Transmission Lines; Water Storage Facilities; Water Meters; Green Infrastructure	\$5,150,000	950	Gov
142320D	Rifle, City of		Rifle	Garfield	New Water Treatment Facilities; Improvement/Expansion of Water Treatment Facility; Consolidation of Water Treatment Facilities; Connection to a New or Existing Water Treatment Facility; Construction or Rehabilitation of Distribution and/or Transmission Lines; Water Storage Facilities; Water Supply Facilities	\$75,000,000	9,744	Gov
170320D	Riverside Water Company		Swink	Otero	Improvement/Expansion of Water Treatment Facility; Construction or Rehabilitation of Distribution and/or Transmission Lines; Water Storage Facilities; Water Supply Facilities; Water Meters	\$75,000	120	PNFP
143070D	Rock Creek Mesa Water District		Colorado Springs	El Paso	Improvement/Expansion of Water Treatment Facility	\$1,151,000	696	Gov
142340D	Rockvale, Town of		Rockvale	Fremont	Improvement/Expansion of Water Treatment Facility; Connection to a New or Existing Water Treatment Facility; Construction or Rehabilitation of Distribution and/or Transmission Lines; Water Storage Facilities; Water Supply Facilities; Water Meters; Source Water Protection Plan; Green Infrastructure	\$1,065,000	494	Gov
142350D	Rocky Ford, City of		Rocky Ford	Otero	Construction or Rehabilitation of Distribution and/or Transmission Lines; Water Supply Facilities	\$2,250,000	3,920	Gov
143520D	Rosewood Hills Property & Homeowners Association		Woodland Park	Teller	Improvement/Expansion of Water Treatment Facility; Consolidation of Water Treatment Facilities; Construction or Rehabilitation of Distribution and/or Transmission Lines; Water Storage Facilities; Water Supply Facilities; Source Water Protection Plan	\$1,900,000	150	PNFP
142360D	Round Mountain Water & Sanitation District		Westcliffe	Custer	New Water Treatment Facilities; Improvement/Expansion of Water Treatment Facility; Construction or Rehabilitation of Distribution and/or Transmission Lines; Water Storage Facilities; Water Supply Facilities; Water Meters	\$2,000,000	1,200	Gov
142370D	Routt County	Community of Phippsburg	Steamboat Springs	Routt	Construction or Rehabilitation of Distribution and/or Transmission Lines	\$350,000	220	Gov
142380D	Routt County	Unincorporated Community of Hahn's Peak	Steamboat Springs	Routt	New Water Treatment Facilities; Connection to a New or Existing Water Treatment Facility; Construction or Rehabilitation of Distribution and/or Transmission Lines; Water Storage Facilities; Water Supply Facilities	\$2,000,000	200	Gov
142390D	Roxborough Water & Sanitation District		Littleton	Douglas; Jefferson	New Water Treatment Facilities; Connection to a New or Existing Water Treatment Facility; Construction or Rehabilitation of Distribution and/or Transmission Lines	\$49,500,000	8,900	Gov
142400D	Rye, Town of		Rye	Pueblo	Construction or Rehabilitation of Distribution and/or Transmission Lines; Water Storage Facilities; Water Supply Facilities; Source Water Protection Plan	\$2,060,000	153	Gov
142410D	Saguache, Town of		Saguache	Saguache	Water Storage Facilities; Water Supply Facilities; Water Meters	\$2,500,000	485	Gov

Project Number	Entity	Project Name	Project City	Project County	Project Description	Project Cost	Population	Entity Type
142420D	Salida, City of		Salida	Chaffee	Improvement/Expansion of Water Treatment Facility; Consolidation of Water Treatment Facilities; Construction or Rehabilitation of Distribution and/or Transmission Lines; Water Meters; Source Water Protection Plan; Green Infrastructure	\$9,700,000	5,400	Gov
142430D	San Juan River Village Metropolitan District		Pagosa Springs	Archuleta	Improvement/Expansion of Water Treatment Facility; Construction or Rehabilitation of Distribution and/or Transmission Lines; Water Storage Facilities	\$950,000	500	Gov
142440D	San Luis Water & Sanitation District		San Luis	Costilla	Water Supply Facilities	\$800,000	629	Gov
170330D	Santa Fe Trail Ranch Metropolitan District		Trinidad	Las Animas	Construction or Rehabilitation of Distribution and/or Transmission Lines	\$50,000	450	Gov
142450D	Security Water District		Colorado Springs	El Paso	New Water Treatment Facilities; Construction or Rehabilitation of Distribution and/or Transmission Lines; Water Storage Facilities; Water Supply Facilities; Green Infrastructure	\$15,684,000	19,300	Gov
142460D	Sedalia Water & Sanitation District		Sedalia	Douglas	New Water Treatment Facilities; Construction or Rehabilitation of Distribution and/or Transmission Lines; Water Storage Facilities; Water Supply Facilities; Water Meters	\$3,520,000	215	Gov
100110D	Sedgwick, Town of		Sedgwick	Sedgwick	Improvement/Expansion of Water Treatment Facility; Connection to a New or Existing Water Treatment Facility; Construction or Rehabilitation of Distribution and/or Transmission Lines	\$569,000	183	Gov
160430D	Seibert, Town of		Seibert	Kit Carson	New Water Treatment Facilities; Improvement/Expansion of Water Treatment Facility; Construction or Rehabilitation of Distribution and/or Transmission Lines; Water Storage Facilities; Water Supply Facilities; Water Meters; Source Water Protection Plan; Green Infrastructure	\$1,120,000	182	Gov
142490D	Shadow Mountain Village Local Improvement District		Craig	Moffat	Construction or Rehabilitation of Distribution and/or Transmission Lines	\$675,510	704	Gov
170410D	Shawnee Water Consumers Association		Shawnee	Park	Water Supply Facilities; Source Water Protection Plan	\$500,000	61	PNFP
143080D	Sheridan Lake Water District		Sheridan Lake	Kiowa	Improvement/Expansion of Water Treatment Facility; Connection to a New or Existing Water Treatment Facility; Construction or Rehabilitation of Distribution and/or Transmission Lines; Water Storage Facilities; Water Supply Facilities; Water Meters; Source Water Protection Plan; Green Infrastructure	\$1,112,000	88	Gov
142500D	Silver Heights Water & Sanitation District		Castle Rock	Douglas	Water Meters	\$45,000	500	Gov
142510D	Silver Plume, Town of		Silver Plume	Clear Creek	Improvement/Expansion of Water Treatment Facility; Construction or Rehabilitation of Distribution and/or Transmission Lines; Water Storage Facilities; Water Supply Facilities; Water Meters; Source Water Protection Plan; Green Infrastructure	\$360,000	169	Gov
142520D	Silverton, Town of		Silverton	San Juan	Improvement/Expansion of Water Treatment Facility; Construction or Rehabilitation of Distribution and/or Transmission Lines; Water Storage Facilities; Water Supply Facilities	\$3,000,000	550	Gov
132320D	Simla, Town of		Simla	Elbert	Improvement/Expansion of Water Treatment Facility; Connection to a New or Existing Water Treatment Facility; Construction or Rehabilitation of Distribution and/or Transmission Lines; Water Storage Facilities; Water Supply Facilities; Water Meters; Source Water Protection Plan; Green Infrastructure	\$340,000	618	Gov
160440D	Snowmass Water & Sanitation District		Snowmass Village	Pitkin	Improvement/Expansion of Water Treatment Facility; Construction or Rehabilitation of Distribution and/or Transmission Lines; Water Supply Facilities	\$29,000,000	6,000	Gov

Project Number	Entity	Project Name	Project City	Project County	Project Description	Project Cost	Population	Entity Type
170420D	Somerset Water & Sanitation District		Somerset	Gunnison	Improvement/Expansion of Water Treatment Facility; Construction or Rehabilitation of Distribution and/or Transmission Lines; Water Storage Facilities; Water Supply Facilities; Water Meters	\$1,000,000	100	Gov
160450D	South Fork, Town of		South Fork	Rio Grande	New Water Treatment Facilities; Connection to a New or Existing Water Treatment Facility; Construction or Rehabilitation of Distribution and/or Transmission Lines; Water Storage Facilities; Water Supply Facilities; Water Meters; Source Water Protection Plan	\$18,688,151	390	Gov
142560D	South Sheridan Water, Sanitary Sewer & Storm Drainage District		Greenwood Village	Jefferson	Construction or Rehabilitation of Distribution and/or Transmission Lines; Water Meters	\$1,985,245	2,465	Gov
143450D	South Swink Water Company		Swink	Otero	New Water Treatment Facilities; Improvement/Expansion of Water Treatment Facility; Consolidation of Water Treatment Facilities; Connection to a New or Existing Water Treatment Facility; Construction or Rehabilitation of Distribution and/or Transmission Lines; Water Storage Facilities; Water Supply Facilities; Water Meters; Source Water Protection Plan	\$5,041,000	610	PNFP
143380D	Spanish Peaks Landowners Association		Aguilar	Las Animas	Improvement/Expansion of Water Treatment Facility; Construction or Rehabilitation of Distribution and/or Transmission Lines; Water Supply Facilities	\$100,000	120	PNFP
142570D	Spring Canyon Water & Sanitation District		Fort Collins	Larimer	Construction or Rehabilitation of Distribution and/or Transmission Lines; Water Meters	\$670,000	1,500	Gov
142580D	Springfield, Town of		Springfield	Baca	New Water Treatment Facilities; Construction or Rehabilitation of Distribution and/or Transmission Lines; Water Supply Facilities; Green Infrastructure	\$2,250,000	1,394	Gov
961450D	St. Charles Mesa Water District		Pueblo	Pueblo	Connection to a New or Existing Water Treatment Facility; Construction or Rehabilitation of Distribution and/or Transmission Lines; Water Meters	\$1,163,587	9,556	Gov
132330D	St. Mary's Glacier Water & Sanitation District		St Mary's Glacier	Clear Creek	Construction or Rehabilitation of Distribution and/or Transmission Lines; Water Storage Facilities; Water Supply Facilities; Water Meters	\$9,800,000	471	Gov
170340D	Starkville, Town of		Starkville	Las Animas	Improvement/Expansion of Water Treatment Facility; Construction or Rehabilitation of Distribution and/or Transmission Lines; Water Storage Facilities; Water Meters; Source Water Protection Plan; Green Infrastructure	\$400,000	39	Gov
170350D	Steamboat Lake Water & Sanitation District		Clark	Routt	Construction or Rehabilitation of Distribution and/or Transmission Lines; Water Storage Facilities; Water Meters	\$750,000	300	Gov
142610D	Steamboat Springs, City of		Steamboat Springs	Routt	Improvement/Expansion of Water Treatment Facility; Construction or Rehabilitation of Distribution and/or Transmission Lines; Water Storage Facilities; Water Supply Facilities	\$11,269,120	9,950	Gov
142620D	Sterling, City of		Sterling	Logan	Construction or Rehabilitation of Distribution and/or Transmission Lines; Water Storage Facilities; Water Supply Facilities; Source Water Protection Plan	\$35,000,000	15,500	Gov
142640D	Strasburg Sanitation & Water District		Strasburg	Adams	New Water Treatment Facilities; Improvement/Expansion of Water Treatment Facility; Water Supply Facilities; Green Infrastructure	\$11,000,000	1,754	Gov
170360D	Stratmoor Hills Water District		Colorado Springs	El Paso	New Water Treatment Facility; Connection to a New or Existing Water Treatment Facility; Water Storage Facilities; Water Supply Facilities; Water Meters	\$3,950,000	6,700	Gov
142650D	Stratton, Town of		Stratton	Kit Carson	New Water Treatment Facilities; Improvement/Expansion of Water Treatment Facility; Construction or Rehabilitation of Distribution and/or Transmission Lines; Water Storage Facilities; Water Supply Facilities; Water Meters; Source Water Protection Plan; Green Infrastructure	\$295,000	662	Gov
150080D	Stucker Mesa Domestic Water Company		Paonia	Delta	New Water Treatment Facilities; Construction or Rehabilitation of Distribution and/or Transmission Lines; Water Storage Facilities; Water Supply Facilities	\$650,000	34	PNFP

Project Number	Entity	Project Name	Project City	Project County	Project Description	Project Cost	Population	Entity Type
142660D	Sugar City, Town of		Sugar City	Crowley	Improvement/Expansion of Water Treatment Facility; Construction or Rehabilitation of Distribution and/or Transmission Lines; Water Storage Facilities; Water Supply Facilities; Water Meters; Green Infrastructure	\$725,000	244	Gov
150130D	Sunset Lake Summer Home Improvement Association		Sunset Lake, Grand Mesa	Mesa	Improvement/Expansion of Water Treatment Facility; Construction or Rehabilitation of Distribution and/or Transmission Lines; Water Supply Facilities; Source Water Protection Plan	\$490,000	32	PNFP
170010D	Sunshine Mesa Domestic Water Company		Hotchkiss	Delta	New Water Treatment Facility; Improvement/Expansion of Water Treatment Facility; Construction or Rehabilitation of Distribution and/or Transmission Lines; Water Storage Facilities; Water Supply Facilities	\$1,000,000	96	PNFP
142670D	Superior Metropolitan District No. 1	Superior, Town of	Superior	Boulder	Improvement/Expansion of Water Treatment Facility; Construction or Rehabilitation of Distribution and/or Transmission Lines	\$5,908,000	12,500	Gov
142690D	Swink, Town of		Swink	Otero	New Water Treatment Facilities; Improvement/Expansion of Water Treatment Facility; Construction or Rehabilitation of Distribution and/or Transmission Lines; Water Storage Facilities; Water Supply Facilities; Water Meters; Source Water Protection Plan; Green Infrastructure	\$390,000	617	Gov
142700D	Tabernash Meadows Water & Sanitation District		Tabernash	Grand	Connection to a New or Existing Water Treatment Facility; Water Supply Facilities	\$1,800,000	462	Gov
142710D	Teller County Water & Sanitation District No. 1		Woodland Park	Teller	Improvement/Expansion of Water Treatment Facility; Construction or Rehabilitation of Distribution and/or Transmission Lines; Water Supply Facilities; Water Meters; Green Infrastructure	\$1,255,000	680	Gov
170380D	Telluride Pines Homeowners Association		Telluride	San Miguel	Improvement/Expansion of Water Treatment Facility; Water Supply Facilities; Construction or Rehabilitation of Distribution and/or Transmission Lines	\$1,000,000	25	PNFP
142720D	Telluride, Town of		Telluride	San Miguel	Improvement/Expansion of Water Treatment Facility; Construction or Rehabilitation of Distribution and/or Transmission Lines; Water Storage Facilities; Water Meters; Source Water Protection Plan	\$6,353,000	7,900	Gov
160460D	Three Mile Trailer Park		Glenwood Springs	Garfield	Improvement/Expansion of Water Treatment Facility; Construction or Rehabilitation of Distribution and/or Transmission Lines; Water Meters	\$60,000	50	PNFP
160470D	Thunderbird Water & Sanitation District		Sedalia	Douglas	New Water Treatment Facilities; Connection to a New or Existing Water Treatment Facility; Construction or Rehabilitation of Distribution and/or Transmission Lines; Water Supply Facilities; Water Meters	\$995,000	475	Gov
142740D	Timbers Water & Sanitation District		Steamboat Springs	Routt	Water Supply Facilities; Water Meters	\$90,000	200	Gov
150090D	Todd Creek Village Metropolitan District		Brighton	Adams	Improvement/Expansion of Water Treatment Facility; Construction or Rehabilitation of Distribution and/or Transmission Lines; Water Storage Facilities	\$4,700,000	4,000	Gov
160480D	Tranquil Acres Water Supply, Inc.		Woodland Park	Teller	Improvement/Expansion of Water Treatment Facility; Construction or Rehabilitation of Distribution and/or Transmission Lines; Water Storage Facilities; Water Supply Facilities; Source Water Protection Plan	\$500,000	350	PNFP
090430D	Tree Haus Metropolitan District		Steamboat Springs	Routt	Construction or Rehabilitation of Distribution and/or Transmission Lines; Water Meters; Source Water Protection Plan	\$310,000	300	Gov
132430D	Tri-County Water Conservancy District		Ridgway	Ouray	New Regional Water Treatment Facility; Consolidation of Water Treatment Facilities; Construction or Rehabilitation of Distribution and/or Transmission Lines; Water Storage Facilities	\$9,900,000	18,000	Gov
142750D	Trinidad, City of		Trinidad	Las Animas	Improvement/Expansion of Water Treatment Facility; Construction or Rehabilitation of Distribution and/or Transmission Lines; Water Storage Facilities; Water Meters	\$21,762,200	10,000	Gov

Project Number	Entity	Project Name	Project City	Project County	Project Description	Project Cost	Population	Entity Type
170370D	Triview Metropolitan District		Monument	El Paso	New Water Treatment Facilities; Improvement/Expansion of Water Treatment Facility; Construction or Rehabilitation of Distribution and/or Transmission Lines; Water Storage Facilities; Water Supply Facilities; Source Water Protection Plan; Green Infrastructure	\$5,400,000	3,120	Gov
142770D	Two Buttes, Town of		Two Buttes	Baca	New Water Treatment Facilities; Improvement/Expansion of Water Treatment Facility; Construction or Rehabilitation of Distribution and/or Transmission Lines; Water Storage Facilities; Water Supply Facilities; Water Meters; Source Water Protection Plan; Green Infrastructure	\$1,380,000	43	Gov
142780D	Two Rivers Metropolitan District		Glenwood Springs	Eagle	Improvement/Expansion of Water Treatment Facility; Construction or Rehabilitation of Distribution and/or Transmission Lines; Water Supply Facilities; Water Meters	\$427,000	325	Gov
142790D	Upper Eagle Regional Water Authority		Avon, Edwards	Eagle	Improvement/Expansion of Water Treatment Facility; Water Storage Facilities; Water Supply Facilities	\$2,119,060	18,581	Gov
143160D	Ute Heights Homeowners Association	Ute Heights Community Water System	Salida	Chaffee	Improvement/Expansion of Water Treatment Facility; Construction or Rehabilitation of Distribution and/or Transmission Lines; Water Storage Facilities; Water Supply Facilities; Water Meters	\$777,000	70	PNFP
142800D	Victor, City of		Victor	Teller	Construction or Rehabilitation of Distribution and/or Transmission Lines; Water Storage Facilities; Water Meters; Source Water Protection Plan	\$2,950,000	400	Gov
142810D	Vilas, Town of		Vilas	Baca	New Water Treatment Facilities; Improvement/Expansion of Water Treatment Facility; Construction or Rehabilitation of Distribution and/or Transmission Lines; Water Storage Facilities; Water Supply Facilities; Water Meters; Source Water Protection Plan; Green Infrastructure	\$270,000	110	Gov
142820D	Vona, Town of		Vona	Kit Carson	Improvement/Expansion of Water Treatment Facility; Construction or Rehabilitation of Distribution and/or Transmission Lines; Water Storage Facilities; Water Supply Facilities; Water Meters; Source Water Protection Plan; Green Infrastructure	\$1,510,000	107	Gov
143470D	Vroman Water Company		Manzanola	Otero	Improvement/Expansion of Water Treatment Facility; Water Storage Facilities; Green Infrastructure	\$380,000	125	PNFP
142830D	W/J Metropolitan District		Woody Creek	Pitkin	New Water Treatment Facilities; Construction or Rehabilitation of Distribution and/or Transmission Lines	\$830,000	250	Gov
961150D	Walden, Town of		Walden	Jackson	Improvement/Expansion of Water Treatment Facility; Water Storage Facilities; Green Infrastructure	\$1,900,000	590	Gov
142840D	Walsenburg, City of		Walsenburg	Huerfano	Improvement/Expansion of Water Treatment Facility; Connection to a New or Existing Water Treatment Facility; Construction or Rehabilitation of Distribution and/or Transmission Lines; Water Storage Facilities; Water Supply Facilities; Water Meters; Source Water Protection Plan; Green Infrastructure	\$4,780,000	2,926	Gov
142850D	Walsh, Town of		Walsh	Baca	New Water Treatment Facilities; Consolidation of Water Treatment Facilities; Construction or Rehabilitation of Distribution and/or Transmission Lines; Water Supply Facilities	\$1,600,000	522	Gov
150140D	Wattenberg Improvement Association		Fort Lupton	Weld	Improvement/Expansion of Water Treatment Facility; Construction or Rehabilitation of Distribution and/or Transmission Lines; Water Supply Facilities; Water Meters	\$1,000,000	245	PNFP
142870D	Wellington, Town of		Wellington	Larimer	Improvement/Expansion of Water Treatment Facility; Connection to a New or Existing Water Treatment Facility; Construction or Rehabilitation of Distribution and/or Transmission Lines; Water Storage Facilities; Water Supply Facilities; Water Meters; Source Water Protection Plan	\$21,000,000	7,500	Gov

Project Number	Entity	Project Name	Project City	Project County	Project Description	Project Cost	Population	Entity Type
160490D	West Grand Valley Water Company		Rocky Ford	Otero	Improvement/Expansion of Water Treatment Facility; Consolidation of Water Treatment Facilities; Connection to a New or Existing Water Treatment Facility; Construction or Rehabilitation of Distribution and/or Transmission Lines; Water Storage Facilities; Water Supply Facilities; Water Meters	\$1,200,000	120	PNFP
142880D	Westminster, City of		Westminster	Adams; Jefferson	New Water Treatment Facilities; Improvement/Expansion of Water Treatment Facility; Construction or Rehabilitation of Distribution and/or Transmission Lines; Water Storage Facilities; Water Supply Facilities; Water Meters; Source Water Protection Plan	\$945,648,980	156,000	Gov
142890D	Westwood Lakes Water District		Woodland Park	Teller	Construction or Rehabilitation of Distribution and/or Transmission Lines	\$650,000	378	Gov
142900D	Widefield Water & Sanitation District		Colorado Springs	El Paso	New Water Treatment Facilities; Construction or Rehabilitation of Distribution and/or Transmission Lines; Water Storage Facilities; Water Supply Facilities; Green Infrastructure	\$19,075,000	18,000	Gov
090560D	Wiggins, Town of		Wiggins	Morgan	New Water Treatment Facilities; Construction or Rehabilitation of Distribution and/or Transmission Lines; Water Storage Facilities; Water Supply Facilities	\$5,824,600	900	Gov
142910D	Wiley, Town of		Wiley	Prowers	Improvement/Expansion of Water Treatment Facility; Construction or Rehabilitation of Distribution and/or Transmission Lines; Water Storage Facilities; Water Supply Facilities; Water Meters	\$400,000	394	Gov
142920D	Williamsburg, Town of		Williamsburg	Fremont	Construction or Rehabilitation of Distribution and/or Transmission Lines; Water Supply Facilities; Water Meters; Green Infrastructure	\$1,000,000	659	Gov
142940D	Windsor, Town of		Windsor	Weld	Consolidation of Water Treatment Facilities; Construction or Rehabilitation of Distribution and/or Transmission Lines	\$32,475,000	23,900	Gov
142950D	Winter Park Water & Sanitation District		Winter Park	Grand	Construction or Rehabilitation of Distribution and/or Transmission Lines; Water Storage Facilities; Water Supply Facilities	\$4,300,000	6,000	Gov
142960D	Woodland Park, City of		Woodland Park	Teller	Construction or Rehabilitation of Distribution and/or Transmission Lines; Water Meters	\$6,500,000	8,500	Gov
142970D	Woodmen Hills Metropolitan District		Falcon	El Paso	Improvement/Expansion of Water Treatment Facility; Water Storage Facilities; Water Supply Facilities	\$3,850,000	8,690	Gov
142980D	Wray, City of		Wray	Yuma	Improvement/Expansion of Water Treatment Facility; Connection to a New or Existing Water Treatment Facility; Construction or Rehabilitation of Distribution and/or Transmission Lines; Water Storage Facilities	\$2,464,000	2,343	Gov
142990D	Yamna Valley Housing Authority	Fish Creek Mobile Home Park	Steamboat Springs	Routt	Construction or Rehabilitation of Distribution and/or Transmission Lines	\$500,000	158	Gov
143000D	Yampa, Town of		Yampa	Routt	Improvement/Expansion of Water Treatment Facility; Construction or Rehabilitation of Distribution and/or Transmission Lines; Water Storage Facilities; Source Water Protection Plan	\$5,387,856	437	Gov
160500D	YMCA Snow Mountain Ranch		Granby	Grand	Improvement/Expansion of Water Treatment Facility; Connection to a New or Existing Water Treatment Facility; Construction or Rehabilitation of Distribution and/or Transmission Lines; Water Storage Facilities; Water Supply Facilities; Water Meters; Source Water Protection Plan	\$1,705,000	2,700	PNFP
143010D	Yuma, City of		Yuma	Yuma	Improvement/Expansion of Water Treatment Facility; Construction or Rehabilitation of Distribution and/or Transmission Lines; Water Storage Facilities; Water Meters; Green Infrastructure	\$8,250,000	4,049	Gov
					Total:	\$5,882,665,642		

Project Number	Pts*	• Facility	County	PWS ID#	Рор	Estimated Project Cost	Approved Loan Amount	DAC*	Term (Yrs)	Loan Type	Interest Rate	Green Amount	Categories 1,2,3, or 4	Project Description
143020D	270	Antonito, Town of	Conejos	CO0111100	781	\$4,678,000_	\$1,027,270	Y	30	DL	0.00%	-		Improvement/Expansion of Water Treatment Facility; Consolidation of Water Treatment Facilities; Construction or Rehabilitation of Distribution and/or Transmission Lines; Water Storage Facilities; Water
							\$2,372,730	Y	NA	DL	PF			Supply Facilities; Source Water Protection Plan
141030D	235	5 Fowler, Town of	Otero	CO0021571	1,163	\$3,068,000		Υ						New Water Treatment Facilities; Construction or Rehabilitation of Distribution and/or Transmission Lines; Water Storage Facilities; Water Supply Facilities
140320D	120) Buena Vista, Town of	Chaffee	CO0108300	2,600	\$5,160,000		Y						New Water Treatment Facilities; Improvement/Expansion of Water Treatment Facility; Connection to a New or Existing Water Treatment Facility; Construction or Rehabilitation of Distribution and/or Transmission Lines; Water Storage Facilities; Water Supply Facilities; Water Meters; Source Water Protection Plan
960070D	165	5 Bennett, Town of	Adams	CO0101020	2,400	\$2,500,000	\$2,500,000	N	20	DL	2.00%			New Water Treatment Facility; Connection to a New or Existing Water Treatment Facility; Construction or Rehabilitation of Distribution and/or Transmission Lines; Water Storage Facilities; Water Supply Facilities; Water Meters; Source Water Protection Plan; Green Project
090045D	45	Granby, Town of (Morraine Park)	Grand	CO0125321	550	\$741,524	\$741,524	Y	NA	DL	PF			Construction or Rehabilitation of Distribution and/or Transmission Lines
090560D	225	i Wiggins, Town of	Morgan	CO0144035	900	\$5,824,600		Υ						New Water Treatment Facilities; Construction or Rehabilitation of Distribution and/or Transmission Lines; Water Storage Facilities; Water Supply Facilities
130350D	210) Aguilar, Town of	Las Animas	CO0136100	492	\$17,000,000		Υ						New Water Treatment Facilities; Construction or Rehabilitation of Distribution and/or Transmission Lines; Water Storage Facilities; Water Supply Facilities; Water Meters
160450D	210) South Fork, Town of	Rio Grande	· NA	390	\$18,688,151		Y						New Water Treatment Facilities; Connection to a New or Existing Water Treatment Facility; Construction or Rehabilitation of Distribution and/or Transmission Lines; Water Storage Facilities; Water Supply Facilities; Water Meters; Source Water Protection Plan
132330D	190	St. Mary's Glacier Water & Sanitation District	Clear Creek	CO0110040	471	\$9,800,000		Υ						Construction or Rehabilitation of Distribution and/or Transmission Lines; Water Storage Facilities; Water Supply Facilities; Water Meters

Project Number	Pts*	Facility	County	PWS ID#	Рор	Estimated Project Cost	Approved Loan Amount	DAC*	Term (Yrs)	Loan Type	Interest Rate	Green Amoun	Green C; B*	Categories 1,2,3, or 4	Project Description
170010D	190	Sunshine Mesa Domestic Water Company	Delta	CO0115725	96	\$1,000,000		Υ							New Water Treatment Facility; Improvement/Expansion of Water Treatment Facility; Construction or Rehabilitation of Distribution and/or Transmission Lines; Water Storage Facilities; Water Supply Facilities
160180D	185	Divide South Water User's Association & Ditch Company	Teller	CO0160275	50	\$44,500		Υ							Improvement/Expansion of Water Treatment Facility; Water Storage Facilities; Water Supply Facilities
143450D	180	South Swink Water Company	Otero	CO0145690	610	\$5,041,000		Y							New Water Treatment Facilities; Improvement/Expansion of Water Treatment Facility; Consolidation of Water Treatment Facilities; Connection to a New or Existing Water Treatment Facility; Construction or Rehabilitation of Distribution and/or Transmission Lines; Water Storage Facilities; Water Supply Facilities; Water Meters; Source Water Protection Plan
142420D	155	Salida, City of	Chaffee	CO0108700	5400	\$2,400,000	\$1,505,000	Y	20	DL	1.00%				Improvement/expansion of Water Treatment Facility; Construction or Rehabilitation of Distribution and/or Transmission Lines; Water Meters; Green Infrastructure; Source Water Protection Plan
160190D	175	Eleven Mile Ranch Association HOA	Park	CO0247017	77	\$70,000		N							Improvement/Expansion of Water Treatment Facility; Construction or Rehabilitation of Distribution and/or Transmission Lines
130070D	165	Costilla County for Garcia Domestic Water System	Costilla	CO0112700	100	\$200,000	\$270,293	Y	NA		PF				New Water Treatment Facilities; Improvement/Expansion of Water Treatment Plant; Construction or Rehabilitation of Distribution and/or Transmission Lines; Water Storage Facilities; Water Supply Facilities; Water Meters
160270D	165	Inverness Water & Sanitation District	Arapahoe; Douglas	CO0203012	10,000	\$13,100,000		N							Construction or Rehabilitation of Distribution and/or Transmission Lines; Water Storage Facilities; Water Supply Facilities; Water Meters
142450D	165	Security Water District	El Paso	CO0121775	19,300	\$15,684,000		N							New Water Treatment Facilities; Construction or Rehabilitation of Distribution and/or Transmission Lines; Water Storage Facilities; Water Supply Facilities; Green Infrastructure
142490D	165	Shadow Mountain Village Local Improvement District	Moffat	CO0141188	534	\$675,510	\$599,427	N	NA		PF				Construction or Rehabilitation of Distribution and/or Transmission Lines
150140D	165	Wattenberg Improvement Association	Weld	CO0162833	245	\$1,000,000		Υ							Improvement/Expansion of Water Treatment Facility; Construction or Rehabilitation of Distribution and/or Transmission Lines; Water Supply Facilities; Water Meters

Project Number	Pts*	Facility	County	PWS ID#	Рор	Estimated Project Cost	Approved Loan Amount	DAC* Term Lo (Yrs) Ty	an Interest pe Rate	Green Amount	Green C; B*	Categories 1,2,3, or 4	Project Description
143080D	155	Sheridan Lake Water District	Kiowa	CO0131800	88	\$1,112,000		Υ					Improvement/Expansion of Water Treatment Facility; Connection to a New or Existing Water Treatment Facility; Construction or Rehabilitation of Distribution and/or Transmission Lines; Water Storage Facilities; Water Supply Facilities; Water Meters; Source Water Protection Plan; Green Infrastructure
143270D	145	Park Water Company	Jefferson	CO0130115	100	\$70,000		Υ					Construction or Rehabilitation of Distribution and/or Transmission Lines
170320D	145	Riverside Water Company	Otero	CO0145570	120	\$75,000		Y					Improvement/Expansion of Water Treatment Facility; Construction or Rehabilitation of Distribution and/or Transmission Lines; Water Storage Facilities; Water Supply Facilities; Water Meters
150120D	140	Ponderosa Retreat & Conference Center	Douglas	CO0118050	634	\$4,200,000		N					New Water Treatment Facilities; Construction or Rehabilitation of Distribution and/or Transmission Lines; Water Storage Facilities; Water Supply Facilities; Water Meters
143070D	140	Rock Creek Mesa Water District	El Paso	CO121725	696	\$1,151,000		Υ					Improvement/Expansion of Water Treatment Facility
170020D	135	Blue River Valley Ranch Lakes	Summit	CO0159005	130	\$1,500,000		N					Improvement/Expansion of Water Treatment Facility; Construction or Rehabilitation of Distribution and/or Transmission Lines; Water Storage Facilities; Water Supply Facilities; Water Meters
170030D	135	Brighton, City of	Adams; Weld	NA	36,000	\$94,000,000		N					New Water Treatment Facility; Improvement/Expansion of Water Treatment Facility; Water Storage Facilities; Water Supply Facilities; Water Meters
141050D	135	Fraser, Town of	Grand	CO0125288	1,153	\$21,100,000		Υ		\$600,000	В	1,2,3,4	New Water Treatment Facilities; Improvement/Expansion of Water Treatment Facility; Connection to a New or Existing Water Treatment Facility; Construction or Rehabilitation of Distribution and/or Transmission Lines; Water Storage Facilities; Water Supply Facilities; Water Meters; Source Water Protection Plan; Green Infrastructure
142230D	135	Pueblo West Metropolitan District	Pueblo	CO0151650	35,000	\$16,470,000		N					Improvement/Expansion of Water Treatment Facility; Water Storage Facilities; Water Meters; Green Infrastructure
170330D	135	Santa Fe Trail Ranch Metropolitan District	Las Animas	CO0136700	450	\$50,000		N					Construction or Rehabilitation of Distribution and/or Transmission Lines
060160D	130	Edgewater, City of	Jefferson	CO0130237	5,407	\$3,300,000	\$2,000,00	00 N 20 E	2.00%				Improvement/Expansion of Water Treatment Facility; Construction or Rehabilitation of Distribution and/or Transmission Lines; Water Meters

Project Number	Pts*	Facility	County	PWS ID#	Pop	Estimated Project Cost		DAC* Ter		-		Green C; B*	Categories 1,2,3, or 4	Project Description
131330D	130	Haxtun, Town of	Phillips	CO0148001	952	\$2,325,000		Υ						Construction or Rehabilitation of Distribution and/or Transmission Lines; Green Infrastructure
141440D	130	La Plata West Water Authority	La Plata	CO0134466	850	\$7,900,000		N						Connection to a New or Existing Water Treatment Facility; Construction or Rehabilitation of Distribution and/or Transmission Lines; Water Storage Facilities; Water Meters; Green Infrastructure
100110D	130	Sedgwick, Town of	Sedgwick	CO0158010	183	\$569,000		Y						Improvement/Expansion of Water Treatment Facility; Connection to a New or Existing Water Treatment Facility; Construction or Rehabilitation of Distribution and/or Transmission Lines
140257D	125	Spring Canyon Water & Sanitation District	Larimer	CO0135721	1,500	\$5,500,000	\$2,000,000	N 20	D	2.00%	6			Improvement/Expansion of Water Treatment Facility; Consolidation of Water Treatment Facilities; Water Storage Facilities; Water Supply Facilities
140520D	120	Craig, City of	Moffat	CO0141188	9,500	\$2,000,000		N						Construction or Rehabilitation of Distribution and/or Transmission Lines; Water Storage Facilities
160350D	120	Patterson Valley Water Company	Otero	CO0145540	150	\$3,100,000		Υ						Improvement/Expansion of Water Treatment Facility; Construction or Rehabilitation of Distribution and/or Transmission Lines; Water Storage Facilities
140270D	115	Branson, Town of	Las Animas	CO0136300	65	\$1,020,000		Υ						Improvement/Expansion of Water Treatment Facility; Construction or Rehabilitation of Distribution and/or Transmission Lines; Water Supply Facilities
143100D	115	Denver Southeast Suburban Water & Sanitation District	Douglas	CO0118025	10,421	\$11,004,500	\$14,250,066	N 20	L	2.07%	6			Improvement/Expansion of Water Treatment Plant; Construction or Rehabilitation of Distribution and/or Transmission Lines; Water Supply Facilities
170180D	115	Hudson, Town of	Weld	CO0162359	2,400	\$3,900,000		N						Improvement/Expansion of Water Treatment Facility; Construction or Rehabilitation of Distribution and/or Transmission Lines; Water Supply Facilities
141770D	115	Milliken, Town of	Weld	CO0162511	5,900	\$25,700,000		N						New Water Treatment Facilities; Improvement/Expansion of Water Treatment Facility; Consolidation of Water Treatment Facilities; Construction or Rehabilitation of Distribution and/or Transmission Lines; Water Storage Facilities; Water Supply Facilities; Water Meters
141970D	115	Oak Creek, Town of	Routt	CO0154566	884	\$9,905,000		Υ						Improvement/Expansion of Water Treatment Facility; Construction or Rehabilitation of Distribution and/or Transmission Lines; Water Storage Facilities; Water Supply Facilities; Water Meters

Project Number	Pts*	Facility	County	PWS ID#	Pop	Estimated Project Cost	Approved Loan Amount	DAC* Te	erm Loar rs) Type	n Interes e Rate	st Green Am	ount Green C; B*	Categories 1,2,3, or 4	Project Description
170360D	115	Stratmoor Hills Water District	El Paso	CO0121800	6,700	\$3,950,000		Υ						New Water Treatment Facility; Connection to a New or Existing Water Treatment Facility; Water Storage Facilities; Water Supply Facilities; Water Meters
160490D	115	West Grand Valley Water Company	Otero	CO0145810	120	\$1,200,000		Y						Improvement/Expansion of Water Treatment Facility; Consolidation of Water Treatment Facilities; Connection to a New or Existing Water Treatment Facility; Construction or Rehabilitation of Distribution and/or Transmission Lines; Water Storage Facilities; Water Supply Facilities; Water Meters
130630D	110	Buffalo Creek Water District	Jefferson	CO0130015	125	\$2,667,000		N						Improvement/Expansion of Water Treatment Facility; Construction or Rehabilitation of Distribution and/or Transmission Lines; Water Storage Facilities; Water Supply Facilities; Water Meters; Source Water Protection Plan
160300D	110	Mill Creek Park Water Improvement Association	Clear Creek	CO0210017	100	\$1,280,000		N						Improvement/Expansion of Water Treatment Facility; Construction or Rehabilitation of Distribution and/or Transmission Lines; Water Supply Facilities
142020D	110	Ordway, Town of	Crowley	CO0113700	1,025	\$1,900,000		Υ						Improvement/Expansion of Water Treatment Facility; Connection to a New or Existing Water Treatment Facility; Construction or Rehabilitation of Distribution and/or Transmission Lines; Water Storage Facilities; Water Supply Facilities; Water Meters; Source Water Protection Plan; Green Infrastructure
142990D	110	Yampa Valley Housing Authority Fish Creek Mobile Home Park	Routt		158	\$500,000	\$986,750	0 Y 2	20 D/PI	F 0.00%	,			Construction or Rehabilitation of Distribution and/or Transmission Lines
160070D	105	Beulah Water Works District	Pueblo	CO0151100	320	\$350,000		N						Improvement/Expansion of Water Treatment Facility; Construction or Rehabilitation of Distribution and/or Transmission Lines
140410D	95	Central City, City of	Gilpin	CO0124171	724	\$5,710,000		N						New Water Treatment Facilities; Construction or Rehabilitation of Distribution and/or Transmission Lines; Water Storage Facilities; Water Supply Facilities; Source Water Protection Plan
170050D	105	Copper Mountain Consolidated Metropolitan District	Summit	CO0159030	5,000	\$15,000,000		N						New Water Treatment Facility: Construction or Rehabilitation of Distribution and/or Transmission Lines: Water Supply Facilities
160210D	105	Granada, Town of	Prowers	CO0150300	503	\$600,000		Y						New Water Treatment Facilities; Improvement/Expansion of Water Treatment Facility; Connection to a New or Existing Water Treatment Facility; Construction or Rehabilitation of Distribution and/or Transmission Lines; Water Storage Facilities; Water Supply Facilities; Water Meters; Source Water Protection Plan; Green Infrastructure

Project Number	Pts*	* Facility	County	PWS ID#	Pop	Estimated Project Cost	Approved DA Loan Amount	AC* Te	erm L /rs) T	oan I ype	nterest Rate	Green Amo	ount Green C; B*	Categories 1,2,3, or 4	Project Description
141340D	105	5 Jamestown, Town of	Boulder	CO0107401	265	\$1,000,000	ı	N							New Water Treatment Facilities; Improvement/Expansion of Water Treatment Facility; Construction or Rehabilitation of Distribution and/or Transmission Lines; Water Storage Facilities; Water Meters
141360D	105	5 Keenesburg, Town of	Weld	CO0162438	1,200	\$11,250,000	ı	N							New Water Treatment Facilities; Improvement/Expansion of Water Treatment Facility; Consolidation of Water Treatment Facilities; Connection to a New or Existing Water Treatment Facility; Construction or Rehabilitation of Distribution and/or Transmission Lines; Water Storage Facilities; Water Supply Facilities; Water Meters
170200D	105	5 Lake Forest Mutual Water Company	Grand	CO0125466	235	\$3,745,000	ı	N							Improvement/Expansion of Water Treatment Facility; Construction or Rehabilitation of Distribution and/or Transmission Lines; Water Storage Facilities; Water Meters
141510D	105	5 Lamar, City of	Prowers	CO0150700	7,800	\$7,950,000—	\$1,417,300 \$195,500			DL DL	0% PF	-			New Water Treatment Facilities; Improvement/Expansion of Water Treatment Facility; Consolidation of Water Treatment Facilities; Construction or Rehabilitation of Distribution and/or Transmission Lines; Water Storage Facilities; Water Supply Facilities; Source Water Protection Plan; Green Infrastructure
141550D	105	5 Larimer County for Hondius Water Users Association	Larimer	CO0235352	300	\$3,200,000		Y							Construction or Rehabilitation of Distribution and/or Transmission Lines; Water Storage Facilities; Water Meters
141700D	105	5 Mancos, Town of	Montezuma	CO0142700	1,361	\$1,500,000	,	Y							Construction or Rehabilitation of Distribution and/or Transmission Lines
141790D	105	5 Monte Vista, City of	Rio Grande	CO0153600	4,700	\$1,700,000		Y							Improvement/Expansion of Water Treatment Facility; Construction or Rehabilitation of Distribution and/or Transmission Lines; Water Storage Facilities
143430D	105	5 Newdale - Grand Valley Water Company	Otero	CO0145480	580	\$1,800,000		Y							Improvement/Expansion of Water Treatment Facility; Consolidation of Water Treatment Facilities; Connection to a New or Existing Water Treatment Facility; Construction or Rehabilitation of Distribution and/or Transmission Lines; Water Storage Facilities; Water Supply Facilities; Water Meters
142370D	105	Routt County Community of Phippsburg	Routt	CO154609	220	\$350,000	,	Y							Construction or Rehabilitation of Distribution and/or Transmission Lines
142400D	105	5 Rye, Town of	Pueblo	NA	153	\$2,060,000		Y							Construction or Rehabilitation of Distribution and/or Transmission Lines; Water Storage Facilities; Water Supply Facilities; Source Water Protection Plan

								Green Pi	ojeci c	ategori	es. 1 = 1	Greeni	iiii asti uc	ture, z = v	vater Efficiency	; 3 = Energy Efficiency; 4 = Environmentally innovative
Project Number	Pts*	Facility	County	PWS ID#	Pop	Estimated Project Cost	Approved Loan Amount	DAC*	Term L (Yrs) T	oan li ype	nterest Rate		Amount		Categories 1,2,3, or 4	Project Description
142740D	105	Timbers Water & Sanitation District	Routt	CO0154743	200	\$90,000		N								Water Supply Facilities; Water Meters
140280D	100	Breckenridge, Town of	Summit	CO0159020	36,000	\$105,169,000		N								New Water Treatment Facilities; Improvement/Expansion of Water Treatment Facility; Connection to a New or Existing Water Treatment Facility; Construction or Rehabilitation of Distribution and/or Transmission Lines; Water Storage Facilities; Water Meters
130790D	100	Cortez, City of	Montezuma	a CO0142200	8,500	\$5,505,500		Υ								Improvement/Expansion of Water Treatment Facility; Construction or Rehabilitation of Distribution and/or Transmission Lines; Water Storage Facilities; Water Supply Facilities
141290D	100	Hotchkiss, Town of	Delta	CO115352	1,500	\$10,400,000		Υ								New Water Treatment Facilities; Improvement/Expansion of Water Treatment Facility; Construction or Rehabilitation of Distribution and/or Transmission Lines; Water Storage Facilities; Water Supply Facilities; Source Water Protection Plan; Green Infrastructure
142140D	100	Perry Park Water & Sanitation District	Douglas	CO0118035	3,500	\$9,345,000		N								New Water Treatment Facilities; Improvement/Expansion of Water Treatment Facility; Construction or Rehabilitation of Distribution and/or Transmission Lines; Water Storage Facilities; Water Supply Facilities
142670D	100	Superior Metropolitan District No. 1	Boulder	CO0107725	12,500	\$5,908,000		N								Improvement/Expansion of Water Treatment Facility; Construction or Rehabilitation of Distribution and/or Transmission Lines
140190D	95	Berkeley Water & Sanitation District	Adams	CO0116140	4,800	\$150,000		Υ								Construction or Rehabilitation of Distribution and/or Transmission Lines; Source Water Protection Plan
140920D	95	Flagler, Town of	Kit Carson	CO0132010	612	\$550,000	\$652,900) Y	30	DL	0%					New Water Treatment Facility; Improvement/Expansion of Water Treatment Plant; Connection to a New or Existing Water Treatment Facility; Construction or Rehabilitation of Distribution
1407200	73	Tage, Town of	Kit Garson	650132010	012	\$350,000 -	\$190,100) Y	NA	DL	PF					and/or Transmission Lines; Water Storage Facilities; Water Supply Facilities; Water Meters; Source Water Protection Plan; Green Infrastructure
141310D	95	ldaho Springs, City of	Clear Creel	< CO0110020	9,884	\$14,700,000		N				\$60	0,000	С	3	Improvement/Expansion of Water Treatment Facility; Construction or Rehabilitation of Distribution and/or Transmission Lines; Water Storage Facilities; Water Meters; Source Water Protection Plan; Green Infrastructure
141820D	95	Mount Vernon Country Club Metropolitan District	Jefferson	CO0130090	200	\$1,300,000		N								Construction or Rehabilitation of Distribution and/or Transmission Lines; Water Storage Facilities; Water Supply Facilities
142240D	95	Rainbow Valley Water District	Teller	CO0160375	150	\$375,000		Υ								Improvement/Expansion of Water Treatment Facility; Water Supply Facilities

Project Number	Pts*	Facility	County	PWS ID#	Pop	Estimated Project Cost	Approved DAC* Term Loan Interest Green Amount (Yrs) Type Rate	Green Categories C; B* 1,2,3, or 4	Project Description
142520D	95	Silverton, Town of	San Juan	CO0156600	550	\$3,000,000	Υ		Improvement/Expansion of Water Treatment Facility; Construction or Rehabilitation of Distribution and/or Transmission Lines; Water Storage Facilities; Water Supply Facilities
143410D	90	Fruitland Domestic Water Company	Montrose	CO0115288	350	\$90,000	Υ		Water Supply Facilities
141150D	90	Granby, Town of	Grand	CO0125321	1,275	\$1,050,000	Υ		Improvement/Expansion of Water Treatment Facility; Water Storage Facilities
142120D	90	Parkville Water District	Lake	CO0133700	5,000	\$8,050,000	Υ		New Water Treatment Facilities; Improvement/Expansion of Water Treatment Facility; Construction or Rehabilitation of Distribution and/or Transmission Lines; Water Storage Facilities; Water Supply Facilities
160090D	85	Buffalo Mountain Metropolitan District	Summit	CO0159025	5,000	\$4,200,000	Υ		Construction or Rehabilitation of Distribution and/or Transmission Lines; Water Storage Facilities
140510D	85	Costilla County - Costilla County Water & Sanitation System	Costilla	CO0112300	500	\$1,300,000	Υ		New Water Treatment Facilities; Improvement/Expansion of Water Treatment Facility; Construction or Rehabilitation of Distribution and/or Transmission Lines; Water Storage Facilities
170080D	85	Crowley County	Crowley	CO0113200	5,050	\$375,000	N		Construction or Rehabilitation of Distribution and/or Transmission Lines
170090D	85	De Beque, Town of	Mesa	CO139205	550	\$2,170,000	Υ		Improvement/Expansion of Water Treatment Facility; Consolidation of Water Treatment Facilities; Construction or Rehabilitation of Distribution and/or Transmission Lines; Water Supply Facilities; Water Meters
160170D	85	Deer Trail, Town of	Arapahoe	CO0103030	386	\$800,000	Υ		Improvement/Expansion of Water Treatment Facility; Construction or Rehabilitation of Distribution and/or Transmission Lines; Water Storage Facilities; Water Supply Facilities; Water Meters; Source Water Protection Plan; Green Infrastructure
140740D	85	Eads, Town of	Kiowa	CO0131400	603	\$966,000	Υ		Improvement/Expansion of Water Treatment Facility; Construction or Rehabilitation of Distribution and/or Transmission Lines; Water Supply Facilities; Water Meters; Source Water Protection Plan
090136D	85	Empire, Town of	Clear Creek	CO0110010	282	\$2,316,900	\$847,920 Y NA D PF		Improvement/Expansion of Water Treatment Facility; Construction or Rehabilitation of Distribution and/or Transmission Lines; Water Supply Facilities; Water Meters
141350D	85	Julesburg, Town of	Sedgwick	CO0158001	1,225	\$1,500,000	Υ		Improvement/Expansion of Water Treatment Facility; Construction or Rehabilitation of Distribution and/or Transmission Lines

Project Number	Pts*	Facility	County	PWS ID#	Рор	Estimated Project Cost		AC* Term	Loan		Green Amou	Categories 1,2,3, or 4	Project Description
141640D	85	Longmont, City of	Boulder	CO107485	93,000	\$69,309,500		N					Improvement/Expansion of Water Treatment Facility; Consolidation of Water Treatment Facilities; Construction or Rehabilitation of Distribution and/or Transmission Lines; Water Supply Facilities; Water Meters
961450D	85	St. Charles Mesa Water District	Pueblo	CO0151750	9,556	\$1,163,587		Υ					Connection to a New or Existing Water Treatment Facility; Construction or Rehabilitation of Distribution and/or Transmission Lines; Water Meters
142880D	85	Westminster, City of	Adams; Jefferson	CO101170	156,000	\$945,648,980		N					New Water Treatment Facilities; Improvement/Expansion of Water Treatment Facility; Construction or Rehabilitation of Distribution and/or Transmission Lines; Water Storage Facilities; Water Supply Facilities; Water Meters; Source Water Protection Plan
142010D	80	Ophir, Town of	San Miguel	CO0157600	191	\$700,000		N					Construction or Rehabilitation of Distribution and/or Transmission Lines; Water Storage Facilities; Water Supply Facilities; Water Meters; Green Infrastructure
140300D	75	Brookside, Town of	Fremont	CO0122050	233	\$440,000		N					Construction or Rehabilitation of Distribution and/or Transmission Lines; Water Storage Facilities; Water Meters
961890D	75	Burlington, City of	Kit Carson	CO132005	4,200	\$2,667,000	\$250,000	Y NA	DL	PF			New Water Treatment Facility; Connection to a New or Existing Water Treatment Facility; Construction or Rehabilitation of Distribution and/or Transmission Lines; Water Storage Facilities; Water Supply Facilities; Water Meters
141190D	75	Greatrock North Water & Sanitation District	Adams	CO0101063	1,100	\$4,200,000		Υ					New Water Treatment Facilities; Improvement/Expansion of Water Treatment Facility
141980D	75	Olathe, Town of	Montrose	CO0143582	1,850	\$1,600,000		Υ					Construction or Rehabilitation of Distribution and/or Transmission Lines; Water Meters
142210D	75	Project 7 Water Authority	Montrose; Delta; Ouray	CO0143621	49,500	\$46,000,000		N					New Water Treatment Facilities; Improvement/Expansion of Water Treatment Facility; Construction or Rehabilitation of Distribution and/or Transmission Lines; Water Supply Facilities
142720D	75	Telluride, Town of	San Miguel	CO0157800	7,900	\$6,353,000		N					Improvement/Expansion of Water Treatment Facility; Construction or Rehabilitation of Distribution and/or Transmission Lines; Water Storage Facilities; Water Meters; Source Water Protection Plan
140100D	70	Aspen Park Metropolitan District	Jefferson	CO0230036	200	\$141,600		N					Construction or Rehabilitation of Distribution and/or Transmission Lines; Water Supply Facilities; Water Meters

								Green	Project	Catego	1162. 1 =	Green iiii a	istructu	iie, z = v	vater Efficier	cy; 3 = Energy Efficiency; 4 = Environmentally innovative
Project Number	Pts*	Facility	County	PWS ID#	Рор	Estimated Project Cost	Approved Loan Amount	DAC*	Term (Yrs)	Loan Type	Interest Rate	Green Am			Categorie 1,2,3, or	
160080D	70	Brook Forest Water District	Jefferson	CO0130010	994	\$750,000		N								Construction or Rehabilitation of Distribution and/or Transmission Lines; Water Storage Facilities
140430D	70	Cherokee Metropolitan District	El Paso	CO0024457	23,000	\$59,430,000		N								Improvement/Expansion of Water Treatment Facility; Construction or Rehabilitation of Distribution and/or Transmission Lines; Water Storage Facilities; Water Supply Facilities
160160D	70	Creek Side Estates Water District	Adams	N/A	225	\$2,000,000		N								New Water Treatment Facilities; Construction or Rehabilitation of Distribution and/or Transmission Lines; Water Storage Facilities; Water Meters
141020D	70	Fountain, City of	El Paso	CO0121275	22,250	\$91,000,000		N								New Water Treatment Facilities; Construction or Rehabilitation of Distribution and/or Transmission Lines; Water Storage Facilities; Water Supply Facilities; Water Meters
141270D	70	Hi-Land Acres Water & Sanitation District	Adams	CO0101075	420	\$2,000,000		N								New Water Treatment Facilities; Improvement/Expansion of Water Treatment Facility; Construction or Rehabilitation of Distribution and/or Transmission Lines; Water Storage Facilities
141650D	70	Lookout Mountain Water District	Jefferson	CO0011026	1,300	\$9,220,000		N								Improvement/Expansion of Water Treatment Facility; Construction or Rehabilitation of Distribution and/or Transmission Lines; Water Storage Facilities; Water Supply Facilities; Water Meters; Source Water Protection Plan; Green Infrastructure
090033D	70	Merino, Town of	Logan	CO0138025	302	\$1,110,000	\$1,000,000) Y	NA	D	PF					New Water Treatment Facility; Improvement / Expansion of Water Treatment Facility; Construction or Rehabilitation of Distribution and/or Transmission Lines; Water Storage Facilities; Water Supply Facilities; Water Meters
090033D	70	Merino, Town of	Logan	CO0138025	302	NA	\$110,000) Y	30	D	1.00%					New Water Treatment Facility; Improvement / Expansion of Water Treatment Facility; Construction or Rehabilitation of Distribution and/or Transmission Lines; Water Storage Facilities; Water Supply Facilities; Water Meters
142160D	70	Pine Brook Water District	Boulder	CO0107610	1,100	\$650,000		N								Water Storage Facilities; Water Meters
030022D	67	Forest View Acres Water District	El Paso	CO0121250	855	\$2,000,000-	\$2,000,000) N	20	DL	0%	- \$1,00	0,000	В	2	Improvement / Expansion of Water Treatment Facility; Construction or Rehabilitation of Distribution and/or Transmission Lines; Water Storage Facilities;
							\$500,000) N	20	DL	0.02					Water Supply Facilities; Water Meters

Project Number	Pts*	Facility	County	PWS ID#	Pop	Estimated Project Cost	Approved Loan Amount		Term	Loan		Green Amount		Categories 1,2,3, or 4	Project Description
050008D	65	Center, Town of	Saguache	CO0155500	2,300	\$1,603,000	\$1,103,000	Υ	30	D	0%				Improvement / Expansion of Water Treatment Facility; Water Storage Facilities; Water Supply Facilities; Construction or Rehabilitation of Distribution and/or Transmission Lines; Water Meters
141420D	65	La Plata Archuleta Water District	La Plata	CO0134191	200	\$122,600,000	\$2,500,000	N	20	DL	200%				New Water Treatment Facilities; Connection to a New or Existing Water Treatment Facility; Construction or Rehabilitation of Distribution and/or Transmission Lines; Water Storage Facilities; Water Supply Facilities; Water Meters
141470D	65	Lake City, Town of	Hinsdale	CO0127467	4,000	\$5,300,000	\$500,000	Υ	30	D	0%				New Water Treatment Facility; Construction or Rehabilitation of Distribution and/or Transmission Lines; Water Storage Facilities; Water Supply Facilities; Source Water Protection Plan; Green Infrastructure
142080D	65	Palmer Lake, Town of	El Paso	CO 0121575	2,500	\$2,100,000		Υ							Construction or Rehabilitation of Distribution and/or Transmission Lines; Water Storage Facilities
170290D	65	Purgatory Metropolitan District	La Plata	CO0134750	1,500	\$1,000,000		Υ							Improvement/Expansion of Water Treatment Facility; Water Supply Facilities
040030D	65	Teller County Water & Sanitation District No. 1	Teller	160600	625	\$1,718,000	\$1,718,000	N	20	D	2%	\$90,000	С	2	Improvement / Expansion of Water Treatment Facility; Consolidation of Water Treatment Facilities; Construction or Rehabilitation of Distribution and/or Transmission Lines; Water Storage Facilities; Green Project
960238D	45	Yampa, Town of	Routt	CO0154900	519	\$2,445,141-	\$847,920	Υ	NA	DL	PF				Improvement / Expansion of Water Treatment Facility; Construction or Rehabilitation of Distribution
7002360	03	тапра, томп от	Routt	CO0134700	317	φ <u>2,44</u> 3,141	\$522,321	Υ	30	DL	0.01				and/or Transmission Lines; Water Storage Facilities; Source Water Protection Plan Implementation
141260D	60	Highland Lakes Water District	Teller	CO0160200	732	\$3,769,000	\$2,000,000	N	30	D	2.00%				New Water Treatment Facility; Improvement/Expansion of Water Treatment Plant; Consolidation of Water Treatment Facilities; Construction or Rehabilitation of Distribution and/or Transmission Lines; Water Storage Facilities; Water Supply Facilities; Water Meters; Source Water Protection Plan; Green Infrastructure
141600D	60	Left Hand Water District	Boulder	CO0107471	19,775	\$39,686,000	\$29,900,336	N	20	L	1.98%				Improvement/Expansion of Water Treatment Facility; Construction or Rehabilitation of Distribution and/or Transmission Lines; Water Supply Facilities
960061D	55	Larkspur, Town of	Douglas	CO0118030	214	\$3,100,000	\$2,000,000	Υ	30	D	0%				New Water Treatment Facilities; Construction or Rehabilitation of Distribution and/or Transmission Lines; Water Storage Facilities; Water Supply Facilities; Water Meters

Project Number	Pts*	Facility	County	PWS ID#	Pop	Estimated Project Cost	Approved Loan Amount	DAC*	Term (Yrs)	Loan Type	Interest Rate	Green Amount	Green C; B*	Categories 1,2,3, or 4	Project Description
030420D	55	Monument, Town of	El Paso	CO0121475	2,450	\$29,908,000		N							New Water Treatment Facilities; Construction or Rehabilitation of Distribution and/or Transmission Lines; Water Storage Facilities; Water Supply Facilities
141460D	45	Lafayette, City of	Boulder	CO0107473	27,000	\$24,500,000		N							New Water Treatment Facilities; Construction or Rehabilitation of Distribution and/or Transmission Lines; Water Storage Facilities
170260D	45	Montrose, City of	Montrose	NA	19,015	\$12,720,000		N				\$120,000	С	3	Construction or Rehabilitation of Distribution and/or Transmission Lines; Water Storage Facilities; Green Infrastructure
141040D	40	Franktown Business Area Metropolitan District	Douglas		15	\$5,095,000		N							Construction or Rehabilitation of Distribution and/or Transmission Lines; Water Storage Facilities; Water Supply Facilities
130274D	40	Roxborough Water & Sanitation District	Douglas / Jefferson	CO0118055	8,900	\$1,220,971	\$5,199,125	N	20	L	2.07%				New Water Treatment Facilities; Connect to Existing Facility; Construction or Rehabilitation of Distribution and/or Transmission Lines
960238D	40	Yampa, Town of	Routt	CO0154900	519	\$2,445,141	\$847,920	Υ	NA	D	PF				Improvement / Expansion of Water Treatment Facility; Construction or Rehabilitation of Distribution and/or Transmission Lines; Water Storage Facilities; Source Water Protection Plan Implementation
130110D	35	Evans, City of	Weld	CO0162260	21,000	\$1,500,000	\$1,500,000	N	10	D	0%	\$1,500,000	С	2.00%	Construction or Rehabilitation of Distribution and/or Transmission Lines; Water Meters
141250D	35	Hayden, Town of	Routt	CO0040959	1,814	\$2,484,752	\$915,000	N	20	D	2.00%				Improvement/Expansion of Water Treatment Facility; Construction or Rehabilitation of Distribution and/or Transmission Lines; Water Storage Facilities; Source Water Protection Plan; Green Infrastructure
130200D	35	Paonia, Town of	Delta	CO0115601	1,500	\$5,496,820—	\$847,920	Υ	N/A	D	PF	\$500,000	С	3	Improvement/Expansion of Water Treatment Facility;
							\$2,148,574	Υ	22	D	2.00%				Water Storage Facilities; Green Infrastructure
020007D	35	Rifle, City of	Garfield	CO0123676	9,744	\$27,456,400	\$21,858,367	N	20	L	1.86%	\$8,299,500	С	1,2,3,4	New Water Treatment Facility: Improvement / Expansion of Water Treatment Facility; Connect To Existing Facility; Construction or Rehabilitation of Distribution and/or Transmission Lines; Water Storage Facilities; Water Supply Facilities; Water Meters; Green Project
140670D	30	Dillon, Town of	Summit	CO0159035	3,294	\$4,500,000	\$1,800,000	N	20	D	2.00%				Construction or Rehabilitation of Distribution and/or Transmission Lines; Water Storage Facilities; Water Supply Facilities
170140D	30	Frederick, Town of	Weld	CO0162288	10,551	\$400,000		N							Construction or Rehabilitation of Distribution and/or Transmission Lines
141090D	30	Genesee Water & Sanitation District	Jefferson	CO0130035	4,010	\$10,110,000 —	\$9,790,312	N	20	LL	0.0217	\$2,500,000	С, В	1, 3	New Water Treatment Facility; Construction or Rehabilitation of Distribution and/or Transmission
						, .,	\$2,500,000	N	20	DL	0.00%			•	Lines; Water Meters

Project Number	Pts* Facility	County	PWS ID#	Pop	Estimated Project Cost	Approved Loan Amount	DAC* Te	erm Loan Intere Yrs) Type Rate	st Green Amount	Categories 1,2,3, or 4	Project Description
140850D	10 Estes Park, Town of on behalf of Park Entrance Estate Mutual Pipeline & Water Company	Larimer	CO0135257	12,000	\$1,000,000		N				Connection to a New or Existing Water Treatment Facility; Water Meters
				Totals:	\$2,128,191,077	\$123,915,575			\$15,209,500		

		DETAIL OF LOAN	S FINANCED (UNDER THE	DWRF PROGRAM				
				Effective					
				Loan	DW SRF Funds	State Match	Reloan Funds		
Borrower	Loan Date	Loan Amount	Loan Term (In Years)	Interest Rate	Obligated to Loan (*)	Obligated to Loan (**)	Obligated to Loan (***)	Loan Type	Notes
Arapahoe Estates WD	10/01/97	\$ 1,048,333	20	4.150%	\$ 388,359	\$ 98,333	Loan ()	LL	Notes
Englewood, City of	10/01/97	15,292,636	21	4.130%	5,361,910	1,357,636		LL	
Fort Collins, City of	10/01/97	10,125,300	20	4.120%	3,614,928	915,300		LL	
Grand Lake, Town of	10/29/97	495,000	20	4.500%	394,988	100,012	-	DL	
Buena Vista, Town of	06/01/98	1,324,120	20	4.010%	490,204	124,120		LL	
Fort Morgan, City of	06/01/98	15,433,355	21	4.020%	5,641,214	1,428,355		LL	
Chatfield South WD Left Hand W&SD	07/13/98 09/11/98	728,500 188,700	20 20	4.500% 4.500%	581,310 150,574	147,190 38,126		DL DL	
Julesburg, Town of	05/01/99	693,000	1	4.500%	543,757	149,243		DL	
Aurora, City of	05/01/99	14,999,899	15	3.633%	4,751,500	1,024,899		LL	
Fort Collins, City of	05/01/99	4,998,395	20	3.808%	1,870,165	403,395		LL	
Glenwood Springs, City of	05/01/99	4,999,017	19	3.773%	1,710,790	369,017		LL	
Grand County W&SD Greeley, City of	05/01/99 05/01/99	2,998,566 14,999,038	19 20	3.783% 3.802%	1,036,468 5,280,660	223,566 1,139,038		LL LL	
Julesburg, Town of	05/01/99	994,600	20	3.809%	392,210	84,600		LL	
Left Hand WD	05/01/99	6,571,538	20	3.802%	2,139,722	461,538		LL	
Thunderbird W&SD	06/01/99	285,000	20	4.500%	223,623	61,377		DL	
La Junta, City of	10/15/99	490,000	20	4.500%	384,475	105,525		DL	
Sedalia W&SD	03/09/00 04/15/00	326,000 5,577,982	20 21	4.500% 4.390%	255,794 1,786,069	70,206 452,982		DL LL	
Evergreen MD Fountain Valley Auth	04/15/00	7,607,966	21	4.390%	2,633,735	452,982 667,966		LL	
Limon, Town of	04/15/00	1,440,809	21	4.410%	436,910	110,809		LL	
Pueblo Board of WW	04/15/00	9,558,795	23	4.600%	2,499,000	633,795		LL	
Westminster, City of	04/15/00	14,998,357	21	4.400%	4,764,452	1,208,357		LL	
Springfield, Town of	07/28/00	349,471	20	4.500%	274,209	75,262		DL	
Craig, City of Wellington, City of	12/15/00 11/01/01	450,000 1,000,000	5 20	4.000% 4.000%	353,089 716,007	96,911 283,993		DL DL	
Woodland Park, City of	03/13/02	800,000	20	4.000%	597,200	202,800		DL	
Evergreen MD	04/01/02	2,036,130	21	4.000%	764,260	181,130		LL	
Grand Junction, City of	04/01/02	3,566,522	21	4.020%	1,082,370	256,522		LL	
Idaho Springs, City of	04/01/02	2,339,797	21	3.990%	906,316	214,797		LL	
La Junta, City of	04/01/02	9,812,211	21	4.000%	3,300,469	782,211	4 000 000	LL	
Hayden, Town of Thunderbird W&SD	04/30/02 08/27/02	1,000,000 343,684	20 20	4.000% 4.000%			1,000,000 343,684	DL DL	
Dillon, Town of	10/18/02	1,000,000	10	4.000%			1,000,000	DL	
Basalt, Town of	12/19/02	948,246	20	4.000%			948,246	DL	
Westwood Lakes WD	05/15/03	500,000	20	4.000%			500,000	DL	
Fountain Valley Auth	06/01/03	3,221,862	22	3.030%	1,463,552	346,862		LL	
Longmont, City of Lyons, Town of	06/01/03 06/01/03	14,998,044 4,915,599	21 22	3.110% 3.030%	6,046,601 2,196,621	1,433,044 520,599		LL LL	
Florence, City of	11/01/03	12,999,093	22	3.510%	5,502,502	1,304,093		LL	
Oak Creek, Town of	11/18/03	900,689	20	4.000%	2,222,222	1,000,700	900,689	DL	
Mustang WA	12/08/03	700,000	20	4.000%			700,000	DL	
Ouray, City of	12/19/03	1,000,000	20	4.000%			1,000,000	DL	
Swink, Town of	04/20/04	669,000	20	3.500%			669,000	DL	
Pinewood Springs WD Florence, City of	07/26/04 01/25/05	123,200 769,899	20 20	3.500% 3.500%			123,200 769,899	DL DL	
La Jara, Town of	04/20/05	200,000	20	0.000%			200,000	DC	
Olde Stage WD	06/01/05	100,000	20	3.500%			100,000	DL	
Victor, City of	06/17/05	283,000	10	0.000%			283,000	DC	
Log Lane Village, Town of	10/14/05	1,000,000	30	1.750%			1,000,000	DC	
Bristol W&SD Pritchett, Town of	02/08/06 03/31/06	200,000 200,000	30 30	0.000% 0.000%			200,000 200,000	DC DC	
Pinewood Springs WD	03/31/06	752,425	20	3.500%			752,425	DL	
Craig, City of	04/27/06	6,056,378	21	3.650%	2,263,200	536,378		LL	
Little Thompson WD	04/27/06	6,383,774	21	3.650%	2,653,055	628,774		LL	
Sedgwick, Town of	05/15/06	419,000	30	0.000%			419,000	DC	
Castle Pines MD Palisade, Town of	05/25/06 05/26/06	2,000,000 2,000,000	20 30	3.750%	1,526,000	474,000	2,000,000	DL	
Platte Canyon W&SD sd #1	05/26/06	400,000	30 20	0.000% 3.750%	1,326,000	4/4,000	400,000	DC DL	
Bethune, Town of	07/18/06	418,000	30	0.000%			418,000	DC	
Ralston Valley W&SD	08/09/06	1,255,857	20	3.750%			1,255,857	DL	
Boone, Town of	08/15/06	514,297	30	0.000%			514,297	DC	
Walden, Town of	09/06/06	898,731	25	1.750%			898,731	DC	
Alamosa, City of Arapahoe County W&SD	11/02/06	11,865,063	20 15	3.420%	4,683,808	1,110,063		LL	
Cottonwood W&SD	11/02/06 11/02/06	16,049,975 9,996,005	15 20	3.310% 3.420%	6,223,525 3,801,710	1,474,975 901,005		LL LL	
Palisade, Town of	11/02/06	3,976,045	21	3.470%	1,502,300	356,045		LL	
İ									

	DE	TAIL OF LOANS FIN	IANCED UND	ER THE DWF	RF PROGRAM (Cont'o)			
				Effective					
				Loan	DW SRF Funds	State Match	Reloan Funds		
			Loan Term	Interest	Obligated to	Obligated to	Obligated to	Loan	
Borrower	Loan Date	Loan Amount	(In Years)	Rate	Loan (*)	Loan (**)	Loan (***)	Туре	Notes
Castle Pines MD	11/06/06	250,000	20	3.750%			250,000	DL	
Cucharas S&WD	11/29/06	269,000	20	3.750%			269,000	DL	
Genoa, Town of	12/20/06	175,000	30	0.000%			175,000	DC	
Ordway, Town of Hillrose, Town of	12/20/06 05/31/07	200,000 803,296	30 30	0.000% 0.000%			200,000 803,296	DC DC	
Stratton, Town of	12/20/07	483,000	30	1.875%			483,000	DC	
Ordway, Town of	12/21/07	114,300	30	0.000%			114,300	DC	
Las Animas, City of	03/26/08	812,000	30	0.000%			812,000	DC	
La Veta, Town of	04/11/08	1,134,000	30	1.875%			1,134,000	DC	
Hotchkiss, Town of	04/23/08	756,653	20	0.000%			756,653	DC	
Kim, Town of	05/30/08	118,000	30	0.000%			118,000	DC	
Estes Park, Town of	06/12/08	5,494,410	20	3.260%	2,761,224	654,411		LL	
Pagosa Area W&SD	06/12/08 07/15/08	7,158,870 415,203	20 20	3.400% 3.500%	3,223,080	763,870	415,203	LL DL	
Platte Canyon W&SD sd #2 East Alamosa W&SD	07/24/08	2,000,000	30	0.000%			2,000,000	DC	
Eckley, Town of	07/30/08	100,000	20	0.000%			100,000	DC	
Olde Stage WD	10/17/08	150,000	20	3.500%			150,000	DL	
Paonia, Town of	11/05/08	395,969	20	1.750%			395,969	DC	
Project 7 WA	11/25/08	10,176,512	21	3.820%	5,512,709	1,306,512		LL	
Stratton, Town of	12/03/08	90,000	30	1.750%			90,000	DC	
Del Norte, Town of	12/31/08	745,642	20	0.000%			745,642	DC	
Rye, Town of Creede, City of	03/27/09 04/15/09	561,939 1,224,169	30 30	1.750% 1.750%			561,939 1,224,169	DC DC	
Arriba, Town of	05/29/09	505,000	30	0.000%			505,000	DC	
Nederland, Town of	06/15/09	2,325,277	20	2.000%			2,325,277	DL	
Rockvale, Town of	07/08/09	295,000	30	1.000%			295,000	DC	
Lake Durango WA	07/15/09	2,000,000	20	2.000%			2,000,000	DL	
Palmer Lake, Town of	07/22/09	1,722,788	20	2.000%			1,722,788	DL	
Bow Mar W&SD	08/06/09	454,914	20	2.000%			454,914	DL DL	
Baca Grande W&SD Siebert, Town of	08/19/09 08/26/09	1,483,750 1,719,500	19 N/A	2.000% N/A	1,719,500		1,483,750	ARDC	FPF
Arabian Acres MD	08/28/09	287,440	N/A	N/A	287,440			ARDL	FPF
Kremmling, Town of	08/28/09	2,000,000	N/A	N/A	2,000,000			ARDL	FPF
Cheyenne Wells, Town of	09/02/09	1,732,517	N/A	N/A	1,732,517			ARDC	FPF
Hi-Land Acres W&SD	09/02/09	1,200,000	N/A	N/A	1,200,000			ARDL	FPF
Colorado City MD	09/02/09	1,780,000	N/A	N/A	1,780,000			ARDC	FPF
Kit Carson, Town of Norwood WC, Town of	09/03/09 09/03/09	392,000 540,150	N/A N/A	N/A N/A	392,000 540,150			ARDC ARDL	FPF FPF
Rocky Ford, City of	09/04/09	945,337	N/A	N/A	945,337			ARDC	FPF
Blanca, Town of	09/09/09	50,000	N/A	N/A	50,000			ARDC	FPF
Hot Sulphur Springs, Town of	09/02/09	3,300,000	20	0.000%	3,300,000			ARDL	PPF
Divide MPC MD #1	09/04/09	145,930	20	0.000%	145,930			ARDL	
Fraser, Town of	09/17/09	652,255	N/A	N/A	652,255			ARDL	FPF
Brighton, City of	09/17/09	1,044,000	N/A	N/A	1,044,000			ARDL	FPF
Georgetown, Town of La Junta, City of	09/22/09 09/24/09	3,340,000 1,830,000	20 20	0.000% 0.000%	3,340,000 1,830,000			ARDL ARDL	PPF
Manitou Springs, City of	09/28/09	1,486,026	20	0.000%	1,486,026			ARDL	PPF
Manitou Springs, City of	09/29/09	880,749	20	0.000%	880,749			ARDL	PPF
Manitou Springs, City of	09/30/09	1,486,026	20	0.000%	1,486,026			ARDL	PPF
Florence, City of	10/07/09	2,000,000	20	0.000%	2,000,000			ARDC	
Ridgway, Town of	10/19/09	450,000	20	0.000%	450,000			ARDL	
Gateway MD	12/17/09	576,575	20	0.000%	576,575			ARDL	
Lamar, City of Lamar, City of	12/17/09 12/17/09	3,952,375 1,064,871	20 20	0.000% 2.500%	3,952,375 1,064,871			ARDL DL	(A)
Ophir, Town of	12/17/09	500,000	20	0.000%	500,000			ARDL	(A)
Grand Junction, City of	02/02/10	3,783,923	20	2.500%	3,783,923			DL	(A)
Cortez, City of	02/18/10	447,119	20	2.000%		447,119		DL	(B)
Pine Drive WD	04/29/10	241,154	20	2.000%		241,154		DL	(B)
Colorado Springs, City of	04/29/10	8,600,000	20	2.500%	7,316,229	1,283,771		DL	(D)
Crested Butte South MD	07/20/10	1,000,000	20	2.000%	2 002 002	1,000,000		DL	(B)
Orchard City, Town of Hotchkiss, Town of	07/28/10 07/30/10	2,000,000 775,000	N/A N/A	N/A N/A	2,000,000 702,551	72,449		DC DC	FPF (A) FPF (D)
Sawpit, Town of	08/03/10	100,000	N/A	N/A	100,000	12,447		DC	FPF (D)
Holly, Town of	08/17/10	103,392	N/A	N/A	103,392			DC	FPF (A)
Kit Carson, Town of	08/18/10	379,125	N/A	N/A	379,125			DC	FPF (A)
Paonia, Town of	08/26/10	285,880	N/A	N/A	285,880			DC	FPF (A)
Divide MPC MD #1	10/19/10	139,580	20	2.000%		139,580		DL	(B)
BMR MD	10/22/10	1,034,840	20	2.000%		1,034,840		DL	(B)

Loa Typ 134 DI 102 DI DO	pe Notes
02 DL DC	
DO	L (C)
	. ,
	. ,
DC	
D(
LL	
:53 DI	
00 DI	L gr
DO	٠,
	٠,
DO	
DO	
'27 DI	
DL	
LL	
	. ,
DC	
DO	
DO	C FPF (D) gr
DO	٠,
DO DI	٠,
D(5 . ,
DI	٠,
	5 . ,
DI	
09 DI	L gr (C)
DO	
LL	
DC	
DO	
DO	C FPF
DO	
DI	
DI	
DI	
DO	
DC	
DI	
DO	
04 DI	
25 LL	
:50 LL LL	L (E)
0 0 0 0 0 0 0 0 0 0 0 0 0 0 0 0 0 0 0	068 D 000 D

	DE	TAIL OF LOANS FIN	IANCED UNDE	R THE DWR	F PROGRAM (Cont'o	d)			
Borrower	Loan Date	Loan Amount	Loan Term (In Years)	Effective Loan Interest Rate	DW SRF Funds Obligated to Loan (*)	State Match Obligated to Loan (**)	Reloan Funds Obligated to Loan (***)	Loan Type	Notes
Yampa Valley HA (Fish Creek)	06/01/15	686,963	30	0.000%	466,185	133,401	87,378	DC	PPF (E)
Highland Lakes WD	06/17/15	2,000,000	20	2.000%	9,191	2,630	167,288	DL	(E)
Lake City, Town of	07/10/15	500,000	30	0.000%	112,623	32,227		DC	(E)
Flagler, Town of	11/20/15	652,900	30	0.000%			424,734	DC	(E) PPF
Flagler, Town of	11/20/15	190,100	N/A	N/A			172,212	DC	(E) FPF de
Genesee W&SD	12/11/15	2,500,000	20	0.000%				DL	gr (E)
Lamar, City of	02/18/16	112,000	N/A	N/A			112,000	DC	(E) FPF de
Spring Canyon W&SD	02/19/16	300,000	20	2.000%				DL	(E)
La Plata Archuleta WD	02/19/16	2,500,000	20	2.000%				DL	(E)
Burlington, City of	06/24/16	250,000	N/A	N/A				DC	(E) FPF de

	SUMMA	RY OF DW SRF LO	ANS MADE BY TYPE OF	LOAN		
Loan Type	Number of Loans Financed	Total Amount of Financing Assistance- Loans		Total DW SRF Funds Obligated (*)	Total State Match Funds Obligated (**)	Reloan Funds Obligated to Loan (***)
DIRECT LOANS (DC)	76	\$ 56,366,383		\$ 25,223,884	\$ 5,089,659	\$ 21,726,251
DIRECT LOANS (DL)	72	76,004,772		23,019,235	11,928,019	31,985,614
LEVERAGED LOANS (LL)	42	390,517,048		159,983,820	39,107,743	1,828,275
ARRA (DC)	7	8,619,354		8,619,354	-	-
ARRA (DL)	17	23,671,526		23,671,526	-	-
TOTAL FOR PROGRAM	214	\$ 555,179,083		\$ 240,517,819	\$ 56,125,421	\$ 55,540,140

STATE DI	RECT LOAN	PROGRAM (non-SF	RF)	
Borrower	Loan Date	Amount of Loan	Loan Term	Loan Rate
Idledale W&SD	07/10/95	\$250,000	20 YEARS	4.500%
Fairplay, Town of	08/01/95	250,000	20 YEARS	4.500%
Minturn, Town of	08/11/95	300,000	20 YEARS	4.500%
Empire, Town of	08/24/95	331,432	20 YEARS	4.500%
Elizabeth, Town of	10/01/95	500,000	20 YEARS	4.500%
Lake Creek MD	01/12/96	500,000	20 YEARS	4.500%
Fraser, Town of	04/15/96	200,000	5 YEARS	4.500%
Baca Grande, W&SD	02/01/96	500,000	10 YEARS	4.500%
Firestone, Town of	06/13/96	95,000	10 YEARS	4.500%
Nunn, Town of	08/12/96	330,260	20 YEARS	4.500%
Lochbuie, Town of	08/28/96	351,889	20 YEARS	4.500%
Lyons, Town of	08/19/96	500,000	21 YEARS	4.500%
Bayfield, Town of	11/15/96	350,000	20 YEARS	4.500%
Fairplay, Town of	07/30/97	200,000	20 YEARS	4.500%
Idaho Springs, Town of	10/15/97	500,000	20 YEARS	4.500%
Westlake W&SD	08/19/97	250,000	20 YEARS	4.500%
Redstone W&SD	12/01/97	410,000	20 YEARS	4.500%
TOTAL STATE DIRECT LOANS FUNDED		\$5,818,581		
NUMBER OF NON-SRF DIRECT LOANS FUNDED):	17		

DRINKING WATER REVOLVING FUND (DWRF) LOAN PROGRAM 2017 INTENDED USE PLAN

Explanation of Drinking Water (DW) State Revolving Fund (SRF) Loan Funding and/or Subsidization Sources

- (*) DW SRF Funds = Drinking Water State Revolving Fund Received from EPA capitalization grant awards
- (**) State Match Funds = (Required 20% match for each dollar received from EPA grants from state funds) provided mainly from Authority funds
- (***) Reloan Monies = Recycled DW SRF funds no state match required

Comments / Notes:

- (A) Loan funded with 100% Federal grant funds. 20% State match deposited directly to Drinking Water SRF Reloan Account when loan funded.
- (B) Loan funded entirely with State Match Reloan (this is the state match that was deposited directly to Drinking Water SRF Reloan Account when 100% grant funded loan is executed. -see
- (C) Loans with split funding from direct deposited state match and other sources on deposit in DW SRF Reloan Account
- (D) Loan was 100% federal grant funded at closing but balance of undrawn funds was converted to proportionality beginning March, 2014,
- (E) Open-source funded loan Payments of project draws may be paid from grant and state match and/ or reloan. Total sources of funding will not be know until project is completed. Until then, amounts shown reflect total amount of grant/state match / reloan (excludes bond proceeds) drawn on the project and may not equal total loan amount

For some grant/state match-obligated funded loans, total funding sources (DW SRF funds and State Match obligated) may change from one report to the next as the proportionality rate changes. Final total SRF funds and State Match fund obligated to the loan will not be known until all draws are completed.

ARDC = American Recovery & Reinvestment Act (ARRA) Disadvantaged Community Direct Loan - Funded from ARRA funds; state match not required. Loans qualified for DC loan terms.

- ARDL = American Recovery & Reinvestment Act (ARRA) Direct Loan Funded from ARRA funds; state match not required. All ARRA loans received zero-percent interest terms
- DC = Disadvantaged Community Loans Funded from available sources: (1) State funds, (2) Federal Grant Funds and/or (3) Drinking Water SRF Reloan funds. Loans qualified for DC loan terms.
- DL = Direct Loan Funded from available sources: (1) State funds, (2) Federal Grant Funds and/or (3) Drinking Water SRF Reloan funds.
- LL = Leveraged Loan Funded from bond proceeds and available sources: (1) Federal Grant fund, (2) State funds, and/or (3) Drinking Water SRF Reloan funds.

Additional Information about Loan:

- de = Design and Engineering Loan
- FPF = Borrower received 100% principal forgiveness when loan executed.
- gr = Borrower project qualified as having "green" component, as defined by the EPA; loan financed at a reduced or zero interest rate.
- PPF = Borrower received partial principal forgiveness when loan executed.

Borrower Abbreviations Clarification:

DWS = Domestic Water System sd = Sub-district WD = Water District

HA = Housing Authority W&SD = Water and Sanitation District WSS&SSD = Water, Sanitation, Sewer & Storm Drainage District WW = Water Works

PID = Public Improvement District WC = Water Commission

DRINKING WATER REVOLVING FUND (DWRF) 2017 INTENDED USE PLAN

APPENDIX D - SET-ASIDE ACTIVITY

SET -ASIDE ACTIVITY

From Inception through June 30, 2016

Set-Aside	Set Aside Allocation from Grants Through June 30, 2016	Set Aside Allocations from the 2009 ARRA**	Set Aside Funds Transferred (To)/From Loan Fund or Other Set Asides	Set Aside Funds Expended Through 06/30/05 June 30, 2016	Balance available	Anticipated Set Aside Allocations from the 2017 Grant *	Total Funds Available for State Fiscal Year 2017	Set Aside Reserved Through 2016	Set Aside Reserved Future Allotments	Total Set- Aside Reserved
Grant Administration	\$11,432,944	\$1,374,080		(\$11,926,228)	\$880,796	\$580,000	\$1,460,796	\$0	\$0	\$0
State Program:										
> PWS Supervision	21,566,728	0		(18,140,958)	3,425,770	1,450,000	4,875,770	0	0	0
> Source Water Protection	0	0		0	0		0	0	0	0
> Capacity Development	0	0		0	0		0	0	0	0
> Operator Certification	0	0		0	0		0	0	0	0
Small System Tech. Asst.	5,716,472	687,040	(281,532)	(5,615,516)	506,464	290,000	796,464	0	0	0
Local Assistance:										
> Loan Assistance for SWP	0	0		0	0		0	0	0	0
> Capacity Development	24,927,740	0	(970,860)	(19,529,866)	4,427,014	1,450,000	5,877,014	0	0	0
> Source Water Assessment	1,678,410	0	(18,345)	(1,660,065)	0		0	0	0	0
> Wellhead Protection	12,252,066	0		(9,357,846)	2,894,220	725,000	3,619,220	0	0	0
In-kind Services	0	0	150,000	(150,000)	0	0	0			
TOTALS	\$77,574,360	\$2,061,120	(\$1,120,737)	(\$66,380,479)	\$12,134,264	\$4,495,000	\$16,629,264	\$0	\$0	\$0

 $^{^{\}star}\,$ Based on the most current estimate of the total amount of grant award expected.

^{**} American Recovery and Reinvestment Act

DRINKING WATER REVOLVING FUND (DWRF) LOAN PROGRAM 2017 INTENDED USE PLAN (IUP)

APPENDIX E- FUNDS AVAILABLE TO THE DWRF LOAN PROGRAM

SOURCES	fr	mulative Total rom Inception Through une 30, 2016	Projected For Time Period July 1, 2016 - December 31, 2016	Jar	Projected r Time Period nuary 1, 2017 - ember 31, 2017	Cumulative Total Through Dember 31, 2017
Federal capitalization grants	\$	285,823,600	\$ -	\$	14,500,000	\$ 300,323,600
Other Drinking Water SRF funding sources:					,,,,,,,,,,,,,,,,,,,,,,,,,,,,,,,,,,,,,,,	, , ,
ARRA capitalization grant (2009)		34,352,000	-		-	34,352,000
Plus/(less): setasides allocation / adjustments		(78,514,743)	-		(4,495,000)	(83,009,743)
State match:						
Appropriation/agency cash - committed		57,164,720	-		2,900,000	60,064,720
Agency cash for CWSRF transfer		-	-		-	-
Drinking Water bonds proceeds		302,570,000	-		18,374,975	320,944,975
Premium from refunding bonds		6,825,661	-		-	6,825,661
Less: bond proceeds used for cost of issuance		(4,675,300)	-		(472,914)	(5,148,214
Plus /(less) additional principal from DW refundings		(230,000)	-		-	(230,000)
Leveraged loans repayments:						
Principal (1)		153,431,845	7,669,188		15,600,384	176,701,417
Interest		63,402,260	1,625,940		3,003,218	68,031,418
Principal (2) (state match)		15,319,586	951,577		1,926,922	18,198,085
Principal (3) (Equity)		1,801,583	832,034		1,726,322	4,359,939
Direct loans repayments:						
Principal		30,965,147	2,545,068		5,243,019	38,753,234
Interest		3,854,302	94,531		171,384	4,120,217
Federal funds deallocation (from DSRF)		55,409,062	3,102,401		2,973,429	61,484,892
Release of reloan funds from DSRF		-	-		-	-
Other funds deposited to the DWRF		4,287,691	-		-	4,287,691
Interest income on Investments		54,349,988	1,031,603		2,865,093	58,246,684
Transfer (to)/from Clean Water SRF grant program		-	-		-	-
TOTAL SOURCES		986,137,402	17,852,342		64,316,832	1,068,306,576
USES						
Loans executed:						
Base program - direct loans		105,140,155	3,467,000		12,000,000	120,607,155
Base program - direct loans with additional subsidy		27,231,000	(467,000)		(2,000,000)	24,764,000
ARRA - direct Loans		19,947,680	-		-	19,947,680
ARRA - direct loans with additional subsidy		12,343,200	-		-	12,343,200
Base program - leveraged loans		390,517,048	-		70,000,000	460,517,048
Grant funds committed to leveraged loans (for DSRF)		130,973,411	-		-	130,973,411
Less: DSRF funds used to call/defease bonds		(23,937,775)	-		-	(23,937,775
Refunding bond proceeds deposited to DSRF		4,026,185	-		-	4,026,185
Reloan funds used for DSRF (separate from loan)		1,646,900	-		1,530,596	3,177,496
Leveraging bond debt service						
Principal		161,600,000	10,320,000		12,825,000	184,745,000
Interest		119,424,833	2,885,026		5,254,540	127,564,399
Accumulated investment interest and loan repayments						
held / (used) for future debt service /deallocation		9,449,880	(9,156,431)		750,500	1,043,949
Funds available / (provided) for new loans		27,774,885	10,803,747		(36,043,804)	2,534,828
TOTAL USES	\$	986,137,402	\$ 17,852,342	\$	64,316,832	\$ 1,068,306,576

^{*} All amounts for this schedule are cash basis and the estimated direct and leveraged loan executions under 2017 Uses reflect the approximate loan capacity for the year.

DRINKING WATER REVOLVING FUND (DWRF) PROGRAM 2017 INTENDED USE PLAN

APPENDIX F- ADMINISTRATIVE FEE ACCOUNT

Administrative Fee Account Activity from Inception through June 30, 2016 *					Estimated Activity *				
		For Year	Ending December	er 31,		as of		07/01/2016-	Fiscal Year
	Inception-2011	2012	2013	2014	2015	June 30, 2016	TOTAL	12/31/2016	2017
Sources:									
Loan Fees	\$ 22,227,665	3,119,477 \$	3,302,632	\$ 3,450,401	\$ 3,744,652	\$ 2,048,328	\$ 37,893,155	\$ 2,035,000	\$ 3,955,000
Grant Income	6,477,223	1,023,474	1,487,825	1,375,705	1,562,000	-	11,926,227	830,000	600,000
Investment Interest	934,679	21,148	16,270	16,805	24,193	25,341	1,038,436	25,000	25,000
Transfers from WPCRF (b)	704,462	176,716	118,821	-	161,158	-	1,161,157	200,000	200,000
Other (a)	391,011	-	-	4,869	7,427	8,072	411,379	8,000	12,000
Total Sources	30,735,040	4,340,815	4,925,548	4,847,780	5,499,430	2,081,741	52,430,354	3,098,000	4,792,000
<u>Uses:</u>									
Grant Admin. Expenses	(15,601,892)	(1,759,416)	(1,875,080)	(1,747,338)	(1,893,585)	-	(22,877,311)	(163,100)	(1,925,000)
Other Program Grants (c)	(725,400)	(266,354)	(139,487)	(283,069)	(329,627)	-	(1,743,937)	(45,000)	(100,000)
State Match Provided/Repaid	(5,304,176)	-	-	(1,500,000)	(3,000,000)	(5,812,870)	(15,617,046)	(4,000,000)	(6,000,000)
Other (d)	(192,044)	(354,174)	(334,088)	(313,315)	(784,410)	-	(1,978,031)	-	-
Total Uses	(21,823,512)	(2,379,944)	(2,348,655)	(3,843,722)	(6,007,622)	(5,812,870)	(42,216,325)	(4,208,100)	(8,025,000)
Net cash flows for year	8,911,528	1,960,871	2,576,893	1,004,058	(508,192)	(3,731,129)		(1,110,100)	(3,233,000)
Previous year-end balance	-	8,911,528	10,872,399	13,449,292	14,453,350	13,945,158		10,214,029	9,103,929
Balance	\$ 8,911,528	10,872,399 \$	13,449,292	\$ 14,453,350	\$ 13,945,158	\$ 10,214,029		\$ 9,103,929	\$ 5,870,929

^{*} Cash Basis

⁽a) Other sources include: Transfers from State Funded Direct Loan Program's Administrative Fee Account and from the Drinking Water Funding Account to cover administrative costs incurred at the beginning of the SRF program and advanced admin fee received at the closing of the issuance of the 2004AR refunding bonds to cover the cost of current and future administration of refunding bond issues. Beginning in 2014, this line item also includes investment income from certain preconstruction accounts.

⁽b) Beginning in 2008, certain DWRF grant administrative costs incurred by the Authority are being paid from funds transferred from the WPCRF administrative fee account.

⁽c) Other Program Grants include payments made to recipients of: (1) Planning & Design grants, (2) Flood Assistance grants (2014-2015).

⁽d) Other Uses: September, 2011 - March, 2015, administrative fee account funds were used to pay bond debt service for a bond issue affected by a shortage in investment interest income resulting from the early termination of the associated repurchase agreement. In September, 2015, DWRF administrative fee funds were used to call the remaining bonds, and as a result, no further administrative fee funds will be needed for this purpose (resulting in a savings of approximately \$0.1 million.)

Attachment 2 2018 Intended Use Plan

Colorado Drinking Water Revolving Fund Intended Use Plan



Table of Contents

Table of Contents	1
Introduction to the Drinking Water Revolving Fund	2
Short-term Goals	3
Long-term Goals	3
Project Eligibility	4
Project Lists	5
Criteria, Methods and Evaluation for Distribution	5
Application, Prioritization and Approval	5
Allocation of Loan Proceeds	6
Capitalization Grant	6
Disadvantaged Communities (DAC) Loans	9
Special Projects	
Emergency Procedures	
Small Systems Funding Goal	
Financial Status	
Proportionality	13
Transfer Activities	13
Cross-Collateralization Activities	
Operator Certification	
Private Nonprofit Public Water Systems	14
Set-Aside Activities	15
Public Review and Comment	19
Attachment I: Drinking Water Revolving Fund Priority Scoring Model	20
Attachment II: Application of Additional Subsidization	24
Attachment III: Estimated Loan Capacity for 2018	
Attachment IV: Net Funds Available for Transfer	
Appendices	
Appendix A: Drinking Water Revolving Fund 2018 Project Eligibility List	
Appendix B: Drinking Water Revolving Fund 2018 Project Priority / Fundable List	
Appendix C: Loan Summary Report	
Appendix D: DWRF Set Aside Activity	
Appendix E: Funds Available to the DWRF Loan Program	
Appendix F: DWRF Administrative Fee Account	

Introduction to the Drinking Water Revolving Fund

Colorado's Drinking Water Revolving Fund (DWRF) provides financial assistance to government agencies and private nonprofit public water systems for the construction of water projects intended to improve public and environmental health, aid compliance with the federal Safe Drinking Water Act and invest in Colorado's water infrastructure.

State legislation (SB 95-083) established the Drinking Water Revolving Fund as an enduring and viable fund. The legislation stated that the fund shall be maintained and available in perpetuity to provide financial assistance as authorized and limited by the federal Safe Drinking Water Act.

STATE REVOLVING FUND PARTNERSHIP

The State Revolving Fund (SRF) program is administered by three partner agencies. Colorado statute directs the Colorado Department of Public Health and Environment, Water Quality Control Division; the Colorado Water Resources and Power Development Authority and the Colorado Department of Local Affairs, Division of Local Government (DLG) to jointly operate the program. These agencies administer the program with common goals approved and supported by the Water Quality Control Commission and the authority board of directors.

Agency responsibilities					
 Division Primacy agency. Program administration. Technical review and advisory role. Manages fund set-asides. Federal reporting. 	 Authority Financial structure. Manages budgets and investments. Disburses funds. Federal reporting. Provides state match. Loan portfolio monitoring. 	 DLG Conducts financial capacity assessments. Financial and managerial assistance to systems. Coordinates funding collaboration. Program outreach. 			

Mission

- Provide low cost, affordable financing to Colorado's drinking water systems by capitalizing on all available funds to address the state's priority drinking water public health, water quality and infrastructure needs.
- Actively target and allocate affordable resources to projects and initiatives that result in significant public health and environmental benefits, while maintaining a perpetual, self-sustaining revolving loan fund program.
- Manage the fund in a manner that provides benefits for current and future generations.

The agencies also partner with the Colorado Water Conservation Board, USDA Rural Development, Colorado Rural Water Association and the Rural Community Assistance Corporation to collaborate financing when appropriate.

INTENDED USE PLAN (IUP)

The EPA capitalization grant agreement requires the preparation of an Intended Use Plan (often referred to as an IUP). The plan is the agencies' framework to utilize funds, finance drinking water infrastructure and support related program activities during the 2018 calendar year.

Short-term Goals

Short-term goals for the fund in 2018 include:

- Provide outreach, technical and financial assistance to public water systems that pose a risk to
 public health due to exceedances of drinking water health-based standards or other substandard
 infrastructure conditions.
 - Efforts will be focused on those systems that represent acute public health risks and those that exceed the health-based standards for uranium, radium and other radionuclides (CDPHE Drinking Water Winnable Battle*).
- Address drinking water system health issues including lead, the unregulated contaminant monitoring rule and nitrates.
 - The division will market and encourage drinking water systems to participate in the Drinking Water Excellence program by offering grants and/or other incentives to systems that meet the various levels of the program, i.e. participant, bronze, silver and gold.
- The division will oversee work on a statewide assessment for early implementation of future rules
- The division will oversee a study that evaluates water quality issues impacting public water systems on a regional level (e.g., high nitrates on the eastern plains).
- The agencies will review the effectiveness of the recently implemented scoring model revisions (Attachment I) and use of additional subsidy.
- The Division of Local Government will evaluate the effectiveness of the Disadvantaged Communities Program that utilizes multiple metrics to better define disadvantage status and meet federal program requirements.

Long-term Goals

Colorado's long-term goals are established to: protect public health, ensure the integrity and sustainability of the program, and provide support for the division's strategic plan goals. Additional long-term goals include:

- The SRF Committee will evaluate the current funding coordination structure and identify ways to strengthen ongoing efforts.
- The Division of Local Government will conduct trainings to build financial and managerial capacity (capability) of public water and wastewater systems across the state.
- To solicit projects into the program, the division, authority and DLG will host training events and outreach activities throughout the year to provide consulting engineers and communities with information about the funding process, fund availability and program requirements.
- The agencies will provide affordable financial assistance for eligible applicants while maintaining
 a perpetual revolving loan program. The program is sustained through re-loan funds,
 administrative fees, EPA annual appropriations (through capitalization grants to the state each
 year) and interest earnings.
- The authority will leverage funds to maximize the amount of available funding for projected loans identified in the Intended Use Plans (IUPs).

^{*} Colorado's 10 Winnable Battles are public health and environmental priorities that have documented, effective solutions. Clean water - Protect all designated uses for water bodies and drinking water by attaining water quality standards and restoring impaired water quality to attainable standards.

Project Eligibility

Priority projects address risks to public health, disadvantaged communities and compliance with the Safe Drinking Water Act. Examples of eligible and ineligible projects are listed below*.

ELIGIBLE PROJECT EXAMPLES

- Addresses present and future Safe Drinking Water Act requirements.
- Replaces aging infrastructure.
- Restructure and consolidate water supplies to rectify contamination issues or to assist systems unable to maintain and ensure Safe Drinking Water Act compliance for financial or managerial reasons.
- Purchase a portion of another system's capacity to cost effectively rectify a Safe Drinking Water Act compliance issue.
- Planning including required environmental assessment reports, design and construction costs associated with eligible projects.
- Land acquisition.**
 - o Land must be integral to the project.
 - o Acquisition must be from a willing seller.

INELIGIBLE PROJECT EXAMPLES

- Dams or rehabilitation of dams.
- Water rights, except water rights owned by a system purchased to consolidate for capacity development.
- Reservoirs, except finished water reservoirs that are used for treatment processes which are located on the same property as treatment facility.
- Drinking water monitoring costs.
- Operation and maintenance costs.
- Projects primarily for fire protection.
- Projects for systems that lack adequate technical, managerial and financial capability, unless assistance will ensure compliance.
- Projects for systems in significant noncompliance under the Safe Drinking Water Act, unless funding will ensure compliance.
- Projects primarily intended to serve future growth.

^{*}Water utilities distributing or supplying 2,000 acre feet, or more, of water per year must have an approved and updated water conservation plan as defined by Section 37-60-126, CRS (Approval is from the Colorado Water Conservation Board).

^{**}The cost of complying with the Uniform Relocation Assistance and Real Property Acquisition Policies Act of 1970 (the Uniform Act) is an eligible cost.

Project Lists

Appendix A: Drinking Water Revolving Fund 2018 Project Eligibility List. This is an inventory of projects with a completed eligibility survey from 2017. The eligibility survey is released annually to potential borrowers to capture 20-year capital improvement needs. Appendix A includes the name of the public water system, a description of the project, population, the estimated cost of the project, and the type of project as described in the fund rules. Borrowers can add projects to Appendix A by completing an eligibility survey in June of each year.

Appendix B: Drinking Water Revolving Fund 2018 Project Priority/Fundable List. This is an inventory of projects eligible to receive, or that have recently received, a loan. This list includes an estimated project cost or approved loan amount, project description, preliminary disadvantaged community status and associated loan term and interest rate and green infrastructure categories. Projects listed in this appendix have a projected construction start date within 12-18 months and have been assigned a preliminary ranking score; however, this score is subject to change based on additional information from potential applicants and further prioritization. An up to date copy of Appendix B is maintained on the division's website.

Criteria, Methods and Evaluation for Distribution

This section describes the application process, including:

- The prioritization criteria and authority board action.
- How policies apply to the allocation of loan proceeds.
- The proposed federal fiscal year (2018 federal bill requirements, such as Green Project Reserve, additional subsidy, Davis-Bacon and related acts, American iron and steel requirements, and project signage).

Loan applications are accepted seven times a year. They are funded based on the capacity of the fund. If there are more project loan requests than funding, loan applications are scored based on the ranking system found in Attachment I: Drinking Water Revolving Fund Priority Scoring Model.

APPLICATION, PRIORITIZATION AND APPROVAL

Applicants should coordinate with their <u>assigned division project manager</u> to determine the appropriate application deadline to ensure board action and loan execution in a timely manner. The table below lists loan application deadlines, type of loan, and the authority board meeting where the application is presented for approval.

Application Deadlines	Loan Type	Authority Board Meetings
January 15	Direct loan *Leveraged loan (spring bond issue)	March
February 15	Direct Ioan	April
April 15	Direct loan	June
June 15	Direct loan *Leveraged loan (fall bond issue)	August
August 15	Direct Ioan	October
October 15	Direct loan	December
November 15	Direct Ioan	January

All loans are subject to available funds and prioritization if needed. *Leveraged loans are generally funded twice a year (spring and fall); however, leveraged loan applications may be submitted at any authority board meeting. January 15 is the last application date to submit for spring bond issue funding and June 15 is the last application date for fall bond issue funding.

<u>Attachment I: Drinking Water Revolving Fund Priority Scoring Model</u> is used to prioritize applications if funding requests exceed available funds. Loan applicants that do not receive funding due to their rank may be considered at the next applicable loan application date at the applicant's request.

All loan approvals are valid for 18 months from the approval date. Prioritized and approved loans that do not execute their loan within 18 months are reprioritized upon the next application deadline, as necessary.

ALLOCATION OF LOAN PROCEEDS

The State Revolving Fund Program policies are set by the commission and the authority board. The authority board and State Revolving Fund committee dictate use of loan proceeds. Proceeds from loans, EPA capitalization grants, and administration fees are used to benefit communities through planning grants, design/engineering grants and disadvantaged community loans.

CAPITALIZATION GRANT

For federal fiscal year 2018 and consistent with the 2017 appropriations language, the following requirements apply to each state receiving Drinking Water Revolving Fund capitalization grants:

- Green Project Reserve.
- Additional subsidy.
- Davis-Bacon and related acts.
- American iron and steel requirements.
- Debarment, suspension and other responsibility matters.
- Prohibition against participation of listed violating facilities.
- Disadvantaged Business Enterprise Program.
- Williams-Steiger Occupational Safety and Health Act.
- Archeological discoveries.
- Environmental assessment compliance with the National Environmental Policy Act.
- Signage.

Green Project Reserve

Historically, the capitalization grant agreement required the program to direct a portion of the capitalization grant towards projects that address green infrastructure, water efficiency, energy efficiency or other environmentally innovative activities. If the 2018 appropriation grant or guidance requires a Green Project Reserve set-aside, the below incentive will be offered.

Projects that implement eligible green components equal to, or greater than, 20 percent of the total project cost will receive the entire loan amount at a reduced loan interest rate of zero percent, for up to a maximum of \$3 million. Leveraged loan projects over \$3 million total cost are only eligible for the reduced interest rate on the first \$3 million. This incentive will only be offered until Colorado's Green Project Reserve requirement has been met unless otherwise determined by the authority board. All green project reserve terms are subject to action by the authority board and are not guaranteed.

In the event that the 2018 appropriation guidance does not require additional Green Project Reserve set-asides, the incentive will only be available for any remaining unobligated Green Project Reserve funds, unless otherwise determined by the authority board.

Additional Subsidy

In 2017, the Drinking Water Revolving Fund capitalization grant appropriation required 20 percent, but no more than 50 percent, of funds be used by the state to provide additional subsidy to eligible

recipients in the form of principal forgiveness, negative interest loans, grants or a combination of these.

A portion of the Colorado's additional subsidy is issued as grants to government agencies in a disadvantaged community for the design and engineering phase. This provides an opportunity to assist with more design/engineering costs to those communities who otherwise could not afford the project and positions projects to move more quickly into the construction phase. Annually, the authority board determines the additional subsidy amount based on the capitalization grant conditions, guidance from the EPA along with program needs. Currently, only government agencies in a disadvantaged community are eligible for additional subsidy funds.

Any remaining additional subsidy funds from 2017 will be distributed to disadvantaged communities in the coming year on a first-come, first-served basis. If there are more applications than available subsidy, then the subsidy will be evenly split between projects. No one project can receive more than 50 percent of the total amount of funds set aside for additional subsidization for that fiscal year.

For calendar year 2018, additional subsidy funds not allocated to design/engineering grants by year end will be allocated to disadvantaged communities who have executed a loan in 2018 and have been prioritized based on the prioritization table shown in Attachment II: Application of Additional Subsidization. If after prioritization there are remaining additional subsidy funds, funds will be evenly split between any remaining disadvantaged community projects. Additional subsidy will be issued as principal forgiveness.

If there are remaining additional subsidy funds in 2019, the funds will be issued to disadvantaged communities on a first-come, first-served basis, per the 2019 Intended Use Plan. Disadvantaged communities with leveraged loans will be eligible for design and engineering grants but not eligible for any remaining additional subsidy.

Davis-Bacon and Related Acts

The requirements of Section 1450(e) of the Safe Drinking Water Act (42 U.S.C. 300j-9(e)) regarding prevailing wage rates apply to the construction of treatment works carried out in whole or in part with assistance made available by a state revolving loan fund as authorized by Section 1452 of the Safe Drinking Water Act (42 U.S.C. 300j (12)).

American Iron and Steel

On January 17, 2014, Congress passed the American iron and steel requirement as part of the EPA Consolidated Appropriations Act for iron and steel products used in program projects for construction, alteration, maintenance or repair. All projects are subject to these requirements.

The statute permits EPA to issue waivers for a case or category of cases where EPA finds that (1) applying these requirements would be inconsistent with the public interest; (2) iron and steel products are not produced in the U.S. in sufficient and reasonably available quantities and of a satisfactory quality; or (3) inclusion of iron and steel products produced in the U.S. will increase the cost of the overall project by more than 25 percent. States are allowed, on behalf of the borrower, to apply for waivers of the American iron and steel requirements directly to EPA headquarters. The program refers to compliance guidance issued by the EPA which can be found at their website.

The above requirements are subject to further interpretation by the EPA and are implemented consistently with any formal guidance issued by the agency.

Debarment, Suspension and Other Responsibility Related Matters

Recipients of EPA financial assistance agreements must not be presently debarred, suspended, proposed for debarment, declared ineligible or voluntarily excluded from covered transactions by any federal department or agency. The borrower must also ensure that any consultants, prime contractors, subcontractors, vendors, suppliers and manufacturers meet the requirements and are not excluded from covered transactions by any federal agency (as identified through the System for Award Management).

Prohibition Against Participation of Listed Violating Facilities

Recipients of EPA financial assistance agreements and prime contractor(s) must ensure that no portion of the work required by the contract will be performed in a facility listed on the EPA list of violating facilities on the date when the contract is awarded. Work must comply with the Clean Air Act and Clean Water Act and also comply with state clean air and clean water standards at the facilities where the contract will be performed.

Disadvantaged Business Enterprise Program

The goal of the Disadvantaged Business Enterprise program is to ensure nondiscrimination in the award of contracts. Recipients of EPA financial assistance agreements are required to seek, and encouraged to utilize small, minority and/or women-owned businesses for project procurement needs on equivalency designated projects.

Williams-Steiger Occupational Safety and Health Act

Recipients of EPA financial assistance agreements are required to ensure that all contractors working on project construction are subject to the provisions of the Williams-Steiger Occupational Safety and Health Act of 1970.

Archeological Discoveries

Recipients of EPA financial assistance agreements are required to ensure that archeological discoveries are protected through appropriate procedures.

Environmental Assessment - Compliance with the National Environmental Policy Act

All proposed actions funded by the program must undergo an environmental review process to assess compliance with the National Environmental Policy Act and state environmental review process. The state, borrower, engineer, contractor and subcontractors have a duty to: cooperate fully with federal and local governments and all other concerned public and private organizations, to use all practical means and measures including financial and technical assistance, and to create and maintain conditions under which man and nature can exist in productive harmony, and promote the general welfare of the public.

Signage

The EPA capitalization grant requires equivalency projects to comply with the program signage guidance to enhance public awareness of EPA assistance agreements nationwide.

The above requirements are subject to further interpretation by the EPA and are implemented consistently with any formal guidance issued by the agency.

Miscellaneous

A proposed payment schedule using federal fiscal year 2018 funds is included in the application for the capitalization grant. The payment schedule identifies the anticipated amount of EPA automated clearinghouse withdrawal from the capitalization grant and state dollars to be deposited into the fund.

The Colorado program will provide the necessary assurance and certifications as part of the capitalization grant agreement and operating agreement between Colorado and EPA.

In accordance with federal statutes, states are authorized to provide loans at or below market interest rates, including interest free loans, at terms not to exceed the lesser of the following: 20 (30 years for disadvantaged communities) plus construction or the projected useful life (as determined by the state) of the project to be financed with proceeds of the loan. The authority board determines the interest rate and loan terms on or before December 31 each year for the following calendar year.

Capitalization Grants and Re-loan Funds

Executed loans are funded with any available sources, grant or re-loan. Loans will not be designated solely grant or re-loan funded, rather, whichever funds are available and needed at the time of the draws.

DISADVANTAGED COMMUNITIES (DAC) LOANS

Disadvantaged communities are defined by having a population of 10,000 or less and by meeting certain primary and secondary factors. Government agencies determined to be disadvantaged are eligible for a reduced interest rate, up to a 30-year loan term, planning grants and design and engineering grants, and/or additional subsidy if available. Private non-profits determined to be disadvantaged are eligible for a reduced interest rate and planning grants, but not design and engineering grants. Communities are evaluated during the pre-qualification phase and again at the time of loan application using three scenarios to test primary factors and, if necessary, secondary factors. The primary and secondary factors are described in detail below.

Primary and Secondary Factors - Disadvantaged Community

Primary Factors	Benchmark		
P1 Community Median Household Income (MHI)	Less than or equal to 80 percent of the state MHI.		
P 2 Community Median Home Value (MHV)	Less than 100 percent of the state MHV.		
P3 County 24-Month Unemployment Rate OR County 10-Year Change in Jobs	Unemployment rate greater than state rate plus one percent or los in total jobs over 10 year period.		
Secondary Factors	Benchmark		
S1 County Median Household Income (MHI)	Less than or equal to 80 percent of the state MHI.		
S2 10-Year Change in Population	Community has lost population over a ten year period.		
S3 Assessed Value/Household	Community's total assessed value is less than the median Colorado municipality.		
S4 Current & Projected System Debt per Tap to MHV	Current and projected system debt per tap to MHV is greater than that of the median Colorado municipality.		
S5 System Full-Cost per Tap to MHI	Full cost is greater than median Colorado municipality		
OR Required Revenue per Tap to MHI	or required revenue is greater than median Colorado municipality.		
For details on factor data sources and definitions, see Colorac	o SRF DAC Data Glossary.		

Eligibility Scenarios - Disadvantaged Community

Scenario	Primary Factors	Results	Secondary Factors	Results
1 (P1) MHI and	(P2) MHV or (P3) Unemployment/Jobs	DAC eligible	Unnecessary	
2 (P1) MHI Only	Neither (P2) MHV or (P3) Unemployment/Jobs	Test secondary	Meet at least two of five	DAC eligible
3 (P1) Unreliable MHI but	Both (P2) MHV <u>and</u> (P3) Unemployment/Jobs	Test secondary	Meet at least two of five	DAC eligible

For communities where the factor data used does not represent recent, significant economic distress, or a scenario is marginally disqualifying, a business case may be presented to the authority board for an eligibility determination.

Disadvantaged communities are classified as either Category 1 or Category 2. If a community meets any one of the three scenarios above, the community is a Category 1. If, at the time of loan application review, a community's Current and Projected System Debt to Median Home Value (MHV) and Required Revenue per Tap to Median Household Income (MHI) are greater than the median municipality, the applicant will be recommended to be a Category 2. The table below illustrates the loan terms and interest rate for each respective category.

Categories - Disadvantaged Community

DAC	Qualify	Loan Amount	Loan Terms
Category 1	Meet one of the 3 scenarios	Up to \$3 million per project	Loan terms up to 30 years*. Interest rate is established at 50 percent of the direct loan rate**.
Category 2	Meet one of the 3 scenarios and both Proposed System Debt to MHV and Required Revenue per Tap to MHI exceed the median municipality.	Up to \$3 million per project	Loan terms up to 30 years*. Interest rate is established at zero percent**.

^{*} Not to exceed the project's design life.

Note: Loan requests exceeding the direct loan limit of \$3 million will not be eligible for a disadvantaged community loan unless approved by the authority board.

Business Case - Disadvantaged Community

In the event that a community's primary or secondary factor data does not represent recent, significant economic distress, or a scenario is marginally disqualifying, a business case may be presented to the authority board for an eligibility determination. The business case should be coordinated with the authority, division, and DLG project team and be quantitatively based on the factors the community has determined as not reflective of the community's current socio-economic or projected fiscal condition.

^{**} The authority board determines interest rates on or before December 31 each year for the upcoming calendar year.

Eligibility Period - Disadvantaged Community

An eligibility determination is valid for a period of 18 months. Status will be re-determined if the applicant does not submit a complete loan application within 18 months.

All projects are evaluated at the time of the loan application to determine if they meet the criteria for a Category 1 or Category 2 disadvantaged community status. Prequalified applicants retain (or can improve their status) as long as they submit a complete loan application within 18 months.

If an applicant submits for supplemental funding and the division deems the project a necessary continuation of the originally proposed project, the entity will continue to qualify as a disadvantaged community and receive the same interest rate and terms received on the original loan.

Planning Grants - Disadvantaged Community

The intent of the planning grant is to assist applicants with the costs of complying with program requirements such as: project needs assessment, environmental assessments, energy audits, and the legal and accounting fees that may be associated with the formation of a government entity. Planning grants are only intended to assist disadvantaged communities that expect to come through the program. One planning grant in the amount of up to \$10,000 may be awarded per disadvantaged community, per project. Entities that meet the disadvantaged community criteria and have the project on the current year Intended Use Plan, Appendix A Project Eligibility List or will be added to the subsequent year's project eligibility list, are eligible for planning grants. Planning grant requests are included as part of the pre-qualification process and require a pre-application meeting. Currently, both government agencies and private nonprofits are eligible for Drinking Water Revolving Fund planning grants.

Planning grant invoices are paid at no more than an 80:20 ratio to meet the 20 percent match requirement. Planning grant terms are no longer than one year unless otherwise approved by the authority board or its executive director.

Design/Engineering Grants - Disadvantaged Community

Additional subsidy for federal fiscal year 2018 will be used to fund design/engineering activities for disadvantaged communities. A project, as approved in the project needs assessment, may be eligible for up to \$300,000 design/engineering grant. The amount of grant is determined by actual engineering fees relative to total project costs. Entities that meet the disadvantaged community criteria with the project on the current year Drinking Water Revolving Fund Intended Use Plan (Appendix A - Project Eligibility List), are eligible for design/engineering grants. The applicant must submit a project needs assessment and an environmental determination checklist to initiate grant eligibility. Private nonprofits are not eligible for design/engineering grants.

Design/engineering grant invoices are paid at an 80:20 ratio to meet 20 percent match requirement. The 20 percent match requirement may be reimbursed upon execution of the project Drinking Water Revolving Fund loan. Design/engineering grants are only intended to assist entities that expect to come through the program for loan funding.

SPECIAL PROJECTS

The division and authority work together to support the following projects and activities:

- Online project management and project tracking system for program funded projects.
- If required by state law, the division may utilize administrative fees to provide grants and/or training to eligible entities for water loss audits.

EMERGENCY PROCEDURES

The commission may amend Appendix A: DWRF 2018 Project Eligibility List and Appendix B: DWRF 2018 Project Priority/Fundable List at any time throughout the year to include projects that are determined to be emergency projects needed to prevent or address threats to public health. In cases where the commission determines amendments will result in substantial changes to Appendix A: DWRF 2018 Project Eligibility List or Appendix B: DWRF 2018 Project Priority/Fundable List, public notice and an opportunity for comment on the proposed inclusions will be provided.

SMALL SYSTEMS FUNDING GOAL

To the extent there are a sufficient number of eligible projects, the state will use at least 15 percent of monies credited to the fund account on an annual basis to provide loan assistance to systems serving 10,000 persons or less. It is anticipated that up to 15 small systems, with populations less than 10,000, will be funded from January 1, 2018 through December 31, 2018, for a total of up to \$20 million in loans. To further the small system-funding goal in 2018, planning grants are available to assist small public water systems. Design/engineering grants are also be available to assist small governmental public water systems.

Financial Status

A federally capitalized Drinking Water Revolving Fund was authorized by the 1996 Amendments to Safe Drinking Water Act and established in Colorado with the receipt of the first capitalization grant in September 1997. The state is required to match the total amount of the federal grant with a 20 percent contribution of state funds.

The program provides low interest, low cost of issuance direct loans to small public water systems. Direct loans are designed for smaller projects at or under \$3 million unless otherwise approved by the authority board. The direct loan sources are capitalization grant funds and re-loan funds.

Leveraged loans are designed primarily for investment grade borrowers with projects over \$3 million. This type of loan is used as security for bonds that are sold to increase the fund's loan capacity. The loan source comes from capitalization grant funds, state match funds and bond proceeds. In 2015, the program started issuing leveraged loans using a cash flow fund concept, to further enhance the leveraging capabilities and liquidity of the fund. The leveraged loan structure may use the cash flow or reserve fund model in the future based on the authority board's decisions and current economic conditions. From July 1, 2016 thru June 30, 2017, the leveraged loan interest rate was 70 percent of the market rate including the administrative fee of up to 1.25 percent. The market rate of bonds is determined on the day of sale as the all-in bond yield or all costs considered of the AAA rated drinking water revenue bonds sold by the authority. The authority board determines the interest rate for direct loans, the interest rate subsidy for leveraged loans, and length of term for both direct and leveraged loans and length of term for direct loans and leveraged loans by the end of each calendar year, for the following year.

Administrative fee income is deposited into an account separate from the fund and is used for the agencies staffing and operations expenses. Administrative fee income will continue to partially fund planning grants in 2018. Administrative fee income, as available, is used to reimburse the authority for state match funds deposited to the fund. The program reserves the right to accrue up to 1.25 percent administrative fee on all loans if it is determined that additional funds are needed to cover administrative costs and/or repay the state match provided by the authority. Up to \$1 million of Water Pollution Control Revolving Fund administrative fees collected from loans may be transferred to the Drinking Water Revolving Fund to pay for administrative costs of the Drinking Water Revolving Fund.

Administrative fees received from Drinking Water Revolving Fund loans for 2018 are estimated at \$3,820,000. These funds are used for direct program costs including legal and accounting fees, trustee fees and other consultant fees, in addition to labor and overhead allocations of the authority, division and DLG. Total costs for administration of the fund are estimated at \$1,925,000 and exclude any state match repayment. A portion of the state match may be paid from Drinking Water Revolving Fund set-aside grant monies. Appendix F: DWRF Administrative Fee Account consists of a table showing the administrative fee account activity since inception.

Each year, the eligibility list needs are compared against the loan capacity of the fund. Current needs exceed \$6 billion. Continued leveraging assists more communities on the project eligibility list (Appendix A: DWRF 2018 Project Eligibility List) to achieve compliance with the Safe Drinking Water Act. To date, the leveraged loan rates have been in the range of 1.86 percent to 4.60 percent. Although no interest income on the grant funds and state match funds accrue to the fund from leveraged loans, the perpetual nature of the fund remains in place. For more detail, please see Attachment III: Calculation of DWRF Loan Capacity for 2018.

Through June 30, 2017, the state received a total of \$334,519,600* in federal capitalization grants (includes the \$6,666,667 transfer back to the Water Pollution Control Revolving Fund in 2003). Of this amount, \$82,961,385 was set-aside for non-loan activities. The state expects to receive, but is unable to anticipate, the amount and funding levels of the federal fiscal year 2018 capitalization grant. For appendices and table purposes, the 2017 amounts were assumed for 2018 and may (or may not) be accurate.

Appendix B: DWRF 2018 Project Priority / Fundable List documents nine additional projects that completed a preliminary eligibility assessment through August 2017. The nine projects identified eligible project costs of \$9,534,000. Based on the 2017 eligibility survey responses, 59 new projects were added to Appendix B in the amount of \$894,676,579 and 59 projects were removed due to project completion or at the request of the entity.

*The 2017 DWRF Capitalization Grant was awarded on August 7, 2017. These numbers include the 2017 DWRF Capitalization Grant.

PROPORTIONALITY

The State of Colorado meets the Drinking Water State Revolving Fund proportionality regulations by assigning project funding, from repayments and/or interest earnings, in an amount equivalent to the Drinking Water State Revolving Fund state match requirement.

TRANSFER ACTIVITIES

As authorized by Congress, Section 302 of the Safe Drinking Water Act authorizes a state to transfer up to 33 percent of the capitalization grant (in a fiscal year) from one revolving fund to the other, i.e from the Drinking Water Revolving Fund to the Water Pollution Control State Revolving Fund and vice versa. In turn, 33 percent of the cumulative capitalization grants for federal fiscal years 1997-2017 (total grants at \$334,519,600) may be reserved from the Drinking Water Revolving Fund and transferred to the Water Pollution Control Revolving Fund and vice versa. For more detail, refer to the table in Attachment V: Net Funds Available for Transfer, which itemizes the amount of net State Revolving Fund program monies available for transfer between the two funds.

In 2018, based on the commission and governor's approvals, a transfer of no more than \$10 million may be transferred to or from the Drinking Water Revolving Fund into or out of the Water Pollution Control Revolving Fund. The exact amount of the transfer, if any, will be determined after the loan demands are determined. If a transfer is pursued, a stakeholder group will be notified of the state's intent to transfer funds. Any transfer of capitalization grant funds will be deposited in the appropriate program and will be available for loans. None of the transferred funds will be used for administrative purposes. With the

statutory language approved by the Colorado State General Assembly in 2002, transfers can be made from one account to the other with appropriate approvals.

Given the low level of remaining grant monies in the fund, a 2018 transfer of grant funds out of the Drinking Water Revolving Fund is unlikely. It is estimated that a transfer of \$5 - \$10 million to or from either fund will reduce the level of that program by \$1 - \$2.5 million per year over the next 20 years. The Drinking Water Revolving Fund set-asides would not be affected and the remainder of the allocation would be deposited into the revolving fund.

CROSS-COLLATERALIZATION ACTIVITIES

Beginning in calendar year 1999, the two revolving funds, pledged monies on deposits in one fund to act as additional security for bonds secured by monies on deposits in the other fund. This mechanism was utilized for both programs in 1999 and, as a result, the bond ratings for both programs were upgraded to AAA by all three bond rating agencies. This upgrade translated to lower interest rates and therefore more savings for the borrowers of both programs. These savings continue today.

OPERATOR CERTIFICATION

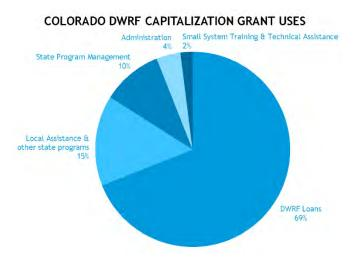
The 1996 amendments to the federal Safe Drinking Water Act required that states develop certification programs for operators of water treatment plants and distribution systems. House Bill 00-1431 adopted by the Colorado General Assembly revised the existing Colorado operators certification program, in part to meet the new federal requirements. In accordance with revised state statute, the division and the Water and Wastewater Facility Operators Certification Board have developed a program to implement federal requirements. The EPA approved the program. You can get more detail on the program here (Facility operator certification).

PRIVATE NONPROFIT PUBLIC WATER SYSTEMS

In May of 2015, Governor Hickenlooper signed Senate Bill 15-121 that amended the authority's statute to allow private, nonprofit public water systems with projects listed on the Drinking Water Revolving Fund eligibility list, to receive financial assistance. The authority board approved the funding parameters and eligibility for private nonprofit public water systems. These systems are considered the same as government agencies, with the exception of design/engineering grants. Private nonprofits are not eligible to receive design/engineering grants. Similar to government agencies, private nonprofit public water systems projects are evaluated on a case by case basis and may require additional covenants and conditions to ensure the success of projects and the perpetuity of the Drinking Water Revolving Fund.

Set-Aside Activities

Colorado may set-aside 31 percent of the capitalization grant for non-project or set-aside activities necessary to accomplish requirements of the Safe Drinking Water Act. Work plans are developed and submitted to EPA describing activities to be accomplished with the fund. The authority provides the 20 percent state match to receive the federal capitalization grant. Since federal fiscal year 2002 grant, the 20 percent match for the set-aside portion comes from the loan administrative fee account. The division provides the additional 1:1 match required for Public Water System Supervision program.



It is the division's responsibility to determine

the amount of funds necessary under each set-aside and to meet the obligations of the Safe Drinking Water Act. The financial status of the set-asides are summarized in Appendix D: DWRF Set-Aside Activity. The administration of the 2017 set-aside funds are listed below.

The federal fiscal year 2017 capitalization grant amount was \$14,344,000. A description of each set-aside and the funding earmarked from the 2017 capitalization grant for each activity is detailed below.

FFY 17 Colorado Set Aside Request Summary		
Administration and Technical Assistance	4%	\$573,760.00
Small System Training and Technical Assistance (SSTTA)	2%	\$286,880.00
State Program Management	10%	\$1,434,400.00
Local Assistance and Other State Programs	15%	\$2,151,600.00
*Capacity Development	10%	\$1,434,400.00
*Wellhead Protection	5%	\$717,200.00
	Total	\$4,446,640.00

^{*}included in local assistance and other state program percentages.

ADMINISTRATION AND TECHNICAL ASSISTANCE SET-ASIDE (4%)

Federal Fiscal Year 2018 - Requested Amount \$573,760

These monies support on-going administration of the fund and may also support technical assistance to public water systems (established if Colorado opts to submit an EPA approved technical assistance work plan). Whether or not a work plan is approved, Colorado intends to take the full set-aside.

Use of funds and expected accomplishments

Funds are used to cover administrative and technical assistance expenses related to projects and activities authorized under the Safe Drinking Water Act, including the provision of technical assistance to public water systems as identified in the EPA approved work plan.

SMALL SYSTEM TRAINING AND TECHNICAL ASSISTANCE (SSTTA) (2%)

Federal Fiscal Year 2018 - Requested Amount \$286,880

These monies support on-going training and technical assistance to small systems serving less than 10,000 people established in the triennial EPA approved work plan focusing on the capacity development strategy. Colorado intends to take the full set-aside.

Use of funds and expected accomplishments

Funds are used to provide technical assistance and training programs for small systems. A portion of the technical assistance provided may be concurrent with sanitary surveys conducted at small water systems.

STATE PROGRAM MANAGEMENT (10%)

Federal Fiscal Year 2018 - Requested Amount \$1,434,400

This amount covers administration of the state Public Water System Supervision (PWSS) program established in the EPA approved state program management work plan for state fiscal years 2017-2019.

The act requires this set-aside be matched one-for-one with available state expenditures. The dollar-for-dollar match requirement will be met by utilizing drinking water program general funds, drinking water operator certification fees, drinking water related expenditures from the state laboratory, and 1993 drinking water grant matching funds from the division. The laboratory contribution includes analyses of drinking water samples. According to the Safe Drinking Water Act, state program match funds that were expended in 1993 can be used to provide up to 50 percent of the set-aside match. Current year state funds in excess of the minimum required for the Public Water System Supervision program grant included in the EPA performance partnership grant may also be used.

The state match allows the division to take the full set-aside and the division intends to take the full amount.

Use of funds and expected accomplishments

A portion of this set-aside will be used to support staff to accomplish Safe Drinking Water Act program requirements including:

- Data management system upgrades and maintenance.
- Improved system communication resulting in compliance progress and attainment.
- Effective program oversight, compliance assurance, enforcement, rule adoption, regulatory development, public water system assistance and capacity development.
- Staffing for engineering, compliance assurance, compliance assistance, rule management, data management, enforcement, administration, sampling, SWAP support, sanitary surveys, program management, contract oversight, early rule implementation, training and technical assistance and for implementing a capacity development strategy.
- Computer acquisition and employee expenses including furniture, vehicles, operational costs and indirect costs.

LOCAL ASSISTANCE AND OTHER STATE PROGRAMS (15%)

Federal Fiscal Year 2018 - Requested Amount \$2,151,600

This amount provides assistance with five activities: capacity development programs, wellhead protection program, source water protection activities (SWAP), SWAP land acquisition and SWAP implementation. Colorado intends to take the full set-aside, 15 percent from the capitalization grant. However, no more than 10 percent may be allocated for any single activity. See the requested amounts and targets below.

CAPACITY DEVELOPMENT (10%)

Federal Fiscal Year 2018 - Requested Amount \$1,434,400

This request is to assist new and existing systems to achieve and maintain technical, managerial and financial capacity as well as to support SWAP activities.

Use of funds and expected accomplishments

- Implement the Safe Drinking Water Program training strategy.
- Support and maintain source water assessment and protection program (SWAP) which provides
 the public with information about their drinking water and create a way for the community to
 get involved with protecting the quality of their drinking water.
- Provide continued one-on-one water system training and technical assistance.
- Leverage the results of the Safe Drinking Water Program's failure and root cause analysis project report to assess trends in water system compliance and performance. The report provides a valuable baseline for comparing, measuring and evaluating the effectiveness of capacity development program activities in years ahead.
- Utilize system self-reported data and information as well as the list of enforcement actions to
 proactively identify trends that suggest a system might lack technical, managerial or financial
 capacity and prioritize assistance efforts.
- Support and enhance the efforts of the Safe Drinking Water Program to monitor water system
 compliance via water quality laws and regulations to detect non-compliance and respond to
 violations quickly, fairly and consistently to limit the risk of harm to public health and the
 environment.
- Support and enhance the efforts of the Safe Drinking Water Program to conduct sanitary surveys
 of public water systems, review public water system designs for conformance with design
 criteria, prepare and distribute technical assistance materials and track system compliance with
 follow-up requirements.
- Collaborate with division staff to leverage and focus resources on systems with issues that are indicative of a lack of capacity. This may include but is not limited to disinfection, disinfection byproduct and/or radionuclide issues.
- Partner with drinking water technical assistance providers, associations and other non-profit
 organizations to apply resources to assisting systems of concern.
- Support collaboration among all drinking water systems, assist smaller systems in understanding their problems and potential solutions. Use performance based approaches to develop training.

- Support and enhance the efforts of the Safe Drinking Water Program to promote treatment process optimization and provide training and recognition for surface water treatment facilities in Colorado.
- Expand and enhance performance based training based on the EPA area wide optimization program model.
- Expand Safe Drinking Water Program excellence initiatives to source protection, distribution systems and other operations and management areas.
- Expand Safe Drinking Water Program excellence initiatives to ground water systems to enable all systems to strive for excellence.
- Expand Safe Drinking Water Program excellence initiatives to provide opportunities for individual certified operators to pursue excellence.
- Support and provide cross-media cooperation in inspections, enforcement, compliance assistance, and technical assistance coaching where possible; conserve resources where practical.
- Provide technical expertise and assistance to local watershed initiatives, local governments, and community and non-community drinking water systems in obtaining technical and financial assistance to develop, implement and ensure long-term success of source water protection plans.
- Conduct technical, managerial and financial capacity reviews for all new water systems and
 water systems applying for Drinking Water Revolving Fund loans to ensure these systems will
 operate into the future with fewer difficulties, be financially secure and managed with the best
 interests of the water users in mind.
- Enhance communication and collaboration with the Colorado operator certification program to
 ensure that available training services meet operator training needs and professional
 development goals. Identify and overcome barriers associated with cross-program work planning
 and coordination.
- Continue to foster partnerships through Colorado's water/wastewater agency response network and national incident management system initiative to promote security and all-hazards preparedness throughout the state's drinking water community.
- Direct and support local health departments and counties utilizing set-aside funds to conduct field evaluations of non-community groundwater systems.
- Maintain staff support related to the above activities, including grant and contract management when activities are performed by a third-party.

WELLHEAD PROTECTION PROGRAM (WPP) (5%)

Federal Fiscal Year 2018 Requested Amount \$717,200

This is to delineate and assess source water areas for groundwater systems, produce new wellhead protection/source water protection assessment reports as necessary, and support development and implementation of local ground water protection plans.

Use of funds and expected accomplishments

- Completion of new and/or revised ground water source water delineations.
- Enhanced groundwater susceptibility assessments to improve compliance.

- Improved ground water protection plans to minimize source contamination.
- Enhanced wellhead protection/source water assessment and protection data management.
- Enhanced community information and education.
- Improved data compilation and reporting.
- Financial and technical assistance to facilitate groundwater protection plans.
- Coordinate and perform community and non-community groundwater sanitary surveys.
- Compilation and reporting of the national source water protection measures to EPA.

Public Review and Comment

On September 8, 2017, the commission published this Intended Use Plan and held an administrative action hearing on October 10, 2017, at which time the state's 2018 Intended Use Plan, including the 2018 Drinking Water Revolving Fund project eligibility list and project priority/fundable list, was approved. During the annual project eligibility list survey process, the division contacted government agencies and private nonprofit entities to identify potential projects for the 2018 Drinking Water Revolving Fund - Intended Use Plan. Each year, the Intended Use Plan will be amended to include additional Drinking Water Revolving Fund projects and other appropriate changes. The division will continually seek public review and comment for the proposed list of eligible projects and the Intended Use Plan will be brought to the commission for annual approval.

Attachment I: Drinking Water Revolving Fund Priority Scoring Model

Drinking Water Quality and Public Health	Points (245 possible)
Project addresses a documented waterborne disease outbreak associated with the system within the last 24 months.	35
Project corrects or prevent violations of MCLs (primary standards) ¹ .	20
 Nitrate, nitrite, TCR. 	30
 Total trihalomethanes, total haloacetic acids. 	25
Arsenic, selenium.	20
Other regulated contaminants.	15
Project corrects or prevents exceedances of MCLs for radionuclides.	35
Project corrects inadequate treatment techniques that are unable to satisfy the requirements for: • Surface water. • GWUDI. • Groundwater.	20
Project corrects exceedances of secondary drinking water standards.	10
System has inadequate supply* to meet all current domestic water supply demands. *System must provide records of water usage to substantiate supply is inadequate.	25
Project will correct or prevent:	
 Inadequate distribution due to system deterioration (e.g., 	20
experiencing multiple line breakages).	20
 Inadequate distribution due to chronic low pressure. 	15
 Inadequate storage. 	15
Demand exceeding design capacity.	10
	5
Project incorporates fluoridation.	10

Affordability	Points (175 Possible)
Median Household Income (MHI) of service area.	
<50% of state MHI	35
 Between 51% and 80% of state MHI. 	20
 Between 81% and 100% of state MHI. 	5
>100% of state MHI.	0

Affordability (continued)	Points		
User Fees (projected water rate at 110%/tap/MHI):			
• Rates are >1.62%.	35		
 Rates are between 1.22% and 1.62%. 	20		
 Rates are between 0.89% and 1.22%. 	10		
 Rates are between 0.03% and 0.89%. 	5		
 Rates are <0.03%. 	0		
OR			
User Fees for a combined water & sewer fund (projected combined rates at 110%/tap/MHI)			
Rates are >2.70%	35		
 Rates are between 2.04% and 2.70%. 	20		
 Rates are between 1.60% and 2.04% 	10		
 Rates are between 0.11% and 1.60%. 	5		
• Rates are <0.11%	0		
Projected water debt per tap compared to MHV			
• Debt is >1.35%.	35		
Debt is between 0.43% and 1.35%.	20		
Debt is between 0.09% and 0.43%.	10		
 Debt is >0.0 and <0.09%. 	5		
OR			
Projected water & sewer debt (for combined systems) per tap compared			
to MHV: • Debt is >2.42%.	35		
 Debt is >2.42%. Debt s between 1.24% and 2.42%. 	20		
 Debt is >0.29% and less than 1.24%. 	5		
Population served criteria:			
• <500.	35		
Between 500 and 1,000. Retween 1,000 and 2,000.	25		
 Between 1,000 and 2,000. Between 2,000 and 5,000. 	20		
Between 2,000 and 5,000.Between 5,000 and 10,000.	15		
>10,000.	5		
• >10,000.	0		
Assessed Value/Household			
Assessed Value per household is <\$9,560.	35		
 Assessed Value per household is between \$9,561 and \$18,500. 	20		
 Assessed Value per household is between \$18,501 and \$35,745. 	10		
 Assessed Value per household is greater than \$35,746 	0		

CPDWR Compliance	Points (30 possible)
Project addresses an enforcement action by a regulatory agency and the facility is currently in violation of CPDWRs.	30
Project addresses a facility's voluntary efforts to resolve a possible violation and will mitigate the issuance of a consent order, notice of violation or other enforcement action.	20
Project is designed to maintain CPDWR compliance or to meet new requirements.	15
System is currently meeting all CPDWRs.	10
Source Protection and Conservation	Points (25 possible)
Project addresses vulnerability to potential pollution by conditions identified in an approved source water protection area assessment: • Point source discharge within a delineated area. • Area impacted by agricultural chemical use or run-off. • Area subject to oil/gas/mineral operations. • Unprotected watershed area.	15 (for one or more)
Project establishes a protective zone to address potential pollution as a result of wildfires in burn scar areas.	10
Utility rate structure currently in place: Increasing block rates. Seasonal rates. Uniform.	15 10 0
Project will implement water metering, leak detection and/or other water conservation and efficiency infrastructure applications at a minimum of 20% of total project costs.	10

Sustainability*	Points (30 possible)
 Project seeks to: Correct compliance issues, water quality problems, and/or water supply problems through physical consolidation and regionalization of water systems. Correct and/or improve security of the water system. Incorporate beneficial uses of water treatment plant sludge and/or alternative concentrate management options in an approved Beneficial Use Plan². 	10 10 10

Sustainability* Continued	Points
Project promotes sustainable utilities and/or communities through a	
utility management plan that:	
 Secures a replacement fund for the rehabilitation and replacement 	5
of aging and deteriorating infrastructure as needed.	
 Provides sufficient revenues to meet O&M and capital needs. 	5
 Demonstrates that the facility has maintained licensed/certified 	5
operators, adequate staffing to properly operate and maintain the	
facility and will continue to do so.	
 Incorporates a fix-it-first planning methodology. 	5

Readiness to Proceed	Points (20 possible)
Project has secured one or more of the following: • Plans and specification approved.	10
Project has funding secured by multiple assistance providers	10

This accommodates repeat violations and provides indicators for both chronic and acute health hazards.
 The Hazardous Materials and Waste Management Division is the agency responsible for implementing the Regulations Pertaining to the Beneficial Use of Water Treatment Sludge and Fees applicable to the Beneficial Use of Sludges pursuant to 5CCR1003-7.

Attachment II: Application of Additional Subsidization

Additional Subsidization		
Additional subsidization points = (Affordability Score + Water Quality & Public Health)	Maximum Percent of Loan Principal as Principal Forgiveness*	
≥170 points	80% principal forgiveness	
140-170 points	60% principal forgiveness	
100-139 points	40% principal forgiveness	
<100 points	20% principal forgiveness	

^{*}No one project can receive more than 50 percent of total amount of funds that have been set-aside for additional subsidization for that fiscal year. For example, if Colorado has set-aside \$2 million for FY2018 to be provided as additional subsidization, no project can receive more than \$1 million in principal forgiveness. The additional subsidy is on top of planning grants and design/engineering grants.

Attachment III: Estimated Loan Capacity for 2018

ESTIMATED LOAN CAPACIT	Y FOR 2018	
DWRF capitalization grants (to be used for loans)		\$ 251,558,217
DWRF capitalization grant obligated for loans	as of 6/30/2017	\$ 239,610,181
Total capitalization grant funds available to be obligated for new loans	6/30/2017	\$ 11,948,036
Estimated 2018 Capitalization Grant - project funds only		\$ 9,897,360
less: transfer to WPCRF in 2018		-
Total grant funds available to ob	ligate for future loans	\$ 21,845,396
Re-loan funds available for future loans in re-loan account	as of 6/30/2017	\$ 47,812,279
plus: de-allocation of reserves and transfer to re-loan	on 9/1/2017	\$ 13,929,290
plus: de-allocation of reserves and transfer to re-loan	on 9/1/2018	\$ 16,549,182
less: Re-loan funds obligated to loans - approved not executed		-
Total r	e-loan funds available	\$ 78,290,751
Total gr	ant plus re-loan funds	\$ 100,136,146
less: Open pool loans remaining balance	as of 6/30/2017	\$ 20,519,125
less: Open pool loans approved but not executed		\$ 0
	Total funds available	\$ 79,617,022
Leveraged Loans x 1.4		\$ 111,463,830
2018 DWRF Loan	Capacity Estimate	\$ 111,463,830

Attachment IV: Net Funds Available for Transfer

Year	Transaction	Banked Transfer Ceiling	Transferred from WPCRF -DWRF	Transferred from DWRF- WPCRF	WPCRF Funds Available for Transfer	DWRF Funds Available for Transfer
1997	CG Award	\$5.6			\$5.6*	\$5.6*
1998	CG Award	\$8.8			\$8.8	\$8.8
1999	CG Award	\$12.1			\$12.1	\$12.1
1999	Transfer	\$12.1	\$6.7**		\$5.4	\$18.8
2000	CG Award	\$15.6			\$8.9	\$22.3
2001	CG Award	\$19.1			\$12.4	\$25.8
2002	CG Award	\$23.6			\$16.9	\$30.3
2003	CG Award	\$28.0			\$21.3	\$34.7
2003	Transfer	\$28.0		\$6.7**	\$28.0	\$28.0
2004	CG Award	\$32.2			\$32.2	\$32.2
2005	CG Award	\$36.7			\$36.7	\$36.7
2006	CG Award	\$41.5			\$41.5	\$41.5
2007	CG Award	\$46.3			\$46.3	\$46.3
2008	CG Award	\$51.0			\$51.0	\$51.0
2009	CG Award	\$55.7			\$55.7	\$55.7
2010	CG Award	\$75.1			\$75.1	\$75.1
2011	CG Award	\$80.5			\$80.5	\$80.5
2012	CG Award	\$85.8			\$85.8	\$85.8
2013	CG Award	\$90.8			\$90.8	\$90.8
2014	CG Award	\$95.8			\$95.8	\$95.8
2015	CG Award	\$101.0			\$101.0	\$101.0
2016	CG Award	\$105.7			\$105.7	\$105.7
2017	CG Award	\$110.4			\$110.4	\$110.4

All dollar figures are in millions.

^{*} Transfers could not occur until one year after the Drinking Water Revolving Fund was established.

^{** \$6.7} million capitalization grant funds.

PWSID	Project Number	Entity Project Na	me Project City	Project County	Project Description	Project Cost	Population	Entity Type
CO0121025	140010D	Academy Water and Sanitation District	Colorado Springs	EI Paso	Improvement/Expansion of Water Treatment Facility; Construction or Rehabilitation of Distribution and/or Transmission Lines; Water Storage Facilities; Water Supply Facilities; Water Meters; Source Water Protection Plan	\$2,100,000	810	Gov
CO0136100	130350D	Aguilar, Town of	Aguilar	Las Animas	New Water Treatment Facilities; Construction or Rehabilitation of Distribution and/or Transmission Lines; Water Storage Facilities; Water Supply Facilities; Water Meters	\$17,000,000	492	Gov
CO016001	140020D	Akron, Town of	Akron	Washington	Improvement/Expansion of Water Treatment Facility; Consolidation of Water Treatment Facilities; Construction or Rehabilitation of Distribution and/or Transmission Lines; Water Storage Facilities; Water Supply Facilities; Water Meters; Source Water Protection Plan; Green Infrastructure	\$80,000	1,903	Gov
CO0102100	140030D	Alamosa, City of	Alamosa	Alamosa	Improvement/Expansion of Water Treatment Facility; Construction or Rehabilitation of Distribution and/or Transmission Lines; Water Supply Facilities; Water Meters	\$5,500,000	9,500	Gov
CO147001	140050D	Alma, Town of	Alma	Park	Improvement/Expansion of Water Treatment Facility; Water Storage Facilities; Water Meters; Green Infrastructure	\$295,000	280	Gov
CO0111100	143020D	Antonito, Town of	Antonito	Conejos	Improvement/Expansion of Water Treatment Facility; Consolidation of Water Treatment Facilities; Construction or Rehabilitation of Distribution and/or Transmission Lines; Water Storage Facilities; Water Supply Facilities; Source Water Protection Plan	\$4,678,000	800	Gov
CO0160175	140080D	Arabian Acres Metropolitan District	Woodland Park	Teller	New Water Treatment Facilities; Improvement/Expansion of Water Treatment Facility; Consolidation of Water Treatment Facilities; Connection to a New or Existing Water Treatment Facility; Construction or Rehabilitation of Distribution and/or Transmission Lines; Water Supply Facilities; Water Meters; Green Infrastructure	\$5,475,000	392	Gov
CO0103095	143540D	Arapahoe County Galbraith Est	ntes Strasburg	Arapahoe	Improvement/Expansion of Water Treatment Facility; Water Supply Facilities	\$225,000	17	PNFP
CO0137001	140090D	Arriba, Town of	Arriba	Lincoln	New Water Treatment Facilities; Improvement/Expansion of Water Treatment Facility; Construction or Rehabilitation of Distribution and/or Transmission Lines; Water Storage Facilities; Water Supply Facilities; Water Meters; Source Water Protection Plan; Green Infrastructure	\$1,275,000	215	Gov
CO0130001	130130D	Arvada, City of	Arvada	Jefferson	Improvement/Expansion of Water Treatment Facility; Construction or Rehabilitation of Distribution and/or Transmission Lines; Water Storage Facilities; Water Supply Facilities; Water Meter	\$203,200,000	115,000	Gov
CO0230036	143550D	Aspen Park Metropolitan District	Aspen Park	Jefferson	Improvement/Expansion of Water Treatment Facility; Construction or Rehabilitation of Distribution and/or Transmission Lines; Water Storage Facilities; Water Supply Facilities; Water Meters	\$1,000,000	200	Gov
CO0162125	140120D	Ault, Town of	Ault	Weld	Construction or Rehabilitation of Distribution and/or Transmission Lines; Water Storage Facilities	\$1,400,000	1,580	Gov
CO0103005	140130D	Aurora, City of	Aurora	Adams; Arapahoe	Improvement/Expansion of Water Treatment Facility; Construction or Rehabilitation of Distribution and/or Transmission Lines; Water Supply Facilities; Water Meters; Source Water Protection Plan; Green Infrastructure	\$507,110,373	351,200	Gov
CO0151050	160060D	Avondale Water and Sanitation District	Avondale	Pueblo	Improvement/Expansion of Water Treatment Facility; Construction or Rehabilitation of Distribution and/or Transmission Lines; Water Storage Facilities; Water Supply Facilities	\$2,230,000	1,585	Gov
CO0155200	960060D	Baca Grande Water and Sanitation District	Crestone	Saguache	Construction or Rehabilitation of Distribution and/or Transmission Lines; Water Storage Facilities; Green Infrastructure	\$658,000	1,200	Gov
CO107135	140140D	Baseline Water District	Boulder	Boulder	Construction or Rehabilitation of Distribution and/or Transmission Lines; Water Meters	\$1,050,000	1,000	Gov
CO0134030 CO0130138	140150D 140160D	Bayfield, Town of Bear Creek Water and Sanitation District	Bayfield Lakewood	La Plata Jefferson	Construction or Rehabilitation of Distribution and/or Transmission Lines Connection to a New or Existing Water Treatment Facility; Construction or Rehabilitation of Distribution and/or Transmission Lines	\$1,500,000 \$558,500	2,573	
CO0118002	140170D	Bell Mountain Ranch Metropolitan Dist BMR Metro Di	strict Castle Rock	Douglas	Improvement/Expansion of Water Treatment Facility; Consolidation of Water Treatment Facilities; Construction or Rehabilitation of Distribution and/or Transmission Lines; Water Storage Facilities; Water Supply Facilities; Green Infrastructure	\$9,750,000	1,200	Gov
CO0119139	140180D	Bellyache Ridge Metropolitan District	Wolcott	Eagle	Construction or Rehabilitation of Distribution and/or Transmission Lines; Water Supply Facilities	\$885,000	180	Gov
								$\overline{}$

PWSID	Project Number	Entity	Project Name	Project City	Project County	Project Description	Project Cost	Population	Entity Type
CO010102	960070D	Bennett, Town of		Bennett	Adams	New Water Treatment Facilities; Connection to a New or Existing Water Treatment Facility; Construction or Rehabilitation of Distribution and/or Transmission Lines; Water Storage Facilities; Water Supply Facilities; Water Meters	\$143,400,000	2,400	Gov
CO0135138	140200D	Berthoud, Town of		Berthoud	Larimer	Improvement/Expansion of Water Treatment Facility; Construction or Rehabilitation of Distribution and/or Transmission Lines; Water Meters	\$4,200,000	5,900	Gov
CO0132001	140210D	Bethune, Town of		Bethune	Kit Carson	Improvement/Expansion of Water Treatment Facility; Connection to a New or Existing Water Treatment Facility; Construction or Rehabilitation of Distribution and/or Transmission Lines; Water Storage Facilities; Water Supply Facilities; Water Meters; Green Infrastructure	\$235,000	297	Gov
CO0151100	160070D	Beulah Water Works District		Beulah	Pueblo	Construction or Rehabilitation of Distribution and/or Transmission Lines	\$6,000,000	320	Gov
CO0124147	140220D	Black Hawk, City of		Black Hawk	Gilpin	Improvement/Expansion of Water Treatment Facility; Construction or Rehabilitation of Distribution and/or Transmission Lines; Water Storage Facilities; Water Supply Facilities; Source Water Protection Plan	\$43,500,000	118	Gov
CO0112100	140230D	Blanca, Town of		Blanca	Costilla	Construction or Rehabilitation of Distribution and/or Transmission Lines; Water Supply Facilities; Source Water Protection Plan	\$1,000,000	374	Gov
CO0130005	090710D	Blue Mountain Water District		Golden	Jefferson	Improvement/Expansion of Water Treatment Facility; Water Meters	\$1,000,000	380	Gov
CO0159005	170020D	Blue River Valley Ranch Lakes		Silverthorne	Summit	Improvement/Expansion of Water Treatment Facility; Construction or Rehabilitation of Distribution and/or Transmission Lines; Water Storage Facilities; Water Supply Facilities; Water Meters	\$1,500,000	130	PNFP
CO0121060	140240D	Bobcat Meadows Metropolitan District		Falcon	El Paso	Improvement/Expansion of Water Treatment Facility	\$900,000	440	Gov
CO0115152	140250D	Bone Mesa Domestic Water District		Paonia	Delta	Construction or Rehabilitation of Distribution and/or Transmission Lines	\$1,200,000	000 425	Gov
CO0151150	130570D	Boone, Town of		Boone	Pueblo	New Water Treatment Facilities; Improvement/Expansion of Water Treatment Facility; Connection to a New or Existing Water Treatment Facility; Construction or Rehabilitation of Distribution and/or Transmission Lines; Water Storage Facilities; Water Supply Facilities; Water Meters; Source Water Protection Plan; Green Infrastructure	\$1,310,000	351	Gov
CO0107152	140260D	Boulder, City of		Boulder	Boulder	Improvement/Expansion of Water Treatment Facility; Construction or Rehabilitation of Distribution and/or Transmission Lines; Water Storage Facilities; Water Supply Facilities; Water Meters; Green Infrastructure	\$265,752,780	115,000	Gov
	140270D	Branson, Town of		Branson	Las Animas	Improvement/Expansion of Water Treatment Facility; Construction or Rehabilitation of Distribution and/or Transmission Lines; Water Supply Facilities	\$1,020,000	65	Gov
CO0159020	140280D	Breckenridge, Town of		Breckenridge	Summit	New Water Treatment Facilities; Improvement/Expansion of Water Treatment Facility; Connection to a New or Existing Water Treatment Facility; Construction or Rehabilitation of Distribution and/or Transmission Lines; Water Storage Facilities; Water Supply Facilities; Water Meters	\$67,802,000	36,000	Gov
CO0101025	170030D	Brighton, City of		Brighton	Adams, Weld	New Water Treatment Facilities; Improvement/Expansion of Water Treatment Facility; Construction or Rehabilitation of Distribution and/or Transmission Lines; Water Storage Facilities; Water Supply Facilities; Water Meters; Source Water Protection Plan; Green Infrastructure	\$157,715,000	36,765	Gov
CO0150200	140290D	Bristol Water and Sanitation District		Bristol	Prowers	Improvement/Expansion of Water Treatment Facility; Source Water Protection Plan; Green Infrastructure	\$245,000	150	Gov
CO0130010	160080D	Brook Forest Water District		Evergreen	Jefferson	Construction or Rehabilitation of Distribution and/or Transmission Lines; Water Storage Facilities	\$805,000	994	Gov
CO0122050	140300D	Brookside, Town of		Brookside	Fremont	Construction or Rehabilitation of Distribution and/or Transmission Lines; Water Storage Facilities; Water Meters	\$440,000	233	Gov
CO0107155	130170D	Broomfield, City and County of		Broomfield	Broomfield	Improvement/Expansion of Water Treatment Facility	\$15,000,000	67,457	Gov
CO0144001	143660D	Brush, City of		Brush	Morgan	Construction or Rehabilitation of Distribution and/or Transmission Lines	\$877,750	0 65 0 36,000 0 36,765 0 150 0 994 0 233 0 67,457 0 5,400	Gov
CO0108300	140320D	Buena Vista, Town of		Buena Vista	Chaffee	New Water Treatment Facilities; Improvement/Expansion of Water Treatment Facility; Connection to a New or Existing Water Treatment Facility; Construction or Rehabilitation of Distribution and/or Transmission Lines; Water Storage Facilities; Water Supply Facilities; Water Meters; Source Water Protection Plan	\$5,160,000	2,736	Gov

New Water Treatment Examination Connection in a lever or Existing Water Praisment Facilities Connection in a lever or Existing Water Praisment Facilities Connection in a lever or Existing Water Praisment Facilities Connection in a lever or Existing Water Praisment Facilities Connection in the lever of Existing Water Praisment Facilities Connection in the lever of Existing Water Praisment Facilities Connection in the Water Storage Section (1997)	PWSID	Project Number	Entity	Project Name	Project City	Project County	Project Description	Project Cost	Population	Entity Type
CONTINUED 1403000 Surrington City of Surrington Singerton Singer	C00130015	130630D	Buffalo Creek Water District		Buffalo Creek	Jefferson	Improvement/Expansion of Water Treatment Facility; Construction or Rehabilitation of Distribution and/or Transmission Lines; Water Storage Facilities; Water Supply Facilities;	\$320,700	125	Gov
Section Sect	CO0159025	160090D	Buffalo Mountain Metropolitan District		Silverthorne	Summit	· · · · · · · · · · · · · · · · · · ·	\$4,200,000	5,000	Gov
Contraction or Rehabilitation of Distriction and/or Transmission Lines: Water Storage 56.975,000	CO0132005	961890D	Burlington, City of		Burlington	Kit Carson	Treatment Facility; Construction or Rehabilitation of Distribution and/or Transmission Lines;	\$20,000,000	4,200	Gov
Contraction 1403400 Campo, Town of	CO0121075	140330D	Calhan, Town of		Calhan	EI Paso	Construction or Rehabilitation of Distribution and/or Transmission Lines; Water Storage	\$6,975,000	900	Gov
CO123167 1403600 Carbondale, Town of Carbondale Garfield Carbondale Garfield Carbondale Garfield Carbondale, Town of Castle Rock Couly 1403700 Cascade Metropolitan District No. 1 Cascade El Paso New Water Treatment Facilities; Construction or Rehabilitation of Distribution and/or Transmission Lines. Water Storage Facilities; Water Storage Facilities; Water Storage Facilities; Water Meters New Water Treatment Facility; Construction or Rehabilitation of Distribution and/or Transmission Lines. Water Storage Facilities; Water Storage Storage Storage Storage Storage Storage Storage Facilities; Water Storage Facil	CO0105100	140340D	Campo, Town of		Campo	Baca	Treatment Facility; Construction or Rehabilitation of Distribution and/or Transmission Lines;	\$235,000	109	Gov
CO121100 L403700 Carscade Metropolitan District No. 1 Cascade El Paso New Water Treatment Facilities: Construction or Rehabilitation of Distribution and/or Transmission Lines: Water Storage Facilities: Water Meters New Water Treatment Facility: Subter Meters New Water Treatment Facilities: Improvement/Expansion of Water Treatment Facilities: Marer Meters New Water Treatment Facilities: Improvement/Expansion of Water Treatment Facilities: Marer Storage Facilities: Water Storage Facilities: Water Storage Facilities: Water Storage Facilities: Water Storage Facilities: Marer Storage Facilities: Water Machinary Storage Facilities: Water Storage Facilities: Water Storage Facilities: Wate	CO0122100	140350D	Canon City, City of		Canon City	Fremont		\$32,000,000	34,800	Gov
Cascade Flago Transmission Lines; Water Storage Facilities; Water Meters S5,750,000	CO0123167	140360D	Carbondale, Town of		Carbondale	Garfield	11.5	\$5,405,000	6,600	Gov
CO118010 1403800 Castle Rock, Town of Castle Rock Douglas Improvement/Expansion of Water Treatment Facility: Construction or Rehabilitation of Distribution and/or Transmission Lines; Water Supply Facilities: Water Maters: Source Water Protection Plan: Green Protection Plan: Green Protection Plan	CO0121100	140370D	Cascade Metropolitan District No. 1		Cascade	El Paso		\$5,750,000	1,500	Gov
CO0118010 1403800 Castle Rock, Town of Castle Rock Douglas Distribution and/or Transmission Lines; Water Storage Facilities; Water Supply Facilities; \$321,292,257 Water Meters CO0115171 1403900 Cedaredge, Town of Cedaredge Delta Distribution and/or Transmission Lines: Water Storage Facilities; Water Supply Facilities; \$6,665,000 Water Meters; Source Water Protection Plan; Green Infrastructure CO0155500 1404000 Center, Town of Center Saguache Central City Gilpin Transmission Lines: Water Storage Facilities; Water Supply Facilities; Water Supply Facilities; Water Supply Facilities; Water Supply Facilities; Survival Meter Survival Meter Supply Facilities; Survival Meter Su		090210D	Castle Pines Metropolitan District		Castle Rock	Douglas	Construction or Rehabilitation of Distribution and/or Transmission Lines; Water Storage	\$17,210,000	4,000	Gov
CO015570 140400 Center, Town of Center Central City Glipin Facilities; Water Supply Facilities; Water Storage Spanish Lines; Water Storage Spanish Lines; Water Storage Spanish Lines; Water Supply Facilities; Water Meters Spanish Lines; Water Storage Spanish Lines; Water Storage Spanish Lines; Water Supply Facilities; Spanish Lines; Water Supply Facilities; Water Supply Facilities; Spanish Lines; Water Supply Facilities; Water Meters; Source Water Protection Plan Supply Facilities; Water Meters; Source Water Protection Plan; Green Infrastructure CO0122250 140400 Coal Creek, Town of Coal Creek Fremont Facilities; Water Supply Facilities; Water Meters; Source Water Protection Plan; Green Project Supply Facilities; Water Supply Facilities; Water Meters; Source Water Protection Plan; Green Project Supply Facilities; Water Supply Facilities; Water Meters; Source Water Protection Plan; Green Project Supply Facilities; Water Supply Facilities; Water Meters; Source Water Protection Plan; Green Project Supply Facilities; Water Supply Facilities; Water Meters; Source Water Protection Plan; Green Project Supply Fac	CO0118010	140380D	Castle Rock, Town of		Castle Rock	Douglas	Distribution and/or Transmission Lines; Water Storage Facilities; Water Supply Facilities;	\$321,292,257	63,500	Gov
CO0124171 140410D Central City, City of Central City Gilpin New Water Treatment Facilities; Water Supply Facilities; Water Supply Facilities; Source Water Protection Plan CO0124171 140410D Central City, City of Central City Gilpin Plan CO0145090 140420D Cheraw, Town of Cheraw Otero Improvement/Expansion of Water Treatment Facility; Water Supply Facilities \$70,000 CO0124457 140430D Cherokee Metropolitan District Colorado Springs El Paso Plan CO0199006 140440D Cheyenne Wells, Town of Cheyenne Wells Cheyenne Construction or Rehabilitation of Distribution and/or Transmission Lines; Water Storage Facilities; Water Meters; Source Water Protection Plan Storage Facilities; Water Meters; Source Water Protection Plan; Green Infrastructure CO0139180 14040D Coal Creek, Town of Coal Creek Fremont Facilities; Water Supply Facilities; Water Meters; Source Water Protection Plan; Green Project S15,250,000 CO0122250 140460D Coal Creek, Town of Coal Creek, Town of Facilities; Water Supply Facilities; Water Meters; Source Water Protection Plan; Green S800,000	CO0115171	140390D	Cedaredge, Town of		Cedaredge	Delta	Distribution and/or Transmission Lines; Water Storage Facilities; Water Supply Facilities;	\$6,665,000	2,300	Gov
CO0124171 140410D Central City, City of Central City Gilpin Transmission Lines; Water Storage Facilities; Water Supply Facilities; Source Water Protection \$5,710,000 Plan CO0145090 140420D Cheraw, Town of Cheraw Otero Improvement/Expansion of Water Treatment Facility; Water Supply Facilities CO0024457 140430D Cherokee Metropolitan District Colorado Springs El Paso Colorado Springs El Paso Springs Source Water Protection of Rehabilitation of Distribution and/or Transmission Lines; Water Storage Facilities; Water Supply Facilities; Water Meters; Source Water Protection Plan Supply Facilities; Water Meters; Source Water Protection Plan Supply Facilities; Water Meters; Source Water Protection Plan; Green Infrastructure CO0139180 140460D Coll Creek, Town of Coll Creek Fremont Spring Supply Facilities; Water Meters; Source Water Protection Plan; Green Project Supply Facilities; Water Meters; Source Water Protection Plan; Green Supply Spring Supply Facilities; Water Meters; Source Water Protection Plan; Green Supply Spring Supply Facilities; Water Meters; Source Water Protection Plan; Green Supply Spring Supply Facilities; Water Meters; Source Water Protection Plan; Green Supply Spring Supply Facilities; Water Meters; Source Water Protection Plan; Green Supply Spring Supply Facilities; Water Meters; Source Water Protection Plan; Green Supply Spring Supply Facilities; Water Meters; Source Water Protection Plan; Green Supply Spring Supply Facilities; Water Meters; Source Water Protection Plan; Green Supply Spring Supply Facilities; Water Meters; Source Water Protection Plan; Green Supply Spring Supply Facilities; Water Meters; Source Water Protection Plan; Green Supply Spring Supply Facilities; Water Meters; Source Water Protection Plan; Green Supply Spring Supply Facilities; Water Meters; Source Water Protection Plan; Green Supply Spring Supply Facilities; Water Meters; Source Water Protection Plan; Green	CO0155500	140400D	Center, Town of		Center	Saguache	· · · · · · · · · · · · · · · · · · ·	\$2,375,000	2,300	Gov
CO0024457 140430D Cherokee Metropolitan District Colorado Springs El Paso Springs Pacilities; Water Treatment Facilities; Connection to a New or Existing Water Treatment Facilities; Water Meters; Source Water Protection Plan Source Water Protection Plan Supply Facilities; Water Meters; Source Water Protection Plan Supply Facilities; Water Meters; Source Water Protection Plan Supply Facilities; Water Meters; Source Water Protection Plan; Green Infrastructure Supply Facilities; Water Meters; Source Water Protection Plan; Green Project Supply Facilities; Water Meters; Source Water Protection Plan; Green Project Supply Facilities; Water Meters; Source Water Protection Plan; Green Project Supply Facilities; Water Meters; Source Water Protection Plan; Green Project Supply Facilities; Water Meters; Source Water Protection Plan; Green Project Supply Facilities; Water Meters; Source Water Protection Plan; Green Project Supply Facilities; Water Meters; Source Water Protection Plan; Green Project Supply Facilities; Water Meters; Source Water Protection Plan; Green Project Supply Facilities; Water Meters; Source Water Protection Plan; Green Project Supply Facilities; Water Storage Facilities; Wa	CO0124171	140410D	Central City, City of		Central City	Gilpin	Transmission Lines; Water Storage Facilities; Water Supply Facilities; Source Water Protection	\$5,710,000	724	Gov
Colorado Springs El Paso Consolidation of Water Treatment Facilities; Connection to a New or Existing Water Storage Facilities; Water Supply Facilities; Water Meters; Source Water Protection Plan Colorado Springs El Paso Consolidation of Water Treatment Facilities; Connection to a New or Existing Water Storage Facilities; Water Supply Facilities; Water Meters; Source Water Protection Plan Colorado Springs El Paso Construction or Rehabilitation of Distribution and/or Transmission Lines; Water Storage Facilities; Water Meters; Source Water Protection Plan; Green Infrastructure Colorado Springs El Paso Construction or Rehabilitation of Distribution and/or Transmission Lines; Water Storage Facilities; Water Storage Facilities; Water Supply Facilities; Water Meters; Source Water Protection Plan; Green Project Construction or Rehabilitation of Distribution and/or Transmission Lines; Water Storage Facilities; Water Meters; Source Water Protection Plan; Green Project Storage Storage Value Protection Plan; Green Project Storage Project Storage Project Storage Project Storage Project Storage Project	CO0145090	140420D	Cheraw, Town of		Cheraw	Otero	Improvement/Expansion of Water Treatment Facility; Water Supply Facilities	\$70,000	252	Gov
CO0109006 140440D Cheyenne Wells, Town of Cheyenne Wells, Town of Cheyenne Wells Cheyenne Wells Cheyenne Wells Cheyenne Wells Cheyenne Connection to a New or Existing Water Treatment Facility; Water Storage Facilities; Water Supply Facilities; Water Meters; Source Water Protection Plan; Green Infrastructure CO0139180 140450D Clifton Water District Clifton Wesa Construction or Rehabilitation of Distribution and/or Transmission Lines; Water Storage Facilities; Water Supply Facilities; Water Meters; Source Water Protection Plan; Green Project Storage CO0122250 140460D Coal Creek, Town of Coal Creek Fremont Facilities; Water Supply Facilities; Water Meters; Source Water Protection Plan; Green S800,000	CO0024457	140430D	Cherokee Metropolitan District			El Paso	Consolidation of Water Treatment Facilities; Connection to a New or Existing Water Treatment Facility; Construction or Rehabilitation of Distribution and/or Transmission Lines;	\$60,930,000	23,000	Gov
CO0139180 140450D Clifton Water District Clifton Mesa Facilities; Water Supply Facilities; Water Supply Facilities; Water Meters; Source Water Protection Plan; Green Project Construction or Rehabilitation of Distribution and/or Transmission Lines; Water Storage CO0122250 140460D Coal Creek, Town of Coal Creek Fremont Facilities; Water Supply Facilities; Water Supply Facilities; Water Supply Facilities; Water Supply Facilities; Water Meters; Source Water Protection Plan; Green \$800,000	CO0109006	140440D	Cheyenne Wells, Town of		Cheyenne Wells	s Cheyenne	Connection to a New or Existing Water Treatment Facility; Water Storage Facilities; Water	\$10,722,000	945	Gov
CO0122250 140460D Coal Creek, Town of Coal Creek Fremont Facilities; Water Supply Facilities; Water Meters; Source Water Protection Plan; Green \$800,000	CO0139180	140450D	Clifton Water District		Clifton	Mesa	· · · · · · · · · · · · · · · · · · ·	\$15,250,000	35,000	Gov
	CO0122250	140460D	Coal Creek, Town of		Coal Creek	Fremont	Facilities; Water Supply Facilities; Water Meters; Source Water Protection Plan; Green	\$800,000	335	Gov
CO0139185 140470D Collbran, Town of Collbran Mesa Improvement/Expansion of Water Treatment Facility; Construction or Rehabilitation of Distribution and/or Transmission Lines; Water Storage Facilities; Water Supply Facilities \$1,525,000	CO0139185	140470D	Collbran, Town of		Collbran	Mesa		\$1,525,000	660	Gov

PWSID	Project Number	Entity	Project Name	Project City	Project County	Project Description	Project Cost	Population	Entity Type
CO0121140	160110D	Colorado Centre Metropolitan District	t	Colorado Springs	El Paso	Water Supply Facilities	\$310,000	3,600	Gov
CO0151200	160120D	Colorado City Metropolitan District		Colorado City	Pueblo	Consolidation of Water Treatment Facilities; Construction or Rehabilitation of Distribution and/or Transmission Lines; Water Storage Facilities; Water Supply Facilities; Water Meters	\$6,418,000	2,500	Gov
CO0233184	170430D	Colorado Outward Bound School		Leadville	Lake	Improvement/Expansion of Water Treatment Facility; Construction or Rehabilitation of Distribution and/or Transmission Lines; Water Storage Facilities; Water Supply Facilities; Water Meters; Source Water Protection Plan	\$82,000	73	PNFP
CO0121150	130190D	Colorado Springs Utilities		Colorado Springs,	El Paso	Improvement/Expansion of Water Treatment Facility; Construction or Rehabilitation of Distribution and/or Transmission Lines; Water Storage Facilities; Water Supply Facilities; Water Meters	\$883,282,095	470,000	Gov
CO0125155	140490D	Columbine Lake Water District		Grand Lake	Grand	Improvement/Expansion of Water Treatment Facility; Construction or Rehabilitation of Distribution and/or Transmission Lines	\$2,000,000	1,550	Gov
	140500D	Conifer Metropolitan District		Littleton	Jefferson	Improvement/Expansion of Water Treatment Facility; Construction or Rehabilitation of Distribution and/or Transmission Lines; Water Storage Facilities; Water Meters	\$950,000	500	Gov
CO0230019	160130D	Conifer Water Association		Littleton	Jefferson	Improvement/Expansion of Water Treatment Plant; Construction or Rehabilitation of Distribution and/or Transmission Lines; Water Storage Facilities; Water Supply Facilities	\$235,000	900	PNFP
C0142200	130790D	Cortez, City of		Cortez	Montezuma	Improvement/Expansion of Water Treatment Facility; Construction or Rehabilitation of Distribution and/or Transmission Lines; Water Storage Facilities; Water Supply Facilities	\$20,250,000	8,500	Gov
CO0112300	140510D	Costilla County	Costilla County Water & Sanitation System	San Luis	Costilla	New Water Treatment Facilities; Improvement/Expansion of Water Treatment Facility; Construction or Rehabilitation of Distribution and/or Transmission Lines; Water Storage Facilities	\$1,300,000	500	Gov
CO0112700	130070D	Costilla County	Garcia Domestic Water System	San Luis	Costilla	Construction or Rehabilitation of Distribution and/or Transmission Lines; Water Meters	\$420,000	100	Gov
CO0112810	150030D	Costilla County	Viejo San Acacio	Viejo San Acacio	Costilla	New Water Treatment Facilities; Improvement/Expansion of Water Treatment Facility; Construction or Rehabilitation of Distribution and/or Transmission Lines; Water Storage Facilities	\$1,600,000	45	Gov
CO0118020	160140D	Cottonwood Water and Sanitation Dis	trict	Parker	Douglas	Improvement/Expansion of Water Treatment Facility; Construction or Rehabilitation of Distribution and/or Transmission Lines; Water Storage Facilities; Water Supply Facilities; Water Meters	\$28,750,000	5,000	Gov
CO0141188	140520D	Craig, City of		Craig	Moffat	Improvement/Expansion of Water Treatment Facility; Construction or Rehabilitation of Distribution and/or Transmission Lines; Water Storage Facilities; Water Supply Facilities; Green Infrastructure	\$9,500,000	9,500	Gov
CO0115189	170060D	Crawford Mesa Water Association		Crawford	Delta	Improvement/Expansion of Water Treatment Facility; Construction or Rehabilitation of Distribution and/or Transmission Lines; Water Storage Facilities; Water Meters; Green Infrastructure	\$1,750,000	550	PNFP
CO0115188	140530D	Crawford, Town of		Crawford	Delta	Improvement/Expansion of Water Treatment Facility; Construction or Rehabilitation of Distribution and/or Transmission Lines; Water Storage Facilities; Water Meters	\$570,000	425	Gov
CO0014050	160150D	Creede, City of		Creede	Mineral	Improvement/Expansion of Water Treatment Facility; Water Supply Facilities; Water Meters	\$330,000	425	Gov
NA	160160D	Creek Side Estates Water District	Creek Side Estates HOA	Brighton	Adams	New Water Treatment Facilities; Construction or Rehabilitation of Distribution and/or Transmission Lines; Water Storage Facilities; Water Meters	\$2,200,000	225	PNFP
CO0126188	140560D	Crested Butte, Town of		Crested Butte	Gunnison	Improvement/Expansion of Water Treatment Facility; Construction or Rehabilitation of Distribution and/or Transmission Lines	\$1,800,000	1,647	Gov
CO0155188	170070D	Crestone, Town of		Crestone	Saguache	Improvement/Expansion of Water Treatment Facility; Water Supply Facilities	\$16,500	1,300	Gov
CO0160100	140580D	Cripple Creek, City of		Cripple Creek	Teller	Improvement/Expansion of Water Treatment Facility; Construction or Rehabilitation of Distribution and/or Transmission Lines; Water Storage Facilities; Water Supply Facilities; Green Infrastructure	\$1,440,000	1,200	Gov
CO0138005	140590D	Crook, Town of		Crook	Logan	Improvement/Expansion of Water Treatment Facility; Construction or Rehabilitation of Distribution and/or Transmission Lines; Water Storage Facilities; Water Supply Facilities; Water Meters; Source Water Protection Plan; Green Infrastructure	\$610,000	182	Gov

PWSID	Project Number	Entity Project N	ame Project City	Project County	Project Description	Project Cost	Population	Entity Type
CO0113200	170080D	Crowley County Crowley Cou Water Syste	- Ordway	Crowley	Construction or Rehabilitation of Distribution and/or Transmission Lines	\$375,000	5,050	Gov
CO0113300	140610D	Crowley, Town of	Crowley	Crowley	Improvement/Expansion of Water Treatment Facility; Construction or Rehabilitation of Distribution and/or Transmission Lines; Water Storage Facilities; Water Supply Facilities; Water Meters; Source Water Protection Plan; Green Infrastructure	\$400,000	284	Gov
CO0128100	140620D	Cucharas Sanitation and Water District	Cucharas	Huerfano	New Water Treatment Facilities; Improvement/Expansion of Water Treatment Facility; Connection to a New or Existing Water Treatment Facility; Construction or Rehabilitation of Distribution and/or Transmission Lines; Water Storage Facilities; Water Supply Facilities; Water Meters; Source Water Protection Plan; Green Infrastructure	\$1,018,175	1,200	Gov
CO0162200	140630D	Dacono, City of	Dacono	Weld	Construction or Rehabilitation of Distribution and/or Transmission Lines	\$2,754,869	4,200	Gov
CO139205	170090D	de Beque, Town of	DE Beque	Mesa	Improvement/Expansion of Water Treatment Facility; Consolidation of Water Treatment Facilities; Construction or Rehabilitation of Distribution and/or Transmission Lines; Water Supply Facilities; Water Meters	\$2,170,000	550	Gov
CO0103030	160170D	Deer Trail, Town of	Deer Trail	Arapahoe	Improvement/Expansion of Water Treatment Facility; Construction or Rehabilitation of Distribution and/or Transmission Lines; Water Storage Facilities; Water Supply Facilities; Water Meters; Source Water Protection Plan; Green Infrastructure	\$800,000	573	Gov
CO0153200	150040D	Del Norte, Town of	Del Norte	Rio Grande	New Water Treatment Facilities; Improvement/Expansion of Water Treatment Facility; Construction or Rehabilitation of Distribution and/or Transmission Lines; Water Storage Facilities; Water Supply Facilities	\$3,500,000	1,655	Gov
CO0011205	140650D	Delta, City of	Delta	Delta	Construction or Rehabilitation of Distribution and/or Transmission Lines	\$27,000,000	9,000	Gov
NA	143100D	Denver Southeast Suburban Water and Sanitation E	District Parker	Douglas	Improvement/Expansion of Water Treatment Plant; Construction or Rehabilitation of Distribution and/or Transmission Lines; Water Supply Facilities	\$11,000,000	15,000	Gov
CO0159040	140660D	Dillon Valley Metropolitan District	Dillon	Summit	Construction or Rehabilitation of Distribution and/or Transmission Lines; Water Storage Facilities; Water Supply Facilities; Source Water Protection Plan	\$7,005,000	3,000	Gov
CO0159035	140670D	Dillon, Town of	Dillon	Summit	Construction or Rehabilitation of Distribution and/or Transmission Lines; Water Supply Facilities	\$6,200,000	3254	Gov
CO0160295	140690D	Divide MPC Metropolitan District No. 1	Divide	Teller	Improvement/Expansion of Water Treatment Facility; Construction or Rehabilitation of Distribution and/or Transmission Lines; Water Supply Facilities; Water Meters	\$275,000	189	Gov
CO0160275	160180D	Divide South Water User's Association and Ditch Co	mpany Divide	Teller	Improvement/Expansion of Water Treatment Facility; Water Storage Facilities; Water Supply Facilities	\$63,000	50	PNFP
CO0121175	140710D	Donala Water and Sanitation District	Colorado Springs	El Paso	Consolidation of Water Treatment Facilities; Construction or Rehabilitation of Distribution and/or Transmission Lines; Water Storage Facilities; Water Supply Facilities; Green Infrastructure	\$19,000,000	8,550	Gov
CO0134190	140720D	Durango West Metropolitan District No. 2	Durango	La Plata	Construction or Rehabilitation of Distribution and/or Transmission Lines; Water Storage Facilities; Water Supply Facilities; Water Meters	\$1,062,000	624	Gov
CO0134150	140730D	Durango, City of	Durango	La Plata	New Water Treatment Facilities; Improvement/Expansion of Water Treatment Facility; Construction or Rehabilitation of Distribution and/or Transmission Lines; Water Storage Facilities; Water Supply Facilities; Water Meters	\$76,885,000	18,503	Gov
CO0131400	140740D	Eads, Town of	Eads	Kiowa	Improvement/Expansion of Water Treatment Facility; Construction or Rehabilitation of Distribution and/or Transmission Lines; Water Supply Facilities; Water Meters; Source Water Protection Plan	\$966,000	612	Gov
CO0119802	140750D	Eagle River Water and Sanitation District	Vail	Eagle	Improvement/Expansion of Water Treatment Facility; Construction or Rehabilitation of Distribution and/or Transmission Lines	\$2,575,000	29,123	Gov
CO0119233	140760D	Eagle, Town of	Eagle	Eagle	New Water Treatment Facilities; Improvement/Expansion of Water Treatment Facility; Construction or Rehabilitation of Distribution and/or Transmission Lines; Water Storage Facilities; Water Supply Facilities	\$42,832,958	7,000	Gov
CO0102200	140770D	East Alamosa Water and Sanitation District	Alamosa	Alamosa	Construction or Rehabilitation of Distribution and/or Transmission Lines	\$3,900,000	1,700	Gov
CO0159045	140780D	East Dillon Water District	Dillon	Summit	Improvement/Expansion of Water Treatment Facility; Water Storage Facilities; Water Supply Facilities; Source Water Protection Plan	\$8,000,000	2,500	Gov
CO0103040	170120D	East Valley Metropolitan District	Centennial	Arapahoe	Construction or Rehabilitation of Distribution and/or Transmission Lines	\$250,000	350	Gov

PWSID	Project Number	Entity Project Na	me Project City	Project County	Project Description	Project Cost	Population	Entity Type
CO163001	140790D	Eckley, Town of	Eckley	Yuma	Construction or Rehabilitation of Distribution and/or Transmission Lines; Water Storage Facilities	\$1,500,000	257	Gov
C00134210	140800D	El Rancho Florida Metropolitan District	Bayfield	La Plata	Water Supply Facilities	\$260,000	283	Gov
CO0120005	140810D	Elbert Water and Sanitation District	Elbert	Elbert	Improvement/Expansion of Water Treatment Facility; Construction or Rehabilitation of Distribution and/or Transmission Lines; Water Storage Facilities; Water Supply Facilities; Water Meters; Source Water Protection Plan; Green Infrastructure	\$655,000	230	Gov
CO0247017	160190D	Eleven Mile Ranch Association HOA	Lake George	Park	Improvement/Expansion of Water Treatment Facility; Construction or Rehabilitation of Distribution and/or Transmission Lines	\$105,000	50	PNFP
	140830D	Empire, Town of	Empire	Clear Creek	Improvement/Expansion of Water Treatment Facility; Water Supply Facilities; Water Meters	\$1,290,825	282	Gov
CO0162255	140840D	Erie, Town of	Erie	Boulder; Weld	Improvement/Expansion of Water Treatment Facility; Construction or Rehabilitation of Distribution and/or Transmission Lines; Water Storage Facilities; Water Supply Facilities; Water Meters; Green Infrastructure	\$124,025,300	23,500	Gov
CO0135257	160510D	Estes Park, Town of	Estes Park	Larimer	Consolidation of Water Treatment Facilities; Construction or Rehabilitation of Distribution and/or Transmission Lines; Water Supply Facilities	\$11,870,000	12,000	Gov
CO0162260	140860D	Evans, City of	Evans	Weld	Construction or Rehabilitation of Distribution and/or Transmission Lines; Water Meters	\$1,450,000	21,000	Gov
CO0130030	140870D	Evergreen Metropolitan District	Evergreen	Jefferson	Improvement/Expansion of Water Treatment Facility; Construction or Rehabilitation of Distribution and/or Transmission Lines; Water Storage Facilities; Water Supply Facilities; Source Water Protection Plan	\$17,630,500	13,900	Gov
CO0147020	140880D	Fairplay, Town of	Fairplay	Park	Improvement/Expansion of Water Treatment Facility; Construction or Rehabilitation of Distribution and/or Transmission Lines; Water Storage Facilities	\$7,000,000	800	Gov
CO0134240	170450D	Falls Creek Ranch Homeowners Association	Durango	La Plata	Connection to a New or Existing Water Treatment Facility; Construction or Rehabilitation of Distribution and/or Transmission Lines; Water Storage Facilities; Water Supply Facilities	\$4,600,000	250	PNFP
CO0101055	140900D	Federal Heights, City of	Federal Height	s Adams	Construction or Rehabilitation of Distribution and/or Transmission Lines; Water Meters	\$16,350,000	11,678	Gov
CO0132010	140920D	Flagler, Town of	Flagler	Kit Carson	New Water Treatment Facilities; Improvement/Expansion of Water Treatment Facility; Connection to a New or Existing Water Treatment Facility; Construction or Rehabilitation of Distribution and/or Transmission Lines; Water Storage Facilities; Water Supply Facilities; Water Meters; Source Water Protection Plan; Green Infrastructure	\$1,590,000	596	Gov
C00138010	170130D	Fleming, Town of	Fleming	Logan	Improvement/Expansion of Water Treatment Facility; Construction or Rehabilitation of Distribution and/or Transmission Lines; Water Supply Facilities; Water Meters	\$1,000,000	410	Gov
CO0122500	140930D	Florence, City of	Florence	Fremont	Improvement/Expansion of Water Treatment Facility; Construction or Rehabilitation of Distribution and/or Transmission Lines; Water Storage Facilities; Water Supply Facilities; Source Water Protection Plan; Green Infrastructure	\$21,750,000	7,495	Gov
CO0160175	140940D	Florissant Water and Sanitation District	Florissant	Teller	Construction or Rehabilitation of Distribution and/or Transmission Lines; Water Storage Facilities; Water Supply Facilities	\$3,150,000	250	Gov
NA	140950D	Forest Hills Metropolitan District	Genesee	Jefferson	New Water Treatment Facilities; Construction or Rehabilitation of Distribution and/or Transmission Lines; Water Storage Facilities; Water Meters	\$2,325,000	350	Gov
CO0134360	140960D	Forest Lakes Metropolitan District (La Plata County)	Forest Lakes	La Plata	Improvement/Expansion of Water Treatment Facility; Construction or Rehabilitation of Distribution and/or Transmission Lines; Water Storage Facilities; Water Supply Facilities	\$3,500,000	2,005	Gov
	140970D	Forest View Acres Water District	Monument	El Paso	Improvement/Expansion of Water Treatment Facility; Construction or Rehabilitation of Distribution and/or Transmission Lines; Water Meters	\$4,800,000	855	Gov
CO0135291	140980D	Fort Collins, City of Utilities	Fort Collins	Larimer	Construction or Rehabilitation of Distribution and/or Transmission Lines; Water Storage Facilities; Water Supply Facilities; Water Meters; Green Infrastructure	\$107,000,000	166,000	Gov
CO0162291	141000D	Fort Lupton, City of	Fort Lupton	Weld	Improvement/Expansion of Water Treatment Facility; Connection to a New or Existing Water Treatment Facility; Construction or Rehabilitation of Distribution and/or Transmission Lines; Water Storage Facilities	\$25,000,000	7,500	Gov
CO0144005	141010D	Fort Morgan, City of	Fort Morgan	Morgan	Improvement/Expansion of Water Treatment Facility; Construction or Rehabilitation of Distribution and/or Transmission Lines; Water Meters	\$11,050,000	12,000	Gov
CO0121275	141020D	Fountain, City of	Fountain	El Paso	New Water Treatment Facilities; Construction or Rehabilitation of Distribution and/or Transmission Lines; Water Storage Facilities; Water Supply Facilities; Water Meters	\$91,000,000	22,250	Gov

CO172300 1410700 Gerdrer Water and Sanitation Destrict Improvement/ Expansion of Water Treatment Facility: Construction or Rehabilitation of Distribution and/or Treatment Facility: Construction Plan. Construct	PWSID	Project Number	Entity	Project Name	Project City	Project County	Project Description	Project Cost	Population	Entity Type
Control Cont	CO0145210	141030D	Fowler, Town of		Fowler	Otero	Distribution and/or Transmission Lines; Water Storage Facilities; Water Supply Facilities;	\$2,875,000	1,147	Gov
Ministry	CO0125288	141050D	Fraser, Town of		Fraser	Grand	Connection to a New or Existing Water Treatment Facility; Construction or Rehabilitation of Distribution and/or Transmission Lines; Water Storage Facilities; Water Supply Facilities;	\$21,600,000	1,200	Gov
Part	CO0162288	170140D	Frederick, Town of		Frederick	Weld	· · · · · · · · · · · · · · · · · · ·	\$1,200,000	11,090	Gov
Course C	CO0115288	143410D	Fruitland Domestic Water Company		Crawford	Montrose	Water Supply Facilities	\$90,000	350	PNFP
Control Serve Se	CO0128300	141070D	Gardner Water and Sanitation Distric	Sanitation Public Improvement	Gardner	Huerfano	Distribution and/or Transmission Lines; Water Storage Facilities; Water Supply Facilities;	\$593,000	113	Gov
Control Cont		141090D	Genesee Water and Sanitation Distric	ct	Genesee	Jefferson	Construction or Rehabilitation of Distribution and/or Transmission Lines; Green Infrastructure	\$3,500,000	4,010	Gov
Col 23314 1411400 Genwood Springs, City of Springs Garfield Improvement/Expansion of Water Treatment Facility: Construction or Rehabilitation of St. 3,000,000 24,000 24,000,000 24,000,000 24,000,000 24,000,000 24,000 24,000,000 24,000 24,000 24,000,000 24,000 2	CO0110015	141110D	Georgetown, Town of		Georgetown	Clear Creek	Improvement/Expansion of Water Treatment Facility; Water Supply Facilities	\$1,200,000	1,100	Gov
CODI-150400 14/14/00 Germanda Water Association Learnary Prowers Distribution and/or Transmission Lines: Water Storage Facilities Square Squ	CO0162310	141120D	Gilcrest, Town of		Gilcrest	Weld	Construction or Rehabilitation of Distribution and/or Transmission Lines	\$2,800,000	1,200	Gov
Control Cont	CO123314	141140D	Glenwood Springs, City of			Garfield		\$4,000,000	9,614	Gov
Facilities: Water Supply Facilities: Water Meters: Source Water Protection Plan	CO0150400	143490D	Granada Water Association		Lamar	Prowers		\$370,000	254	PNFP
C00125518 C00125371 c0	CO0150300	160210D	Granada, Town of		Granada	Prowers	· ·	\$2,167,000	503	Gov
Mesa Improvement/Expansion of Water Treatment Facility; Construction or Rehabilitation of Distribution and/or Transmission Lines; Water Meters; Source Water Protection Plan \$40,190,000 \$27,000	CO0125321;	141150D	Granby, Town of	Water System; - North Service Area Water Enterprise; - South Service Area Water	Granby	Grand	·	\$7,075,000	3,274	Gov
Distribution and/or Transmission Lines; Water Meters; Source Water Protection Plan CO0125322 1312600 Grand Lake, Town of Grand Lake Grand Mesa Mesa Mesa Mesa Mesa Mesa Mesa Mesa		141160D	Granby/Silver Creek Water and Wast	tewater Authority	Granby	Grand	New Water Treatment Facilities	\$6,000,000	12,500	Gov
Transmission Lines; Water Storage Facilities; Green Infrastructure CO0239618 160220D Grand Mesa Metropolitan District No. 2 Mesa Mesa Improvement/Expansion of Water Treatment Facility; Construction or Rehabilitation of Distribution and/or Transmission Lines; Water Storage Facilities CO0101063 141190D Greatrock North Water and Sanitation District Lakewood Adams New Water Treatment Facilities; Improvement/Expansion of Water Treatment Facility \$4,200,000 1,100 CO0136321 143370D Greetville / Carbondale Water Association Trinidad Las Animas Construction or Rehabilitation of Distribution and/or Transmission Lines; Water Storage Facilities; Water Meters NA 141210D Gunnison County - Dos Rios Water County - Somerset Domestic WD Somerset Gunnison	CO0139321	141180D	Grand Junction, City of		Grand Junction	Mesa		\$40,190,000	27,000	Gov
Distribution and/or Transmission Lines; Water Storage Facilities CO0101063 141190D Greatrock North Water and Sanitation District Lakewood Adams New Water Treatment Facilities; Improvement/Expansion of Water Treatment Facility \$4,200,000 1,100 CO0136321 143370D Greetville / Carbondale Water Association Trinidad Las Animas Construction or Rehabilitation of Distribution and/or Transmission Lines; Water Storage Facilities; Water Meters NA 141210D Gunnison County - Dos Rios Water Gunnison Gunnis	CO0125322	131260D	Grand Lake, Town of		Grand Lake	Grand		\$3,911,000	471	Gov
Construction or Rehabilitation of Distribution and/or Transmission Lines; Water Storage S415,800 127 NA 141210D Gunnison County - Dos Rios Water Gunnison G	CO0239618	160220D	Grand Mesa Metropolitan District No.	. 2	Mesa	Mesa	·	\$4,000,000	2,000	Gov
NA 141210D Gunnison County - Dos Rios Water Gunnison Gunn	CO0101063	141190D	Greatrock North Water and Sanitatio	on District	Lakewood	Adams	New Water Treatment Facilities; Improvement/Expansion of Water Treatment Facility	\$4,200,000	1,100	Gov
NA 141210D Gunnison County - Dos Rios Water Gunnison Gunn	CO0136321	143370D	Greetville / Carbondale Water Associ	iation	Trinidad	Las Animas	· · · · · · · · · · · · · · · · · · ·	\$415,800	127	PNFP
CO0101070 170160D Hazeltine Heights Water and Sanitation District Henderson Adams Improvement/Expansion of Water Treatment Facility; Connection to a New or Existing Water Treatment Facility; Construction or Rehabilitation of Distribution and/or Transmission Lines; Water Supply Facilities \$1,000,000 250	NA	141210D	Gunnison County - Dos Rios Water		Gunnison	Gunnison	Treatment Facility; Construction or Rehabilitation of Distribution and/or Transmission Lines;	\$3,900,000	1,200	Gov
Treatment Facility; Construction or Rehabilitation of Distribution and/or Transmission Lines	CO0126715	141220D	Gunnison County - Somerset Domesti	ic WD	Somerset	Gunnison	·	\$1,000,000	250	Gov
C00159060 180150D Heeney Water District Silverthorne Summit Improvement/Expansion of Water Treatment Facility \$150,000 135	CO0101070	170160D	Hazeltine Heights Water and Sanitati	ion District	Henderson	Adams		\$125,071	250	Gov
	CO0159060	180150D	Heeney Water District		Silverthorne	Summit	Improvement/Expansion of Water Treatment Facility	\$150,000	135	Gov

PWSID	Project Number	Entity Project Name	Project City	Project County	Project Description	Project Cost	Population	Entity Type
CO0130045	160240D	Hidden Valley Mutual Water Company	Evergreen	Jefferson	Improvement/Expansion of Water Treatment Facility; Consolidation of Water Treatment Facilities; Construction or Rehabilitation of Distribution and/or Transmission Lines	\$2,000,000	150	PNFP
CO0160200	141260D	Highland Lakes Water District	Divide	Teller	New Water Treatment Facilities; Improvement/Expansion of Water Treatment Facility; Consolidation of Water Treatment Facilities; Construction or Rehabilitation of Distribution and/or Transmission Lines; Water Storage Facilities; Water Supply Facilities; Water Meters; Source Water Protection Plan; Green Infrastructure	\$3,769,000	732	Gov
CO0101075	141270D	Hi-Land Acres Water and Sanitation District	Brighton	Adams	New Water Treatment Facilities; Improvement/Expansion of Water Treatment Facility; Construction or Rehabilitation of Distribution and/or Transmission Lines; Water Storage Facilities	\$2,000,000	420	Gov
CO0150600	170170D	Holly, Town of	Holly	Prowers	Construction or Rehabilitation of Distribution and/or Transmission Lines; Water Storage Facilities; Water Supply Facilities	\$810,000	800	Gov
CO0145360	150110D	Homestead Improvement Association	La Junta	Otero	Construction or Rehabilitation of Distribution and/or Transmission Lines; Water Meters	\$174,000	67	PNFP
NA	143030D	Hooper, Town of	Hooper	Alamosa	New Water Treatment Facilities; Connect to Existing Facility; Construction or Rehabilitation of Distribution and/or Transmission Lines; Water Storage Facilities; Water Supply Facilities; Water Meters	\$600,000	120	Gov
CO0101177	160520D	Hope Ditch Company	Brighton	Adams	Improvement/Expansion of Water Treatment Facility; Construction or Rehabilitation of Distribution and/or Transmission Lines; Water Supply Facilities	\$180,000	63	PNFP
CO0125352	141280D	Hot Sulphur Springs, Town of	Hot Sulphur Springs	Grand	Improvement/Expansion of Water Treatment Facility; Construction or Rehabilitation of Distribution and/or Transmission Lines; Water Meters	\$850,000	539	Gov
CO115352	141290D	Hotchkiss, Town of	Hotchkiss	Delta	New Water Treatment Facilities; Improvement/Expansion of Water Treatment Facility; Construction or Rehabilitation of Distribution and/or Transmission Lines; Water Storage Facilities; Water Supply Facilities; Source Water Protection Plan; Green Infrastructure	\$9,750,000	1,500	Gov
CO137010	160260D	Hugo, Town of	Hugo,	Lincoln	Improvement/Expansion of Water Treatment Facility; Construction or Rehabilitation of Distribution and/or Transmission Lines; Water Storage Facilities; Water Supply Facilities; Water Meters; Source Water Protection Plan	\$1,900,000	720	Gov
CO0110020	141310D	ldaho Springs, City of	Idaho Springs	Clear Creek	Improvement/Expansion of Water Treatment Facility; Construction or Rehabilitation of Distribution and/or Transmission Lines; Water Storage Facilities; Water Meters; Source Water Protection Plan; Green Infrastructure	\$14,700,000	9,390	Gov
CO0130055	020180D	Idledale Water and Sanitation District	Lakewood	Jefferson	Improvement/Expansion of Water Treatment Facility; Construction or Rehabilitation of Distribution and/or Transmission Lines; Water Supply Facilities; Water Meters	\$2,108,000	187	Gov
CO0134500	141320D	Ignacio, Town of	Ignacio	La Plata	New Water Treatment Facilities; Construction or Rehabilitation of Distribution and/or Transmission Lines; Water Storage Facilities; Water Meters	\$6,070,159	900	Gov
CO0138015	141330D	lliff, Town of	lliff	Logan	Improvement/Expansion of Water Treatment Facility; Construction or Rehabilitation of Distribution and/or Transmission Lines; Water Storage Facilities; Water Supply Facilities; Water Meters; Source Water Protection Plan; Green Infrastructure	\$660,000	260	Gov
CO0203012	160270D	Inverness Water and Sanitation District	Englewood	Douglas; Arapahoe	Improvement/Expansion of Water Treatment Facility; Construction or Rehabilitation of Distribution and/or Transmission Lines; Water Storage Facilities; Water Supply Facilities; Water Meters	\$12,800,000	10,000	Gov
CO0107401	141340D	Jamestown, Town of	Jamestown	Boulder	Improvement/Expansion of Water Treatment Facility; Construction or Rehabilitation of Distribution and/or Transmission Lines; Water Storage Facilities; Water Meters	\$1,320,000	280	Gov
CO0158001	141350D	Julesburg, Town of	Julesburg	Sedgwick	Improvement/Expansion of Water Treatment Facility; Construction or Rehabilitation of Distribution and/or Transmission Lines	\$1,500,000	1,225	Gov
CO0162438	141360D	Keenesburg, Town of	Keenesburg	Weld	New Water Treatment Facilities; Improvement/Expansion of Water Treatment Facility; Connection to a New or Existing Water Treatment Facility; Construction or Rehabilitation of Distribution and/or Transmission Lines; Water Storage Facilities; Water Supply Facilities	\$11,750,000	1,200	Gov
CO136400	141380D	Kim, Town of	Kim	Las Animas	New Water Treatment Facilities; Improvement/Expansion of Water Treatment Facility; Construction or Rehabilitation of Distribution and/or Transmission Lines; Water Storage Facilities; Water Supply Facilities; Water Meters; Source Water Protection Plan; Green Infrastructure	\$520,000	68	Gov

PWSID	Project Number	Entity	Project Name	Project City	Project County	Project Description	Project Cost	Population	Entity Type
CO0109011	141390D	Kit Carson, Town of		Kit Carson	Cheyenne	Improvement/Expansion of Water Treatment Facility; Connection to a New or Existing Water Treatment Facility; Construction or Rehabilitation of Distribution and/or Transmission Lines; Water Storage Facilities; Water Supply Facilities; Water Meters; Source Water Protection Plan; Green Infrastructure	\$1,800,000	223	Gov
CO0111600	170190D	La Jara, Town of		La Jara	Conejos	Construction or Rehabilitation of Distribution and/or Transmission Lines; Water Supply Facilities; Water Meters	\$1,000,000	818	Gov
CO0145420	141410D	La Junta, City of		La Junta	Otero	Improvement/Expansion of Water Treatment Facility; Construction or Rehabilitation of Distribution and/or Transmission Lines; Water Storage Facilities; Water Supply Facilities	\$9,500,000	9,000	Gov
CO0134191	141420D	La Plata Archuleta Water District		Durango	La Plata	New Water Treatment Facilities; Connection to a New or Existing Water Treatment Facility; Construction or Rehabilitation of Distribution and/or Transmission Lines; Water Storage Facilities; Water Supply Facilities; Water Meters	\$122,600,000	220	Gov
CO0134466	141440D	La Plata West Water Authority		Durango	La Plata	Connection to a New or Existing Water Treatment Facility; Construction or Rehabilitation of Distribution and/or Transmission Lines; Water Storage Facilities; Water Supply Facilities; Water Meters; Green Infrastructure	\$7,792,600	850	Gov
CO0109011	141450D	La Veta, Town of		La Veta	Huerfano	Improvement/Expansion of Water Treatment Facility; Connection to a New or Existing Water Treatment Facility; Construction or Rehabilitation of Distribution and/or Transmission Lines; Water Storage Facilities; Water Supply Facilities; Water Meters; Source Water Protection Plan	\$3,380,000	763	Gov
CO0107473	141460D	Lafayette, City of		Lafayette	Boulder	New Water Treatment Facilities; Construction or Rehabilitation of Distribution and/or Transmission Lines; Water Storage Facilities	\$24,500,000	28,000	Gov
CO0127467	141470D	Lake City, Town of		Lake City	Hinsdale	New Water Treatment Facilities; Construction or Rehabilitation of Distribution and/or Transmission Lines; Water Supply Facilities	\$1,150,000	2,500	Gov
CO0119467	141480D	Lake Creek Metropolitan District		Edwards	Eagle	Improvement/Expansion of Water Treatment Facility; Construction or Rehabilitation of Distribution and/or Transmission Lines	\$2,050,000	210	Gov
CO0134530	141490D	Lake Durango Water Authority		Durango	La Plata	Improvement/Expansion of Water Treatment Facility; Connection to a New or Existing Water Treatment Facility; Construction or Rehabilitation of Distribution and/or Transmission Lines; Water Storage Facilities; Water Supply Facilities; Water Meters; Source Water Protection Plan; Green Infrastructure	\$7,841,800	3,000	Gov
CO0130467	170040D	Lakewood, City of		Lakewood	Jefferson	Construction or Rehabilitation of Distribution and/or Transmission Lines	\$5,000,000	5,500	Gov
CO0150700	141510D	Lamar, City of		Lamar	Prowers	New Water Treatment Facilities; Improvement/Expansion of Water Treatment Facility; Consolidation of Water Treatment Facilities; Construction or Rehabilitation of Distribution and/or Transmission Lines; Water Storage Facilities; Water Supply Facilities; Source Water Protection Plan; Green Infrastructure	\$7,950,000	7,800	Gov
CO0135143	143040D	Larimer County	Big Elk Meadows Water Association	Lyons	Larimer	Improvement/Expansion of Water Treatment Facility	\$1,000,000	400	PNFP
NA	141520D	Larimer County	Charles Heights Water Association	Estes Park	Larimer	Construction or Rehabilitation of Distribution and/or Transmission Lines	\$975,000	150	Gov
NA	141530D	Larimer County	Glacier View Meadows 12th Filing	Livermore	Larimer	Improvement/Expansion of Water Treatment Facility; Construction or Rehabilitation of Distribution and/or Transmission Lines	\$170,000	85	PNFP
CO0135315	141540D	Larimer County	Glacier View Meadows Water and Sewer Association	Livermore	Larimer	Construction or Rehabilitation of Distribution and/or Transmission Lines	\$350,000	500	PNFP
CO0135342	170210D	Larimer County	High Country Estates	Fort Collins	Larimer	New Water Treatment Facilities; Construction or Rehabilitation of Distribution and/or Transmission Lines; Water Storage Facilities; Water Supply Facilities; Water Meters	\$1,150,000	56	PNFP
CO0235352	141550D	Larimer County	Hondius Water Users Association	Estes Park	Larimer	Construction or Rehabilitation of Distribution and/or Transmission Lines; Water Storage Facilities; Water Meters	\$3,200,000	300	Gov
NA	160280D	Larimer County	Little Prospect Mountain	Estes Park	Larimer	Consolidation of Water Treatment Facilities; Construction or Rehabilitation of Distribution and/or Transmission Lines; Water Meters	\$300,000	18	PNFP

PWSID	Project Number	Entity	Project Name	Project City	Project County	Project Description	Project Cost	Population	Entity Type
NA	141560D	Larimer County	Lower Venner Ranch, Upper Venner Ranch, Koral Heights, Little Prospect Mountain	Estes Park	Larimer	Construction or Rehabilitation of Distribution and/or Transmission Lines; Water Storage Facilities; Water Meters	\$7,763,800	300	PNFP
CO0235670	141570D	Larimer County	Red Feather Lakes	Fort Collins	Larimer	Connection to a New or Existing Water Treatment Facility; Construction or Rehabilitation of Distribution and/or Transmission Lines; Water Supply Facilities	\$1,500,000	500	PNFP
NA	150060D	Larimer County	Wonderview Condominium Association	Estes Park	Larimer	Construction or Rehabilitation of Distribution and/or Transmission Lines; Water Meters	\$600,000	60	PNFP
CO0118030	141580D	Larkspur, Town of		Larkspur	Douglas	New Water Treatment Facilities; Construction or Rehabilitation of Distribution and/or Transmission Lines; Water Storage Facilities; Water Supply Facilities; Water Meters	\$3,000,000	187	Gov
CO0106300	141590D	Las Animas, City of		Las Animas	Bent	Improvement/Expansion of Water Treatment Facility; Construction or Rehabilitation of Distribution and/or Transmission Lines; Water Storage Facilities; Water Supply Facilities; Water Meters; Green Infrastructure	\$4,220,000	2,234	Gov
CO0107471	141600D	Left Hand Water District		Niwot	Boulder	Improvement/Expansion of Water Treatment Facility; Construction or Rehabilitation of Distribution and/or Transmission Lines; Water Storage Facilities; Water Supply Facilities	\$25,500,000	20,087	Gov
CO0137015	141610D	Limon, Town of		Limon	Lincoln	Improvement/Expansion of Water Treatment Facility; Construction or Rehabilitation of Distribution and/or Transmission Lines; Water Supply Facilities; Water Meters	\$1,700,000	6,044	Gov
NA	1602 9 0D	Lincoln, County of		Hugo	Lincoln	New Water Treatment Facilities; Improvement/Expansion of Water Treatment Facility; Consolidation of Water Treatment Facilities; Connection to a New or Existing Water Treatment Facility; Construction or Rehabilitation of Distribution and/or Transmission Lines; Water Storage Facilities; Water Supply Facilities; Water Meters; Source Water Protection Plan; Green Infrastructure	\$620,000	5,420	Gov
CO0162486	091080D	Lochbuie, Town of		Lochbuie	Weld	Improvement/Expansion of Water Treatment Facility; Construction or Rehabilitation of Distribution and/or Transmission Lines; Water Storage Facilities; Water Supply Facilities; Water Meters	\$10,300,000	5,400	Gov
CO0144015	141620D	Log Lane Village, Town of		Villago	Morgan	Improvement/Expansion of Water Treatment Facility; Water Meters	\$800,000	1,006	Gov
CO0107485	141640D	Longmont, City of		Longmont	Boulder	Improvement/Expansion of Water Treatment Facility; Consolidation of Water Treatment Facilities; Construction or Rehabilitation of Distribution and/or Transmission Lines; Water Storage Facilities; Water Supply Facilities; Water Meters	\$101,263,070	91,911	Gov
CO0001102	141650D	Lookout Mountain Water District		Golden	Jefferson	Improvement/Expansion of Water Treatment Facility; Construction or Rehabilitation of Distribution and/or Transmission Lines; Water Storage Facilities; Water Supply Facilities; Water Meters; Source Water Protection Plan; Green Infrastructure	\$9,220,000	1,300	Gov
CO0107487	141660D	Louisville, City of		Louisville	Boulder	Improvement/Expansion of Water Treatment Facility; Construction or Rehabilitation of Distribution and/or Transmission Lines; Water Storage Facilities; Water Supply Facilities; Water Meters; Source Water Protection Plan	\$16,204,500	18,376	Gov
CO0118035	141670D	Louviers Water and Sanitation Distri	ct	Louviers	Douglas	Construction or Rehabilitation of Distribution and/or Transmission Lines; Water Meters	\$9,367,500	269	Gov
CO0107496	170240D	Lyons, Town of		Lyons	Boulder	Connection to a New or Existing Water Treatment Facility; Construction or Rehabilitation of Distribution and/or Transmission Lines; Water Storage Facilities; Green Infrastructure	\$6,500,000	1,950	Gov
COO121450	141710D	Manitou Springs, City of		Manitou Springs	s El Paso	Improvement/Expansion of Water Treatment Facility; Construction or Rehabilitation of Distribution and/or Transmission Lines; Water Storage Facilities; Water Supply Facilities; Water Meters; Source Water Protection Plan; Green Infrastructure	\$56,485,000	5,200	Gov
CO0145450	141720D	Manzanola, Town of		Manzanola	Otero	Improvement/Expansion of Water Treatment Facility; Construction or Rehabilitation of Distribution and/or Transmission Lines; Water Storage Facilities; Water Supply Facilities; Water Meters; Source Water Protection Plan; Green Infrastructure	\$650,000	445	Gov
CO0150800	143500D	May Valley Water Association		Wiley	Prowers	New Water Treatment Facilities; Improvement/Expansion of Water Treatment Facility; Construction or Rehabilitation of Distribution and/or Transmission Lines; Water Storage Facilities	\$16,300,000	1,500	PNFP

PWSID	Project Number	Entity Project Name	Project City	Project County	Project Description	Project Cost	Population	Entity Type
CO106500	143140D	McClave Water Association	McClave	Bent	Improvement/Expansion of Water Treatment Facility; Consolidation of Water Treatment Facilities; Connection to a New or Existing Water Treatment Facility; Construction or Rehabilitation of Distribution and/or Transmission Lines; Water Storage Facilities; Water Supply Facilities; Water Meters	\$950,000	450	PNFP
CO0207504	030070D	Meadow Mountain Water Supply Company	Allenspark	Boulder	Construction or Rehabilitation of Distribution and/or Transmission Lines; Water Supply Facilities	\$2,851,000	80	PNFP
CO0121455	170440D	Meridian Ranch Metropolitan District	Falcon	El Paso	Construction or Rehabilitation of Distribution and/or Transmission Lines	\$500,000	5,000	Gov
	141730D	Merino, Town of	Merino	Logan	New Water Treatment Facilities; Water Storage Facilities; Water Meters	\$2,680,000	295	Gov
CO0159080	141740D	Mesa Cortina Water and Sanitation District	Dillon	Summit	Improvement/Expansion of Water Treatment Facility; Construction or Rehabilitation of Distribution and/or Transmission Lines; Water Storage Facilities; Water Supply Facilities	\$7,500,000	800	Gov
CO139505	141750D	Mesa Water and Sanitation District	Mesa	Mesa	Improvement/Expansion of Water Treatment Facility; Construction or Rehabilitation of Distribution and/or Transmission Lines; Water Supply Facilities; Water Meters	\$638,000	170	Gov
CO0210017	160300D	Mill Creek Park Water Improvement Association	Dumont	Clear Creek	Improvement/Expansion of Water Treatment Facility; Construction or Rehabilitation of Distribution and/or Transmission Lines; Water Supply Facilities	\$1,280,000	100	PNFP
CO0162511	141770D	Milliken, Town of	Milliken	Weld	New Water Treatment Facilities; Improvement/Expansion of Water Treatment Facility; Consolidation of Water Treatment Facilities; Construction or Rehabilitation of Distribution and/or Transmission Lines; Water Storage Facilities; Water Supply Facilities; Water Meters	\$25,700,000	5,900	Gov
CO0119510	141780D	Minturn, Town of	Minturn	Eagle	Improvement/Expansion of Water Treatment Facility; Construction or Rehabilitation of Distribution and/or Transmission Lines; Water Storage Facilities; Water Supply Facilities; Water Meters	\$7,960,000	1,500	Gov
CO0153600	141790D	Monte Vista, City of	Monte Vista	Rio Grande	Improvement/Expansion of Water Treatment Facility; Construction or Rehabilitation of Distribution and/or Transmission Lines; Water Storage Facilities	\$1,700,000	4,700	Gov
CO0143518	170260D	Montrose, City of	Montrose	Montrose	Construction or Rehabilitation of Distribution and/or Transmission Lines; Water Storage Facilities	\$10,255,000	19,000	Gov
CO0121475	030420D	Monument, Town of	Monument	El Paso	New Water Treatment Facilities; Construction or Rehabilitation of Distribution and/or Transmission Lines; Water Storage Facilities; Water Supply Facilities	\$29,908,000	2,450	Gov
CO0144020	131740D	Morgan County Quality Water District	Fort Morgan	Morgan	New Water Treatment Facilities; Improvement/Expansion of Water Treatment Facility; Construction or Rehabilitation of Distribution and/or Transmission Lines; Water Storage Facilities; Water Supply Facilities	\$35,529,000	6,595	Gov
CO0154518	141800D	Morrison Creek Metropolitan Water and Sanitation Distric	t Stagecoach	Routt	Connection to a New or Existing Water Treatment Facility; Construction or Rehabilitation of Distribution and/or Transmission Lines; Water Storage Facilities; Water Supply Facilities	\$8,750,000	1,000	Gov
CO0013008	141810D	Morrison, Town of	Morrison	Jefferson	Improvement/Expansion of Water Treatment Facility: Consolidation of Water Treatment Facilities; Construction or Rehabilitation of Distribution and/or Transmission Lines; Water Storage Facilities; Water Supply Facilities; Water Meters	\$5,050,000	9,887	Gov
CO0130090	141820D	Mount Vernon Country Club Metropolitan District	Golden	Jefferson	Construction or Rehabilitation of Distribution and/or Transmission Lines; Water Storage Facilities; Water Meters	\$450,000	300	Gov
CO0154524	141830D	Mount Werner Water and Sanitation District	Steamboat Springs	Routt	Improvement/Expansion of Water Treatment Facility; Construction or Rehabilitation of Distribution and/or Transmission Lines; Water Supply Facilities; Source Water Protection Plan; Green Infrastructure	\$9,537,024	16,980	Gov
CO0013315	141840D	Mountain View Village Water and Sanitation District	Leadville	Lake	Improvement/Expansion of Water Treatment Facility; Connection to a New or Existing Water Treatment Facility; Construction or Rehabilitation of Distribution and/or Transmission Lines; Water Storage Facilities	\$2,000,000	1,000	Gov
CO0130518	160310D	Mountain View, Town of	Mountain View	Jefferson	Construction or Rehabilitation of Distribution and/or Transmission Lines; Water Meters	\$3,500,000	529	Gov
CO0130100	141850D	Mountain Water and Sanitation District	Conifer	Jefferson	Construction or Rehabilitation of Distribution and/or Transmission Lines; Water Storage Facilities; Water Supply Facilities; Water Meters	\$5,150,000	900	Gov
CO0126190	170270D	Mt. Crested Butte Water and Sanitation District	Town of Mt. Crested Butte	Gunnison	Improvement/Expansion of Water Treatment Facility; Construction or Rehabilitation of Distribution and/or Transmission Lines; Water Storage Facilities; Water Supply Facilities; Water Meters; Source Water Protection Plan; Green Infrastructure	\$10,000,000	827	Gov
CO0143533	141870D	Naturita, Town of	Naturita	Montrose	Construction or Rehabilitation of Distribution and/or Transmission Lines: Water Storage Facilities; Water Meters	\$1,350,000	528	Gov

PWSID	Project Number	Entity	Project Name	Project City	Project County	Project Description	Project Cost	Population	Entity Type
CO0107538	141890D	Nederland, Town of		Nederland	Boulder	Improvement/Expansion of Water Treatment Facility; Construction or Rehabilitation of Distribution and/or Transmission Lines; Water Storage Facilities; Water Supply Facilities; Water Meters	\$5,600,000	2,000	Gov
CO0145630	143440D	North Holbrook Water Company	orth Holbrook Water Company			New Water Treatment Facilities; Improvement/Expansion of Water Treatment Facility; Consolidation of Water Treatment Facilities; Connection to a New or Existing Water Treatment Facility; Distribution/Transmission Lines Construction/Rehabilitation; Water Supply Facilities; Water Meters; Source Water Protection Plan	\$800,000	58	PNFP
CO0125552	141910D	North Shore Water District		Granby	Grand	Improvement/Expansion of Water Treatment Facility; Water Storage Facilities; Water Supply Facilities	\$2,000,000	378	Gov
CO0101110	170280D	North Washington Water Users Associa	tion	Eastlake	Adams	Improvement/Expansion of Water Treatment Facility; Construction or Rehabilitation of Distribution and/or Transmission Lines; Water Supply Facilities; Water Meters	\$1,740,000	130	PNFP
CO0157500	141940D	Norwood Water Commission, Town of I	Norwood	Norwood	San Miguel	Improvement/Expansion of Water Treatment Facility; Construction or Rehabilitation of Distribution and/or Transmission Lines; Water Storage Facilities; Water Meters; Green Infrastructure	\$7,599,110	1,500	Gov
CO0143559	141950D	Nucla, Town of		Nucla	Montrse	Construction or Rehabilitation of Distribution and/or Transmission Lines; Water Meters	\$1,300,000	711	Gov
CO0154566	141970D	Oak Creek, Town of		Oak Creek	Routt	Improvement/Expansion of Water Treatment Facility; Construction or Rehabilitation of Distribution and/or Transmission Lines; Water Storage Facilities; Water Supply Facilities	\$7,045,000	884	Gov
CO0143582	141980D	Olathe, Town of		Olathe	Montrose	Construction or Rehabilitation of Distribution and/or Transmission Lines; Water Meters	\$1,600,000	1,850	Gov
CO0107582	141990D	Olde Stage Water District		Boulder	Boulder	Construction or Rehabilitation of Distribution and/or Transmission Lines; Water Storage Facilities; Water Supply Facilities	\$139,800	250	Gov
CO0113500	142000D	Olney Springs, Town of		Olney Springs	Crowley	Improvement/Expansion of Water Treatment Facility; Construction or Rehabilitation of Distribution and/or Transmission Lines; Water Storage Facilities; Water Supply Facilities; Water Meters; Source Water Protection Plan	\$220,000	350	Gov
CO0157600	142010D	Ophir, Town of		Ophir	San Miguel	Construction or Rehabilitation of Distribution and/or Transmission Lines; Water Storage Facilities; Water Supply Facilities; Water Meters; Green Infrastructure	\$700,000	191	Gov
CO0113700	142020D	Ordway, Town of	Ordway	Crowley	Improvement/Expansion of Water Treatment Facility; Connection to a New or Existing Water Treatment Facility; Construction or Rehabilitation of Distribution and/or Transmission Lines; Water Storage Facilities; Water Supply Facilities; Water Meters; Source Water Protection Plan; Green Infrastructure	\$1,900,000	1,393	Gov	
CO0146588	142030D	Ouray, City of		Ouray	Ouray	Improvement/Expansion of Water Treatment Facility; Construction or Rehabilitation of Distribution and/or Transmission Lines; Water Storage Facilities; Water Supply Facilities; Water Meters; Source Water Protection Plan	\$3,500,000	1,000	Gov
CO0104300	142050D	Pagosa Area Water and Sanitation Dist	rict	Pagosa Springs	Archuleta	Construction or Rehabilitation of Distribution and/or Transmission Lines; Green Infrastructure	\$5,297,595	10,000	Gov
CO0221690	142060D	Paint Brush Hills Metropolitan District		Falcon	El Paso	New Water Treatment Facilities; Consolidation of Water Treatment Facilities; Construction or Rehabilitation of Distribution and/or Transmission Lines; Water Storage Facilities; Water Supply Facilities; Water Meters	\$7,600,000	3,250	Gov
CO0139600	142070D	Palisade, Town of		Palisade	Mesa	Construction or Rehabilitation of Distribution and/or Transmission Lines; Green Infrastructure	\$543,000	3,060	Gov
CO0121575	142080D	Palmer Lake, Town of		Palmer Lake	El Paso	Construction or Rehabilitation of Distribution and/or Transmission Lines; Water Storage Facilities	\$2,100,000	2,500	Gov
CO0123595	160340D	Panorama Ranches Homeowners Associ	iation	Carbondale	Garfield	Improvement/Expansion of Water Treatment Facility; Construction or Rehabilitation of Distribution and/or Transmission Lines; Water Storage Facilities; Green Infrastructure	\$575,000	110	PNFP
CO0115601	130200D	Paonia, Town of		Paonia	Delta	Construction or Rehabilitation of Distribution and/or Transmission Lines; Water Storage Facilities; Water Meters	\$9,950,000	3,300	Gov
CO121600	142110D	Park Forest Water District		Colorado Springs	El Paso	New Water Treatment Facilities; Improvement/Expansion of Water Treatment Facility; Connection to a New or Existing Water Treatment Facility; Construction or Rehabilitation of Distribution and/or Transmission Lines; Water Storage Facilities; Water Supply Facilities; Water Meters; Source Water Protection Plan; Green Infrastructure	\$4,800,000	1,000	Gov
C00130115	1422700	Park Water Company		Evergreen	Jefferson	Construction or Rehabilitation of Distribution and/or Transmission Lines	\$160,000	100	PNFP

PWSID	Project Number	Entity Project I	Name Project City	Project County	Project Description	Project Cost	Population	Entity Type
CO0133700	142120D	Parkville Water District	Leadville	Lake	New Water Treatment Facilities; Improvement/Expansion of Water Treatment Facility; Construction or Rehabilitation of Distribution and/or Transmission Lines; Water Storage Facilities; Water Supply Facilities	\$8,050,000	5,000	Gov
CO0145540	160350D	Patterson Valley Water Company	Rocky Ford	Otero	Improvement/Expansion of Water Treatment Facility; Construction or Rehabilitation of Distribution and/or Transmission Lines; Water Storage Facilities	\$3,100,000	150	PNFP
CO0138030	142130D	Peetz, Town of	Peetz	Logan	Construction or Rehabilitation of Distribution and/or Transmission Lines; Water Storage Facilities; Water Supply Facilities; Water Meters	\$670,000	238	Gov
CO0122700	143050D	Penrose Water District	Penrose	Fremont	Improvement/Expansion of Water Treatment Facility; Construction or Rehabilitation of Distribution and/or Transmission Lines; Water Storage Facilities; Water Supply Facilities; Water Meters; Source Water Protection Plan; Green Infrastructure	\$3,190,000	3,211	Gov
CO0118045	142140D	Perry Park Water and Sanitation District	Larkspur	Douglas	New Water Treatment Facilities; Improvement/Expansion of Water Treatment Facility; Construction or Rehabilitation of Distribution and/or Transmission Lines; Water Storage Facilities; Water Supply Facilities	\$9,345,000	3,500	Gov
CO0121610	160360D	Peyton Pines Filing 4 Water Association	Peyton	El Paso	Improvement/Expansion of Water Treatment Facility; Construction or Rehabilitation of Distribution and/or Transmission Lines; Water Storage Facilities; Water Meters	\$345,550	100	PNFP
CO0151450	990350D	Pine Drive Water District	Beulah	Pueblo	Water Supply Facilities	\$331,630	250	Gov
CO0135610	142170D	Pinewood Springs Water District	Pinewood Springs	Larimer	Improvement/Expansion of Water Treatment Facility; Construction or Rehabilitation of Distribution and/or Transmission Lines; Water Storage Facilities; Water Supply Facilities; Water Meters	\$3,080,000	900	Gov
CO0162615	142180D	Platteville, Town of	Platteville	Weld	Improvement/Expansion of Water Treatment Facility; Construction or Rehabilitation of Distribution and/or Transmission Lines; Water Storage Facilities; Water Supply Facilities	\$2,000,000	2,800	Gov
CO0108650	142190D	Poncha Springs, Town of	Poncha Springs	Chaffee	New Water Treatment Facilities; Improvement/Expansion of Water Treatment Facility; Consolidation of Water Treatment Facilities; Construction or Rehabilitation of Distribution and/or Transmission Lines; Water Storage Facilities; Water Supply Facilities	\$2,200,000	767	Gov
CO0118050	150120D	Ponderosa Retreat and Conference Center	Larkspur	Douglas	New Water Treatment Facilities; Construction or Rehabilitation of Distribution and/or Transmission Lines; Water Storage Facilities; Water Supply Facilities; Water Meters	\$4,200,000	634	PNFP
CO0105300	142200D	142200D Pritchett, Town of		Baca	New Water Treatment Facilities; Improvement/Expansion of Water Treatment Facility; Construction or Rehabilitation of Distribution and/or Transmission Lines; Water Storage Facilities; Water Supply Facilities; Water Meters; Source Water Protection Plan; Green Infrastructure	\$230,000	135	Gov
CO0143621	142210D	Project 7 Water Authority	Montrose	Montrose, Delta, Ouray	New Water Treatment Facilities; Improvement/Expansion of Water Treatment Facility; Construction or Rehabilitation of Distribution and/or Transmission Lines; Water Supply Facilities	\$46,000,000	49,500	Gov
CO0150850	160390D	Prosperity Lane Water and Sewer Association	Lamar	Prowers	Construction or Rehabilitation of Distribution and/or Transmission Lines; Water Meters	\$40,000	400	PNFP
CO014222	142220D	Pueblo Board of Water Works	Pueblo	Pueblo	Improvement/Expansion of Water Treatment Facility; Construction or Rehabilitation of Distribution and/or Transmission Lines; Water Storage Facilities; Water Meters	\$73,284,300	110,000	Gov
CO0151650	142230D	Pueblo West Metropolitan District	Pueblo West	Pueblo	Improvement/Expansion of Water Treatment Facility; Water Storage Facilities; Water Meters; Green Infrastructure	\$16,470,000	35,000	Gov
CO0134750	170290D	Purgatory Metropolitan District	Durango	Laplata	Improvement/Expansion of Water Treatment Facility; Water Supply Facilities	\$1,000,000	1,500	Gov
CO160375	142240D	Rainbow Valley Water District	Divide	Teller	Improvement/Expansion of Water Treatment Facility; Water Supply Facilities	\$400,000	150	Gov
CO0121675	170300D	Ramah, Town of	Ramah	El Paso	New Water Treatment Facilities; Improvement/Expansion of Water Treatment Facility; Construction or Rehabilitation of Distribution and/or Transmission Lines; Water Storage Facilities; Water Supply Facilities; Water Meters	\$5,155,000	127	Gov
CO0139529	170310D	Ranch Domestic Water Company	Collbran	Mesa	Improvement/Expansion of Water Treatment Facility; Consolidation of Water Treatment Facilities; Construction or Rehabilitation of Distribution and/or Transmission Lines; Water Storage Facilities; Water Supply Facilities; Water Meters; Source Water Protection Plan; Green Infrastructure	\$570,000	63	PNFP
CO0152666	142260D	Rangely, Town of	Rangely	Rio Blanco	Improvement/Expansion of Water Treatment Facility; Construction or Rehabilitation of Distribution and/or Transmission Lines; Water Storage Facilities; Water Supply Facilities; Water Meters; Source Water Protection Plan; Green Infrastructure	\$20,650,000	2,200	Gov

PWSID	Project Number	Entity Project Na	me Project City	Project County	Project Description	Project Cost	Population	Entity Type
CO0119671	142270D	Red Cliff, Town of	Red Cliff	Eagle	Improvement/Expansion of Water Treatment Facility; Construction or Rehabilitation of Distribution and/or Transmission Lines; Water Storage Facilities; Water Supply Facilities	\$428,000	451	Gov
CO0121700	142280D	Red Rock Valley Estates Water District	Colorado Springs	EL PASO	Connection to a New or Existing Water Treatment Facility; Construction or Rehabilitation of Distribution and/or Transmission Lines; Water Meters	\$390,000	300	Gov
CO0149671	160410D	Redstone Water and Sanitation District	Redstone	Pitkin	Improvement/Expansion of Water Treatment Facility	\$125,000	360	Gov
CO0117700	142290D	Rico, Town of	Rico	Dolores	Improvement/Expansion of Water Treatment Facility; Construction or Rehabilitation of Distribution and/or Transmission Lines; Water Storage Facilities	\$1,000,000	350	Gov
CO0160400	160420D	Ridgewood Water District	Woodland Park	Teller	Consolidation of Water Treatment Facilities; Construction or Rehabilitation of Distribution and/or Transmission Lines; Water Supply Facilities	\$1,200,000	200	Gov
CO0146676	142310D	Ridgway, Town of	Ridgway	Ouray	Construction or Rehabilitation of Distribution and/or Transmission Lines; Water Storage Facilities; Water Meters; Green Infrastructure	\$5,150,000	990	Gov
	142320D	Rifle, City of	Rifle	Garfield	New Water Treatment Facilities; Improvement/Expansion of Water Treatment Facility; Consolidation of Water Treatment Facilities; Connection to a New or Existing Water Treatment Facility; Construction or Rehabilitation of Distribution and/or Transmission Lines; Water Storage Facilities; Water Supply Facilities	\$75,000,000	9,744	Gov
CO0121725	143070D	Rock Creek Mesa Water District	Colorado Springs	El Paso	Improvement/Expansion of Water Treatment Facility	\$1,313,500	696	Gov
CO122800	142340D	Rockvale, Town of	Rockvale	Fremont	Improvement/Expansion of Water Treatment Facility; Connection to a New or Existing Water Treatment Facility; Construction or Rehabilitation of Distribution and/or Transmission Lines; Water Storage Facilities; Water Supply Facilities; Water Meters; Source Water Protection Plan; Green Infrastructure	\$1,065,000	494	Gov
CO0160450	143520D	Rosewood Hills Property and Homeowners Association	on Woodland Park	Teller	Improvement/Expansion of Water Treatment Facility; Construction or Rehabilitation of Distribution and/or Transmission Lines; Water Storage Facilities; Water Supply Facilities; Water Meters; Source Water Protection Plan	\$2,275,000	150	PNFP
CO0114500	142360D	Round Mountain Water and Sanitation District	Westcliffe	Custer	New Water Treatment Facilities; Improvement/Expansion of Water Treatment Facility; Construction or Rehabilitation of Distribution and/or Transmission Lines; Water Storage Facilities; Water Supply Facilities; Water Meters	\$2,000,000	1,200	Gov
CO0154609	142370D	Routt County Community of Phippsburg	f Steamboat Springs	Routt	Construction or Rehabilitation of Distribution and/or Transmission Lines	\$350,000	220	Gov
CO0118055	142390D	Roxborough Water and Sanitation District	Littleton	Douglas; Jefferson	Connection to a New or Existing Water Treatment Facility; Construction or Rehabilitation of Distribution and/or Transmission Lines	\$8,000,000	10,400	Gov
CO0151700	142400D	Rye, Town of	Rye	Pueblo	Construction or Rehabilitation of Distribution and/or Transmission Lines; Water Storage Facilities; Water Supply Facilities; Source Water Protection Plan	\$2,060,000	153	Gov
CO0155800	142410D	Saguache, Town of	Saguache	Saguache	Water Storage Facilities; Water Supply Facilities; Water Meters	\$1,500,000	400	Gov
CO0108700	142420D	Salida, City of	Salida	Chaffee	Improvement/Expansion of Water Treatment Facility; Consolidation of Water Treatment Facilities; Construction or Rehabilitation of Distribution and/or Transmission Lines; Water Meters; Source Water Protection Plan; Green Infrastructure	\$9,700,000	5,400	Gov
CO0104900	142430D	San Juan River Village Metropolitan District	Pagosa Springs	Archuleta	Improvement/Expansion of Water Treatment Facility; Construction or Rehabilitation of Distribution and/or Transmission Lines; Water Storage Facilities	\$950,000	500	Gov
CO0112900	142440D	San Luis Water and Sanitation District	San Luis	Costilla	Water Supply Facilities	\$831,008	629	Gov
CO0121775	142450D	Security Water District	Colorado Springs	El Paso	New Water Treatment Facilities; Construction or Rehabilitation of Distribution and/or Transmission Lines; Water Storage Facilities; Water Supply Facilities; Green Infrastructure	\$19,000,000	20,000	Gov
CO0118060	142460D	Sedalia Water and Sanitation District	Sedalia	Douglas	New Water Treatment Facilities; Construction or Rehabilitation of Distribution and/or Transmission Lines; Water Storage Facilities; Water Supply Facilities; Water Meters	\$3,520,000	215	Gov
CO0131800	143080D	Sheridan Lake Water District	Sheridan Lake	Kiowa	Improvement/Expansion of Water Treatment Facility; Connection to a New or Existing Water Treatment Facility; Construction or Rehabilitation of Distribution and/or Transmission Lines; Water Storage Facilities; Water Supply Facilities; Water Meters; Source Water Protection Plan; Green Infrastructure	\$1,112,000	88	Gov
CO0118075	142500D	Silver Heights Water and Sanitation District	Castle Rock	Douglas	Water Meters	\$45,000	500	Gov

PWSID	Project Number	Entity Project Name	e Project City	Project County	Project Description	Project Cost	Population	Entity Type
CO0110035	142510D	Silver Plume, Town of	Silver Plume	Clear Creek	Improvement/Expansion of Water Treatment Facility; Construction or Rehabilitation of Distribution and/or Transmission Lines; Water Storage Facilities; Water Supply Facilities; Water Meters; Source Water Protection Plan; Green Infrastructure	\$360,000	239	Gov
CO0156600	142520D	Silverton, Town of	Silverton	San Juan	Improvement/Expansion of Water Treatment Facility; Construction or Rehabilitation of Distribution and/or Transmission Lines; Water Storage Facilities; Water Supply Facilities	\$3,000,000	550	Gov
CO0120025	132320D	Simla, Town of	Simla	Elbert	Improvement/Expansion of Water Treatment Facility; Connection to a New or Existing Water Treatment Facility; Construction or Rehabilitation of Distribution and/or Transmission Lines; Water Storage Facilities; Water Supply Facilities; Water Meters; Source Water Protection Plan; Green Infrastructure	\$340,000	555	Gov
CO0126715	170420D	Somerset Water and Sanitation Distric Somerset Dome	stic Somerset	Gunnison	Improvement/Expansion of Water Treatment Facility; Construction or Rehabilitation of Distribution and/or Transmission Lines; Water Storage Facilities; Water Supply Facilities; Water Meters	\$1,000,000	100	Gov
CO0253718	160450D	South Fork, Town of	South Fork	Rio Grande	New Water Treatment Facilities; Connection to a New or Existing Water Treatment Facility; Construction or Rehabilitation of Distribution and/or Transmission Lines; Water Storage Facilities; Water Supply Facilities; Water Meters; Source Water Protection Plan	\$18,688,151	390	Gov
CO0145690	143450D	South Swink Water Company	Swink	Otero	New Water Treatment Facilities; Improvement/Expansion of Water Treatment Facility; Consolidation of Water Treatment Facilities; Connection to a New or Existing Water Treatment Facility; Construction or Rehabilitation of Distribution and/or Transmission Lines; Water Storage Facilities; Water Supply Facilities; Water Meters; Source Water Protection Plan	\$5,041,000	610	PNFP
CO0236550	143380D	Spanish Peaks Landowners Association	Aguilar	Las Animas	Improvement/Expansion of Water Treatment Facility; Construction or Rehabilitation of Distribution and/or Transmission Lines; Water Supply Facilities	\$100,000	120	PNFP
CO0135721	142570D	Spring Canyon Water and Sanitation District	Fort Collins	Larimer	Construction or Rehabilitation of Distribution and/or Transmission Lines; Water Meters	\$670,000	1,500	Gov
CO0105500	142580D	Springfield, Town of	Springfield	Baca	New Water Treatment Facilities; Construction or Rehabilitation of Distribution and/or Transmission Lines; Water Supply Facilities; Green Infrastructure	\$2,250,000	1,394	Gov
CO015175	961450D	St. Charles Mesa Water District	Pueblo	Pueblo	Connection to a New or Existing Water Treatment Facility; Construction or Rehabilitation of Distribution and/or Transmission Lines; Water Storage Facilities; Water Meters	\$1,163,587	9,560	Gov
CO0110040	132330D	St. Mary's Glacier Water and Sanitation District	St Mary's Glacier	Clear Creek	Construction or Rehabilitation of Distribution and/or Transmission Lines; Water Storage Facilities; Water Supply Facilities; Water Meters	\$9,800,000	471	Gov
CO0136724	170340D	Starkville, Town of	Starkville	Las Animas	Improvement/Expansion of Water Treatment Facility: Construction or Rehabilitation of Distribution and/or Transmission Lines; Water Storage Facilities; Water Meters; Source Water Protection Plan; Green Infrastructure	\$400,000	53	Gov
CO0254724	170350D	Steamboat Lake Water and Sanitation District	Clark	Routt	Construction or Rehabilitation of Distribution and/or Transmission Lines; Water Storage Facilities; Water Meters	\$782,500	320	Gov
CO0154725	142610D	Steamboat Springs, City of	Steamboat Springs	Routt	Improvement/Expansion of Water Treatment Facility; Construction or Rehabilitation of Distribution and/or Transmission Lines; Water Storage Facilities; Water Supply Facilities	\$11,269,120	9,950	Gov
CO0138045	142620D	Sterling, City of	Sterling	Logan	Construction or Rehabilitation of Distribution and/or Transmission Lines; Water Storage Facilities; Water Supply Facilities; Source Water Protection Plan	\$37,960,000	15,000	Gov
CO0101145	142640D	Strasburg Sanitation and Water District	Strasburg	Adams	New Water Treatment Facilities; Improvement/Expansion of Water Treatment Facility; Distribution/Transmission Lines Construction/Rehabilitation; Water Supply Facilities; Green Infrastructure	\$11,000,000	1,754	Gov
CO0121800	170360D	Stratmoor Hills Water District	Colorado Springs	El Paso	New Water Treatment Facilities; Connection to a New or Existing Water Treatment Facility; Water Storage Facilities; Water Supply Facilities; Water Meters	\$3,950,000	6,700	Gov
CO0132020	2020 142650D Stratton, Town of		wn of Stratton		New Water Treatment Facilities; Improvement/Expansion of Water Treatment Facility; Construction or Rehabilitation of Distribution and/or Transmission Lines; Water Storage Facilities; Water Supply Facilities; Water Meters; Source Water Protection Plan; Green Infrastructure	\$295,000	662	Gov
CO0115726	150080D	Stucker Mesa Domestic Water Company	Paonia	Delta	Construction or Rehabilitation of Distribution and/or Transmission Lines	\$650,000	28	PNFP
CO0239725	150130D	Sunset Lake Summer Home Improvement Association	Sunset Lake, Grand Mesa	Mesa	Improvement/Expansion of Water Treatment Facility; Construction or Rehabilitation of Distribution and/or Transmission Lines; Water Supply Facilities; Source Water Protection Plan	\$490,000	32	PNFP

PWSID	Project Number	Entity	Project Name	Project City	Project County	Project Description	Project Cost	Population	Entity Type
CO0107725	142670D	Superior Metropolitan District No. 1 Su	uperior, Town of	Superior	Boulder	Improvement/Expansion of Water Treatment Facility; Construction or Rehabilitation of Distribution and/or Transmission Lines	\$7,380,000	12,500	Gov
CO0145720	142690D	Swink, Town of		Swink	Otero	New Water Treatment Facilities; Improvement/Expansion of Water Treatment Facility; Construction or Rehabilitation of Distribution and/or Transmission Lines; Water Storage Facilities; Water Supply Facilities; Water Meters; Source Water Protection Plan; Green Infrastructure	\$390,000	659	Gov
CO0125720	142700D	Tabernash Meadows Water and Sanitation	n District	Tabernash	Grand	Connection to a New or Existing Water Treatment Facility; Water Supply Facilities	\$1,800,000	462	Gov
CO0160800	142710D	Teller County Water and Sanitation Distri	rict No. 1	Woodland Park	Teller	Improvement/Expansion of Water Treatment Facility; Construction or Rehabilitation of Distribution and/or Transmission Lines; Water Supply Facilities; Water Meters; Green Infrastructure	\$576,000	1,280	Gov
CO0157800	142720D	Telluride, Town of		Telluride	San Miguel	Improvement/Expansion of Water Treatment Facility; Construction or Rehabilitation of Distribution and/or Transmission Lines; Water Storage Facilities; Water Meters; Green Infrastructure	\$8,150,000	7,900	Gov
CO010715	180160D	I DISTIE COMMUNITY HOUSING	apleton Mobile ome Park	Boulder	Boulder	Distribution/Transmission Lines Construction/Rehabilitation; Water Supply Facilities; Water Meters	\$152,880	43	PNFP
CO0123742	160460D	Three Mile Trailer Park		Glenwood Springs	Garfield	Improvement/Expansion of Water Treatment Facility; Construction or Rehabilitation of Distribution and/or Transmission Lines; Water Meters	\$100,000	50	PNFP
CO0118078	160470D	Thunderbird Water and Sanitation Distric	ct	Sedalia	Douglas	New Water Treatment Facilities; Connection to a New or Existing Water Treatment Facility; Construction or Rehabilitation of Distribution and/or Transmission Lines; Water Supply Facilities; Water Meters	\$1,250,000	490	Gov
CO0154743	142740D	Timbers Water and Sanitation District		Steamboat Springs	Routt	Water Storage Facilities; Water Supply Facilities; Water Meters	\$400,000	200	Gov
CO0160650	160480D	Tranquil Acres Water Supply, Inc.		Woodland Park	Teller	Improvement/Expansion of Water Treatment Facility; Construction or Rehabilitation of Distribution and/or Transmission Lines; Water Storage Facilities; Water Supply Facilities; Source Water Protection Plan	\$500,000	350	PNFP
CO0143755	132430D	Tri-County Water Conservancy District		Ridgway	Ouray	New Regional Water Treatment Facility; Consolidation of Water Treatment Facilities; Construction or Rehabilitation of Distribution and/or Transmission Lines; Water Storage Facilities	\$9,900,000	18,000	Gov
CO0136800	142750D	Trinidad, City of		Trinidad	Las Animas	Improvement/Expansion of Water Treatment Facility; Construction or Rehabilitation of Distribution and/or Transmission Lines; Water Storage Facilities; Water Meters	\$21,762,200	10,000	Gov
CO0121840	170370D	Triview Metropolitan District		Monument	El Paso	New Water Treatment Facilities; Improvement/Expansion of Water Treatment Facility; Consolidation of Water Treatment Facilities; Construction or Rehabilitation of Distribution and/or Transmission Lines; Water Supply Facilities; Water Meters; Source Water Protection Plan; Green Infrastructure	\$28,000,000	5,000	Gov
CO0105100	142770D	Two Buttes, Town of		Two Buttes	Baca	New Water Treatment Facilities; Improvement/Expansion of Water Treatment Facility; Construction or Rehabilitation of Distribution and/or Transmission Lines; Water Storage Facilities; Water Supply Facilities; Water Meters; Source Water Protection Plan; Green Infrastructure	\$1,380,000	63	Gov
CO0119720	142780D	Two Rivers Metropolitan District		Glenwood Springs	Eagle	Improvement/Expansion of Water Treatment Facility; Construction or Rehabilitation of Distribution and/or Transmission Lines; Water Supply Facilities; Water Meters	\$427,000	325	Gov
CO0119876	142790D	Upper Eagle Regional Water Authority		Vail	Eagle	Improvement/Expansion of Water Treatment Facility; Water Storage Facilities; Source Water Protection Plan; Green Infrastructure	\$16,480,000	31,581	Gov
CO0160700	142800D	Victor, City of		Victor	Teller	Construction or Rehabilitation of Distribution and/or Transmission Lines; Water Storage Facilities; Water Meters; Source Water Protection Plan	\$2,950,000	400	Gov
CO0105800	142810D	Vilas, Town of		Vilas	Baca	New Water Treatment Facilities; Improvement/Expansion of Water Treatment Facility; Construction or Rehabilitation of Distribution and/or Transmission Lines; Water Storage Facilities; Water Supply Facilities; Water Meters; Source Water Protection Plan; Green Infrastructure	\$270,000	110	Gov

PWSID	Project Number	Entity Project Na	me Project City	Project County	Project Description	Project Cost	Population	Entity Type
CO0132025	142820D	Vona, Town of	Vona	Kit Carson	Improvement/Expansion of Water Treatment Facility; Construction or Rehabilitation of Distribution and/or Transmission Lines; Water Storage Facilities; Water Supply Facilities; Water Meters; Source Water Protection Plan; Green Infrastructure	\$1,510,000	107	Gov
CO0149844	142830D	W/J Metropolitan District	Woody Creek	Pitkin	New Water Treatment Facilities; Construction or Rehabilitation of Distribution and/or Transmission Lines	\$830,000	250	Gov
CO0129834	961150D	Walden, Town of	Walden	Jackson	Improvement/Expansion of Water Treatment Facility; Water Storage Facilities; Green Infrastructure	\$1,900,000	590	Gov
CO0128900	142840D	Walsenburg, City of	Walsenburg	Huerfano	Improvement/Expansion of Water Treatment Facility; Connection to a New or Existing Water Treatment Facility; Construction or Rehabilitation of Distribution and/or Transmission Lines; Water Storage Facilities; Water Supply Facilities; Water Meters; Source Water Protection Plan; Green Infrastructure	\$4,780,000	2,930	Gov
CO0105900	142850D	Walsh, Town of	Walsh	Baca	New Water Treatment Facilities; Consolidation of Water Treatment Facilities; Construction or Rehabilitation of Distribution and/or Transmission Lines; Water Supply Facilities; Source Water Protection Plan	\$2,500,000	518	Gov
CO0135838	142870D	Wellington, Town of	Wellington	Larimer	Improvement/Expansion of Water Treatment Facility; Connection to a New or Existing Water Treatment Facility; Construction or Rehabilitation of Distribution and/or Transmission Lines; Water Storage Facilities; Water Supply Facilities; Source Water Protection Plan	\$30,400,000	9,500	Gov
CO0101170	142880D	Westminster, City of	Westminster	Adams; Jefferson	New Water Treatment Facilities; Improvement/Expansion of Water Treatment Facility; Construction or Rehabilitation of Distribution and/or Transmission Lines; Water Storage Facilities; Water Supply Facilities; Water Meters; Source Water Protection Plan	\$945,648,980	156,000	Gov
CO0160750	142890D	Westwood Lakes Water District	Woodland Park	Teller	Construction or Rehabilitation of Distribution and/or Transmission Lines	\$650,000	378	Gov
CO0012190	142900D	Widefield Water and Sanitation District	Colorado Springs	El Paso	New Water Treatment Facilities; Improvement/Expansion of Water Treatment Facility; Connection to a New or Existing Water Treatment Facility; Construction or Rehabilitation of Distribution and/or Transmission Lines; Water Storage Facilities; Water Supply Facilities; Green Infrastructure	\$17,845,000	18,000	Gov
CO0144035	090560D	Wiggins, Town of	Wiggins	Morgan	New Water Treatment Facilities; Construction or Rehabilitation of Distribution and/or Transmission Lines; Water Storage Facilities; Water Supply Facilities	\$5,824,600	900	Gov
CO0150900	142910D	Wiley, Town of	Wiley	Prowers	Improvement/Expansion of Water Treatment Facility; Construction or Rehabilitation of Distribution and/or Transmission Lines; Water Storage Facilities; Water Supply Facilities; Water Meters	\$400,000	405	Gov
CO0122950	142920D	Williamsburg, Town of	Williamsburg	Fremont	Construction or Rehabilitation of Distribution and/or Transmission Lines; Water Supply Facilities; Water Meters; Green Infrastructure	\$1,000,000	680	Gov
CO0162843	142940D	Windsor, Town of	Windsor	Weld	Consolidation of Water Treatment Facilities; Construction or Rehabilitation of Distribution and/or Transmission Lines	\$32,475,000	24,500	Gov
CO0026501	142950D	Winter Park Water and Sanitation District	Winter Park	Grand	Construction or Rehabilitation of Distribution and/or Transmission Lines; Water Storage Facilities; Water Supply Facilities	\$4,300,000	6,000	Gov
CO0160900	142960D	Woodland Park, City of	Woodland Park	Teller	Construction or Rehabilitation of Distribution and/or Transmission Lines; Water Meters	\$6,500,000	8,500	Gov
CO0121930	142970D	Woodmen Hills Metropolitan District	Falcon	El Paso	Improvement/Expansion of Water Treatment Facility; Water Storage Facilities; Water Supply Facilities	\$5,000,000	8,600	Gov
CO0163010	142980D	Wray, City of	Wray	Yuma	Improvement/Expansion of Water Treatment Facility; Connection to a New or Existing Water Treatment Facility; Construction or Rehabilitation of Distribution and/or Transmission Lines; Water Storage Facilities	\$2,464,000	2,342	Gov
CO0154900	143000D	Yampa, Town of	Yampa	Routt	Improvement/Expansion of Water Treatment Facility; Construction or Rehabilitation of Distribution and/or Transmission Lines; Source Water Protection Plan	\$2,150,000	442	Gov
CO0163020	143010D	Yuma, City of	Yuma	Yuma	Improvement/Expansion of Water Treatment Facility; Construction or Rehabilitation of Distribution and/or Transmission Lines; Water Storage Facilities; Water Meters; Green Infrastructure	\$8,250,000	4,049	Gov
					Total:	\$6,162,979,417		

Appendix B **Drinking Water Revolving Fund** 2018 Project Priority / Fundable List

Green Project Categories: 1 = Green Infrastructure; 2 = Water Efficiency; 3 = Energy Efficie Estimated Approved Term Loan Interest Green Categories													y; 3 = Energy Efficiency; 4 = Environmentally Innovative		
Project Number	Pts*	Facility	County	PWS ID#	Pop	Estimated Project Cost	Approved Loan Amount	DAC*				Green Amount	Green C; B*	Categories 1,2,3, or 4	Project Description
143020D	270	Antonito, Town of	Conejos	CO0111100	781	\$4,678,000—	\$1,027,270 \$2,372,730		30 NA	DL DL/PF	0.00% NA	-			Improvement/Expansion of Water Treatment Facility; Consolidation of Water Treatment Facilities; Construction or Rehabilitation of Distribution and/or Transmission Lines; Water Storage Facilities; Water Supply Facilities; Source Water Protection Plan
141030D	235	Fowler, Town of	Otero	C00021571	1,163	\$3,068,000	\$2,672,760	Y							New Water Treatment Facilities; Construction or Rehabilitation of Distribution and/or Transmission Lines; Water Storage Facilities; Water Supply
090056D-B	225	Wiggins, Town of	Morgan	CO0144035	900	\$1,565,025		Υ							Facilities New Water Treatment Facilities; Construction or Rehabilitation of Distribution and/or Transmission Lines; Water Storage Facilities; Water Supply Facilities
140391D-I	195	Cedaredge, Town of	Delta	CO0115171	2300	\$900,000	\$22,900	Υ	N/A	DL/PF	N/A				Construction or Rehabilitation of Distribution and/or Transmission Lines
132331D-Q	190	St. Mary's Glacier Water & Sanitation District	Clear Creek	CO0110040	471	\$9,000,000		Υ							Construction or Rehabilitation of Distribution and/or Transmission Lines; Water Storage Facilities; Water Supply Facilities; Water Meters
							\$250,000	Υ	NA	DL/PF	NA				
960189D-L	180	Burlington, City of	Kit Carson	CO132005	4,200		\$1,196,800	Υ	NA	DL/PF	NA	-			New Water Treatment Facility; Connection to a New or Existing Water Treatment Facility; Construction or Rehabilitation of Distribution and/or Transmission
7501070 E	100		Kit Gurson	00132003	4,200		\$250,000	Υ	30	DL	1.00%				Lines; Water Storage Facilities; Water Supply Facilities; Water Meters
							\$1,053,200	Υ	30	DL	1.00%				
142450D	170	Security Water District	El Paso	CO0121775	20,000	\$19,000,000		N							New Water Treatment Facilities; Construction or Rehabilitation of Distribution and/or Transmission Lines; Water Storage Facilities; Water Supply Facilities; Green Infrastructure
960071D-T	165	Bennett, Town of	Adams	CO0101020	2,400	\$2,500,000	\$2,500,000	N	20	DL	2.00%				New Water Treatment Facilities; Connection to a New or Existing Water Treatment Facility; Construction or Rehabilitation of Distribution and/or Transmission Lines; Water Storage Facilities; Water Supply Facilities; Water Meters
140520D	155 (Craig, City of	Moffat	CO0141188	9,500	\$9,500,000		N							Improvement/Expansion of Water Treatment Facility; Construction or Rehabilitation of Distribution and/or Transmission Lines; Water Storage Facilities; Water Supply Facilities; Green Infrastructure
							\$666,070	Υ	NA	DL/PF	NA				Improvement/expansion of Water Treatment Facility;
142421D-B	155	Salida, City of	Chaffee	CO0108700	5400	\$2,410,000	\$838,930	Υ	20	DL	1.00%	-			Construction or Rehabilitation of Distribution and/or Transmission Lines; Water Meters; Green
						_	\$120,000	Υ	NA	DL/PF	NA	-			Infrastructure; Source Water Protection Plan
141490D	150	Lake Durango Water Authority	La Plata	CO0134530	3,000	\$7,841,800		N							Improvement/Expansion of Water Treatment Facility; Connection to a New or Existing Water Treatment Facility; Construction or Rehabilitation of Distribution and/or Transmission Lines; Water Storage Facilities; Water Supply Facilities; Water Meters; Source Water Protection Plan; Green Infrastructure

Appendix B Drinking Water Revolving Fund 2018 Project Priority / Fundable List

	Green Project Categories: 1 = Green Infrastructure; 2 = Water Efficiency; 3 = Energy Efficiency; 4 = Environmentally Innovative													y; 3 = Energy Efficiency; 4 = Environmentally Innovative
Project Number	Pts* Facility	County	PWS ID#	Pop	Estimated Project Cost	Approved Loan Amount	DAC*			Interest Rate	Green Amount	Green C; B*	Categories 1,2,3, or 4	Project Description
170280D	145 North Washington Water Users Association	Adams	CO0101110	130	\$1,740,000		Υ							Improvement/Expansion of Water Treatment Facility; Construction or Rehabilitation of Distribution and/or Transmission Lines; Water Supply Facilities; Water Meters
141050D	135 Fraser, Town of	Grand	CO0125288	1,200	\$21,600,000		Υ				\$600,000	В	1,2,3,4	New Water Treatment Facilities; Improvement/Expansion of Water Treatment Facility; Connection to a New or Existing Water Treatment Facility; Construction or Rehabilitation of Distribution and/or Transmission Lines; Water Storage Facilities; Water Supply Facilities; Water Meters; Source Water Protection Plan; Green Infrastructure
170020D	125 Blue River Valley Ranch Lakes	Summit	CO0159005	130	\$1,500,000		N							Improvement/Expansion of Water Treatment Facility; Construction or Rehabilitation of Distribution and/or Transmission Lines; Water Storage Facilities; Water Supply Facilities; Water Meters
140321D-Q	120 Buena Vista, Town of	Chaffee	CO0108300	2,600	\$1,920,000	\$164,000	Υ	NA	DL/PF	NA				New Water Treatment Facilities; Improvement/Expansion of Water Treatment Facility; Connection to a New or Existing Water Treatment Facility; Construction or Rehabilitation of Distribution and/or Transmission Lines; Water Storage Facilities; Water Supply Facilities; Water Meters; Source Water Protection Plan
140271D-B	115 Branson, Town of	Las Animas	CO0136300	65	\$747,285		Υ							Improvement/Expansion of Water Treatment Facility; Construction or Rehabilitation of Distribution and/or Transmission Lines; Water Supply Facilities
143100D	Denver Southeast Suburban Water & Sanitation District	Douglas	CO0118025	10,421	\$14,250,066	\$14,250,066	N	21	LL	2.07%				Improvement/Expansion of Water Treatment Plant; Construction or Rehabilitation of Distribution and/or Transmission Lines; Water Supply Facilities
141971D-Q	115 Oak Creek, Town of	Routt	CO0154566	895	\$3,749,468	\$1,000,000	Υ	30	DL	1.00%				Improvement/Expansion of Water Treatment Facility; Construction or Rehabilitation of Distribution and/or Transmission Lines; Water Storage Facilities; Water Supply Facilities; Water Meters
142021D-Q	110 Ordway, Town of	Crowley	CO0113700	1,393	\$1,486,000		Υ							Improvement/Expansion of Water Treatment Facility; Connection to a New or Existing Water Treatment Facility; Construction or Rehabilitation of Distribution and/or Transmission Lines; Water Storage Facilities; Water Supply Facilities; Water Meters; Source Water Protection Plan; Green Infrastructure
					_	\$112,000	Υ	NA	DL/PF	NA				New Water Treatment Facilities; Improvement/Expansion of Water Treatment Facility;
141511D-I	105 Lamar, City of	Prowers	CO0150700	7,800	\$7,950,000	\$195,500	Υ	NA	DL/PF	NA				Consolidation of Water Treatment Facilities; Construction or Rehabilitation of Distribution and/or Transmission Lines; Water Storage Facilities; Water
					_	\$1,417,300	Υ	30	DL	0.00%				Supply Facilities; Source Water Protection Plan; Green Infrastructure
141790D	105 Monte Vista, City of	Rio Grande	CO0153600	4,700	\$1,700,000		Υ							Improvement/Expansion of Water Treatment Facility; Construction or Rehabilitation of Distribution and/or Transmission Lines; Water Storage Facilities
150461W-B	105 Routt County Community of Phippsburg	Routt	CO154609	220	\$300,200	\$26,000	Υ	NA	DL/PF	NA				Construction or Rehabilitation of Distribution and/or Transmission Lines

									_						; 3 = Energy Efficiency; 4 = Environmentally Innovative
Project Number	Pts*	Facility	County	PWS ID#	Pop	Estimated Project Cost	Approved Loan Amount [Loan Type		est e Green Amount	Green C; B*	Categories 1,2,3, or 4	Project Description
143450D	105	South Swink Water Company	Otero	CO0145690	610	\$5,041,000		Υ							New Water Treatment Facilities; Improvement/Expansion of Water Treatment Facility; Consolidation of Water Treatment Facilities; Connection to a New or Existing Water Treatment Facility; Construction or Rehabilitation of Distribution and/or Transmission Lines; Water Storage Facilities; Water Supply Facilities; Water Meters; Source Water Protection Plan
142740D	105	Timbers Water & Sanitation District	Routt	CO0154743	200	\$400,000		N							Water Storage Facilities; Water Supply Facilities; Water Meters
130570D	100	Boone, Town of	Pueblo	CO0151150	351	\$1,310,000		Υ							New Water Treatment Facilities; Improvement/Expansion of Water Treatment Facility; Connection to a New or Existing Water Treatment Facility; Construction or Rehabilitation of Distribution and/or Transmission Lines; Water Storage Facilities; Water Supply Facilities; Water Meters; Source Water Protection Plan; Green Infrastructure
141291D-T	100	Hotchkiss, Town of	Delta	CO115352	1,500	\$1,250,000	\$72,000	Υ	NA	DL/PF	NA				Improvement/Expansion of Water Treatment Facility; Construction or Rehabilitation of Distribution and/or Transmission Lines; Water Storage Facilities; Water Supply Facilities: Source Water Protection Plan:
140410D	95	Central City, City of	Gilpin	CO0124171	724	\$750,000	\$62,505	Υ	NA	DL/PF	NA				New Water Treatment Facilities; Construction or Rehabilitation of Distribution and/or Transmission Lines; Water Storage Facilities; Water Supply Facilities; Source Water Protection Plan
141770D	95	Milliken, Town of	Weld	CO0162511	5,900	\$25,700,000		N							New Water Treatment Facilities; Improvement/Expansion of Water Treatment Facility; Consolidation of Water Treatment Facilities; Construction or Rehabilitation of Distribution and/or Transmission Lines; Water Storage Facilities; Water Supply Facilities; Water Meters
142521D-Q	95	Silverton, Town of	San Juan	CO0156600	550	\$1,000,000	\$45,797	Υ	NA	DL/PF	NA				Improvement/Expansion of Water Treatment Facility; Construction or Rehabilitation of Distribution and/or Transmission Lines; Water Storage Facilities; Water Supply Facilities
170370D	95	Triview Metropolitan District	EI Paso	CO0121840	5,000	\$28,000,000		N							New Water Treatment Facilities; Improvement/Expansion of Water Treatment Facility; Consolidation of Water Treatment Facilities; Construction or Rehabilitation of Distribution and/or Transmission Lines; Water Supply Facilities; Water Meters; Source Water Protection Plan; Green Infrastructure
142870D	95	Wellington, Town of	Larimer	CO0135838	9,500	\$30,400,000		N							Improvement/Expansion of water Treatment Facility. Connection to a New or Existing Water Treatment Facility; Construction or Rehabilitation of Distribution and/or Transmission Lines; Water Storage Facilities;
160140D	90	Cottonwood Water and Sanitation District	Douglas	CO0118020	5,000	\$28,750,000		Υ							Water Supply Facilities: Water Maters Source Water Improvement/Expansion of Water Treatment Facility; Construction or Rehabilitation of Distribution and/or Transmission Lines; Water Storage Facilities; Water Supply Facilities; Water Meters
142670D	90	Superior Metropolitan District No. 1	Boulder	CO0107725	12,500	\$7,380,000		N							Improvement/Expansion of Water Treatment Facility; Construction or Rehabilitation of Distribution and/or Transmission Lines

								Greer	n Proje	ct Categ	ories: 1	= Green Infrast	tructure; 2 =	Water Efficiency	y; 3 = Energy Efficiency; 4 = Environmentally Innovative
Project Number	Pts*	Facility	County	PWS ID#	Рор	Estimated Project Cost	Approved		Term	Loan	Interes		Green		Project Description
160171D-Q	85	Deer Trail, Town of	Arapahoe	CO0103030	573	\$515,000		Υ							Improvement/Expansion of Water Treatment Facility; Construction or Rehabilitation of Distribution and/or Transmission Lines; Water Storage Facilities; Water Supply Facilities; Water Meters; Source Water Protection Plan; Green Infrastructure
140740D	85	Eads, Town of	Kiowa	CO0131400	597	\$976,000—	\$157,000	Υ	NA	DE	NA	_			Improvement/Expansion of Water Treatment Facility; Construction or Rehabilitation of Distribution and/or Transmission Lines; Water Supply Facilities; Water
							\$404,500	Υ	NA	DL/PF	NA				Meters; Source Water Protection Plan
090136D	85	Empire, Town of	Clear Creek	CO0110010	282	\$2,316,900	\$847,920	Υ	NA	DL/PF	NA				Improvement/Expansion of Water Treatment Facility; Construction or Rehabilitation of Distribution and/or Transmission Lines; Water Supply Facilities; Water Meters
141830D	85	Mount Werner Water and Sanitation District	Routt	CO0154524	16,980	\$9,537,024		N							Improvement/Expansion of Water Treatment Facility; Construction or Rehabilitation of Distribution and/or Transmission Lines; Water Supply Facilities; Source Water Protection Plan; Green Infrastructure
961451D-Q	85	St. Charles Mesa Water District	Pueblo	CO0151750	9,560	\$1,163,587		Υ							Connection to a New or Existing Water Treatment Facility; Construction or Rehabilitation of Distribution and/or Transmission Lines; Water Storage Facilities; Water Meters New Water Treatment Facilities;
140730D	80	Durango, City of	La Plata	CO0134150	18,503	\$76,885,000		N							Improvement/Expansion of Water Treatment Facility; Construction or Rehabilitation of Distribution and/or Transmission Lines; Water Storage Facilities; Water Supply Facilities: Water Meters
160270D	80	Inverness Water & Sanitation District	Arapahoe; Douglas	CO0203012	10,000	\$12,800,000		N							Improvement/Expansion of Water Treatment Facility; Construction or Rehabilitation of Distribution and/or Transmission Lines; Water Storage Facilities; Water Supply Facilities; Water Meters
141670D	80	Louviers Water and Sanitation District	Douglas	CO0118035	269	\$9,367,500		Υ							Construction or Rehabilitation of Distribution and/or Transmission Lines; Water Meters
143000D	80	Yampa, Town of	Routt	CO0154900	442	\$2,150,000		N							Improvement/Expansion of Water Treatment Facility; Construction or Rehabilitation of Distribution and/or Transmission Lines; Source Water Protection Plan
140281D-A	75	Breckenridge, Town of	Summit	CO0159020	36,000	\$60,000,000	\$58,000,000	N							New Water Treatment Facilities; Improvement/Expansion of Water Treatment Facility; Connection to a New or Existing Water Treatment Facility; Construction or Rehabilitation of Distribution and/or Transmission Lines; Water Storage Facilities; Water Meters
140031D-Q	75	Brookside, Town of	Fremont	CO0122050	233	\$430,000—	\$107,500	Υ	NA	DL/PF	NA	_			Construction or Rehabilitation of Distribution and/or Transmission Lines; Water Storage Facilities; Water
							\$27,500	Υ	NA	DL/PF	NA				Meters
						_	\$499,530	Υ	NA	DL/PF	NA				New Water Treatment Facility; Construction or Rehabilitation of Distribution and/or Transmission
141470D	75	Lake City, Town of	Hinsdale	CO0127467	4,000	\$5,300,000 —	\$70,000	Υ	NA	DL/PF	NA	_			Lines; Water Storage Facilities; Water Supply Facilities; Source Water Protection Plan; Green

								Gree				ture; 2 = V	Vater Efficiency	y; 3 = Energy Efficiency; 4 = Environmentally Innovative
Project Number	Pts*	Facility	County	PWS ID#	Рор	Estimated Project Cost	Approved Loan Amount	DAC*			Interest Rate Green Amount	Green C; B*	Categories 1,2,3, or 4	Project Description
							\$470	Y	30	DL	0.00%			Infrastructure
142260D	75	Rangely, Town of	Rio Blanco	CO0152666	2,200	\$20,650,000		N						Improvement/Expansion of Water Treatment Facility; Construction or Rehabilitation of Distribution and/or Transmission Lines; Water Storage Facilities; Water Supply Facilities; Water Meters; Source Water Protection Plan; Green Infrastructure
160081D-I	70	Brook Forest Water District	Jefferson	CO0130010	994	\$805,000		N						Construction or Rehabilitation of Distribution and/or Transmission Lines; Water Storage Facilities
141020D	70	Fountain, City of	El Paso	CO0121275	22,250	\$91,000,000		N						New Water Treatment Facilities; Construction or Rehabilitation of Distribution and/or Transmission Lines; Water Storage Facilities; Water Supply Facilities; Water Meters
141150D	70	Granby, Town of	Grand	CO0125518; CO0125321; CO0125710	3,274	\$7,075,000		Υ						New Water Treatment Facilities; Improvement/Expansion of Water Treatment Facility; Water Storage Facilities
180150D	70	Heeney Water District	Summit	CO0159060	135	\$150,000		Υ						Improvement/Expansion of Water Treatment Facility
							\$1,000,000	Y	NA	DL/PF	NA			New Water Treatment Facility; Improvement /
090033D	70	Merino, Town of	Logan	CO0138025	302	\$2,315,000	\$355,000	Y	30	DL	1.00%			Expansion of Water Treatment Facility; Construction or Rehabilitation of Distribution and/or Transmission Lines; Water Storage Facilities; Water Supply
							\$110,000	Y	30	DL	1.00%			Facilities; Water Meters
143081D-Q	70	Sheridan Lake Water District	Kiowa	CO0131800	88	\$1,553,300		Υ						Improvement/Expansion of Water Treatment Facility; Connection to a New or Existing Water Treatment Facility; Construction or Rehabilitation of Distribution and/or Transmission Lines; Water Storage Facilities; Water Supply Facilities; Water Meters; Source Water Protection Plan; Green Infrastructure
050008D	65	Center, Town of	Saguache	CO0155500	2,300	\$1,103,000	\$1,103,000	Υ	30	DL	0.00%			Improvement / Expansion of Water Treatment Facility: Water Storage Facilities; Water Supply Facilities; Construction or Rehabilitation of Distribution and/or Transmission Lines; Water Meters
141421D-H	65	La Plata Archuleta Water District	La Plata	CO0134191	200	\$5,235,000	\$2,500,000	N	20	DL	2.00%			Construction or Rehabilitation of Distribution and/or Transmission Lines; Water Meters
170270D	65	Mt. Crested Butte Water and Sanitation District	Gunnison	CO0126190	827	\$10,000,000		N						Improvement/Expansion of Water Treatment Facility; Construction or Rehabilitation of Distribution and/or Transmission Lines; Water Storage Facilities; Water Supply Facilities; Water Meters; Source Water Protection Plan; Green Infrastructure
142081D-T	65	Palmer Lake, Town of	El Paso	CO 0121575	2,500	\$1,300,000		Υ						Construction or Rehabilitation of Distribution and/or Transmission Lines; Water Storage Facilities
142230D	65	Pueblo West Metropolitan District	Pueblo	CO0151650	35,000	\$16,470,000		N						Improvement/Expansion of Water Treatment Facility; Water Storage Facilities; Water Meters; Green Infrastructure
170290D	65	Purgatory Metropolitan District	La Plata	CO0134750	1,500	\$1,000,000		Υ						Improvement/Expansion of Water Treatment Facility; Water Supply Facilities
180080D	65	Romeo, Town of	Conejos	COG589014	335	\$600,000		Υ						Improvement/Expansion of Water Treatment Facility; Water Meters
140780D	60	East Dillon Water District	Summit	CO0159045	2,500	\$8,000,000		N						Improvement/Expansion of Water Treatment Facility; Water Storage Facilities; Water Supply Facilities; Source Water Protection Plan

								Greer						; 3 = Energy Efficiency; 4 = Environmentally Innovative
Project Number	Pts*	Facility	County	PWS ID#	Pop	Estimated Project Cost	Approved Loan Amount	DAC*			Interest Rate Green Amount	Green C; B*	Categories 1,2,3, or 4	Project Description
140840D	60	Erie, Town of	Boulder; Weld	CO0162255	23,500	\$124,025,300		N						Improvement/Expansion of Water Treatment Facility; Construction or Rehabilitation of Distribution and/or Transmission Lines; Water Storage Facilities; Water Supply Facilities; Water Meters; Green Infrastructure
141260D	60	Highland Lakes Water District	Teller	CO0160200	732	\$2,875,000	\$2,000,000	N	20	DL	2.00%			New Water Treatment Facility; Improvement/Expansion of Water Treatment Plant; Consolidation of Water Treatment Facilities; Construction or Rehabilitation of Distribution and/or Transmission Lines; Water Storage Facilities; Water Supply Facilities; Water Meters; Source Water Protection Plan; Green Infrastructure
141640D	60	Longmont, City of	Boulder	CO107485	93,000	\$101,263,070		N						Improvement/Expansion of Water Treatment Facility; Consolidation of Water Treatment Facilities; Construction or Rehabilitation of Distribution and/or Transmission Lines; Water Storage Facilities; Water Supply Facilities; Water Meters
170340D	60	Starkville, Town of	Las Animas	CO0136724	53	\$400,000		Υ						Improvement/Expansion of Water Treatment Facility; Construction or Rehabilitation of Distribution and/or Transmission Lines; Water Storage Facilities; Water Meters; Source Water Protection Plan; Green Infrastructure
130790D	55	Cortez, City of	Montezuma	CO0142200	8,500	\$20,250,000		Υ						Improvement/Expansion of Water Treatment Facility; Construction or Rehabilitation of Distribution and/or Transmission Lines; Water Storage Facilities; Water Supply Facilities
143270D	55	Park Water Company	Jefferson	CO0130115	100	\$160,000		Υ						Construction or Rehabilitation of Distribution and/or Transmission Lines
170310D	55	Ranch Domestic Water Company	Mesa	CO0139529	63	\$570,000		N						Improvement/Expansion of Water Treatment Facility; Consolidation of Water Treatment Facilities; Construction or Rehabilitation of Distribution and/or Transmission Lines; Water Storage Facilities; Water Supply Facilities; Water Meters; Source Water Protection Plan; Green Infrastructure
142800D	55	Victor, City of	Teller	CO0160700	400	\$2,950,000		Υ						Construction or Rehabilitation of Distribution and/or Transmission Lines; Water Storage Facilities; Water Meters; Source Water Protection Plan
140080D	50	Arabian Acres Metropolitan District	Teller	CO0160175	392	\$5,475,000		N						New Water Treatment Facilities; Improvement/Expansion of Water Treatment Facility; Consolidation of Water Treatment Facilities; Connection to a New or Existing Water Treatment Facility; Construction or Rehabilitation of Distribution and/or Transmission Lines; Water Supply Facilities; Water Meters; Green Infrastructure
160060D	50	Avondale Water and Sanitation District	Pueblo	CO0151050	1,585	\$2,230,000		Υ						Improvement/Expansion of Water Treatment Facility; Construction or Rehabilitation of Distribution and/or Transmission Lines; Water Storage Facilities; Water Supply Facilities
160240D	50	Hidden Valley Mutual Water Company	Jefferson	CO0130045	150	\$2,000,000		N						Improvement/Expansion of Water Treatment Facility; Consolidation of Water Treatment Facilities; Construction or Rehabilitation of Distribution and/or Transmission Lines
170260D	50	Montrose, City of	Montrose	NA	19,000	\$10,255,000		N						Construction or Rehabilitation of Distribution and/or Transmission Lines; Water Storage Facilities

								Green Proje	ct Categ	ories: 1 = Green Infrastru	ucture; 2 = \	Nater Efficiency	; 3 = Energy Efficiency; 4 = Environmentally Innovative
Project Number	Pts*	Facility	County	PWS ID#	Рор	Estimated Project Cost	Approved Loan Amount	Term DAC* (Yrs)		Interest Rate Green Amour	Green t C; B*	Categories 1,2,3, or 4	Project Description
140430D	45	Cherokee Metropolitan District	EI Paso	CO0024457	23,000	\$60,930,000		N					New Water Treatment Facilities; Improvement/Expansion of Water Treatment Facility; Consolidation of Water Treatment Facilities; Connection to a New or Existing Water Treatment Facility; Construction or Rehabilitation of Distribution and/or Transmission Lines; Water Storage Facilities; Water Supply Facilities; Water Meters; Source Water Protection Plan
130070D	45	Costilla County	Costilla	CO0112700	100	\$420,000		Υ					Construction or Rehabilitation of Distribution and/or Transmission Lines; Water Meters
140144D-Q	45	La Plata West Water Authority	La Plata	CO0134466	850	\$7,792,600		N					Connection to a New or Existing Water Treatment Facility; Construction or Rehabilitation of Distribution and/or Transmission Lines; Water Storage Facilities; Water Meters; Green Infrastructure
141460D	45	Lafayette, City of	Boulder	CO0107473	28,000	\$24,500,000		N					New Water Treatment Facilities; Construction or Rehabilitation of Distribution and/or Transmission Lines; Water Storage Facilities
141620D	45	Log Lane Village, Town of	Morgan	CO0144015	1,006	\$800,000		Υ					Improvement/Expansion of Water Treatment Facility; Water Meters
141710D	45	Manitou Springs, City of	El Paso	COO121450	5,200	\$56,485,000		N					Construction or Rehabilitation of Distribution and/or
1412191D-Q	45	Poncha Springs, Town of	Chaffee	CO0108650	767	\$2,200,000		Υ					New Water Treatment Facilities; Improvement/Expansion of Water Treatment Facility; Consolidation of Water Treatment Facilities; Construction or Rehabilitation of Distribution and/or Transmission Lines; Water Storage Facilities; Water Supply Facilities
142570D	45	Spring Canyon Water and Sanitation District	Larimer	CO0135721	1,500	\$670,000		Υ					Construction or Rehabilitation of Distribution and/or Transmission Lines; Water Meters
140220D	40	Black Hawk, City of	Gilpin	CO0124147	118	\$43,500,000		N					Improvement/Expansion of Water Treatment Facility; Construction or Rehabilitation of Distribution and/or Transmission Lines; Water Storage Facilities; Water Supply Facilities; Source Water Protection Plan
140250D	40	Bone Mesa Domestic Water District	Delta	CO0115152	425	\$1,200,000		Υ					Construction or Rehabilitation of Distribution and/or Transmission Lines
160090D	40	Buffalo Mountain Metropolitan District	Summit	CO0159025	5,000	\$4,000,000		Υ					Construction or Rehabilitation of Distribution and/or Transmission Lines; Water Storage Facilities
150040D	40	Del Norte, Town of	Rio Grande	CO0153200	1,655	\$3,500,000		Υ					New Water Treatment Facilities; Improvement/Expansion of Water Treatment Facility; Construction or Rehabilitation of Distribution and/or Transmission Lines; Water Storage Facilities; Water Supply Facilities
141040D	40	Franktown Business Area Metropolitan District	Douglas	NA	15	\$5,095,000		N					Construction or Rehabilitation of Distribution and/or Transmission Lines; Water Storage Facilities; Water Supply Facilities
091080D	40	Lochbule, Town of	Weld	CO0162486	5,400	\$10,300,000		N					Improvement/Expansion of Water Treatment Facility; Construction or Rehabilitation of Distribution and/or Transmission Lines; Water Storage Facilities; Water Supply Facilities; Water Meters
141890D	40	Nederland, Town of	Boulder	CO0107538	2,000	\$5,600,000		N					Improvement/Expansion of Water Treatment Facility; Construction or Rehabilitation of Distribution and/or Transmission Lines; Water Storage Facilities; Water Supply Facilities; Water Meters

								Greer	n Proje	ct Categ	ories: 1 =	Green Infras	tructure; 2	2 = Water Effic	ciency;	3 = Energy Efficiency; 4 = Environmentally Innovative
Project Number	Pts*	Facility	County	PWS ID#	Pop	Estimated Project Cost	Approved Loan Amount	DAC*			Interest Rate	Green Amo	Gree unt C; B			Project Description
170301D-Q	40	Ramah, Town of	El Paso	CO0121675	127	\$697,170		Υ								New Water Treatment Facilities; Improvement/Expansion of Water Treatment Facility; Construction or Rehabilitation of Distribution and/or Transmission Lines; Water Storage Facilities; Water Supply Facilities; Water Meters
130274D	40	Roxborough Water & Sanitation District	Douglas; Jefferson	CO0118055	10,400	\$14,960,317	\$5,199,125	N	21	LL	2.07%					Connection to a New or Existing Water Treatment Facility; Construction or Rehabilitation of Distribution and/or Transmission Lines
142620D	40	Sterling, City of	Logan	CO0138045	15,000	\$37,960,000		N								Construction or Rehabilitation of Distribution and/or Transmission Lines; Water Storage Facilities; Water Supply Facilities; Source Water Protection Plan
160470D	40	Thunderbird Water and Sanitation District	Douglas	CO0118078	490	\$1,250,000		N								New Water Treatment Facilities; Connection to a New or Existing Water Treatment Facility; Construction or Rehabilitation of Distribution and/or Transmission Lines; Water Supply Facilities; Water Meters
140240D	35	Bobcat Meadows Metropolitan District	El Paso	CO0121060	440	\$900,000		N								Improvement/Expansion of Water Treatment Facility
130630D	35	Buffalo Creek Water District	Jefferson	CO0130015	125	\$320,700		N								New Water Treatment Facilities; Connection to a New or Existing Water Treatment Facility; Improvement/Expansion of Water Treatment Facility; Construction or Rehabilitation of Distribution and/or Transmission Lines; Water Storage Facilities; Water Supply Facilities; Water Meters
130200D	35	Paonia, Town of	Delta	CO0115601	1,500	\$5,496,820—	\$847,920	Υ	N/A	DL/PF	NA	- \$500,00) C	3		Improvement/Expansion of Water Treatment Facility;
							\$2,996,494	Υ	21	LL	2.08%					Water Storage Facilities; Green Infrastructure
160350D	35	Patterson Valley Water Company	Otero	CO0145540	150	\$3,100,000		Υ								Improvement/Expansion of Water Treatment Facility; Construction or Rehabilitation of Distribution and/or Transmission Lines; Water Storage Facilities
160420D	35	Ridgewood Water District	Teller	CO0160400	200	\$1,200,000		Υ								Consolidation of Water Treatment Facilities; Construction or Rehabilitation of Distribution and/or Transmission Lines; Water Supply Facilities
142310D	35	Ridgway, Town of	Ouray	CO0146676	990	\$5,150,000		N								Construction or Rehabilitation of Distribution and/or Transmission Lines; Water Storage Facilities; Water Meters; Green Infrastructure
143550D	30	Aspen Park Metropolitan District	Jefferson	CO0230036	200	\$1,000,000		N								Improvement/Expansion of Water Treatment Facility; Construction or Rehabilitation of Distribution and/or Transmission Lines; Water Storage Facilities; Water Supply Facilities; Water Meters
160070D	30	Beulah Water Works District	Pueblo	CO0151100	320	\$6,000,000		N								Improvement/Expansion of Water Treatment Facility; Construction or Rehabilitation of Distribution and/or Transmission Lines
160161D-Q	30	Creek Side Estates Water District	Adams	CO0101188	225	\$2,000,000		N								Construction or Rehabilitation of Distribution and/or Transmission Lines; Water Meters
170080D	30	Crowley County	Crowley	CO0113200	5,050	\$375,000		N								Construction or Rehabilitation of Distribution and/or Transmission Lines
140860D	30	Evans, City of	Weld	CO0162260	21,000	\$1,450,000		N								Construction or Rehabilitation of Distribution and/or Transmission Lines; Water Meters
170140D	30	Frederick, Town of	Weld	CO0162288	11,090	\$1,200,000		N								Construction or Rehabilitation of Distribution and/or Transmission Lines; Water Storage Facilities
141090D	30	Genesee Water & Sanitation District	lefferson	CO0130035	4 010	\$10 300 000—	\$9,790,312	N	20	LL	2.17%	- \$2 245 N	no ce	R 2:	3	New Water Treatment Facility; Construction or Rehabilitation of Distribution and/or Transmission

														; 3 = Energy Efficiency; 4 = Environmentally Innovative
Project Number	Pts*	Facility	County	PWS ID#	Pop	Estimated Project Cost	Approved Loan Amount	Term DAC* (Yrs)	Loan Type		Green Amount	Green C; B*	Categories 1,2,3, or 4	Project Description
1410705	30	ochesee water a santation bistrict	Serierson	000130033	4,010	\$10,300,000	\$2,500,000	N 20	DL	0%	\$2,245,000	0, 5	2, 3	Lines; Water Meters
160210D	30	Granada, Town of	Prowers	CO0150300	503	\$2,167,000		Υ						Construction or Rehabilitation of Distribution and/or Transmission Lines; Water Storage Facilities; Water Supply Facilities; Water Meters; Source Water Protection Plan
141351D-I	30	Julesburg, Town of	Sedgwick	CO0158001	1,225	\$1,500,000		Y						Improvement/Expansion of Water Treatment Facility; Construction or Rehabilitation of Distribution and/or Transmission Lines
141450D	30	La Veta, Town of	Huerfano	CO0109011	763	\$3,380,000		Υ						Improvement/Expansion of Water Treatment Facility; Connection to a New or Existing Water Treatment Facility; Construction or Rehabilitation of Distribution and/or Transmission Lines; Water Storage Facilities; Water Supply Facilities; Water Meters; Source Water Protection Plan
141820D	30	Mount Vernon Country Club Metropolitan District	Jefferson	CO0130090	300	\$450,000		N						Construction or Rehabilitation of Distribution and/or Transmission Lines; Water Storage Facilities; Water Meters
141980D	30	Olathe, Town of	Montrose	CO0143582	1,850	\$1,600,000		Υ						Construction or Rehabilitation of Distribution and/or Transmission Lines; Water Meters
170070D	25	Crestone, Town of	Saguache	CO0155188	1,300	\$16,500		Υ						Improvement/Expansion of Water Treatment Facility; Water Supply Facilities
141110D	25	Georgetown, Town of	Clear Creek	CO0110015	1,100	\$1,200,000		Υ						Improvement/Expansion of Water Treatment Facility; Water Supply Facilities
142360D	25	Round Mountain Water and Sanitation District	Custer	CO0114500	1,200	\$2,000,000		Υ						New Water Treatment Facilities; Improvement/Expansion of Water Treatment Facility; Construction or Rehabilitation of Distribution and/or Transmission Lines; Water Storage Facilities; Water Supply Facilities; Water Meters
160150D	20	Creede, City of	Mineral	CO0014050	425	\$330,000		Υ						Improvement/Expansion of Water Treatment Facility; Water Supply Facilities; Water Meters
141190D	20	Greatrock North Water & Sanitation District	Adams	CO0101063	1,100	\$4,200,000		Υ						New Water Treatment Facilities; Improvement/Expansion of Water Treatment Facility
143410D	15	Fruitland Domestic Water Company	Montrose	CO0115288	350	\$90,000		Υ						Water Supply Facilities
141270D	15	Hi-Land Acres Water & Sanitation District	Adams	CO0101075	420	\$2,000,000		N						New Water Treatment Facilities; Improvement/Expansion of Water Treatment Facility; Construction or Rehabilitation of Distribution and/or Transmission Lines; Water Storage Facilities
140170D	10	Bell Mountain Ranch Metropolitan District	Douglas	CO0118002	1,200	\$9,750,000		N						Improvement/Expansion of Water Treatment Facility; Consolidation of Water Treatment Facilities; Construction or Rehabilitation of Distribution and/or Transmission Lines; Water Storage Facilities; Water Supply Facilities; Green Infrastructure
140260D	10	Boulder, City of	Boulder	CO0107152	115,000	\$265,752,780		N						Improvement/Expansion of Water Treatment Facility; Construction or Rehabilitation of Distribution and/or Transmission Lines; Water Storage Facilities; Water Supply Facilities; Water Meters; Green Infrastructure
160110D	10	Colorado Centre Metropolitan District	El Paso	CO0121140	3,600	\$310,000		N						Water Supply Facilities
					-,	12:3/000								· · · · · · · · · · · · · · · · · · ·

								Greei	_					-	; 3 = Energy Efficiency; 4 = Environmentally innovative
Project Number	Pts*	Facility	County	PWS ID#	Рор	Estimated Project Cost	Approved Loan Amount	DAC*			Interes Rate	t Green Amount	Green C; B*	Categories 1,2,3, or 4	Project Description
140620D	10	Cucharas Sanitation and Water District	Huerfano	CO0128100	1,200	\$1,018,175		Υ							New Water Treatment Facilities; Improvement/Expansion of Water Treatment Facility; Connection to a New or Existing Water Treatment Facility; Construction or Rehabilitation of Distribution and/or Transmission Lines; Water Storage Facilities; Water Supply Facilities; Water Meters; Source Water Protection Plan; Green Infrastructure
170090D	10	De Beque, Town of	Mesa	CO139205	550	\$2,170,000		Υ							Improvement/Expansion of Water Treatment Facility; Consolidation of Water Treatment Facilities; Construction or Rehabilitation of Distribution and/or Transmission Lines; Water Supply Facilities; Water Meters
140761D-A	10	Eagle, Town of	Eagle	CO0119233	7,000	\$20,000,000		N							New Water Treatment Facilities; Improvement/Expansion of Water Treatment Facility; Construction or Rehabilitation of Distribution and/or Transmission Lines; Water Storage Facilities; Water Supply Facilities
170451D-Q	10	Falls Creek Ranch Association, Inc.	La Plata	CO0134240	250	\$4,600,000		N							Connection to a New or Existing Water Treatment Facility; Construction or Rehabilitation of Distribution and/or Transmission Lines; Water Storage Facilities; Water Supply Facilities
141181D-B	10	Grand Junction, City of	Mesa	CO0139321	63,775	\$1,772,500	\$1,615,100) N	20	DL	2.00%				Improvement/Expansion of Water Treatment Facility
131261D-T	10	Grand Lake, Town of	Grand	CO0125322	1,550	\$1,600,000		Υ							New Water Treatment Facilities; Construction or Rehabilitation of Distribution and/or Transmission Lines; Water Storage Facilities; Green Infrastructure
180130D	10	Spring Valley Metropolitan District No. 1	Elbert	CO0120717	650	\$5,250,000		Υ							Water Storage Facilities; Water Supply Facilities
170011D-G	10	Sundance Hills/Farraday Subdistrict No. 1 of the La Plata Archuleta Water District	La Plata	CO0134191	135	\$750,000		N							Connection to a New or Existing Water Treatment Facility; Distribution/Transmission Lines Construction/Rehabilitation; Water Supply Facilities; Water Meters
142970D	10	Woodmen Hills Metropolitan District	El Paso	CO0121930	8,600	\$5,000,000		N							Improvement/Expansion of Water Treatment Facility; Water Storage Facilities; Water Supply Facilities
					Totals:	\$1,530,373,182	\$117,774,439					\$3,345,000			

APPENDIX C - LOAN SUMMARY REPORT AS OF JUNE 30, 2017

DETAIL OF LOANS FINANCED UNDER THE DWRF PROGRAM

				Effective					
				Loan	DW SRF Funds	State Match	Reloan Funds		
Borrower	Loan Date	Loan Amount	Loan Term (In Years)	Interest Rate	Obligated to Loan (*)	Obligated to Loan (**)	Obligated to Loan (***)	Loan Type	Notes
Arapahoe Estates WD	10/01/97	\$ 1,048,332.75	20		\$ 388,359.00	\$ 98,332.75		LL	Notes
Englewood, City of	10/01/97	15,292,635.61	21	4.140%	5,361,910.00	1,357,635.61		LL	
Fort Collins, City of	10/01/97	10,125,299.77	20	4.120%	3,614,928.00	915,299.77		LL	
Grand Lake, Town of	10/29/97	495,000.00	20	4.500%	394,988.00	100,012.00		DL	
Buena Vista, Town of	06/01/98	1,324,119.65	20	4.010%	490,204.00	124,119.65		LL	
Fort Morgan, City of	06/01/98	15,433,355.38	21	4.020%	5,641,214.00	1,428,355.38		LL	
Chatfield South WD Left Hand W&SD	07/13/98 09/11/98	728,500.00 188,700.00	20 20	4.500% 4.500%	581,310.00 150,574.00	147,190.00 38,126.00		DL DL	
Julesburg, Town of	05/01/99	693,000.00	1	4.500%	543,757.00	149,243.00		DL	
Aurora, City of	05/01/99	14,999,898.55	15	3.633%	4,751,500.00	1,024,898.55		LL	
Fort Collins, City of	05/01/99	4,998,394.59	20	3.808%	1,870,165.00	403,394.59		LL	
Glenwood Springs, City of	05/01/99	4,999,017.40	19	3.773%	1,710,790.00	369,017.40		LL	
Grand County W&SD	05/01/99	2,998,566.15	19	3.783%	1,036,468.00	223,566.15		LL	
Greeley, City of	05/01/99 05/01/99	14,999,038.36	20	3.802%	5,280,660.00	1,139,038.36		LL	
Julesburg, Town of Left Hand WD	05/01/99	994,599.70 6,571,538.04	20 20	3.809% 3.802%	392,210.00 2,139,722.00	84,599.70 461,538.04		LL LL	
Thunderbird W&SD	06/01/99	285,000.00	20	4.500%	223,623.00	61,377.00		DL	
La Junta, City of	10/15/99	490,000.00	20	4.500%	384,475.00	105,525.00		DL	
Sedalia W&SD	03/09/00	326,000.00	20	4.500%	255,794.00	70,206.00		DL	
Evergreen MD	04/15/00	5,577,981.71	21	4.390%	1,786,069.00	452,981.71		LL	
Fountain Valley Auth	04/15/00	7,607,966.23	21	4.400%	2,633,735.00	667,966.23		LL	
Limon, Town of Pueblo Board of WW	04/15/00 04/15/00	1,440,808.84 9,558,794.83	21 23	4.410% 4.600%	436,910.00 2,499,000.00	110,808.84 633,794.83		LL LL	
Westminster, City of	04/15/00	14,998,357.36	21	4.400%	4,764,452.00	1,208,357.36		LL	
Springfield, Town of	07/28/00	349,470.76	20	4.500%	274,209.00	75,261.76		DL	
Craig, City of	12/15/00	450,000.00	5	4.000%	353,089.00	96,911.00		DL	
Wellington, City of	11/01/01	1,000,000.00	20	4.000%	716,007.00	283,993.00		DL	
Woodland Park, City of	03/13/02	800,000.00	20	4.000%	597,200.00	202,800.00		DL	
Evergreen MD Grand Junction, City of	04/01/02 04/01/02	2,036,129.62 3,566,521.69	21 21	4.000% 4.020%	764,260.00 1,082,370.00	181,129.62 256,521.69		LL LL	
Idaho Springs, City of	04/01/02	2,339,796.89	21	3.990%	906,316.00	214,796.89		LL	
La Junta, City of	04/01/02	9,812,211.15	21	4.000%	3,300,469.00	782,211.15		LL	
Hayden, Town of	04/30/02	1,000,000.00	20	4.000%			1,000,000.00	DL	
Thunderbird W&SD	08/27/02	343,684.15	20	4.000%			343,684.15	DL	
Dillon, Town of	10/18/02	1,000,000.00	10	4.000%			1,000,000.00	DL	
Basalt, Town of Westwood Lakes WD	12/19/02 05/15/03	948,245.63 500,000.00	20 20	4.000% 4.000%			948,245.63 500,000.00	DL DL	
Fountain Valley Auth	06/01/03	3,221,861.82	22	3.030%	1,463,552.00	346,861.82	300,000.00	LL	
Longmont, City of	06/01/03	14,998,044.44	21	3.110%	6,046,601.00	1,433,044.44		LL	
Lyons, Town of	06/01/03	4,915,599.18	22	3.030%	2,196,621.00	520,599.18		LL	
Florence, City of	11/01/03	12,999,092.97	22	3.510%	5,502,502.00	1,304,092.97		LL	
Oak Creek, Town of	11/18/03	900,688.96	20	4.000%			900,688.96	DL	
Mustang WA Ouray, City of	12/08/03	700,000.00	20 20	4.000%			700,000.00	DL DL	
Swink, Town of	12/19/03 04/20/04	1,000,000.00	20	4.000% 3.500%			1,000,000.00	DL	
Pinewood Springs WD	07/26/04	123,200.00	20	3.500%			123,200.00	DL	
Florence, City of	01/25/05	769,899.33	20	3.500%			769,899.33	DL	
La Jara, Town of	04/20/05	200,000.00	20	0.000%			200,000.00	DC	
Olde Stage WD	06/01/05	100,000.00	20	3.500%			100,000.00	DL	
Victor, City of	06/17/05	283,000.00	10	0.000%			283,000.00	DC	
Log Lane Village, Town of Bristol W&SD	10/14/05 02/08/06	1,000,000.00 200,000.00	30 30	1.750% 0.000%			1,000,000.00 200,000.00	DC DC	
Pritchett, Town of	03/31/06	200,000.00	30	0.000%			200,000.00	DC	
Pinewood Springs WD	04/03/06	752,425.00	20	3.500%			752,425.00	DL	
Craig, City of	04/27/06	6,056,378.40	21	3.650%	2,263,200.00	536,378.40		LL	
Little Thompson WD	04/27/06	6,383,774.04	21	3.650%	2,653,055.01	628,774.04		LL	
Sedgwick, Town of	05/15/06	419,000.00	30	0.000%			419,000.00	DC	
Castle Pines MD Palisade, Town of	05/25/06 05/26/06	2,000,000.00 2,000,000.00	20 30	3.750% 0.000%	1,526,000.00	474,000.00	2,000,000.00	DL DC	
Platte Canyon W&SD sd #1	06/30/06	400,000.00	20	3.750%	1,020,000.00	4/4,000.00	400,000.00	DL	
Bethune, Town of	07/18/06	418,000.00	30	0.000%			418,000.00	DC	
Ralston Valley W&SD	08/09/06	1,255,856.78	20	3.750%			1,255,856.78	DL	
Boone, Town of	08/15/06	514,297.00	30	0.000%			514,297.00	DC	
Walden, Town of	09/06/06	898,730.82	25	1.750%			898,730.82	DC	
Alamosa, City of	11/02/06	11,865,062.50	20	3.420%	4,683,808.00	1,110,062.50		LL	
Arapahoe County W&SD Cottonwood W&SD	11/02/06 11/02/06	16,049,975.43 9,996,005.27	15 20	3.310% 3.420%	6,223,525.00 3,801,710.00	1,474,975.43 901,005.27		LL LL	
Palisade, Town of	11/02/06	3,976,045.10	20	3.420%	1,502,300.00	356,045.10		LL	
	11/02/00	0,,,0,040.10	۷.	5.470/0	1,002,000.00	555,045.10		LL	

APPENDIX C - LOAN SUMMARY REPORT AS OF JUNE 30, 2017

DETAIL OF LOANS FINANCED UNDER THE DWRF PROGRAM (Cont'd)

	5217112	OF LOANS FINA	TOES CHEE		11100111111 (001				
				Effective	DW SRF Funds	State Match	Reloan Funds		
			Loan Term			Obligated to Loan		Loan	
Borrower	Loan Date	Loan Amount	(In Years)	Rate	(*)	(**)	(***)	Type	Notes
Castle Pines MD	11/06/06	250,000.00	20	3.750%			250,000.00	DL	
Cucharas S&WD	11/29/06	269,000.00	20	3.750%			269,000.00	DL	
Genoa, Town of	12/20/06	175,000.00	30	0.000%			175,000.00	DC	
Ordway, Town of	12/20/06	200,000.00	30	0.000%			200,000.00	DC	
Hillrose, Town of	05/31/07	803,295.82	30	0.000%			803,295.82	DC	
Stratton, Town of	12/20/07	483,000.00	30	1.875%			483,000.00	DC	
Ordway, Town of	12/21/07	114,300.00	30	0.000%			114,300.00	DC	
Las Animas, City of	03/26/08	812,000.00	30	0.000%			812,000.00	DC	
La Veta, Town of Hotchkiss, Town of	04/11/08	1,134,000.00	30	1.875%			1,134,000.00	DC DC	
Kim, Town of	04/23/08 05/30/08	756,653.29 118,000.00	20 30	0.000% 0.000%			756,653.29 118,000.00	DC	
Estes Park, Town of	06/12/08	5,494,410.09	20	3.260%	2,761,224.00	654,410.89	110,000.00	LL	
Pagosa Area W&SD	06/12/08	7,158,869.96	20	3.400%	3,223,080.00	763,869.96		LL	
Platte Canyon W&SD sd #2	07/15/08	415,203.11	20	3.500%	-, -,		415,203.11	DL	
East Alamosa W&SD	07/24/08	2,000,000.00	30	0.000%			2,000,000.00	DC	
Eckley, Town of	07/30/08	100,000.00	20	0.000%			100,000.00	DC	
Olde Stage WD	10/17/08	150,000.00	20	3.500%			150,000.00	DL	
Paonia, Town of	11/05/08	395,969.23	20	1.750%			395,969.23	DC	
Project 7 WA	11/25/08	10,176,512.03	21	3.820%	5,512,709.00	1,306,512.03		LL	
Stratton, Town of	12/03/08	90,000.00	30	1.750%			90,000.00	DC	
Del Norte, Town of	12/31/08	745,642.43	20	0.000%			745,642.43	DC	
Rye, Town of	03/27/09 04/15/09	561,939.10 1,224,169.14	30	1.750% 1.750%			561,939.10	DC DC	
Creede, City of Arriba, Town of	05/29/09	505,000.00	30 30	0.000%			1,224,169.14 505,000.00	DC	
Nederland, Town of	06/15/09	2,325,276.79	20	2.000%			2,325,276.79	DL	
Rockvale, Town of	07/08/09	295,000.00	30	1.000%			295,000.00	DC	
Lake Durango WA	07/15/09	2,000,000.00	20	2.000%			2,000,000.00	DL	
Palmer Lake, Town of	07/22/09	1,722,787.61	20	2.000%			1,722,787.61	DL	
Bow Mar W&SD	08/06/09	454,913.96	20	2.000%			454,913.96	DL	
Baca Grande W&SD	08/19/09	1,483,750.00	19	2.000%			1,483,750.00	DL	
Siebert, Town of	08/26/09	1,719,500.00	N/A	N/A	1,719,500.00			ARDC	FPF
Arabian Acres MD	08/28/09	287,440.00	N/A	N/A	287,440.00			ARDL	FPF
Kremmling, Town of	08/28/09	2,000,000.00	N/A	N/A	2,000,000.00			ARDL	FPF
Cheyenne Wells, Town of	09/02/09	1,732,517.00	N/A	N/A	1,732,517.00			ARDC	FPF
Hi-Land Acres W&SD	09/02/09	1,200,000.00	N/A	N/A	1,200,000.00			ARDL	FPF
Colorado City MD	09/02/09	1,780,000.00	N/A	N/A	1,780,000.00			ARDC	FPF
Kit Carson, Town of	09/03/09	392,000.00	N/A	N/A	392,000.00			ARDC	FPF
Norwood WC, Town of	09/03/09 09/04/09	540,150.00	N/A N/A	N/A N/A	540,150.00			ARDL ARDC	FPF
Rocky Ford, City of Blanca, Town of	09/09/09	945,337.00 50,000.00	N/A	N/A N/A	945,337.00 50,000.00			ARDC	FPF FPF
Hot Sulphur Springs, Town of	09/02/09	3,300,000.00	20	0.000%	3,300,000.00			ARDL	PPF
Divide MPC MD #1	09/04/09	145,930.00	20	0.000%	145,930.00			ARDL	
Fraser, Town of	09/17/09	652,255.00	N/A	N/A	652,255.00			ARDL	FPF
Brighton, City of	09/17/09	1,044,000.00	N/A	N/A	1,044,000.00			ARDL	FPF
Georgetown, Town of	09/22/09	3,340,000.00	20	0.000%	3,340,000.00			ARDL	PPF
La Junta, City of	09/24/09	1,830,000.00	20	0.000%	1,830,000.00			ARDL	
Manitou Springs, City of	09/28/09	1,486,026.00	20	0.000%	1,486,026.00			ARDL	PPF
Manitou Springs, City of	09/29/09	880,749.00	20	0.000%	880,749.00			ARDL	PPF
Manitou Springs, City of	09/30/09	1,486,026.00	20	0.000%	1,486,026.00			ARDL	PPF
Florence, City of	10/07/09	2,000,000.00	20	0.000%	2,000,000.00			ARDC	
Ridgway, Town of	10/19/09	450,000.00	20	0.000%	450,000.00			ARDL	
Gateway MD	12/17/09	576,575.00	20	0.000%	576,575.00			ARDL	
Lamar, City of	12/17/09	3,952,375.00	20	0.000%	3,952,375.00			ARDL	(4)
Lamar, City of	12/17/09 12/18/09	1,064,870.68	20	2.500% 0.000%	1,064,870.68			DL ARDL	(A)
Ophir, Town of Grand Junction, City of	02/02/10	500,000.00 3,783,923.43	20 20	2.500%	500,000.00 3,783,923.43			DL	(4)
Cortez, City of	02/18/10	447,118.85	20	2.000%	3,103,723.43	447,118.85		DL	(A) (B)
Pine Drive WD	04/29/10	241,154.00	20	2.000%		241,154.00		DL	(B)
Colorado Springs, City of	04/29/10	8,600,000.00	20	2.500%	7,316,229.20	1,283,770.80		DL	(D)
Crested Butte South MD	07/20/10	1,000,000.00	20	2.000%	.,,	1,000,000.00		DL	(B)
Orchard City, Town of	07/28/10	2,000,000.00	N/A	N/A	2,000,000.00	, ,		DC	FPF (A)
Hotchkiss, Town of	07/30/10	775,000.00	N/A	N/A	702,551.09	72,448.91		DC	FPF (D)
Sawpit, Town of	08/03/10	100,000.00	N/A	N/A	100,000.00			DC	FPF (A)
Holly, Town of	08/17/10	103,392.00	N/A	N/A	103,392.00			DC	FPF (A)
Kit Carson, Town of	08/18/10	379,125.00	N/A	N/A	379,125.00			DC	FPF (A)
Paonia, Town of	08/26/10	285,880.00	N/A	N/A	285,880.00			DC	FPF (A)
Divide MPC MD #1	10/19/10	139,580.00	20	2.000%		139,580.00		DL	(B)
BMR MD	10/22/10	1,034,840.00	20	2.000%		1,034,840.00	/ 4 000 3	DL	(B)
Tree Haus MD	11/03/10	942,184.61	20	2.000%		877,250.82	64,933.79	DL	(C)

APPENDIX C - LOAN SUMMARY REPORT AS OF JUNE 30, 2017

DETAIL OF LOANS FINANCED UNDER THE DWRF PROGRAM (Cont'd)

Effective DW SRF Funds State Match Loan Term Loan Interest Obligated to Loan Obligated to Loan Borrower Loan Date Loan Amount (In Years) Rate (*) (**)	Reloan Funds		
Loan Term Loan Interest Obligated to Loan Obligated to Lo			
	an Obligated to Loan	Loan	
	(***)	Туре	Notes
		DL	
Teller County W&SD #1 11/10/10 1,718,000.00 20 2.000% 1,235,197.5 Swink, Town of 11/10/10 547,137.69 30 1.000% 469,819.01 77,318.6		DC	(C) PPF (D)
Two Buttes, Town of 11/19/10 1,291,500.00 N/A N/A 1,291,500.00	10	DC	FPF (A)
Rocky Ford, City of 12/13/10 2,000,000.00 N/A N/A 1,998,892.78 1,107.2	2	DC	FPF (D)
Manassa, Town of 01/31/11 492,900.00 30 0.000% 492,900.0		DC	(B)
Sterling, City of 03/30/11 28,558,845.11 21 2.500% 15,881,203.00 3,763,845.1		LL	(5)
Alma, Town of 04/27/11 435,563.99 20 2.000% 420,310.5		DL	(C)
Georgetown, Town of 05/19/11 734,164.88 20 2.000% 81,096.4	6 653,068.42	DL	(C)
Mountain W&SD 07/13/11 1,000,000.00 20 0.000%	1,000,000.00	DL	gr
El Rancho Florida MD 07/25/11 1,400,000.00 20 2.000%	1,400,000.00	DL	
Rico, Town of 08/10/11 1,522,210.27 N/A N/A 1,494,751.02 27,459.2		DC	FPF (D)
Mesa W&SD 08/12/11 200,000.00 30 1.086% 200,000.0	0	DC	PPF (B)
Grover, Town of 08/19/11 518,000.00 N/A N/A 518,000.00		DC	FPF (A)
La Jara, Town of 09/09/11 722,441.78 N/A N/A 721,081.78 1,360.0		DC	FPF (D)
Monte Vista, City of 10/12/11 348,206.93 30 0.000% 348,206.9	3	DC	(B)
Blanca, Town of 10/14/11 485,493.44 30 0.000% 485,493.44	7	DC	PPF (A)
Nunn, Town of 12/09/11 2,424,000.00 30 1.000% 2,253,689.53 170,310.4		DC	PPF (D)
Salida, City of 12/21/11 545,000.00 20 0.000% 396,272.8 Crested Butte, Town of 02/29/12 400,000.00 20 2.000% 400,000.0		DL DL	(C) gr
Navajo Western WD 05/03/12 1,011,099.31 30 0.000% 400,000.00 104,954.0		DC	(B) (C)
Forest View Acres WD 06/15/12 2,000,000.00 20 0.000%	2,000,000.00	DL	gr
Rifle, City of 08/14/12 21,858,366.57 20 1.860% 16,406,610.00 3,888,366.5		LL	gı
Rifle, City of 08/14/12 2,000,000.00 20 0.000%	2,000,000.00	DL	
Louviers W&SD 10/19/12 1,139,650.00 30 0.000% 973,954.91 165,695.0		DC	PPF (D)
Merino, Town of 11/07/12 1,110,000.00 30 1.000% 29,113.9		DC	PPF (C)
Crowley, Town of 11/19/12 100,000.00 30 0.000%	100,000.00	DC	()
Elbert W&SD 11/21/12 497,000.00 N/A N/A 408,187.83 88,812.1		DC	FPF (D)
Rye, Town of 12/03/12 107,476.00 N/A N/A 96,728.40 10,747.	0	DC	FPF (D)
Huerfano County Gardner W&S PID 12/05/12 593,000.00 N/A N/A 469,079.30 123,920.7	0	DC	FPF (D) gr
Cucharas S&WD 12/20/12 87,000.00 20 2.000% 69,460.9	7 17,539.03	DL	(C)
Vilas, Town of 01/31/13 655,000.00 N/A N/A 514,404.84 140,595.1		DC	FPF (D)
Vona, Town of 01/31/13 182,000.00 N/A N/A 152,778.93 29,221.0		DC	FPF (D)
Crested Butte South MD 02/20/13 500,000.00 20 2.000% 419,389.7		DL	(C)
Timbers W&SD 03/07/13 350,000.00 20 0.000% 249,494.5		DL	gr (C)
South Sheridan WSS&SDD 06/28/13 1,985,245.00 30 1.000% 1,525,917.53 459,327.4		DC	(D)
Evans, City of 08/12/13 1,495,883.91 10 0.000% 1,145,351.21 350,532.7		DL	gr (D)
Stratton, Town of 08/30/13 919,000.00 30 0.000% 71,205.7		DC	gr (C)
Rangely, Town of 10/02/13 1,500,000.00 20 2.000% 913,563.98 586,436.0		DL	(D)
Coal Creek, Town of 11/08/13 282,412.95 20 0.000% 60,003.5 Larkspur, Town of 01/17/14 2,847,920.00 30 0.000% 2,172,682.71 675,237.2		DL DC	gr (C) PPF
Yampa, Town of 05/06/14 1,370,241.00 30 0.000% 2,172,002.71 073,237.2	1,370,241.00	DC	PPF
Williamsburg, Town of 05/09/14 826,000.00 30 1.000%	826,000.00	DC	PPF
Kim, Town of 05/16/14 241,500.00 N/A N/A 186,539.60 54,960.4		DC	FPF
Clifton WD 05/29/14 13,948,507.40 21 1.890% 8,432,204.06 2,316,303.3		LL	
Left Hand WD 05/29/14 29,900,336.00 20 1.980% 17,851,522.00 4,903,814.0		LL	
Paonia, Town of 05/29/14 2,996,494.15 21 2.080% 1,727,072.16 474,421.9		LL	
Paonia, Town of 05/29/14 847,920.00 N/A N/A 663,077.46 184,842.5		DC	FPF
Granby, Town of 06/11/14 741,524.00 N/A N/A 576,168.93 165,355.0		DC	FPF
Empire, Town of 06/13/14 847,920.00 N/A N/A 650,009.81 197,910.1		DC	FPF
Florissant W&SD 06/24/14 847,920.00 N/A N/A 660,773.38 187,146.6		DC	FPF
Larimer County LID 2013-3 (FC) 06/30/14 310,371.26 20 2.000% 241,460.08 68,911.1		DL	
Hayden, Town of 07/09/14 701,606.52 20 2.000% 538,882.82 162,723.7		DL	
La Plata County Palo Verde PID #3 08/08/14 272,500.00 20 2.000% 213,776.25 58,723.7		DL	
Shadow Mountain Village LID 10/28/14 599,427.00 N/A N/A	599,427.00	DC	FPF
Manzanola, Town of 10/29/14 682,000.00 N/A N/A 528,200.11 153,799.8		DC	FPF
Castle Pines MD 10/30/14 1,471,485.04 20 2.000% 1,144,097.27 327,387.7		DL	F0.5
Costilla County Garcia DWS 11/07/14 270,293.00 N/A N/A 203,950.66 66,342.3		DC	FPF
Wiley, Town of 11/07/14 207,000.00 N/A N/A 161,203.29 45,796.7 Edgewater, City of 01/15/15 1,000,323.00 20 2.000% 766,939.21 233,383.7		DC	FPF
		DL	(F)
Center, Town of 01/27/15 1,103,000.00 30 0.000% Antonito, Town of 02/20/15 3,400,000.00 30 0.000% 371,243.27 103,935.5	734,239.96 7 1,931,116.61	DC DC	(E)
Antonito, rown of 02/20/15 3,400,000.00 30 0.000% 3/1,243.27 103,935.5 Dillon, Town of 03/16/15 1,800,000.00 20 2.000% 84,095.26 24,064.1		DL	PPF (E)
Spring Canyon W&SD 04/15/15 2,200,000.00 20 2.000% 64,073.20 24,004.1	2,200,000.00	DL	(E)
Denver Southeast Suburban W&SD 04/23/15 14,250,066.00 21 2.068% 371,241.47 106,185.7		LL	(E)
Genesee W&SD 04/23/15 9,790,312.00 20 2.174% 628,369.36 179,810.2		LL	(E)
Roxborough W&SD (Plum Valley Heights) 04/23/15 5,199,125.00 21 2.073%		LL	
Columbine Lake WD 04/29/15 690,000.00 20 2.000% 414,190.67 118,091.00	2,579,302.52 9 157,718.24	DL	(E)
04/27/13 070,000.00 20 2.000% 414,170.07 110,071.0	137,710.24	DL	(E)

APPENDIX C - LOAN SUMMARY REPORT AS OF JUNE 30, 2017

DETAIL OF LOANS FINANCED UNDER THE DWRF PROGRAM (Cont'd)

			Loan Term	Effective Loan Interest	DW SRF Funds Obligated to Loan	State Match Obligated to Loan	Reloan Funds Obligated to Loan	Loan	
Borrower	Loan Date	Loan Amount	(In Years)	Rate	(*)	(**)	(***)	Type	Notes
Yampa Valley Housing Auth (Fish Creek)	06/01/15	686,963.31	30	0.000%	466,184.92	133,400.58	87,377.81	DC	PPF (E)
Highland Lakes WD	06/17/15	2,000,000.00	20	2.000%	9,190.98	2,630.04	1,261,689.98	DL	(E)
Lake City, Town of	07/10/15	500,000.00	30	0.000%	112,622.75	32,227.42	355,149.83	DC	(E)
Flagler, Town of	11/20/15	652,900.00	30	0.000%			652,900.00	DC	(E) PPF
Flagler, Town of	11/20/15	190,100.00	N/A	N/A			190,100.00	DC	(E) FPF de
Genesee W&SD	12/11/15	2,500,000.00	20	0.000%			445,904.03	DL	gr (E)
Lamar, City of	02/18/16	112,000.00	N/A	N/A			112,000.00	DC	(E) FPF de
Spring Canyon W&SD	02/19/16	300,000.00	20	2.000%			300,000.00	DL	(E)
La Plata Archuleta WD	02/19/16	2,500,000.00	20	2.000%			680,092.15	DL	(E)
Burlington, City of	06/24/16	250,000.00	N/A	N/A			250,000.00	DC	(E) FPF de
Forest View Acres WD	07/19/16	500,000.00	20	2.000%			448,529.08	DL	(E)
Lamar, City of	08/26/16	1,612,800.00	30	0.000%			15,865.07	DC	(E) PPF
Bennett, Town of	08/31/16	2,500,000.00	20	2.000%			1,612,069.91	DL	(E)
Brookside, Town of	09/16/16	27,500.00	N/A	N/A			27,500.00	DC	(E) FPF de
Lake City, Town of	10/14/16	70,000.00	N/A	N/A				DC	(E) FPF de
Lake City, Town of	10/14/16	500,000.00	N/A	N/A				DC	(E) PPF
Brookside, Town of	11/01/16	107,500.00	N/A	N/A			98,468.85	DC	(E) FPF
Burlington, City of	11/16/16	2,250,000.00	30	1.000%			474,349.04	DC	(E) PPF
Grand Junction, City of	11/17/16	1,615,100.00	20	2.000%			1,074,493.84	DL	(E)
Eads, Town of	12/23/16	157,000.00	N/A	N/A			122,861.03	DC	(E) FPF de
Eads, Town of	12/23/16	404,500.00	N/A	N/A			7,500.00	DC	(E) FPF
Spring Canyon W&SD	02/10/17	300,599.00	20	2.000%			290,000.00	DL	(E)
Oak Creek, Town of	02/10/17	1,000,000.00	30	1.000%			378,731.11	DC	(E)
Salida, City of	02/28/17	119,840.74	N/A	N/A				DC	(E) FPF de
Salida, City of	02/28/17	1,505,000.00	20	1.000%				DC	(E) PPF
Buena Vista, Town of	03/08/17	164,000.00	N/A	N/A				DC	(E) FPF
Merino, Town of	03/31/17	355,000.00	30	1.000%				DC	(E)
Burlington, City of	04/18/17	250,000.00	30	1.000%				DC	(E)
Cedaredge, Town of	06/09/17	22,900.00	N/A	N/A				DC	(E) FPF de

	SUMMARY C	SUMMARY OF DW SRF LOANS MADE BY TYPE OF LOAN							
	Number of Loans	Total Amount of Financing	Total DW SRF Funds Obligated	Total State Match Funds Obligated	Reloan Funds Obligated to Loan				
Loan Type	Financed	Assistance- Loans	(*)	(**)	(***)				
DIRECT LOANS (DC)	76	\$ 64,912,423	\$ 25,223,884	\$ 5,089,659	\$ 25,815,649				
DIRECT LOANS (DL)	72	79,703,284	22,111,597	11,618,470	39,882,118				
LEVERAGED LOANS (LL)	42	390,517,048	159,983,820	39,107,743	13,472,683				
ARRA (DC)	7	8,619,354	8,619,354	-	-				
ARRA (DL)	17	23,671,526	23,671,526	-	-				
TOTAL FOR PROGRAM	214	\$ 567,423,635	\$ 239,610,181	\$ 55,815,872	\$ 79,170,450				

STATE DIREC	CT LOAN F	ROGRAM (non	-SRF)	
Borrower		Amount of Loan	Loan Term	ьоап кате
Idledale W&SD	07/10/95	\$250,000	20 YEARS	4.500%
Fairplay, Town of	08/01/95	250,000	20 YEARS	4.500%
Minturn, Town of	08/11/95	300,000	20 YEARS	4.500%
Empire, Town of	08/24/95	331,432	20 YEARS	4.500%
Elizabeth, Town of	10/01/95	500,000	20 YEARS	4.500%
Lake Creek MD	01/12/96	500,000	20 YEARS	4.500%
Fraser, Town of	04/15/96	200,000	5 YEARS	4.500%
Baca Grande, W&SD	02/01/96	500,000	10 YEARS	4.500%
Firestone, Town of	06/13/96	95,000	10 YEARS	4.500%
Nunn, Town of	08/12/96	330,260	20 YEARS	4.500%
Lochbuie, Town of	08/28/96	351,889	20 YEARS	4.500%
Lyons, Town of	08/19/96	500,000	21 YEARS	4.500%
Bayfield, Town of	11/15/96	350,000	20 YEARS	4.500%
Fairplay, Town of	07/30/97	200,000	20 YEARS	4.500%
Idaho Springs, Town of	10/15/97	500,000	20 YEARS	4.500%
Westlake W&SD	08/19/97	250,000	20 YEARS	4.500%
Redstone W&SD	12/01/97	410,000	20 YEARS	4.500%
TOTAL STATE DIRECT LOANS FUNDED		\$5,818,581		
NUMBER OF NON-SRF DIRECT LOANS FUN	DED:	17		

APPENDIX C - LOAN SUMMARY REPORT AS OF JUNE 30, 2017

Explanation of Drinking Water (DW) State Revolving Fund (SRF) Loan Funding and/or Subsidization Sources

- (*) DW SRF Funds = Drinking Water State Revolving Fund Received from EPA capitalization grant awards
- (**) State Match Funds = (Required 20% match for each dollar received from EPA grants from state funds) provided mainly from Authority funds
- (***) Reloan Monies = Recycled DW SRF funds no state match required

Comments / Notes:

- (A) Loan funded with 100% Federal grant funds. 20% State match deposited directly to Drinking Water SRF Reloan Account when loan funded.
- (B) Loan funded entirely with State Match Reloan (this is the state match that was deposited directly to Drinking Water SRF Reloan Account when 100% grant funded loan is executed. -see comment A)
- (C) Loans with split funding from direct deposited state match and other sources on deposit in DW SRF Reloan Account
- (D) Loan was 100% federal grant funded at closing but balance of undrawn funds was converted to proportionality beginning March, 2014.
- (E) Open-source funded loan Payments of project draws may be paid from grant and state match and/or reloan. Total sources of funding will not be know until project is completed. Until then, amounts shown reflect total amount of grant/state match / reloan (excludes bond proceeds) drawn on the project and may not equal total loan amount.

For some grant/state match-obligated funded loans, total funding sources (DW SRF funds and State Match obligated) may change from one report to the next as the proportionality rate changes. Final total SRF funds and State Match fund obligated to the loan will not be known until all draws are completed.

Type of Loan:

- ARDC = American Recovery & Reinvestment Act (ARRA) Disadvantaged Community Direct Loan Funded from ARRA funds; state match not required. Loans qualified for DC loan terms.
- ARDL = American Recovery & Reinvestment Act (ARRA) Direct Loan Funded from ARRA funds; state match not required. All ARRA loans received zero-percent interest terms
- DC = Disadvantaged Community Loans Funded from available sources; (1) State funds, (2) Federal Grant Funds and/or (3) Drinking Water SRF Reloan funds. Loans gualified for DC loan terms.
- DL = Direct Loan Funded from available sources: (1) State funds, (2) Federal Grant Funds and/or (3) Drinking Water SRF Reloan funds.
- LL = Leveraged Loan Funded from bond proceeds and available sources: (1) Federal Grant fund, (2) State funds, and/or (3) Drinking Water SRF Reloan funds.

Additional Information about Loan:

- de = Design and Engineering Loan
- FPF = Borrower received 100% principal forgiveness.
- gr = Borrower project qualified as having "green" component, as defined by the EPA; loan financed at a reduced or zero interest rate.
- PPF = Borrower received partial principal forgiveness.

Borrower Abbreviations Clarification:

DWS = Domestic Water System sd = Sub-district WD = Water District

HA = Housing Authority W&SD = Water and Sanitation District WSS&SD = Water, Sanitation, Sewer & Storm Drainage District

MD = Metropolitan District WA = Water Authority WW = Water Works

PID = Public Improvement District WC = Water Commission

DRINKING WATER REVOLVING FUND (DWRF) LOAN PROGRAM 2018 INTENDED USE PLAN APPENDIX D - SET-ASIDE ACTIVITY

From Inception through June 30, 2017

SET -ASIDE ACTIVITY

Set-Aside	Set-Aside allocation from grants through June 30, 2017	Set-Aside Allocations from the 2009 ARRA**	Set-Aside funds transferred (to)/from loan fund or other set- asides	Set-Aside funds expended through June 30, 2017	Balance available	Anticipated Set-Aside allocations from the 2017 & 2018 grants*	Total funds available for State Fiscal Year 2018	re ti	t-Aside served nrough 2017	Set-Aside reserved future allotments	Total Set-Aside reserved
Grant Administration	\$11,432,944	\$1,374,080		(\$12,807,024)	\$0	\$1,158,720	\$1,158,720		\$0	\$0	\$0
State Program:											
> PWS Supervision	21,566,728	0		(20,296,838)	1,269,890	2,896,800	4,166,690		0	0	0
> Source Water Protection	0	0		0	0		0		0	0	0
> Capacity Development	0	0		0	0		0		0	0	0
> Operator Certification	0	0		0	0		0		0	0	0
Small System Tech. Asst.	5,716,472	687,040	(281,532)	(5,971,585)	150,395	579,360	729,755		0	0	0
Local Assistance:											
> Loan Assistance for SWP	0	0		0	0		0		0	0	0
> Capacity Development	24,927,740	0	(970,860)	(22,263,540)	1,693,340	2,896,800	4,590,140		0	0	0
> Source Water Assessment	1,678,410	0	(18,345)	(1,660,065)	0		0		0	0	0
> Wellhead Protection	12,252,066	0		(10,787,484)	1,464,582	1,448,400	2,912,982		0	0	0
In-kind Services	0	0	150,000	(150,000)	0	0	0				
TOTALS	\$77,574,360	\$2,061,120	(\$1,120,737)	(\$73,936,536)	\$4,578,207	\$8,980,080	\$13,558,287		\$0	\$0	\$0

 $^{^{\}star}\,$ Based on the most current estimate of the total amount of grant award expected.

^{**} American Recovery and Reinvestment Act

DRINKING WATER REVOLVING FUND (DWRF) LOAN PROGRAM 2018 INTENDED USE PLAN (IUP) APPENDIX E - FUNDS AVAILABLE TO THE DWRF LOAN PROGRAM

SOURCES AND USES

SOURCE	Cumulative total from inception through June 30, 2017	Projected for time period July 1, 2017 - December 31, 2017	Projected for time period January 1, 2018 - December 31, 2018	Cumulative total through December 31, 2018
Federal capitalization grants	\$ 285,823,600	\$ 14,344,000	\$ 14,500,000	\$ 314,667,600
Other Drinking Water SRF funding sources:				
ARRA capitalization grant (2009)	34,352,000	-	-	34,352,000
Plus/(less): setasides allocation / adjustments	(78,514,743)	(4,446,640)	(4,495,000)	(87,456,383)
State match:				
Appropriation/agency cash - committed	57,164,720	2,868,800	2,900,000	62,933,520
Agency cash for CWSRF transfer	-	-	-	-
Drinking Water bonds proceeds	302,570,000	17,761,380	10,360,805	330,692,185
Premium from refunding bonds	6,825,661	-	-	6,825,661
Less: bond proceeds used for cost of issuance	(4,675,300)	(372,892)	(217,520)	(5,265,712)
Plus /(less) additional principal from DW refundings	(230,000)	-	-	(230,000)
Leveraged loans repayments:				
Principal (1)	168,820,449	7,809,518	15,312,727	191,942,694
Interest	66,497,043	1,420,527	2,604,822	70,522,392
Principal (2) (state match)	17,234,609	963,476	1,888,330	20,086,415
Principal (3) (Equity)	3,496,778	863,161	1,787,959	6,147,898
Direct loans repayments:				
Principal	36,113,939	2,712,042	5,542,886	44,368,867
Interest	4,038,143	82,074	147,986	4,268,203
Federal funds deallocation (from DSRF)	58,511,463	2,973,429	3,235,356	64,720,248
Release of reloan funds from DSRF	-	-	-	-
Other funds deposited to the DWRF	4,304,076	19,474	14,732	4,338,282
Interest income on Investments	56,603,403	1,895,635	2,673,674	61,172,712
Transfer (to)/from Clean Water SRF grant program	-	-	-	-
TOTAL SOURCES	1,018,935,841	48,893,984	56,256,757	1,124,086,582

USES	Cumulative total from inception through June 30, 2017	Projected for time period July 1, 2017 - December 31, 2017	Projected for time period January 1, 2018 - December 31, 2018	Cumulative total through December 31, 2018
Loans executed:				
Base program - direct loans	112,531,608	2,500,000	9,000,000	124,031,608
Base program - direct loans with additional subsidy	32,083,941	-	3,000,000	35,083,941
ARRA - direct Loans	19,947,680	=	-	19,947,680
ARRA - direct loans with additional subsidy	12,343,200	=	-	12,343,200
Base program - leveraged loans	390,517,048	60,000,000	35,000,000	485,517,048
Grant funds committed to leveraged loans (for DSRF)	130,973,411	-	-	130,973,411
Less: DSRF funds used to call/defease bonds	(23,937,775)	=	-	(23,937,775)
Refunding bond proceeds deposited to DSRF	4,026,185	-	-	4,026,185
Reloan funds used for DSRF (separate from loan)	1,646,900	1,536,101	896,059	4,079,060
Leveraging bond debt service				
Principal	174,365,000	10,380,000	12,875,000	197,620,000
Interest	124,967,692	2,596,708	4,684,390	132,248,790
Accumulated investment interest and loan repayments				
held / (used) for future debt service /deallocation	9,489,692	(8,544,534)	(900,100)	45,058
Funds available / (provided) for new loans	29,981,259	(19,574,291)	(8,298,592)	2,108,376
TOTAL USES	\$ 1,018,935,841	\$ 48,893,984	\$ 56,256,757	\$ 1,124,086,582

^{*} All amounts for this schedule are cash basis.

DRINKING WATER REVOLVING FUND (DWRF) LOAN PROGRAM 2018 INTENDED USE PLAN APPENDIX F - ADMINISTRATIVE FEE ACCOUNT

Adminis	trative Fee	Account Ac	tivity from I	nception th	rough June	30, 2017 *		Estimated	Activity *
SOURCES	Inception-2012	Year ending Dec. 31, 2013	Year ending Dec. 31, 2014	Year ending Dec. 31, 2015	Year ending Dec. 31, 2016	As of 6/30/2017	Total	July 1, 2017 - Dec. 31, 2017	Fiscal Year 2018
Loan Fees	\$ 25,347,142	\$ 3,302,632	\$ 3,450,401	\$ 3,744,652	\$ 4,078,970	\$ 2,000,280	\$ 41,924,077	\$ 1,980,000	\$ 3,820,000
Grant Income	7,500,697	1,487,825	1,375,705	1,562,000	880,796	-	12,807,023	575,000	580,000
Investment Interest	955,827	16,270	16,805	24,193	55,759	39,231	1,108,085	40,000	75,000
Transfers from WPCRF (b)	881,178	118,821	-	161,158	190,565	138,158	1,489,880	75,000	155,000
Other (a)	391,011	-	4,869	7,427	35,374	9,598	448,279	10,000	20,000
Total sources	\$35,075,855	\$4,925,548	\$4,847,780	\$5,499,430	\$5,241,464	\$2,187,267	\$57,777,344	\$2,680,000	\$4,650,000

Adminis	Administrative Fee Account Activity from Inception through June 30, 2017 * Estimated Activity *								
USES	Inception-2012	Year ending Dec. 31, 2013	Year ending Dec. 31, 2014	Year ending Dec. 31, 2015	Year ending Dec. 31, 2016	As of 6/30/2017	Total	July 1, 2017 - Dec. 31, 2017	Fiscal Year 2018
Grant Admin. Expenses	(17,361,308)	(1,875,080)	(1,747,338)	(1,893,585)	(1,910,083)	(1,247,093)	(26,034,487)	(938,100)	(2,905,000)
Other Program Grants (c)	(991,754)	(139,487)	(283,069)	(329,627)	(48,829)	(18,280)	(1,811,046)	(45,000)	(100,000)
State Match Provided/Repaid	(5,304,176)	-	(1,500,000)	(3,000,000)	(9,812,870)	-	(19,617,046)	(3,000,000)	(3,000,000)
Other (d)	(546,218)	(334,088)	(313,315)	(784,410)	-	-	(1,978,031)	-	-
Total uses	(\$24,203,456)	(\$2,348,655)	(\$3,843,722)	(\$6,007,622)	(\$11,771,782)	(\$1,265,373)	(\$49,440,610)	(\$3,983,100)	(\$6,005,000)
Net cash flows for year	10,872,399	2,576,893	1,004,058	(508,192)	(6,530,318)	921,894		(1,303,100)	(1,355,000)
Previous year-end balance	-	10,872,399	13,449,292	14,453,350	13,945,158	7,414,840		8,336,734	7,033,634
Balance	\$ 10,872,399	\$ 13,449,292	\$ 14,453,350	\$ 13,945,158	\$ 7,414,840	\$ 8,336,734		\$ 7,033,634	\$ 5,678,634

^{*} Cash Basis

- (b) Beginning in 2008, certain DWRF grant administrative costs incurred by the Authority are being paid from funds transferred from the WPCRF administrative fee account.
- (c) Other Program Grants include payments made to recipients of: (1) Planning & Design grants, (2) Flood Assistance grants (2014-2015).
- (d) Other Uses: September, 2011 March, 2015, administrative fee account funds were used to pay bond debt service for a bond issue affected by a shortage in investment interest income resulting from the early termination of the associated repurchase agreement. In September, 2015, DWRF administrative fee funds were used to call the remaining bonds, and as a result, no further administrative fee funds will be needed for this purpose (resulting in a savings of approximately \$0.1 million.)

⁽a) Other sources include: Transfers from State Funded Direct Loan Program's Administrative Fee Account and from the Drinking Water Funding Account to cover administrative costs incurred at the beginning of the SRF program and advanced admin fee received at the closing of the issuance of the 2004AR refunding bonds to cover the cost of current and future administration of refunding bond issues. Beginning in 2014, this line item also includes investment income from certain preconstruction accounts.

Attachment 3

Audited Financial Statements and Single Audit Reports December 31, 2017 and 2016

Colorado Water Resources and Power Development Authority

(A Component Unit of the State of Colorado)

Independent Auditor's Reports, Management's Discussion and Analysis, Financial Statements and Single Audit Reports

December 31, 2017 and 2016

Colorado Water Resources and Power Development Authority (A Component Unit of the State of Colorado) December 31, 2017 and 2016

Table of Contents

Independent Auditor's Report	1
Management's Discussion and Analysis (Unaudited)	5
Basic Financial Statements	
Statement of Net Position – 2017	26
Statement of Net Position – 2016	27
Statement of Revenues, Expenses and Changes in Net Position – 2017	28
Statement of Revenues, Expenses and Changes in Net Position – 2016	29
Statement of Cash Flows – 2017	30
Statement of Cash Flows – 2016	32
Notes to Financial Statements	35
Required Supplementary Information	
Schedule of the Authority's Proportionate Share of the Net Pension Liability (PERA – SD	TF) 80
Schedule of the Authority's Contributions (PERA – SDTF)	81
Notes to Required Supplementary Information	82
Supplementary Information	
Regulatory Basis Combining Schedule of Net Position – Water Pollution Control Fund	85
Regulatory Basis Combining Schedule of Revenues, Expenses and Changes in Net Position – Water Pollution Control Fund	86
Notes to the Regulatory Basis of the Combining Schedule of Net Position and the Combining Schedule of Revenues, Expenses and Changes in Net Position – Water Pollution Control Fund	97
Regulatory Basis Combining Schedule of Net Position – Drinking Water Fund	
Regulatory Basis Combining Schedule of Revenues, Expenses and Changes in Net Position – Drinking Water Fund	
Notes to the Regulatory Basis of the Combining Schedule of Net Position and the Combining Schedule of Revenues, Expenses and Changes in Net Position – Drinking Water Fund	
Schedule of Revenues, Expenditures and Changes in Funds Available – Actual (Non-GAAP Budgetary Basis) and Budget – Water Operations Fund	91
Reconciliation and Note of Non-GAAP Budgetary Basis (Actual) to Statement of Revenues, Expenses and Changes in Net Position – Water Operations Fund	93
(continued)	

Colorado Water Resources and Power Development Authority (A Component Unit of the State of Colorado) December 31, 2017 and 2016

Table of Contents – continued

Schedule of Revenues, Expenditures and Changes in Funds Available – Actual (Non-GAAP Budgetary Basis) and Budget – Water Pollution Control Fund	94
Reconciliation and Note of Non-GAAP Budgetary Basis (Actual) to Statement of Revenues, Expenses and Changes in Net Position – Water Pollution Control Fund	95
Schedule of Revenues, Expenses and Changes in Funds Available – Actual (Non-GAAP Budgetary Basis) and Budget – Drinking Water Fund	96
Reconciliation and Note of Non-GAAP Budgetary Basis (Actual) to Statement of Revenues, Expenses and Changes in Net Position – Drinking Water Fund	97
Schedule of Project Costs Payable – By Borrower	98
Schedule of Loans Receivable – By Borrower	101
Schedule of Bonds Payable – By Issue	112
Schedule of Cash, Cash Equivalents and Investments Held by Trustees – By Investment Type	119
Schedule of Cash, Cash Equivalents and Investments Held by Trustees – By Account Type	121
Other Information	
Matching Account Investments – Water Pollution Control Revolving Fund and Drinking Water Revolving Fund	125
Cash Flows Sufficiency Table – Water Pollution Control Revolving Fund	126
Cash Flows Sufficiency Table – Drinking Water Revolving Fund	128
Information Regarding Outstanding Bonds, Loans and Direct Loans Under the Water Pollution Control and Drinking Water Revolving Fund Programs by Series	130
Information Regarding Outstanding Bonds, Loans and Direct Loans Under the Water Pollution Control and Drinking Water Revolving Fund Programs in Aggregate	152
Reports Required by Uniform Guidance	
Independent Auditor's Report on Internal Control Over Financial Reporting and on Compliance and Other Matters Based on an Audit of the Financial Statements Performed in Accordance with Government Auditing Standards	167
Independent Auditor's Report on Compliance for Each Major Federal Program and Report on Internal Control Over Compliance	169
Schedule of Expenditures of Federal Awards	
Notes to Schedule of Expenditures of Federal Awards	
Schedule of Findings and Questioned Costs	
Summary Schedule of Prior Audit Findings	



Independent Auditor's Report

Board of Directors Colorado Water Resources and Power Development Authority Denver Colorado

Report on the Financial Statements

We have audited the accompanying financial statements of each major fund of Colorado Water Resources and Power Development Authority (the Authority), a component unit of the State of Colorado, as of and for the years ended December 31, 2017 and 2016, and the related notes to the financial statements, which collectively comprise the Authority's basic financial statements as listed in the table of contents.

Management's Responsibility for the Financial Statements

Management is responsible for the preparation and fair presentation of these financial statements in accordance with accounting principles generally accepted in the United States of America; this includes the design, implementation and maintenance of internal control relevant to the preparation and fair presentation of financial statements that are free from material misstatement, whether due to fraud or error.

Auditor's Responsibility

Our responsibility is to express opinions on these financial statements based on our audits. We conducted our audits in accordance with auditing standards generally accepted in the United States of America and the standards applicable to financial audits contained in *Government Auditing Standards*, issued by the Comptroller General of the United States. Those standards require that we plan and perform the audit to obtain reasonable assurance about whether the financial statements are free from material misstatement.

An audit involves performing procedures to obtain audit evidence about the amounts and disclosures in the financial statements. The procedures selected depend on the auditor's judgment, including the assessment of the risks of material misstatement of the financial statements, whether due to fraud or error. In making those risk assessments, the auditor considers internal control relevant to the entity's preparation and fair presentation of the financial statements in order to design audit procedures that are appropriate in the circumstances, but not for the purpose of expressing an opinion on the effectiveness of the entity's internal control. Accordingly, we express no such opinion. An audit also includes evaluating the appropriateness of accounting policies used and the reasonableness of significant accounting estimates made by management, as well as evaluating the overall presentation of the financial statements.

We believe that the audit evidence we have obtained is sufficient and appropriate to provide a basis for our audit opinions.



Board of Directors Colorado Water Resources and Power Development Authority

Opinions

In our opinion, the financial statements referred to above present fairly, in all material respects, the respective financial position of each major fund of the Authority, as of December 31, 2017 and 2016, and the respective changes in financial position and cash flows thereof for the year then ended in accordance with accounting principles generally accepted in the United States of America.

Other Matters

Required Supplementary Information

Accounting principles generally accepted in the United States of America require that the management's discussion and analysis and pension information as listed in the table of contents be presented to supplement the basic financial statements. Such information, although not a part of the basic financial statements, is required by the Governmental Accounting Standards Board, who considers it to be an essential part of financial reporting for placing the basic financial statements in an appropriate operational, economic or historical context. We have applied certain limited procedures to the required supplementary information in accordance with auditing standards generally accepted in the United States of America, which consisted of inquiries of management about the methods of preparing the information and comparing the information for consistency with management's responses to our inquiries, the basic financial statements and other knowledge we obtained during our audit of the basic financial statements. We do not express an opinion or provide any assurance on the information because the limited procedures do not provide us with sufficient evidence to express an opinion or provide any assurance.

Other Information

Our audits were conducted for the purpose of forming opinions on the financial statements that collectively comprise the Authority's basic financial statements. The accompanying supplementary information and other information as listed in the table of contents, including the schedule of expenditures of federal awards required by Title 2 U.S. Code of Federal Regulations Part 200, Uniform Administrative Requirements, Cost Principles, and Audit Requirements for Federal Awards, are presented for purposes of additional analysis and are not a required part of the basic financial statements.

The supplementary information and schedule of expenditures of federal awards are the responsibility of management and were derived from and relate directly to the underlying accounting and other records used to prepare the basic financial statements. Such information has been subjected to the auditing procedures applied in the audit of the basic financial statements and certain additional procedures, including comparing and reconciling such information directly to the underlying accounting and other records used to prepare the basic financial statements or to the basic financial statements themselves, and other additional procedures in accordance with auditing standards generally accepted in the United States of America. In our opinion, the supplementary information is fairly stated in all material respects in relation to the basic financial statements as a whole.

Board of Directors Colorado Water Resources and Power Development Authority

The other information has not been subjected to the auditing procedures applied in the audit of the basic financial statements, and accordingly, we do not express an opinion or provide any assurance on it.

Other Reporting Required by Government Auditing Standards

In accordance with *Government Auditing Standards*, we also have issued our report dated April 10, 2018, on our consideration of the Authority's internal control over financial reporting and on our tests of its compliance with certain provisions of laws, regulations, contracts and grant agreements and other matters. The purpose of that report is solely to describe the scope of our testing of internal control over financial reporting and compliance and the results of that testing, and not to provide an opinion on the effectiveness of the Authority's internal control over financial reporting or on compliance. That report is an integral part of an audit performed in accordance with *Government Auditing Standards* in considering the Authority's internal control over financial reporting and compliance.

Denver, Colorado April 10, 2018

BKD, LUP

THIS PAGE LEFT BLANK INTENTIONALLY

Management's Discussion and Analysis (Unaudited) Years ended December 31, 2017 and 2016

As management of the Colorado Water Resources and Power Development Authority (the Authority), we offer readers of the Authority's financial statements this narrative overview and analysis of the financial activities of the Authority for the years ended December 31, 2017 and 2016. Comparative information from the previously issued financial statements for the year ended December 31, 2015 has also been included.

Overview of the Basic Financial Statements

Management's discussion and analysis is intended to serve as an introduction to the Authority's basic financial statements. Prior years' activity is provided in a comparative presentation in this discussion. The basic financial statements consist of the fund financial statements and the Notes to the Financial Statements.

Fund Financial Statements

A fund is a grouping of related accounts used to maintain control over resources that have been segregated for specific activities or objectives. The Authority, like other state and local governments, uses fund accounting to ensure and demonstrate compliance with finance-related legal requirements. All of the funds of the Authority are enterprise funds. These enterprise funds include three separately maintained funds: 1) The Water Operations Fund (WOF), 2) The Water Pollution Control Revolving Fund (WPCRF), and 3) The Drinking Water Revolving Fund (DWRF). The basic financial statements for each fund are included in this report. Each fund is considered a major fund.

Notes to the Financial Statements

The Notes to the Financial Statements provide additional information that is essential to a full understanding of the data provided in the basic financial statements.

Financial Analysis of Enterprise Funds

SUMMARY OF STATEMENT OF NET POSITION

Overview

The Authority's basic financial statements are comprised of three enterprise funds. To better assist the users of these statements, a separate schedule and analysis for each of the funds is presented below. These schedules summarize the financial position of each enterprise fund as of December 31, 2017 and 2016 in a comparative format. Furthermore, schedules of total enterprise fund data and analysis is provided in comparative year format for 2017-2016 and 2016-2015.

Unrestricted current and other assets primarily consist of current cash and cash equivalents, accounts receivable-borrowers, other receivables, and other current assets. Restricted assets are comprised of current and noncurrent cash and cash equivalents, investments, investment income receivable and assets held for others (see Note 2(f) in the Notes to the Financial Statements). Restricted assets include amounts relating to borrowers' project accounts, debt service reserve funds (DSRF), debt service funds and other accounts legally restricted by the revenue bond resolutions, and other accounts which are restricted in use of the funds. Loans receivable includes the current and noncurrent portion of the balances of outstanding direct and leveraged loans. (For purposes of this report only, the term "leveraged loan" refers to loan(s) that have been financed in whole or in part by proceeds from bonds issued for such purpose.) Loans receivable provide security for bonds; and loan repayments received, net of administrative fees, are restricted for payment of bond debt service.

Management's Discussion and Analysis (Unaudited) Years ended December 31, 2017 and 2016

Current and other liabilities contain accounts such as accrued (bond) interest payable, amounts due to other funds, and other liabilities. Noncurrent liabilities contain accounts such as advance payable, debt service reserve deposit, net pension liability and other liabilities. The project costs payable line item contains the total current and noncurrent remaining loan funds available for borrowers to requisition for project costs. Bonds payable includes the current and noncurrent portion of bonds outstanding. Net position represents the difference between net assets and deferred outflows less liabilities and deferred inflows and is classified into three categories: invested in capital assets, restricted, and unrestricted.

Deferred inflows of resources and deferred outflows of resources may contain deferred gains and losses from refundings and advanced loan interest received from loan prepayments that are amortized over the remaining life of the old debt or the new debt, whichever is shorter, and amounts related to pensions.

The WPCRF and DWRF are also referred to as state revolving fund (SRF) programs and receive United States Environmental Protection Agency (EPA) capitalization grant (SRF grant) funding under the Clean Water Act and Safe Drinking Water Act, respectively, and the programs must meet and employ administrative and programmatic conditions as specified in the EPA capitalization grant agreements. SRF grant awards require 20% state match funding from the state for each dollar of grant awarded and/or expended.

DWRF and WPCRF loans are funded with SRF grant funds, state match funds, reloan funds, or a combination of the three sources (open-source funding), and bond proceeds if leveraged, on a draw by draw basis depending on funding source availability. All SRF grant funded loan draws are paid using the SRF grant/state match required proportionality and are drawn from the capitalization grants on a draw by draw basis for eligible expenses (the programs act as pass-through agencies). SRF grant, state match and reloan monies are considered SRF funds and are transferred ("deallocated") to the respective program's reloan account, established for such purpose, and reused (revolved) for additional SRF program loans.

Deallocation in the WPCRF and DWRF programs allows for the release of funds in the debt service reserve funds (DSRF), and from other accounts holding funds for security of the bonds, after bond debt service has been paid in September. This procedure consists of the maturity and/or liquidation of DSRF restricted investments, and depositing the funds, along with the state match portion and/or equity principal portion of loan principal repayments and direct loan principal and interest repayments, into the reloan account (unrestricted). These transfers may have a significant impact on the balances of unrestricted current and other assets, and restricted assets. Transfers of reloan funds to pay project draws or provide a debt service reserve for bond issuances may also have a significant impact on the balances of unrestricted current and other assets and restricted assets as funds are transferred from the reloan account (unrestricted) to the project accounts (restricted) or DSRF (restricted).

Each of the enterprise funds contains one or more loan programs that are funded all or in part with bond proceeds. Bonds are issued only to provide capital for approved loans. In the DWRF and WPCRF, additional funding for loans is achieved by issuing bonds leveraged on the SRF grant/state match and/or the reloan funded portion of the loan. The Authority issues bonds using the "reserve fund" model or "cash flow" model depending on economic conditions at the time of issuance. Each additional loan-bond financing package directly increases bonds payable, restricted assets, loans receivable, and project costs payable. Reserve fund model bond issuances increase the four line items approximately by the same amount. Cash flow model bond issuances will increase project cost payable and loans receivable by approximately the same amount but bonds payable and restricted assets will increase by lesser amounts.

Management's Discussion and Analysis (Unaudited) Years ended December 31, 2017 and 2016

As project construction costs are incurred, borrowers submit requisitions for reimbursement. Construction of these infrastructure projects may last up to three years. Payment of project requisitions results in decreases to project costs payable by the total amount of the requisition. Requisitions paid from reloan funds decreases unrestricted cash and cash equivalents. Requisitions paid from SRF grant/state match funds decrease restricted assets only by the amount of the state match portion of the requisition. Requisitions from leveraged loans, using reloan or SRF grant/state match funds, also decrease restricted assets by the bond proceeds portion of requisitions.

WRBP loans are funded entirely by bond issuances; thus, each additional loan-bond financing package directly increases four major line items on the respective fund's summary schedule of net position: bonds payable, restricted assets, loans receivable, and project costs payable by approximately the same amounts. In the WRBP, borrowers submit requisitions for incurred project costs which are paid to the borrower, after approval, from project accounts established for each borrower. Project draws will affect project costs payable and restricted assets by the same amount. Each bond issue is partially secured by a surety bond or a deposit of funds equal to the debt service reserve fund requirement. In the WRBP, cash and equivalents and investments in the DSRF funds are recorded as assets held for others.

Interim loans are issued as WOF "bridge" loans until long-term financing is executed through the SRF programs. Authority unrestricted funds are deposited into a project account (restricted) and paid to the borrower for approved project costs. Interim loans increase restricted assets and decrease unrestricted assets; no project cost payable is recorded and loans receivable is recorded only as project funds are drawn. Once the SRF loan is executed, the interim loan is cancelled or paid in full.

A summary schedule and discussion of changes in major line items for total enterprise funds and for each enterprise fund follows.

TOTAL ENTERPRISE FUNDS

2017 Financial Highlights

- ✓ Total loans receivable decreased by \$11.4 million to \$980.1 million. The Authority executed two interim loans, 28 direct loans and one leveraged loan for a combined total of \$76.6 million. A combined total of \$5.2 million in full or partial principal forgiveness related to requirements under the EPA grant conditions was awarded to 20 disadvantaged community loans. Three leveraged loan and 12 direct loan borrowers made full or partial prepayments totaling \$7.9 million.
- ✓ Total project costs payable decreased \$36.5 million to \$163.3 million. New loans executed provided \$71.5 million in net funding for program related projects. Payments made to borrowers for requisitioned project costs totaled \$107.8 million.
- ✓ Total bonds payable is \$490.4 million, a decrease of \$28.4 million from 2016. The Authority issued one new-money bond issue totaling \$15.5 million in the DWRF. The Authority paid a combined \$43.9 million in bond principal payments including the call of \$3.6 million in WRBP bonds associated with borrower loan prepayments.

Schedules 1A and 1B show a summary of net position for the three enterprise funds of the Authority in total and on a comparative year basis.

Management's Discussion and Analysis (Unaudited) Years ended December 31, 2017 and 2016

As shown in Schedule 1A, the Authority's net position increased by \$30.6 million to \$742.3 million. Total assets decreased by \$41.9 million and total liabilities decreased by \$71.4 million. The decrease in total assets is mainly attributed to decreases in unrestricted current and other assets, restricted assets, and loans receivable. Decreases in current and other liabilities, project costs payable, and bonds payable contributed to the decrease in total liabilities. The following discussion will focus on the major changes in 2017 and compare them to the major changes in 2016. Further details of the changes will be provided in each fund section. (The changes in total net position will be discussed in the changes in net position section.)

In 2017, the \$19.1 million decrease in total unrestricted current and other assets was mainly due to a \$14.7 million decrease in cash and cash equivalents. This decrease was primarily the result of:

- o The transfer of funds from an unrestricted Authority account to a new interim loan project account (restricted).
- o Transfers from the SRF reloan account (unrestricted) to project accounts (restricted) for payment to borrowers for project costs and the funding of a bond issue DSRF (restricted).
- O Decreases resulting from these activities were offset mainly by transfers from restricted accounts to the reloan account (unrestricted) for deallocation.

In 2016, total unrestricted current and other assets increased by \$7.2 million mainly as the result of the transfers of funds from the SRF restricted assets accounts to the reloan account for deallocation. Decreases resulting from these activities were offset by reimbursements from the SRF programs to the Authority for state match loans.

In 2017, the \$11.4 million decrease in total restricted assets is mainly attributed to the decrease in cash and cash equivalents and investments. The net decrease in these line items is mainly attributed to:

- o The transfer from restricted SRF accounts to the reloan account (unrestricted) for deallocation.
- o Payments to borrowers for project costs.
- O Decreases resulting from these activities were offset mainly from the deposit of proceeds from a new bond issuance and the transfer of funds from an Authority unrestricted account to an interim loan project account (restricted).

In 2016, total restricted assets decreased by \$51.9 million primarily due to the decrease in current and noncurrent investments by \$51.1 million, which is mainly attributed to:

- o The transfer from restricted accounts to the reloan account for deallocation.
- o Liquidation of investments for deallocation purposes and for use in the defeasance of refunded bonds.
- o Payments to borrowers for project costs.
- o Deposits of proceeds from new bond issuances and the funding of associated DSRF were the main offset to these decreases.

Management's Discussion and Analysis (Unaudited) Years ended December 31, 2017 and 2016

Schedule 1A	Sun	Summary of Net Position as of December 31							
	2017	2016	Change	Pct Chg					
Unrestricted current and other assets	\$ 240,972,707	\$ 260,030,923	\$ (19,058,216)	(7.3%)					
Restricted assets	212,858,175	224,247,945	(11,389,770)	(5.1%)					
Capital assets, net	23,649	33,699	(10,050)	(29.8%					
Loans receivable	980,108,996	991,521,620	(11,412,624)	(1.2%)					
Total assets	1,433,963,527	1,475,834,187	(41,870,660)	(2.8%)					
Deferred outflows of resources	5,980,236	5,035,224	945,012	18.8%					
Current and other liabilities	43,799,970	50,250,970	(6,451,000)	(12.8%					
Project costs payable	163,264,800	199,809,792	(36,544,992)	(18.3%					
Bonds payable	490,385,000	518,765,000	(28,380,000)	(5.5%					
Total liabilities	697,449,770	768,825,762	(71,375,992)	(9.3%					
Deferred inflows of resources	187,986	320,500	(132,514)	(41.3%					
Net position:									
Net investment in capital assets	23,649	33,699	(10,050)	(29.8%					
Restricted	707,561,871	669,400,756	38,161,115	5.7%					
Unrestricted	34,720,487	42,288,694	(7,568,207)	(17.9%					

Total Enterprise Funds (2016- 2015)								
Schedule 1B	Summary of Net Position as of December 31							
	2016	2015	Change	Pct Chg				
Unrestricted current and other assets	\$ 260,030,923	\$ 252,849,315	\$ 7,181,608	2.8%				
Restricted assets	224,247,945	276,177,628	(51,929,683)	(18.8%)				
Capital assets, net	33,699	20,723	12,976	62.6%				
Loans receivable	991,521,620	960,065,615	31,456,005	3.3%				
Total assets	1,475,834,187	1,489,113,281	(13,279,094)	(0.9%)				
Deferred outflows of resources	5,035,224	3,715,365	1,319,859	35.5%				
Current and other liabilities	50,250,970	58,869,518	(8,618,548)	(14.6%)				
Project costs payable	199,809,792	166,533,330	33,276,462	20.0%				
Bonds payable	518,765,000	594,745,000	(75,980,000)	(12.8%)				
Total liabilities	768,825,762	820,147,848	(51,322,086)	(6.3%)				
Deferred inflows of resources	320,500	405,244	(84,744)	(20.9%)				
Net position:								
Net investment in capital assets	33,699	20,723	12,976	62.6%				
Restricted	669,400,756	628,588,765	40,811,991	6.5%				
Unrestricted	42,288,694	43,666,066	(1,377,372)	(3.2%)				
Total net position	\$ 711,723,149	\$ 672,275,554	\$ 39,447,595	5.9%				

Management's Discussion and Analysis (Unaudited) Years ended December 31, 2017 and 2016

In 2017, reductions in accounts payable-other, due to other funds, advance payable and other liabilities totaling \$9.6 million offset by a \$3.1 million increase in net pension liability contributed to the \$6.5 million decrease in total current and other liabilities. In 2016, the \$8.6 million decrease in total current and other liabilities is mainly attributed to the \$12.8 million decrease in advance payable offset by increases in other liabilities and amounts due to other funds.

In 2017, total loans receivable, total project costs payable, and total bonds payable decreased by \$11.4 million, \$36.5 million, and \$28.4 million, respectively. In 2016, loans receivable increased by \$31.5 million, project costs payable increased by \$33.3 million and bonds payable decreased by \$76.0 million. Below is a summary of the activities that contributed to the changes in these line item accounts for 2017 and 2016.

SUMMARY OF ACTIVITIES THAT CONTRIBUTED TO CHANC	ES IN A	ACCOUNT	BALAN	ICES IN
2017 and 2016 (in millions)				
		2017		2016
LOANS RECEIVABLE				
New loans executed:				
Leveraged	\$	57.0	\$	104.6
Direct		13.6		26.0
Interim		6.0		-
Adjustments*		(6.0)		-
Loan repayments received:				
As scheduled		(68.8)		(66.6
Prepayments -partial and full		(7.6)		(23.0
Principal forgiveness:				
EPA requirements -partial and full		(5.2)		(7.3
Other credits		(0.1)		(0.1
Other adjustments:				
Loan reductions		(0.3)		(2.1
Net change	\$	(11.4)	\$	31.5
Direct Interim Adjustments* Amounts paid to borrowers for requisitioned project costs: From restricted assets From unrestricted assets From direct/other sources		13.6 6.0 (6.0) (34.2) (43.8) (29.8)		25.8 - - (38.9 (17.5 (41.1
Loan reductions	- do	(0.3)		(2.2
Net change	\$	(36.5)	\$	33.3
BONDS PAYABLE				
New bonds issued:				
New money	\$	15.5	\$	25.7
Refundings		-		38.8
Bond Principal payments:				
Scheduled		(40.3)		(39.4
Called/defeased		(3.6)		(101.1
Net Change	\$	(28.4)	\$	(76.0
		\/		(

Management's Discussion and Analysis (Unaudited) Years ended December 31, 2017 and 2016

The discussion below describes the changes to each of the three enterprise fund's summary schedule of net position for the current year in more detail.

WATER OPERATIONS FUND

Transactions in the Water Operations Fund that had major impact on the 2017 financials included the following:

- ✓ One borrower in the WRBP prepaid two of its loans in full for \$3.6 million.
- ✓ \$3.6 million in WRBP bonds associated with the prepayments were called.
- ✓ Two interim loans totaling \$6.0 million were executed and funded with Authority general funds. The borrowers did not requisition funds for project costs in 2017 thus no loans receivable was recorded for these loans. One of the interim loans was cancelled at the time the associated WPCRF SRF direct loan was executed. No other loans were executed or bonds issued in WOF.
- ✓ Reimbursement of \$6.0 million from the SRF programs to the Authority for state match previously provided by the Authority to the SRF programs. This was offset by the combined advance of \$5.0 million from the Authority to the SRF programs to provide the state match requirements for the 2017 grant awards.
- ✓ The pension liability increased by \$3.1 million due to changes in the discount rate resulting from the actuarial assumptions used to calculate the liability.

Water On antique Famil					\$	Schedule 2		
Water Operations Fund								
	Summary of Net Position as of December 31							
		2017		2016		Change	Pct Chg	
Unrestricted current and other assets	\$	34,532,789	\$	44,413,529	\$	(9,880,740)	(22.2%)	
Restricted assets		27,806,808		24,596,035		3,210,773	13.1%	
Capital assets, net		23,649		33,699		(10,050)	(29.8%)	
Loans receivable		120,986,022		131,100,235		(10,114,213)	(7.7%)	
Total assets		183,349,268		200,143,498		(16,794,230)	(8.4%)	
Deferred outflows of resources		2,800,664		1,114,069		1,686,595	151.4%	
Current and other liabilities		17,564,362		17,965,658		(401,296)	(2.2%)	
Project costs payable		4,059,906		7,141,513		(3,081,607)	(43.2%)	
Bonds payable		113,190,000		122,620,000		(9,430,000)	(7.7%)	
Total liabilities		134,814,268		147,727,171		(12,912,903)	(8.7%)	
D. C. 11 G. C.		22.201		T		(0.4.051)	(60 50()	
Deferred inflows of resources		22,291		56,662		(34,371)	(60.7%)	
Net position:								
Net investment in capital assets		23,649		33,699		(10,050)	(29.8%)	
Restricted		18,319,201		12,844,072		5,475,129	42.6%	
Unrestricted		32,970,523		40,595,963		(7,625,440)	(18.8%)	
Total net position	\$	51,313,373	\$	53,473,734	\$	(2,160,361)	(4.0%)	
•					_			

Management's Discussion and Analysis (Unaudited) Years ended December 31, 2017 and 2016

As shown in Schedule 2, major changes to the components of net position included decreases in total assets and total liabilities by \$16.8 million and \$12.9 million, respectively.

- o The decrease in unrestricted current and other assets by \$9.9 million was mainly the result of the funding of the interim loans (unrestricted Authority funds transferred to restricted project account) and reductions in other unrestricted current and other assets.
- o The \$3.2 million increase in restricted assets offset the decreases to total assets. The increase in restricted assets is mainly the result of the transfer of unrestricted funds to restricted interim loan project account (\$6.0 million) offset by payments to WRBP and SHLP borrowers for project requisitions totaling \$3.0 million.
- Loans receivable, project costs payable, and bonds payable decreased by \$10.1 million, \$3.1 million, and \$9.4 million, respectively. Below is a summary of the activities that contributed to the changes in these accounts for 2017.

WATER OPERATIONS FUND SUMMARY OF ACTIVITIES THAT CONTRIBUTED TO	CHANGES IN
ACCOUNT BALANCES IN 2017 (in millions)	
	Amount
LOANS RECEIVABLE	
New loans executed:	
Leveraged	\$ -
Direct	-
Interim (Authority)	6.0
Adjustments*	(6.0)
Loan repayments received:	
As scheduled	(6.4)
Prepayments - partial and full (WRBP)	(3.6)
Principal forgiveness - Other (SWRP)	-
Loan reductions	(0.1)
Net change	(10.1)
PROJECT COST PAYABLE	
New loans executed:	
Leveraged	_
Direct	_
Interim (Authority)	6.0
Adjustments*	(6.0
Amounts paid to borrowers for requisitioned project costs	
From restricted assets	(3.0)
From unrestricted assets	(
From direct sources	-
Loan reductions	(0.1)
Net change	(3.1)
BONDS PAYABLE New bonds is sued:	
New money	
Refundings	_
Bond Principal payments:	-
Scheduled	(5.8)
Called/defeased (WRBP)	(3.6)
Net Change	(9.4)
1100 Change	(21)

Management's Discussion and Analysis (Unaudited) Years ended December 31, 2017 and 2016

WATER POLLUTION CONTROL REVOLVING FUND

Transactions in the WPCRF that had major impact on the 2017 financials included the following:

- ✓ Sixteen direct loans totaling \$9.5 million were executed, including 11 disadvantaged community loans that received \$2.7 million in partial or full principal forgiveness related to requirements under the EPA grant conditions. No leveraged loans were executed.
- ✓ Loan principal repayments totaling \$38.5 million were received from borrowers which included 10 direct loan borrowers who partially or fully prepaid their loans for a combined total of \$0.9 million.
- ✓ Deallocation transfers from restricted cash and cash equivalents and investment accounts and closed accounts to the reloan account (unrestricted) totaled \$21.6 million.
- ✓ \$71.6 million was paid to borrowers for requisitioned project costs.
- ✓ The WPCRF repaid \$3.0 million to the Authority for previously provided state match that was offset by \$2.1 million provided by the Authority to the WPCRF for state match requirements for the 2017 EPA grant award.
- ✓ Bond principal payments totaled \$21.7 million. No new bonds were issued.

Water Pollution Control Revolvi	ng Fı	ınd				Schedule 3				
		Summary of Net Position as of December 31								
		2017		2016		Change	Pct Chg			
Unrestricted current and other assets	\$	131,464,863	\$	139,635,915	\$	(8,171,052)	(5.9%)			
Restricted assets		102,458,947		127,841,627		(25,382,680)	(19.9%)			
Loans receivable		528,132,129		559,865,421		(31,733,292)	(5.7%			
Total assets		762,055,939		827,342,963		(65,287,024)	(7.9%			
Deferred outflows of resources		3,059,167		3,746,429		(687,262)	(18.3%			
Current and other liabilities		15,065,540		18,776,311		(3,710,771)	(19.8%			
Project costs payable		86,938,386		149,088,995		(62,150,609)	(41.7%			
Bonds payable		244,040,000		265,725,000		(21,685,000)	(8.2%			
Total liabilities		346,043,926		433,590,306		(87,546,380)	(20.2%			
Deferred inflows of resources		139,284		227,088		(87,804)	(38.7%			
Net position:										
Restricted		418,931,896		397,271,998		21,659,898	5.5%			
Total Net position	\$	418,931,896	\$	397,271,998	\$	21,659,898	5.5%			

Schedule 3 shows that changes to the components of net position included a \$65.3 million decrease in total assets and a \$87.5 million decrease in total liabilities.

The \$8.2 million decrease in unrestricted current and other assets was mainly the result of transfers totaling \$30.9 million from the reloan account (unrestricted) to borrower project accounts (restricted) for payment of requisitions (unrestricted asset portion). The decreases resulting from these activities in the reloan account were offset by the transfer of \$21.7 million from restricted accounts to the reloan account for deallocation.

Management's Discussion and Analysis (Unaudited) Years ended December 31, 2017 and 2016

- o The \$25.4 million decrease in restricted assets is mainly attributed to \$5.5 million in liquidated investments transferred from restricted accounts to the reloan account (unrestricted) for deallocation and \$21.1 million in payments (restricted asset portion) to borrowers for requisitioned project costs.
- A \$3.7 million decrease in current and other liabilities is mainly attributed to a \$3.0 million decrease in other liabilities resulting from the decrease in arbitrage rebate payable (other liabilities).
- Loans receivable, project costs payable, and bonds payable decreased by \$31.7 million, \$62.1 million, and \$21.7 million. A summary of the activity that contributed to the changes in the accounts are shown below.

WATER POLLUTION CONTROL REVOLVING FUN		
SUMMARY OF ACTIVITIES THAT CONTRIBUTED TO CHANG	ES IN AC	COUNT
BALANCES IN 2017 (in millions)		
LOANS RECEIVABLE		
New loans executed:		
Leveraged	\$	-
Direct		9.5
Loan repayments received:		
As scheduled		(37.6
Prepayments -partial and full		(0.9
Principal forgiveness:		
EPA requirements -partial and full		(2.7
Other credits		-
Loan reductions		-
Net change	\$	(31.7
PROJECT COSTS PAYABLE		
New loans executed:		
Leveraged	\$	_
Direct		9.5
Amounts paid to borrowers for requisitioned project costs:		
From restricted assets		(21.1
From unrestricted assets		(30.9
From direct sources		(19.6
Loan reductions		` -
Net change	\$	(62.1
BONDS PAYABLE		
New bonds issued:		
New money	\$	_
Refundings		_
Bond Principal payments:		
Scheduled		(21.7
Called/defeased		-
Net Change	\$	(21.7

DRINKING WATER REVOLVING FUND

Transactions in the DWRF that had major impact on the 2017 financials included the following:

- ✓ Twelve direct loans, including nine disadvantaged community loans that received \$2.5 million in partial or full principal forgiveness related to requirements under the EPA grant conditions, and one leveraged loan were executed for a total of \$61.1 million.
- ✓ Transfers from restricted cash and cash equivalents and investment accounts to the reloan account (unrestricted) for deallocation totaled \$13.9 million.

Management's Discussion and Analysis (Unaudited) Years ended December 31, 2017 and 2016

- ✓ \$33.2 million was paid to borrowers for requisitioned project costs.
- ✓ The DWRF repaid \$3.0 million to the Authority for previously provided state match which was offset by \$2.9 million provided by the Authority to the DWRF for state match requirements for the Drinking Water 2017 EPA grant award.
- ✓ The payment of \$12.8 million in bond principal payments.
- ✓ One revenue bond was issued totaling \$15.5 million to provide funding for one leveraged loan. \$1.5 million was transferred from the reloan account to fund the related DSRF.
- ✓ Loan principal repayments totaling \$27.9 million was received from borrowers, including three borrowers who made full or partial prepayments totaling \$3.4 million.

Drinking Water Revolving Fu	ınd				S	chedule 4			
	Summary of Net Position as of December 31								
		2017	2016		Change		Pct Chg		
Unrestricted current and other assets	\$	74,975,055	\$	75,981,479	\$	(1,006,424)	(1.3%)		
Restricted assets		82,592,420		71,810,283		10,782,137	15.0%		
Loans receivable	3	30,990,845		300,555,964		30,434,881	10.1%		
Total assets	4	88,558,320		448,347,726		40,210,594	9.0%		
Deferred outflows of resources		120,405		174,726		(54,321)	(31.1%)		
Current and other liabilities		11,170,068		13,509,001		(2,338,933)	(17.3%)		
Project costs payable		72,266,508		43,579,284		28,687,224	65.8%		
Bonds payable	1	33,155,000		130,420,000		2,735,000	2.1%		
Total liabilities	2	16,591,576		187,508,285		29,083,291	15.5%		
Deferred inflows of resources		26,411		36,750		(10,339)	(28.1%)		
Net position:									
Restricted	2	70,310,774		259,284,686		11,026,088	4.3%		
Unrestricted		1,749,964		1,692,731		57,233	3.4%		
Total net position	\$ 2	72,060,738	\$	260,977,417	\$	11,083,321	4.2%		

As reflected in Schedule 4, major changes to the components of net position included an increase in total assets by \$40.2 million and an increase to total liabilities by \$29.1 million which resulted in a change in total net position of \$11.1 million.

- o The \$10.8 million increase in restricted assets is mainly attributed to the receipt of \$16.8 million in bond proceeds from a new bond issue, the receipt of leveraged loan prepayment funds totaling \$3.3 million, and a \$1.5 million transfer from the reloan account (unrestricted) to fund the associated DSRF (restricted). Increases to restricted assets from these activities were offset by \$10.1 million in payments to borrowers for requisitioned project costs and \$3.0 million in transfers from restricted accounts to the reloan account for deallocation.
- Activity that resulted in the \$30.4 million, \$28.7 million, and \$2.7 million increases in loans receivable, project costs payable, and bonds payable, respectively, is summarized in the schedule below.

Management's Discussion and Analysis (Unaudited) Years ended December 31, 2017 and 2016

DRINKING WATER REVOLVING FUND		
SUMMARY OF ACTIVITIES THAT CONTRIBUTED TO CHANG	ES IN AC	COUNT
BALANCES IN 2017 (in millions)		
LOANS RECEIVABLE		
New loans executed:		
Leveraged	\$	57.0
Direct	\$	4.1
Loan repayments received:		
As scheduled	\$	(24.5)
Prepayments -partial and full	\$	(3.4)
Principal forgiveness:		
EPA requirements -partial and full	\$	(2.5)
Other credits	\$	(0.1)
Loan reductions	\$	(0.2)
Net change	\$	30.4
PROJECT COSTS PAYABLE		
New loans executed:		
Leveraged	\$	58.0
Direct	\$	4.1
Amounts paid to borrowers for requisitioned project costs:		
From restricted assets	\$	(10.1)
From unrestricted assets	\$	(12.9)
From direct sources	\$	(10.2)
Loan reductions	\$	(0.2)
Net change	\$	28.7
DONIDS DA VA DI E		
BONDS PAYABLE		
New bonds issued:		
New money	\$	15.5
Refundings		
Bond Principal payments:		(12.0)
Scheduled	\$	(12.8)
Called/defeased	\$	
Net Change	\$	2.7

SUMMARY OF CHANGES IN NET POSITION

Overview

As described in the Notes to the Financial Statements, the Authority issues bonds to fund certain program loans. Debt service on bonds is paid from loan repayments; however, in the WPCRF and DWRF, for bonds issued using the reserve fund model, a portion of bond interest is paid from investment income earned on restricted assets held in the borrowers' project accounts and in bond debt service reserve funds. This investment income represents the loan interest subsidy provided to the borrowers. Bonds issued using the cash flow model do not have investments that produce interest to provide payment for a portion of the bond interest. Instead, the leveraged loan borrowers receive the subsidy related to the equity (grant/state match/reloan) portion of loan principal that is financed at zero percent and sized so that it produces a subsidized blended interest rate at 70% of the all-in-bond yield on the bonds issued to fund a portion of the loan.

The WPCRF and DWRF programs are permitted to collect a loan administrative fee surcharge to supplement the EPA grant funds available for the reimbursement of expenses related to program and grant administration. The maximum allowable annual administrative fee surcharge rate on DWRF loans, which is computed on the original loan receivable balance and is a component of loan interest, is 1.25%. Due to the structure of the loan program, the administrative fee rate does not affect the subsidized loan rate charged to the borrowers. The administrative fee surcharge rate on WPCRF loans is 0.8%. Generally, these fees remain constant over the term of the loan. Zero interest rate loans (i.e. certain disadvantaged community

Management's Discussion and Analysis (Unaudited) Years ended December 31, 2017 and 2016

and ARRA loans) in both the WPCRF and DWRF programs, and WRBP and Authority loans are not assessed an administrative fee surcharge. (For more information regarding the disadvantaged community loan program, see the Notes to the Financial Statements.)

Pursuant to Governmental Accounting Standards Board Statement No. 33, Accounting and Financial Reporting for Nonexchange Transactions, for the WPCRF and the DWRF, federal capitalization grant revenues are recorded as non-operating revenue. Grant revenue from the DWRF set asides and grant reimbursements for program administrative costs for both revolving funds are recorded as operating revenue. For loans funded with SRF grant dollars, each project requisition generates a draw from the respective program's grant(s). Capitalization grant revenue is shown below operating income (loss) on the Summary of Changes in Net Position. The major factors that contribute to the amount of EPA capitalization grant revenue recognized are the availability of grant funds and/or the demand for project cost reimbursements, including projects funded in prior years.

To better reflect the classification of expenses incurred in the Water Operations Fund, grants to localities—Authority funded line item reflects the funding of and payment of requisitions for Authority funded non-reimbursable projects, such as the Long Hollow dam and reservoir and SHLP planning and design grants. See the Notes to the Financial Statements for further information on these line items.

Schedules showing the summary of changes in net position by individual enterprise fund and in total are presented below in the respective enterprise fund sections. These summary schedules show operating revenues, operating expenses, operating income (loss), other sources of revenue, and the changes in net position in a comparative year format. These schedules quantify the changes in financial position of the Authority as a financing entity.

TOTAL ENTERPRISE FUNDS

Schedules 5A and 5B combine the results of activities of the three enterprise funds, shown in a comparative year format. Although restrictions exist on transfers of monies among the enterprise funds, these schedules provide information about the overall changes in financial position. As the schedules show, each year's activity, supplemented by EPA capitalization grant draws, resulted in increases to changes in net position totaling \$30.6 million, \$39.4 million, and \$44.8 million for 2017, 2016, and 2015, respectively.

In 2017, combined total net position of the Authority is \$742.3 million. The increase in net position is mainly the result of \$29.8 million in capitalization grants revenue received from the EPA.

For 2017, interest on loans, administrative fees, and interest on investments, contributed 43.3%, 24.7%, and 18.7%, respectively, to total operating revenues. Interest on bonds, grant administration, and principal forgiveness contributed 52.3%, 15.9%, and 13.6%, respectively, to total operating expenses. As Schedules 5A and 5B show, total combined operating revenues were \$39.8 million while combined operating expenses totaled \$39.0 million for a net operating income of \$0.8 million, a \$2.4 million increase from 2016. Grant revenue decreased by \$11.3 million from 2016. The following discussion will focus on the major changes in operating revenues, operating expenses and EPA capitalization grants revenue for 2017 and 2016.

Combined EPA capitalization grants revenue totaled \$29.8 million, \$41.1 million, and \$44.2 million for 2017, 2016, and 2015, respectively. As explained earlier, grant funds are drawn as requisitions are paid to borrowers with projects financed with SRF grant funds. The \$11.3 million and \$3.1 million decrease in

Management's Discussion and Analysis (Unaudited) Years ended December 31, 2017 and 2016

capitalization grant draws in 2017 and 2016 signifies that most of the available grant funds for the SRF loan programs have been expended.

Combined change in net position increased by \$30.6 million in 2017 compared to the \$39.4 million increase in 2016. The \$8.9 million decrease in change in net position in 2017 was primarily the result of the \$11.3 million decrease in EPA capitalization grants revenue.

In 2017, a decrease of \$2.7 million in operating revenues is mainly attributed to a \$2.0 million decrease in interest on loans. Changes in interest on loans can be attributed to several factors. In the years subsequent to the year of execution, new loans usually produce a full year's interest income, generally increasing interest on loans. However, other factors such as decreasing loan interest due to normal amortization and prepayments, and credits to loan interest from both refunding savings and additional earnings may affect interest on loans. The execution of loans at lower or zero interest also can contribute to decreases in interest on loans. In 2017, the decrease in interest on loans is mainly attributed to prepayments received in 2017 and 2016.

In 2017, the decrease in operating expenses is mainly attributed to a \$3.2 million dollar decrease in interest on bonds and a \$2.1 million decrease in loan principal forgiven.

- o Decrease in interest on bonds In the years subsequent to the year of issuance, a full year of interest is usually paid on new bonds, generally increasing interest on bonds. However, other factors such as decreasing bond interest due to normal amortization, and early defeasances/calls in current and previous years, contributes to decreases in interest on bonds. The decrease in interest on bonds in 2017 is mainly attributed to the residual effect of the early defeasances/calls of bonds in 2017 and 2016.
- Decrease in loan principal forgiven –The amount of principal forgiven and number of loans receiving principal forgiveness decreased in 2017 as the available funding for principal forgiveness is fully allocated.

In 2016, a decrease of \$5.1 million in operating revenues is mainly attributed to a \$5.0 million decrease in interest on loans. Changes in interest on loans can be attributed to several factors. In the years subsequent to the year of execution, new loans usually produce a full year's interest income, generally increasing interest on loans. However, other factors such as decreasing loan interest due to normal amortization and prepayments, and credits to loan interest from both refunding savings and additional earnings may affect interest on loans. The execution of loans at lower or zero interest also can contribute to decreases in interest on loans. In 2016, the decrease in interest on loans is mainly attributed to prepayments received in 2015 and in 2016. The application of refunding savings to borrowers' loan repayments also contributed to the decrease in interest on loans.

Management's Discussion and Analysis (Unaudited) Years ended December 31, 2017 and 2016

Tetal Futamoia Famile (2017, 2016)				S	chedule 5A	
Total Enterprise Funds (2017- 2016)	_				-	
	Summary of	of Cha	anges in Net Po	sition	as of December	31
	 2017		2016		Change	Pct Chg
Operating revenues:						
Interest on loans (inluding gain on prepayments)	\$ 17,194,425	\$	19,191,519	\$	(1,997,094)	(10.4%)
Interest on investments	7,422,588		7,533,330		(110,742)	(1.5%)
Administrative fees and other income	9,910,233		9,790,711		119,522	1.2%
EPA grants	 5,223,385		5,984,693		(761,308)	(12.7%)
Total operating revenues	39,750,631		42,500,253		(2,749,622)	(6.5%)
Operating expenses:						
Interest on bonds (including loss on extinquishments)	20,395,936		23,606,156		(3,210,220)	(13.6%)
Bond issuance expense	34,308		55,426		(21,118)	(38.1%)
Grant administration	6,212,904		5,816,981		395,923	6.8%
Grants to localities - Authority funded	230,606		517,867		(287,261)	(55.5%)
Loan principal forgiven	5,310,975		7,414,735		(2,103,760)	(28.4%)
General, administrative, and other expenses	2,537,967		1,306,299		1,231,668	94.3%
EPA set asides	4,273,282		5,419,913		(1,146,631)	(21.2%)
Total operating expenses	38,995,978		44,137,377		(5,141,399)	(11.6%)
Operating income / (loss)	754,653		(1,637,124)		2,391,777	(146.1%)
EPA capitalization grants	 29,828,205		41,084,719		(11,256,514)	(27.4%)
Change in net position	30,582,858		39,447,595		(8,864,737)	(22.5%)
Beginning net position	711,723,149		672,275,554		39,447,595	5.9%
Net position – end of year	\$ 742,306,007	\$	711,723,149	\$	30,582,858	4.3%

Total Enterprise Funds (2016- 2015)				S	chedule 5B	
Total Emerprise Funds (2010-2013)	Summary o	of Cha	anges in Net Po	sition	as of December	31
	2016		2015		Change	Pct Chg
Operating revenues:						
Interest on loans (inluding gain on prepayments)	\$ 19,191,519	\$	24,240,297	\$	(5,048,778)	(20.8%)
Interest on investments	7,533,330		7,259,504		273,826	3.8%
Administrative fees and other income	9,790,711		9,369,462		421,249	4.5%
EPA grants	 5,984,693		6,687,950		(703,257)	(10.5%)
Total operating revenues	42,500,253		47,557,213		(5,056,960)	(10.6%)
Operating expenses:						
Interest on bonds (including loss on extinguishments)	23,606,156		30,888,365		(7,282,209)	(23.6%)
Bond issuance expense	55,426		91,475		(36,049)	(39.4%)
Grant administration	5,816,981		4,220,037		1,596,944	37.8%
Grants to localities - Authority funded	517,867		1,287,548		(769,681)	(59.8%)
Loan principal forgiven	7,414,735		3,968,710		3,446,025	86.8%
General, administrative, and other expenses	1,306,299		1,437,802		(131,503)	(9.1%)
EPA set asides	5,419,913		5,122,840		297,073	5.8%
Total operating expenses	44,137,377		47,016,777		(2,879,400)	(6.1%)
Operating (loss) / income	(1,637,124)		540,436		(2,177,560)	(402.9%)
EPA capitalization grants	41,084,719		44,211,059		(3,126,340)	(7.1%)
Change in net position	39,447,595		44,751,495		(5,303,900)	(11.9%)
Beginning net position	672,275,554		627,524,059		44,751,495	7.1%
Net position – end of year	\$ 711,723,149	\$	672,275,554		39,447,595	5.9%

Management's Discussion and Analysis (Unaudited) Years ended December 31, 2017 and 2016

In 2016, the decrease in operating expenses is mainly attributed to a \$7.3 million dollar decrease in interest on bonds, offset by a \$3.4 million increase in loan principal forgiven funded and a \$1.6 million increase in grant administration.

- o Decrease in interest on bonds In the years subsequent to the year of issuance, a full year of interest is usually paid on new bonds, generally increasing interest on bonds. However, other factors such as decreasing bond interest due to normal amortization, and early defeasances/calls in current and previous years, contribute to a decrease in interest on bonds. The decrease in interest on bonds in 2016 is mainly attributed to the residual effect of the early defeasances of bonds in 2015 in the WRBP, the early defeasance of bonds related to the WPCRF 2016 refunding and the early defeasance of bonds related to the prepayment in the WRBP in 2016.
- Increase in grant administration Grant administration expenses are costs to run the SRF programs and are based on the amount of time spent administering the programs and timing of the reimbursement requests. In 2015, there was a \$1.0 million decrease in grant administration due to a delay in payments of those costs; those costs were paid in 2016 which accounts for the increase in 2016.
- o Increase in loan principal forgiven –The amount of principal forgiven and number of loans receiving principal forgiveness increased in 2016 as new and existing policies and procedures on fulfilling the principal forgiveness requirements related to the grants were implemented in 2015 and 2016.

The discussion below describes the changes to each of the three enterprise fund's summary schedule of changes in net position.

WATER OPERATIONS FUND

As shown in Schedule 6, \$8.7 million in total operating expenses exceeded \$6.5 million in operating revenues resulting in a \$2.2 million operating loss and a decrease in net position to \$51.3 million.

Water Operations Fund			L	S	chedule 6	
	Summary of	Cha	nges in Net Po	sitio	n as of Decen	nber 31
	2017		2016		Change	Pct Chg
Operating revenues:	 			-		
Interest on loans (including gain on prepayments)	\$ 6,055,557	\$	7,415,324	\$	(1,359,767)	(18.3%
Interest on investments	444,099		299,607		144,492	48.2%
Other	22,898		24,380		(1,482)	(6.1%
Total operating revenues	6,522,554		7,739,311		(1,216,757)	(15.7%
Operating expenses:						
Interest on bonds (including loss on extinquishments)	6,013,645		7,411,945		(1,398,300)	(18.9%
Bond issuance expense	34,308		55,426		(21,118)	(38.1%
Grants to localities-Authority funded	230,606		517,867		(287,261)	(55.5%
General, administrative, and other expenses	2,404,356		1,214,620		1,189,736	98.0%
Total operating expenses	8,682,915		9,199,858		(516,943)	(5.6%
Operating loss	 (2,160,361)		(1,460,547)		(699,814)	47.9%
Change in net position	(2,160,361)		(1,460,547)		(699,814)	47.9%
Beginning net position	 53,473,734		54,934,281		(1,460,547)	(2.7%
Net position – end of year	\$ 51,313,373	\$	53,473,734	\$	(2,160,361)	(4.0%

Management's Discussion and Analysis (Unaudited) Years ended December 31, 2017 and 2016

In 2017, the \$1.2 million decrease in operating revenue is mainly attributed to the decrease in interest on loans. The \$1.4 million decrease in interest on loans is related to prepayments that occurred in 2017 and 2016 and decreases from normal loan amortization.

The \$0.5 million decrease in operating expenses in 2017 is mainly attributed to the decrease in interest on bonds offset by an increase in general, administrative and other expenses. The \$1.4 million decrease in interest on bonds is related to the bond calls/defeasances that occurred in 2017 and 2016 and decreases from normal bond interest amortization and no new bond issuances in 2017, 2016 and 2015. The increase in general, administrative and other expenses is mainly related to a \$1.1 million increase in pension expense.

WATER POLLUTION CONTROL FUND

Schedule 7 shows that total operating revenues of \$18.6 million exceeded total operating expenses of \$16.4 million resulting in operating income of \$2.2 million.

Water Pollution Control Fund				S	chedule 7	
	Summary of	Chan	ges in Net Po	sitio	n as of Decem	ber 31
	2017		2016		Change	Pct Chg
Operating revenues:						
Interest on loans (including gain on prepayments)	\$ 7,971,756	\$	8,508,977	\$	(537,221)	(6.3%)
Interest on investments	4,440,603		4,962,471		(521,868)	(10.5%)
Administrative fee and other income	5,793,896		5,647,906		145,990	2.6%
EPA grants-administrative	376,343		131,798		244,545	185.5%
Total operating revenues	18,582,598		19,251,152		(668,554)	(3.5%)
Operating expenses:						
Interest on bonds (including loss on extinguishments)	9,679,297		11,116,572		(1,437,275)	(12.9%)
Grant administration	3,933,430		3,463,386		470,044	13.6%
Loan principal forgiven	2,705,502		2,568,051		137,451	5.4%
General, administrative, and other expenses	76,400		59,826		16,574	27.7%
Total operating expenses	16,394,629		17,207,835		(813,206)	(4.7%)
Operating income	2,187,969		2,043,317		144,652	7.1%
EPA capitalization grants	19,649,119		20,636,439		(987,320)	(4.8%)
Transfers in (out)	(177,190)		(190,565)		13,375	(7.0%)
Change in net position	21,659,898		22,489,191		(829,293)	(3.7%)
Net position – beginning of year	397,271,998		374,782,807		22,489,191	6.0%
Net position – end of year	\$ 418,931,896	\$	397,271,998	\$	21,659,898	5.5%

In 2017, operating income and EPA capitalization grants revenue of \$19.6 million were the main contributors to the \$21.7 million change in net position to \$418.9 million for the WPCRF.

The \$0.7 million decrease in operating revenues is mainly the result of the decreases in interest on loans and interest on investments. The decrease in interest on loans is mainly the result of normal interest amortization of loans and new loans financed with zero or reduced interest rate terms. Eleven of the 16 direct loans executed in 2017 and seven of the 12 new direct loans in 2016 received partial or full principal forgiveness and/or zero or reduced interest rate terms. The decrease in interest on investments is attributed to the residual effect of the liquidation of investments related to a refunding in 2016.

The \$0.8 million decrease in total operating expenses was primarily the result of the \$1.4 million decrease in interest on bonds. The decrease in interest on bonds can be attributed to decreases in interest from normal bond maturities and no new bond issuances.

Management's Discussion and Analysis (Unaudited) Years ended December 31, 2017 and 2016

EPA Capitalization Grant revenue totaled \$19.6 million. The \$1.0 million decrease in EPA capitalization grants revenue was mainly the result of a decrease in SRF grant funded payments to borrowers for requisitioned project costs.

DRINKING WATER FUND

As Schedule 8 shows, total operating revenues of \$14.6 million exceeded total operating expenses of \$13.9 million which resulted in total operating income of \$0.7 million. Operating income along with EPA capitalization grants revenue totaling \$10.2 million were the primary factors which resulted in an \$11.1 million increase in net position to \$272.1 million.

Drinking Water Fund					S	chedule 8			
	Summary of Changes in Net Position as of December 31								
		2017		2016		Change	Pct Chg		
Operating revenues:									
Interest on loans	\$	3,167,112	\$	3,267,218	\$	(100, 106)	(3.1%)		
Interest on investments		2,537,886		2,271,252		266,634	11.7%		
Administrative fee and other income		4,093,439		4,118,425		(24,986)	(0.6%)		
EPA grants		4,847,042		5,852,895		(1,005,853)	(17.2%)		
Total operating revenues		14,645,479		15,509,790		(864,311)	(5.6%)		
Operating expenses:									
Interest on bonds		4,702,994		5,077,639		(374,645)	(7.4%)		
Grant administration		2,279,474		2,353,595		(74,121)	(3.1%)		
Loan principal forgiven		2,604,015		4,846,392		(2,242,377)	(46.3%)		
General, administrative, and other expenses		58,669		32,145		26,524	82.5%		
EPA set asides		4,273,282		5,419,913		(1,146,631)	(21.2%)		
Total operating expenses		13,918,434		17,729,684		(3,811,250)	(21.5%)		
Operating income / (loss)		727,045		(2,219,894)		2,946,939	(132.8%)		
EPA capitalization grants		10,179,086		20,448,280		(10,269,194)	(50.2%)		
Transfers in (out)		177,190		190,565		(13,375)	(7.0%)		
Change in net position		11,083,321		18,418,951		(7,335,630)	(39.8%)		
Net position – beginning of year		260,977,417		242,558,466		18,418,951	7.6%		
Net position – end of year	\$	272,060,738	\$	260,977,417	\$	11,083,321	4.2%		

Total operating revenues decreased from 2016 by \$0.9 million mainly due to a \$1.0 million decrease in EPA grants. The decrease is attributed to the decrease in the amount of grant funds drawn for grant-funded administrative expenses.

The decrease in loan principal forgiven of \$2.2 million and a \$1.1 million decrease in EPA set asides contributed to the \$3.8 million decrease in total operating expenses. The decrease in loan principal forgiven is a result of the decrease in available principal forgiveness funding.

The decrease in capitalization grant revenue is the result of the decrease in available funds for grant funded project draws.

Management's Discussion and Analysis (Unaudited) Years ended December 31, 2017 and 2016

Economic Factors:

The demand for financing water and wastewater infrastructure projects is generally not affected by economic conditions. The primary factors that affect demand are:

- More stringent federal water quality standards often mandate the replacement of or upgrades to infrastructure.
- Colorado's population continues to increase, requiring plant expansions.
- The need to replace aging infrastructure is expanding.
- Low interest rates on municipal bonds issued by the Authority result in lower loan interest rates, especially those loans subsidized by the WPCRF and DWRF, thereby making project financing more affordable for local communities.
- If EPA capitalization grants continue to include conditions that mandate additional subsidies, such as principal forgiveness, the demand for loans will likely remain strong. However, loan principal forgiveness reduces future loan capacity for both the DWRF and WPCRF programs.

The Authority plans to continue subsidizing loan interest rates for borrowers in both the WPCRF and DWRF in 2018. All new direct and leveraged loans executed are "open" funded in that the source of the funding for each loan could be grant and/or reloan, that will be determined by available funds, on a draw by draw basis. It is anticipated that all loans will draw from available unliquidated grant funds until all grants are expended and then from reloan funds. Colorado's share of the 2018 Clean Water Revolving Fund grant allotment (for the WPCRF) and the Drinking Water Revolving Fund 2018 grant allotment is unknown at this time.

The disadvantaged community (DC) loan programs are explained in Note 1 of the Financial Statements. Both revolving fund programs strongly support assistance to small disadvantaged communities. As of December 31, 2017, 169 base program DC loans had been executed, 95 in the DWRF and 74 in the WPCRF, with original principal amounts of \$65.1 million and \$49.6 million, respectively. Executed DC loans receive full principal forgiveness or partial principal forgiveness with the remaining balance financed at zero or reduced interest rates. Administrative fees are not assessed on zero percent loans. The foregone loan interest and administrative fees reduce the funds available for new loans and to pay administrative expenses; however, the financial impact to the programs is currently deemed acceptable in light of the benefits to the disadvantaged communities. It is anticipated that approximately \$10.0 million in additional new direct loans will be funded in 2018 in each SRF program, including loans in each program receiving approximately \$1.5 million to \$2.3 million in partial or full principal forgiveness.

Recent changes in tax law resulting from the passing of the "Tax Cuts and Jobs Act of 2017" may have an impact on how the Authority issues bonds in the future. Nevertheless, for 2018, the Authority may be issuing up to approximately \$23.0 million in bonds to refund three DWRF bond issues and pass the savings on to seven borrowers whose loans are associated with the refunded bonds. In the process, one repurchase agreement investment associated with the refunded bonds may be liquidated and the anticipated savings could amount to approximately \$1.7 million. The Authority may also issue two new money bond issues; a DWRF issue for approximately \$7.0 million in the spring may fund approximately \$21.0 million in loans, and a WPCRF issue in the fall of 2018 for approximately \$15.0 million may fund approximately \$47.0 million in loans. The Authority continues to evaluate all outstanding bond issues for potential refunding opportunities in all programs.

Management's Discussion and Analysis (Unaudited) Years ended December 31, 2017 and 2016

The Authority continues to closely monitor the ratings of the counterparties of the remaining repurchase agreement investments (Repos) and the collateral that secures the Repos. As described in the Notes to the Financial Statements, the Authority will take appropriate action, as allowed under the terms of the agreements, if needed, to be reasonably assured that funds will be available when needed and/or that the ratings on the respective bonds are not lowered. The Authority continues to review its loan portfolio for the potential impact resulting from current economic conditions at the state and local level.

Requests for Information

This financial report was designed to provide a general overview for all those with an interest in the Authority's finances. Questions concerning any of the information provided in this report or requests for additional financial information should be addressed to:

Justin Noll, Controller Colorado Water Resources & Power Development Authority 1580 Logan Street, Suite 620 Denver, CO 80203-1942 THIS PAGE LEFT BLANK INTENTIONALLY

(A Component Unit of the State of Colorado) Statement of Net Position

Year Ended December 31, 2017

	Water		
Water	Pollution	Drinking	
Assets Operations	Control	Water	Totals
Current assets:	Control	Water	Totals
Cash and cash equivalents \$ 19.512,379 \$	126,019,294 \$	71,391,188 \$	216,922,861
Federal grants receivable	236,298	1,101,328	1,337,626
Investment income receivable 42,730	151,649	84,055	278,434
Loans receivable 4,679,582	39,213,104	26,212,366	70,105,052
Due from other funds 3,319,580	37,213,104	20,212,300	3,319,580
Accounts receivable – borrowers 2,349,080	5,057,622	2,398,484	9,805,186
Other assets 52,608	3,037,022	2,390,404	52,608
Restricted assets:	-	-	32,008
Cash and cash equivalents 10,228,274	28,165,221	17,554,216	55,947,711
Investments	5,401,605	5,663,386	11,064,991
Investment income receivable 14,780	274,551	192,883	482,214
Total current assets 40,199,013	204,519,344	124,597,906	369,316,263
Noncurrent assets:	204,319,344	124,397,900	309,310,203
Restricted assets:			
Cash and cash equivalents 10,616,845	19,515,049	19,245,753	49,377,647
Investments 10,010,045	48,545,834	39,448,571	87,994,405
Investment income receivable 2,706	556,687	487,611	1,047,004
Assets held for others 6,944,203	330,087	407,011	6,944,203
Advance receivable 7,966,573	-	-	7,966,573
Loans receivable 7,900,573	488 010 025	204 779 470	910,003,944
Water depletion rights – Animas-La Plata 900,378	488,919,025	304,778,479	910,003,944
Capital assets – equipment, net of	-	-	900,376
*			23.649
in the second se	-	-	- ,
Other assets 389,461 Total noncurrent assets 143,150,255	557 526 505	363,960,414	389,461 1,064,647,264
145,150,255	557,536,595		
Total assets 183,349,268 Deferred Outflows of Resources	762,055,939	488,558,320	1,433,963,527
T. 0. 11	2050455	120 107	0.455.444
Refunding costs 297,572	3,059,167	120,405	3,477,144
Pensions 2,503,092 Total deferred outflows of resources 2,800,664	2.050.167	120.405	2,503,092
	3,059,167	120,405	5,980,236
Liabilities			
Current liabilities:			
Project costs payable – direct loans	9,501,089	6,968,543	16,469,632
Project costs payable – leveraged loans 4,059,906	73,928,076	26,986,801	104,974,783
Bonds payable 4,180,000	22,325,000	13,600,000	40,105,000
Accrued interest payable 1,883,733	3,429,114	1,653,874	6,966,721
Accounts payable – borrowers 187,815	509,068	152,681	849,564
Accounts payable – other 1,169,614	-	71,908	1,241,522
Due to other funds	1,508,157	1,811,423	3,319,580
Other liabilities		14,671	14,671
Total current liabilities 11,481,068	111,200,504	51,259,901	173,941,473
Noncurrent liabilities:			
Project costs payable – direct loans	3,509,221		3,509,221
Project costs payable – leveraged loans	-	38,311,164	38,311,164
Bonds payable 109,010,000	221,715,000	119,555,000	450,280,000
Advance payable -	1,605,643	6,360,930	7,966,573
Debt service reserve deposit 6,891,979	-	-	6,891,979
Net pension liability 7,241,921	-	-	7,241,921
Other liabilities 189,300	8,013,558	1,104,581	9,307,439
Total noncurrent liabilities 123,333,200	234,843,422	165,331,675	523,508,297
Total liabilities 134,814,268	346,043,926	216,591,576	697,449,770
Deferred Inflows of Resources			
Refunding benefits	139,284	26,411	165,695
Pensions 22,291		<u> </u>	22,291
Total deferred inflows of resources 22,291	139,284	26,411	187,986
Net Position			
Net investment in capital assets 23,649	-	-	23,649
Restricted 18,319,201	418,931,896	270,310,774	707,561,871
Unrestricted 32,970,523		1,749,964	34,720,487
Total net position \$ <u>51,313,373</u> \$	418,931,896 \$	272,060,738 \$	742,306,007

(A Component Unit of the State of Colorado) Statement of Net Position

Year Ended December 31, 2016

Name				Water			
Carbon and cash equivalents			Water	Pollution		Drinking	
Current assets:	Assets		Operations	Control		O	Totals
Pederal grants receivable		_	Operations	Control		77 4101	Totals
Pederal grants receivable	Cash and cash equivalents	\$	26 275 405 \$	134 347 439 \$		71 034 910 \$	231 657 754
Loans receivable 6,77,969 37,147 192,259 190,060 46,075 190,060 190,06		Ψ	-		,		
Dais receivable 6,727.969 37,74.497 24,579.159 6,000.255 Accounts receivable borrowers 2,486.748 5,116.980 2,235.705 9,829.435 Accounts receivable borrowers 2,486.748 5,116.980 2,235.705 9,829.435 Accounts receivable borrowers 34,345 3,868 3.823 Accounts receivable 2,786 2,786 2,973.429 452.185 Accounts receivable 2,786 2,786 2,786 2,973.429 452.285 Accounts receivable 2,786 2,786 2,786 2,793.429 452.285 Accounts receivable 2,786 2,786 2,786 2,786 2,787 2,786 2,787			33 139	,			
Due from other funds	Loans receivable						
Accounts receivable			31,142,471		24,577,137		
New Part				5 116 080		2 235 705	
Cash and cash equivalents 5,196,340 33,084,043 14,871,049 53,151,342 Investments 2,786 5,647,602 2,973,429 8,621,031 Investments 2,786 276,138 173,359 452,283 Total current assets 45,756,987 216,386,195 118,578,475 380,721,657 Noncurrent assets 45,756,987 216,386,195 118,578,475 380,721,657 Cash and cash equivalents 13,680,351 34,257,545 8,162,924 55,100,820 Investments 1,558 628,860 517,569 90,99,90 Investment income receivable 1,558 628,860 517,560 5,715,000 Assets held for others 5,715,000 2,862 522,122,94 275,976,805 922,471,995 Loars receivable 1,158,616 2 2,225,976,805 922,471,995 Waster depletion rights – Animas-La Plata 1,188,616 2 2,257,976,805 922,471,995 Capital assets 448,248 448,248 448,248 448,248 448,248 448,248 448,24						2,233,703	
Cash and cash equivalents			34,343	3,000		-	36,213
Investments 2,76			5 106 240	22 094 042		14 971 040	52 151 422
Investment income receivable			5,190,540	· · · · · ·		* * * * * * * * * * * * * * * * * * *	
Total current assets 45,756,987 216,386,195 118,578,475 380,721,657			2.796			* * *	
Restricted assets: Cash and cash equivalents 13,680,351 34,257,545 8,162,024 56,100,820 Investments 1,588 628,860 517,565 1,479,833 Investment income receivable 8,976,773 -		_			_		
Restricted assets: Asset shed equivalents 13,680,351 34,257,545 8,162,924 55,100,309 Investments 1,588 628,860 517,565 1,147,883 Assets held for others 5,715,000 317,565 1,147,883 Assets held for others 8,767,73 - 5,715,000 Advance receivable 124,372,266 522,122,924 275,976,805 922,471,995 Water depletion rights - Animas-La Plata 1,158,616 522,122,924 275,976,805 922,471,995 Water depletion rights - Animas-La Plata 1,158,616 522,122,924 275,976,805 922,471,995 Water depletion rights - Animas-La Plata 1,158,616 522,122,924 275,976,805 922,471,995 Water depletion rights - Animas-La Plata 1,158,616 522,122,924 275,976,805 922,471,995 Water depletion rights - Animas-La Plata 1,158,616 522,122,924 275,976,805 922,471,995 Water depletion rights - Animas-La Plata 1,158,616 522,122,924 275,976,805 1,258,616 Other Land Carlian States 2,133,823 32,342,936		_	45,756,987	210,380,195	_	118,578,475	380,721,637
Cash and cash equivalents							
Investments			12 (00 251	24.255.545		0.152.024	5 < 100 020
Investment income receivable	<u> •</u>		13,680,351				
Assets held for others							
Advance receivable				628,860		517,565	
Cause receivable 124,372,266 522,122,924 275,976,805 922,471,995				-		-	
Mater depletion rights - Animas-La Platat 1,158,616 Capital assets - equipment, net of accumulated depreciation of \$126,287 33,699 -				-		-	
Capital assets – equipment, net of accumulated depreciation of \$126,287 33,699 — — 33,699 Other assets 448,248 — — 448,248 Total noncurrent assets 200,143,498 827,342,963 3448,347,266 1,475,834,318 Deferred Outflows of Resources Refunding costs 335,367 3,746,429 174,726 42,565,222 Pensions 778,702 — 174,726 5,035,224 Liabilities Current liabilities: Europeict costs payable – direct loans 250,333 15,732,081 19,959,872 35,942,286 Project costs payable – leveraged loans 4,692,123 76,190,486 20,816,180 101,698,789 10,900,000 21,685,000 12,825,000 40,700,000 Accrued interest payable – borrowers 92,103 234,450 86,793 413,346 4,692,123 76,190,486 20,816,180 101,698,789 100,000 4,771,888 7,400,900 4,602,123 76,190,486 20,816,180 10,196,878 4,700,900 4			124,372,266	522,122,924		275,976,805	922,471,995
accumulated depreciation of \$126,287 33,699 - - 33,699 Other assets 154,386,511 610,956,768 329,769,251 1,095,112,530 Total assets 200,143,498 827,342,963 448,248 1,475,834,187 Deferred Outflows of Resources 335,367 3,746,429 174,726 4,256,522 Pensions 778,702 174,726 4,256,522 Pensions 1,140,699 3,746,429 174,726 4,256,522 Pensions 778,702 174,726 5,035,224 Liabilities Current liabilities Current liabilities Project costs payable – direct loans 250,333 15,732,081 19,959,872 35,942,286 Project costs payable – direct loans 4,692,123 76,190,486 20,816,180 101,698,789 Bonds payable – other direct loans 2,005,812 3,623,248 1,771,888 7,400,948 Accounts payable – other druds 1,000 1,225,972 3,622,230 5,000,255 Other liabilities 2,000 <td></td> <td></td> <td>1,158,616</td> <td>-</td> <td></td> <td>-</td> <td>1,158,616</td>			1,158,616	-		-	1,158,616
Other assets 448,248 — 448,248 Total assets 154,386,511 610,956,768 329,769,251 1,095,112,530 Deferred Outflows of Resources Refunding costs 335,367 3,746,429 174,726 4,256,522 Pensions 778,702 - - 778,702 Total deferred outflows of resources 1,114,069 - - 778,702 Labilities - - - - 778,702 Project costs payable – direct loans 250,333 15,732,081 19,959,872 35,942,286 Project costs payable – leveraged loans 4,692,123 76,190,486 20,816,180 101,698,789 Bonds payable 6,190,000 21,685,000 12,825,000 40,700,000 Accounts payable – borrowers 92,103 234,450 86,793 413,346 Accounts payable – borrowers 92,103 234,550 86,793 417,25,567 Due to other funds 17,946,407 120,107,793 59,081,963 197,136,163 Oher Liabilities							
Total noncurrent assets	*		33,699	-		-	33,699
Total assets	Other assets	_	448,248	<u>-</u>		<u> </u>	
Refunding costs 335,367 3,746,429 174,726 4,256,522 Pensions 778,702 - - 778,702 Total deferred outflows of resources 1,114,069 3,746,429 174,726 5,035,224 Liabilities Current liabilities Project costs payable – direct loans 250,333 15,732,081 19,959,872 35,942,286 Project costs payable – leveraged loans 4,692,123 76,190,486 20,816,180 101,698,789 Bonds payable 6,190,000 21,685,000 12,825,000 40,700,000 Accrued interest payable – borrowers 2,005,812 3,632,248 1,771,888 7,400,948 Accounts payable – borrowers 92,103 234,450 86,793 413,346 Accounts payable – borrowers 92,103 334,50 86,793 413,346 Accounts payable – borrowers 92,103 3,485 86,793 413,346 Accounts payable – borrowers 92,103 3,000,000 88,531 6,222,30 1,225,972 1,227,972 1,22			154,386,511	610,956,768			1,095,112,530
Refunding costs 335,367 778,702 3,746,429 - 174,726 - 4,256,522 - Pensions Total deferred outflows of resources 1,114,069 3,746,429 174,726 5,035,224 Liabilities Current liabilities: Project costs payable – direct loans 250,333 15,732,081 19,959,872 35,942,286 Project costs payable – leveraged loans 4,692,123 76,190,486 20,816,180 101,698,789 Bonds payable – leveraged loans 4,692,123 76,190,486 20,816,180 101,698,789 Bonds payable – leveraged loans 4,692,123 3,623,248 1,771,888 7,400,90,000 Accounts payable – other 4,714,036 38,531 6,771,888 7,400,948 Accounts payable – other 4,714,036 38,531 6,793 413,346 Accounts payable – other funds 2 13,780,25 3,622,230 5,000,255 Other liabilities 17,946,407 120,107,793 59,081,963 197,136,163 Project costs payable – direct loans 2 3,000,000 2 8,03,232 <th< td=""><td>Total assets</td><td></td><td>200,143,498</td><td>827,342,963</td><td></td><td>448,347,726</td><td>1,475,834,187</td></th<>	Total assets		200,143,498	827,342,963		448,347,726	1,475,834,187
Pensions 778,702 - 778,702 778,702 Liabilities Current liabilities: Project costs payable – direct loans 250,333 15,732,081 19,959,872 35,942,286 Project costs payable – leveraged loans 4,692,123 76,190,486 20,816,180 101,698,789 Bonds payable 6,190,000 21,685,000 12,825,000 40,700,000 Accrued interest payable – borrowers 92,103 234,450 86,793 413,346 Accounts payable – other funds 4,714,036 38,531 - 4,752,567 Due to other funds 2,000 1,225,972 - 1,227,972 Total current liabilities 2,000 1,225,972 - 1,227,972 Project costs payable – direct loans - 3,000,000 - 3,000,000 Project costs payable – leveraged loans 2,199,057 54,166,428 2,803,232 59,168,717 Bonds payable 116,430,000 244,040,000 117,595,000 478,065,000 Advance payable – leveraged loans 2,19,057 54,66	Deferred Outflows of Resources						
Pensions 778,702 - 778,702 778,702 Liabilities Current liabilities: Project costs payable – direct loans 250,333 15,732,081 19,959,872 35,942,286 Project costs payable – leveraged loans 4,692,123 76,190,486 20,816,180 101,698,789 Bonds payable 6,190,000 21,685,000 12,825,000 40,700,000 Accrued interest payable – borrowers 92,103 234,450 86,793 413,346 Accounts payable – other funds 4,714,036 38,531 - 4,752,567 Due to other funds 2,000 1,225,972 - 1,227,972 Total current liabilities 2,000 1,225,972 - 1,227,972 Project costs payable – direct loans - 3,000,000 - 3,000,000 Project costs payable – leveraged loans 2,199,057 54,166,428 2,803,232 59,168,717 Bonds payable 116,430,000 244,040,000 117,595,000 478,065,000 Advance payable – leveraged loans 2,19,057 54,66	Refunding costs		335.367	3.746.429		174.726	4.256.522
Total deferred outflows of resources				-			
Current liabilities:		_		3 746 429	_	174 726	
Project costs payable - direct loans		_	1,114,007	3,740,427	_	174,720	3,033,224
Project costs payable – direct loans 250,333 15,732,081 19,959,872 35,942,286 Project costs payable – leveraged loans 4,692,123 76,190,486 20,816,180 101,698,789 Bonds payable 6,190,000 21,685,000 12,825,000 40,700,000 Accounts payable – borrowers 92,103 234,450 86,793 413,346 Accounts payable – other 4,714,036 38,531 6.2-2 4,752,567 Due to other funds - 1,378,025 3,622,230 5,000,255 Other liabilities 2,000 1,225,972 - 1,227,972 Total current liabilities 17,946,407 120,107,793 59,081,963 197,136,163 Noncurrent liabilities 2,000 1,225,972 - 1,227,972 Project costs payable – direct loans - 3,000,000 - 3,000,000 Project costs payable – leveraged loans 2,199,057 54,166,428 2,803,232 59,168,717 Bonds payable 6,881,700 - - 4,895,007 - - 6,881,700							
Project costs payable – leveraged loans 4,992,123 76,190,486 20,816,180 101,698,789 Bonds payable 6,190,000 21,685,000 12,825,000 40,700,000 Accrued interest payable 2,005,812 3,623,248 1,771,888 7,400,948 Accounts payable – other 4,714,036 38,531 - 4,752,567 Due to other funds - 1,378,025 3,622,230 5,000,255 Other liabilities 2,000 1,225,972 - 1,227,972 Total current liabilities 17,946,407 120,107,793 59,081,963 197,136,163 Noncurrent liabilities - 3,000,000 - 3,000,000 Project costs payable – direct loans - 3,000,000 - 3,000,000 Project costs payable – leveraged loans 2,199,057 54,166,428 2,803,232 59,168,717 Bonds payable 116,430,000 244,040,000 117,595,000 478,065,000 Advance payable - 2,484,643 6,492,130 8,976,773 Det greed inbilities 174,800<			250 222	15 722 001		10.050.070	25.042.206
Bonds payable 6,190,000 21,685,000 12,825,000 40,700,000 Accrued interest payable 2,005,812 3,623,248 1,771,888 7,400,948 Accounts payable – borrowers 92,103 234,450 86,793 413,346 Accounts payable – other 4,714,036 38,531 - 4,752,567 Due to other funds - 1,378,025 3,622,230 5,000,255 Other liabilities 2,000 1,225,972 - 1,227,972 Total current liabilities 17,946,407 120,107,793 59,081,963 197,136,163 Noncurrent liabilities - 3,000,000 - 3,000,000 Project costs payable – direct loans - 3,000,000 - - 3,000,000 Project costs payable – leveraged loans 2,199,057 54,166,428 2,803,232 59,168,717 Bonds payable 116,430,000 244,040,000 117,595,000 478,065,000 Advance payable 6,881,700 - - 6,881,700 Net pension liability 4,095,207							
Accrued interest payable 2,005,812 3,623,248 1,771,888 7,400,948 Accounts payable – borrowers 92,103 234,450 86,793 413,346 Accounts payable – other 4,714,036 38,531 - 4,752,567 Due to other funds - 1,378,025 3,622,230 5,000,255 Other liabilities 2,000 1,225,972 - 1,227,972 Total current liabilities 17,946,407 120,107,793 59,081,963 197,136,163 Noncurrent liabilities: - 3,000,000 - 3,000,000 Project costs payable – direct loans - 3,000,000 - 3,000,000 Project costs payable – leveraged loans 2,199,057 54,166,428 2,803,232 59,168,717 Bonds payable 116,430,000 244,040,000 117,595,000 478,065,000 Advance payable – leveraged loans - 2,484,643 6,492,130 8,976,773 Debt service reserve deposit 6,881,700 - - - 6,881,700 Net pension liability <t< td=""><td></td><td></td><td></td><td></td><td></td><td></td><td></td></t<>							
Accounts payable – borrowers 92,103 234,450 86,793 413,346 Accounts payable – other 4,714,036 38,531 - 4,752,567 Due to other funds 2,000 1,225,972 - 1,227,972 Total current liabilities 17,946,407 120,107,793 59,081,963 197,136,163 Noncurrent liabilities: 86,793 3,000,000 - 1,227,972 Project costs payable – direct loans - 3,000,000 - 3,000,000 Project costs payable – leveraged loans 2,199,057 54,166,428 2,803,232 59,168,717 Bonds payable 116,430,000 244,040,000 117,595,000 478,065,000 Advance payable - 2,484,643 6,492,130 8,976,773 Debt service reserve deposit 6,881,700 - - 6,881,700 Net pension liability 4,095,207 - - 4,095,207 Other liabilities 129,780,764 313,482,513 128,426,322 571,689,590 Total noncurrent liabilities 129,780,764 <							
Accounts payable – other 4,714,036 38,531 — 4,752,567 Due to other funds - 1,378,025 3,622,230 5,000,255 Other liabilities 2,000 1,225,972 - 1,227,972 Total current liabilities 17,946,407 120,107,793 59,081,963 197,136,163 Noncurrent liabilities - 3,000,000 - 3,000,000 Project costs payable – direct loans - 3,000,000 - 3,000,000 Project costs payable – leveraged loans 2,199,057 54,166,428 2,803,232 59,168,717 Bonds payable 116,430,000 244,040,000 117,595,000 478,065,000 Advance payable - 2,484,643 6,492,130 8,976,773 Debt service reserve deposit 6,881,700 - - - 6,881,700 Net pension liabilities 174,800 9,791,442 1,535,960 11,502,202 Total noncurrent liabilities 129,780,764 313,482,513 128,426,322 571,689,599 Total liabilities 147,7							
Due to other funds - 1,378,025 3,622,230 5,000,255 Other liabilities 2,000 1,225,972 - 1,227,972 Total current liabilities 17,946,407 120,107,793 59,081,963 197,136,163 Noncurrent liabilities: - 3,000,000 - 3,000,000 Project costs payable – direct loans 2,199,057 54,166,428 2,803,232 59,168,717 Bonds payable – leveraged loans 2,199,057 54,166,428 2,803,232 59,168,717 Bonds payable – leveraged loans 2,199,057 54,166,428 2,803,232 59,168,717 Bonds payable – leveraged loans 2,484,643 6,492,130 8,976,773 Debt service reserve deposit 6,881,700 - 2,484,643 6,492,130 8,976,773 Debt service reserve deposit 6,881,700 - - 2,484,643 6,492,130 8,976,773 Other liabilities 174,800 9,791,442 1,535,960 11,502,202 Total noncurrent liabilities 129,780,764 313,482,513 128,426,322 571,6						86,793	
Other liabilities 2.000 1,225,972 - 1,227,972 Total current liabilities 17,946,407 120,107,793 59,081,963 197,136,163 Noncurrent liabilities - 3,000,000 - 3,000,000 Project costs payable – direct loans 2,199,057 54,166,428 2,803,232 59,168,717 Bonds payable 116,430,000 244,040,000 117,595,000 478,065,000 Advance payable - 2,884,643 6,492,130 8,976,773 Debt service reserve deposit 6,881,700 - - 6,881,700 Net pension liability 4,095,207 - - 4,095,207 Other liabilities 174,800 9,791,442 1,535,960 11,502,202 Total noncurrent liabilities 129,780,764 313,482,513 128,426,322 571,689,599 Total diabilities - 227,088 36,750 263,838 Pensions - 227,088 36,750 320,500 Net Position - 227,088 36,750 320,500	1 7		4,714,036			-	
Total current liabilities 17,946,407 120,107,793 59,081,963 197,136,163			-			3,622,230	
Noncurrent liabilities: Project costs payable – direct loans - 3,000,000 - 3,000,000 Project costs payable – leveraged loans 2,199,057 54,166,428 2,803,232 59,168,717 Bonds payable 116,430,000 244,040,000 117,595,000 478,065,000 Advance payable - 2,484,643 6,492,130 8,976,773 Debt service reserve deposit 6,881,700 - - 6,881,700 Net pension liability 4,095,207 - - 4,095,207 Other liabilities 129,780,764 313,482,513 128,426,322 571,689,590 Total noncurrent liabilities 129,780,764 313,482,513 128,426,322 571,689,590 Deferred Inflows of Resources 147,727,171 433,590,306 187,508,285 768,825,762 Deferred Inflows of Resources 227,088 36,750 263,838 Pensions 56,662 227,088 36,750 320,500 Net Position Net investment in capital assets 33,699 - - - 33,699 <tr< td=""><td></td><td>_</td><td></td><td>1,225,972</td><td></td><td><u> </u></td><td></td></tr<>		_		1,225,972		<u> </u>	
Project costs payable – direct loans - 3,000,000 - 3,000,000 Project costs payable – leveraged loans 2,199,057 54,166,428 2,803,232 59,168,717 Bonds payable 116,430,000 244,040,000 117,595,000 478,065,000 Advance payable - 2,484,643 6,492,130 8,976,773 Debt service reserve deposit 6,881,700 - - 6,881,700 Net pension liability 4,095,207 - - 4,095,207 Other liabilities 174,800 9,791,442 1,535,960 11,502,202 Total noncurrent liabilities 129,780,764 313,482,513 128,426,322 571,689,599 Total liabilities 147,727,171 433,590,306 187,508,285 768,825,762 Deferred Inflows of Resources Refunding benefits - 227,088 36,750 263,838 Pensions 56,662 - - - 56,662 Total deferred inflows of resources 56,662 227,088 36,750 320,500		_	17,946,407	120,107,793		59,081,963	197,136,163
Project costs payable – leveraged loans 2,199,057 54,166,428 2,803,232 59,168,717 Bonds payable 116,430,000 244,040,000 117,595,000 478,065,000 Advance payable - 2,484,643 6,492,130 8,976,773 Debt service reserve deposit 6,881,700 - - 6,881,700 Net pension liability 4,095,207 - - 4,095,207 Other liabilities 174,800 9,791,442 1,535,960 11,502,202 Total noncurrent liabilities 129,780,764 313,482,513 128,426,322 571,689,599 Total liabilities 147,727,171 433,590,306 187,508,285 768,825,762 Deferred Inflows of Resources Refunding benefits - 227,088 36,750 263,838 Pensions 56,662 - - - 56,662 Total deferred inflows of resources 56,662 227,088 36,750 320,500 Net Position Net investment in capital assets 33,699 - - -							
Bonds payable 116,430,000 244,040,000 117,595,000 478,065,000 Advance payable - 2,484,643 6,492,130 8,976,773 Debt service reserve deposit 6,881,700 - - 6,881,700 Net pension liability 4,095,207 - - 4,095,207 Other liabilities 174,800 9,791,442 1,535,960 11,502,202 Total noncurrent liabilities 129,780,764 313,482,513 128,426,322 571,689,599 Total liabilities 147,727,171 433,590,306 187,508,285 768,825,762 Deferred Inflows of Resources - 227,088 36,750 263,838 Pensions 56,662 - - - 56,662 Total deferred inflows of resources 56,662 227,088 36,750 320,500 Net investment in capital assets 33,699 - - - 33,699 Restricted 12,844,072 397,271,998 259,284,686 669,400,756 Unrestricted 40,595,963 -			-	3,000,000		-	3,000,000
Advance payable - 2,484,643 6,492,130 8,976,773 Debt service reserve deposit 6,881,700 - - 6,881,700 Net pension liability 4,095,207 - - 4,095,207 Other liabilities 174,800 9,791,442 1,535,960 11,502,202 Total noncurrent liabilities 129,780,764 313,482,513 128,426,322 571,689,599 Total liabilities 147,727,171 433,590,306 187,508,285 768,825,762 Deferred Inflows of Resources - 227,088 36,750 263,838 Pensions 56,662 - - 56,662 Total deferred inflows of resources 56,662 227,088 36,750 320,500 Net Position Net investment in capital assets 33,699 - - 33,699 Restricted 12,844,072 397,271,998 259,284,686 669,400,756 Unrestricted 40,595,963 - 1,692,731 42,288,694			2,199,057	54,166,428		2,803,232	59,168,717
Debt service reserve deposit 6,881,700 - - 6,881,700 Net pension liability 4,095,207 - - 4,095,207 Other liabilities 174,800 9,791,442 1,535,960 11,502,202 Total noncurrent liabilities 129,780,764 313,482,513 128,426,322 571,689,599 Total liabilities 147,727,171 433,590,306 187,508,285 768,825,762 Deferred Inflows of Resources Refunding benefits - 227,088 36,750 263,838 Pensions 56,662 - - - 56,662 Total deferred inflows of resources 56,662 227,088 36,750 320,500 Net Position Net investment in capital assets 33,699 - - - 33,699 Restricted 12,844,072 397,271,998 259,284,686 669,400,756 Unrestricted 40,595,963 - 1,692,731 42,288,694	Bonds payable		116,430,000	244,040,000		117,595,000	478,065,000
Net pension liability 4,095,207 - 4,095,207 Other liabilities 174,800 9,791,442 1,535,960 11,502,202 Total noncurrent liabilities 129,780,764 313,482,513 128,426,322 571,689,599 Total liabilities 147,727,171 433,590,306 187,508,285 768,825,762 Deferred Inflows of Resources Refunding benefits - 227,088 36,750 263,838 Pensions 56,662 - - 56,662 Total deferred inflows of resources 56,662 227,088 36,750 320,500 Net Position - 56,662 227,088 36,750 320,500 Net investment in capital assets 33,699 - - - 33,699 Restricted 12,844,072 397,271,998 259,284,686 669,400,756 Unrestricted 40,595,963 - 1,692,731 42,288,694	Advance payable		· · · · -	2,484,643		6,492,130	8,976,773
Net pension liability 4,095,207 - - 4,095,207 Other liabilities 174,800 9,791,442 1,535,960 11,502,202 Total noncurrent liabilities 129,780,764 313,482,513 128,426,322 571,689,599 Total liabilities 147,727,171 433,590,306 187,508,285 768,825,762 Deferred Inflows of Resources Refunding benefits - 227,088 36,750 263,838 Pensions 56,662 - - - 56,662 Total deferred inflows of resources 56,662 227,088 36,750 320,500 Net Position Net investment in capital assets 33,699 - - - 33,699 Restricted 12,844,072 397,271,998 259,284,686 669,400,756 Unrestricted 40,595,963 - 1,692,731 42,288,694	Debt service reserve deposit		6,881,700	-		-	6,881,700
Other liabilities 174,800 9,791,442 1,535,960 11,502,202 Total noncurrent liabilities 129,780,764 313,482,513 128,426,322 571,689,599 Total liabilities 147,727,171 433,590,306 187,508,285 768,825,762 Deferred Inflows of Resources Refunding benefits - 227,088 36,750 263,838 Pensions 56,662 - - 56,662 Total deferred inflows of resources 56,662 227,088 36,750 320,500 Net Position Net investment in capital assets 33,699 - - - 33,699 Restricted 12,844,072 397,271,998 259,284,686 669,400,756 Unrestricted 40,595,963 - 1,692,731 42,288,694	Net pension liability			_		_	
Total noncurrent liabilities 129,780,764 313,482,513 128,426,322 571,689,599 Total liabilities 147,727,171 433,590,306 187,508,285 768,825,762 Deferred Inflows of Resources Refunding benefits - 227,088 36,750 263,838 Pensions 56,662 - - - 56,662 Total deferred inflows of resources 56,662 227,088 36,750 320,500 Net Position Net investment in capital assets 33,699 - - 33,699 Restricted 12,844,072 397,271,998 259,284,686 669,400,756 Unrestricted 40,595,963 - 1,692,731 42,288,694				9 791 442		1 535 960	
Total liabilities 147,727,171 433,590,306 187,508,285 768,825,762 Deferred Inflows of Resources Refunding benefits - 227,088 36,750 263,838 Pensions 56,662 56,662 56,662 327,088 36,750 320,500 Net Position Net investment in capital assets 33,699 33,699 33,699 33,699 33,699 669,400,756 40,595,963 1,692,731 42,288,694 42,288,694	Total noncurrent liabilities	_			_		
Deferred Inflows of Resources Refunding benefits - 227,088 36,750 263,838 Pensions 56,662 - - - 56,662 Total deferred inflows of resources 56,662 227,088 36,750 320,500 Net Position Net investment in capital assets 33,699 - - - 33,699 Restricted 12,844,072 397,271,998 259,284,686 669,400,756 Unrestricted 40,595,963 - 1,692,731 42,288,694	Total liabilities	_			_		
Refunding benefits - 227,088 36,750 263,838 Pensions 56,662 - - - 56,662 Total deferred inflows of resources 56,662 227,088 36,750 320,500 Net Position Net investment in capital assets 33,699 - - - 33,699 Restricted 12,844,072 397,271,998 259,284,686 669,400,756 Unrestricted 40,595,963 - 1,692,731 42,288,694		_	117,727,171	155,570,500	_	107,500,205	700,025,702
Pensions 56,662 - - - 56,662 Total deferred inflows of resources 56,662 227,088 36,750 320,500 Net Position Net investment in capital assets 33,699 - - - 33,699 Restricted 12,844,072 397,271,998 259,284,686 669,400,756 Unrestricted 40,595,963 - 1,692,731 42,288,694				227.000		26.750	262 929
Total deferred inflows of resources 56,662 227,088 36,750 320,500 Net Position Net investment in capital assets 33,699 - - - 33,699 Restricted 12,844,072 397,271,998 259,284,686 669,400,756 Unrestricted 40,595,963 - 1,692,731 42,288,694	e		56.662	227,088		36,/30	
Net Position 33,699 - - 33,699 Restricted 12,844,072 397,271,998 259,284,686 669,400,756 Unrestricted 40,595,963 - 1,692,731 42,288,694		_		227.000		26.750	
Net investment in capital assets 33,699 - - 33,699 Restricted 12,844,072 397,271,998 259,284,686 669,400,756 Unrestricted 40,595,963 - 1,692,731 42,288,694		_	56,662	227,088	_	36,750	320,500
Restricted 12,844,072 397,271,998 259,284,686 669,400,756 Unrestricted 40,595,963 - 1,692,731 42,288,694							
Unrestricted 40,595,963 - 1,692,731 42,288,694	*		33,699	-		-	
1,021,751			12,844,072	397,271,998		259,284,686	669,400,756
Total net position \$ 53,473,734 \$ 397,271,998 \$ 260,977,417 \$ 711,723,149	Unrestricted	_	40,595,963	-	_	1,692,731	42,288,694
	Total net position	\$	53,473,734 \$	397,271,998 \$	<u> </u>	260,977,417 \$	711,723,149

(A Component Unit of the State of Colorado) Statement of Revenues, Expenses and Changes in Net Position Year Ended December 31, 2017

		Water Operations	Water Pollution Control	Drinking Water	Totals
Operating revenues:	_				
Interest on loans (including gain on prepayments of \$2,145) Interest on investments Loan administrative fees EPA grants Other	\$	6,055,557 \$ 444,099 - 22,898	7,971,756 \$ 4,440,603 5,734,791 376,343 59,105	3,167,112 \$ 2,537,886 4,063,887 4,847,042 29,552	17,194,425 7,422,588 9,798,678 5,223,385 111,555
Total operating revenues	_	6,522,554	18,582,598	14,645,479	39,750,631
Operating expenses: Interest on bonds (including loss on extinguishment of \$24,480) Bond issuance expense Grant administration		6,013,645 34,308	9,679,297 - 3,933,430	4,702,994 - 2,279,474	20,395,936 34,308 6,212,904
Project expenses Grants to localities – Authority funded General and administrative EPA set asides Loan principal forgiven (includes \$5,198,370		194,329 230,606 2,208,569	- - -	4,273,282	194,329 230,606 2,208,569 4,273,282
under grant requirements) Other	_	1,458	2,705,502 76,400	2,604,015 58,669	5,310,975 135,069
Total operating expenses	_	8,682,915	16,394,629	13,918,434	38,995,978
Operating income (loss)		(2,160,361)	2,187,969	727,045	754,653
EPA capitalization grants		-	19,649,119	10,179,086	29,828,205
Transfers in (out)	_	<u> </u>	(177,190)	177,190	
Change in net position		(2,160,361)	21,659,898	11,083,321	30,582,858
Net position, beginning of year	_	53,473,734	397,271,998	260,977,417	711,723,149
Net position, end of year	\$_	51,313,373 \$	418,931,896 \$	272,060,738 \$	742,306,007

(A Component Unit of the State of Colorado) Statement of Revenues, Expenses and Changes in Net Position Year Ended December 31, 2016

		Water Operations	Water Pollution Control	Drinking Water	Totals
Operating revenues:	_				
Interest on loans (including gain on prepayments of \$698,134) Interest on investments Loan administrative fees EPA grants Other	\$	7,415,324 \$ 299,607 - 24,380	8,508,977 \$ 4,962,471 5,530,687 131,798 117,219	3,267,218 \$ 2,271,252 4,059,816 5,852,895 58,609	19,191,519 7,533,330 9,590,503 5,984,693 200,208
Total operating revenues	_	7,739,311	19,251,152	15,509,790	42,500,253
Operating expenses: Interest on bonds (including loss on					
extinguishment of \$811,715)		7,411,945	11,116,572	5,077,639	23,606,156
Bond issuance expense		55,426	- 2.462.206	- 2252 505	55,426
Grant administration		198,439	3,463,386	2,353,595	5,816,981 198,439
Project expenses Grants to localities – Authority funded		517,867	-	-	517,867
General and administrative		1,015,889	-	-	1,015,889
EPA set asides		-	_	5,419,913	5,419,913
Loan principal forgiven (includes \$7,327,873 under grant requirements) Other	_	292	2,568,051 59,826	4,846,392 32,145	7,414,735 91,971
Total operating expenses	_	9,199,858	17,207,835	17,729,684	44,137,377
Operating income (loss)		(1,460,547)	2,043,317	(2,219,894)	(1,637,124)
EPA capitalization grants		-	20,636,439	20,448,280	41,084,719
Transfers in (out)	_		(190,565)	190,565	_
Change in net position		(1,460,547)	22,489,191	18,418,951	39,447,595
Net position, beginning of year	_	54,934,281	374,782,807	242,558,466	672,275,554
Net position, end of year	\$_	53,473,734 \$	397,271,998 \$	260,977,417 \$	711,723,149

(A Component Unit of the State of Colorado) Statement of Cash Flows Year Ended December 31, 2017

	Water Operations	Water Pollution Control	Drinking Water	Totals
Cash flows from operating activities:			,	
Loan administrative fees received	- \$	5,634,320 \$	4,006,573 \$	9,640,893
Federal funds received	-	205,708	6,399,431	6,605,139
Miscellaneous cash received	22,898	59,105	29,552	111,555
Cash payments for salaries and related benefits	(627,160)	(573,428)	(468,893)	(1,669,481)
Cash payments to other state agencies for services	-	(2,888,193)	(1,680,878)	(4,569,071)
Cash payments to vendors	(2,246,582)	(360,566)	(6,255,222)	(8,862,370)
Cash payments to localities for grant programs	(230,606)	<u> </u>	<u> </u>	(230,606)
Net cash provided (used) by operating activities	(3,081,450)	2,076,946	2,030,563	1,026,059
Cash flows from noncapital financing activities:				
Proceeds from the sale of bonds	-	-	16,763,923	16,763,923
Refund from refunding bond escrow accounts	-	3,868	-	3,868
Deposits for option to purchase water depletion rights	258,238	-	-	258,238
Federal funds received		19,649,119	10,179,086	29,828,205
Principal paid on bonds	(9,430,000)	(21,685,000)	(12,825,000)	(43,940,000)
Deposits to debt service reserve	10,279	-	-	10,279
Interest paid on bonds (including extinguishments)	(6,073,449)	(11,049,238)	(5,254,540)	(22,377,227)
Assets held for others	(1,249,827)	-	-	(1,249,827)
Cash payment for bond issuance costs		(79,752)	(140,050)	(219,802)
Net cash provided (used) by noncapital				
financing activities	(16,484,759)	(13,161,003)	8,723,419	(20,922,343)
Cash flows from investing activities:				
Proceeds from sales or maturities of investments	-	5,647,602	2,973,429	8,621,031
Interest received on investments	591,461	4,313,473	2,648,100	7,553,034
Interest received on loans (including prepayments)	6,193,234	8,131,585	3,061,648	17,386,467
Principal repayments from localities on loans	9,969,802	38,523,247	27,856,268	76,349,317
Cash received from (paid to) other accounts	1,010,200	(1,056,190)	45,990	-
Cash disbursed to localities for loans	(2,938,656)	(71,646,066)	(33,217,143)	(107,801,865)
Cash payment for arbitrage rebate	- (5.4.420)	(819,057)	-	(819,057)
Cash payments of interest to borrowers	(54,430)	<u> </u>	<u>-</u>	(54,430)
Net cash provided (used) by investing activities	14,771,611	(16,905,406)	3,368,292	1,234,497
Net increase (decrease) in cash and cash equivalents	(4,794,598)	(27,989,463)	14,122,274	(18,661,787)
Cash and cash equivalents, beginning of year	45,152,096	201,689,027	94,068,883	340,910,006

(continued)

Cash and cash equivalents, end of year

(A Component Unit of the State of Colorado) Statement of Cash Flows

Year Ended December 31, 2017

		Water	Water Pollution	Drinking	
		Operations	Control	Water	Totals
Reconciliation of cash and cash equivalents to statement of net position	_	Operations	Control	Water	Totals
Unrestricted cash and cash equivalents Current restricted cash and cash equivalents	\$	19,512,379 \$ 10,228,274	126,019,294 \$ 28,165,221	71,391,188 \$ 17,554,216	216,922,861 55,947,711
Noncurrent restricted cash and cash equivalents Total cash and cash equivalents	\$	10,616,845 40.357,498 \$	19,515,049 173,699,564 \$	19,245,753 108.191.157 \$	49,377,647 322.248.219
Reconciliation of operating income (loss) to net cash provided (used) by operating activities:					
Operating income (loss) Adjustments to reconcile operating income (loss) to net cash provided (used) by operating activities:	\$	(2,160,361) \$	2,187,969 \$	727,045 \$	754,653
Depreciation expense Accrued sick leave expense		10,050 14,500	- -	-	10,050 14,500
Interest on bonds (including extinguishments) Interest on loans (including prepayments) Interest on investments		6,013,645 (6,055,557) (444,099)	9,679,297 (7,971,756) (4,440,603)	4,702,994 (3,167,112) (2,537,886)	20,395,936 (17,194,425) (7,422,588)
Loan principal forgiven Bond issuance expense		1,458 34,308	2,705,502	2,604,015	5,310,975 34,308
Change in assets, deferred outflows, liabilities and deferred inflows: Due from other funds		1 501 005			
Accounts receivable – borrowers Federal grant receivables		1,681,336	(100,470) (170,636)	(57,315) 1,552,389	1,681,336 (157,785) 1,381,753
Other assets Deferred outflows – pension		(18,262) (1,724,390)		-	(18,262) (1,724,390)
Deferred inflows – pension Net pension liability Accounts payable – other		(34,370) 3,146,714 (3,546,422)	- - -	56,350	(34,370) 3,146,714 (3,490,072)
Due to other funds Net cash provided (used) by	_	-	187,643	(1,849,917)	(1,662,274)
operating activities	\$=	(3.081.450) \$	2.076.946 \$	2.030.563 \$	1.026.059
Supplemental cash flows information Noncash investing activities					
Loans receivable issued related to projects payable Principal forgiveness/reductions on loans Noncash noncapital financing activities	\$	- \$ 144,409	9,495,457 \$ 2,705,502	61,088,438 \$ 2,797,290	70,583,895 5,647,201
Amortization of deferred amount from refunding Amortization of refunding liability		37,795	599,457 1,775,265	43,981 477,513	681,233 2,252,778
Amortization of prepaid bond insurance Underwriter's discount paid from bond proceeds Other		34,308 - -	- 16,952	30,405 54,669	34,308 30,405 71,621

(A Component Unit of the State of Colorado) Statement of Cash Flows Year Ended December 31, 2016

		Water Operations	Water Pollution Control	Drinking Water	Totals
Cash flows from operating activities: Loan administrative fees received Federal funds received Miscellaneous cash received Cash payments for salaries and related benefits Cash payments to other state agencies for services Cash payments to vendors Cash payments to localities for grant programs Cash payments for other operating expenses	\$	- \$ 24,380 (652,574) - (382,613) (517,867) (119,853)	5,510,788 \$ 302,845 117,219 (549,063) (2,127,461) (418,046)	4,082,246 \$ 6,043,193 58,609 (402,977) (1,254,434) (5,463,898)	9,593,034 6,346,038 200,208 (1,604,614) (3,381,895) (6,264,557) (517,867) (119,853)
Net cash provided (used) by operating activities	_	(1,648,527)	2,836,282	3,062,739	4,250,494
Cash flows from noncapital financing activities: Proceeds from the sale of bonds Deposits to refunding bond escrow accounts Deposits for option to purchase water depletion rights Federal funds received Principal paid on bonds Reduction in debt service reserve Interest paid on bonds (including extinguishments) Assets held for others Cash payment for bond issuance costs	_	102,428 - (14,700,000) (576,900) (7,425,757) (585,000)	72,752,078 (48,822,723) - 20,636,439 (66,125,000) - (13,111,885) - (551,243)	20,448,280 (12,515,000) (5,813,954)	72,752,078 (48,822,723) 102,428 41,084,719 (93,340,000) (576,900) (26,351,596) (585,000) (551,243)
Net cash provided (used) by noncapital financing activities	_	(23,185,229)	(35,222,334)	2,119,326	(56,288,237)
Cash flows from capital and related financing activities: Purchase of capital assets	_	(22,514)	<u>-</u> _		(22,514)
Cash flows from investing activities: Proceeds from sales or maturities of investments Interest received on investments Interest received on loans (including prepayments) Principal repayments from localities on loans Cash received from (paid to) other accounts Purchase of investments Cash disbursed to localities for loans Cash payment for arbitrage rebate Cash payments of interest to borrowers Net cash provided (used) by investing activities Net increase (decrease) in cash and cash equivalents	<u>-</u>	341,059 7,569,733 15,150,613 12,781,870 (11,749) (7,448,066) (30,792) 28,352,668 3,496,398	47,954,156 9,588,195 8,937,073 49,804,279 (6,053,165) - (38,386,128) (3,184,422) - 68,659,988 36,273,936	3,102,401 2,358,961 3,487,724 24,523,729 (6,728,705) (51,706,683) (455,871) (25,418,444) (20,236,379)	51,056,557 12,288,215 19,994,530 89,478,621 (11,749) (97,540,877) (3,640,293) (30,792) 71,594,212
Cash and cash equivalents, beginning of year	_	41,655,698	165,415,091	114,305,262	321,376,051
Cash and cash equivalents, end of year	\$_	45.152.096 \$	201.689.027 \$	94.068.883 \$	340.910.006

(continued)

(A Component Unit of the State of Colorado) Statement of Cash Flows

Year Ended December 31, 2016

		Water	Pollution	Drinking	
		Operations	Control	Water	Totals
Reconciliation of cash and cash equivalents to statement	_				,
of net position					
Unrestricted cash and cash equivalents	\$	26,275,405 \$	134,347,439 \$	71,034,910 \$	231,657,754
Current restricted cash and cash equivalents Noncurrent restricted cash and cash equivalents		5,196,340 13,680,351	33,084,043 34,257,545	14,871,049 8,162,924	53,151,432
Total cash and cash equivalents	φ_	45.152.096 \$	201.689.027 \$	94.068.883 \$	56,100,820 340,910,006
Total cash and cash equivalents	Ψ=	43.132.030 \$	201.089.021 \$	94.008.883	340.910.000
Reconciliation of operating income (loss) to net cash					
provided (used) by operating activities:					
Operating income (loss)	\$	(1,460,547) \$	2,043,317 \$	(2,219,894) \$	(1,637,124)
Adjustments to reconcile operating income (loss) to					
net cash provided (used) by operating activities:					
Depreciation expense		9,538	-	-	9,538
Accrued sick leave expense		18,600	11 116 570	- 077 (20	18,600
Interest on bonds (including extinguishments)		7,411,945	11,116,572	5,077,639	23,606,156
Interest on loans (including prepayments) Interest on investments		(7,415,324) (299,607)	(8,508,977) (4,962,471)	(3,267,218) (2,271,252)	(19,191,519) (7,533,330)
Loan principal forgiven		(299,007)	2,568,051	4,846,392	7,414,735
Bond issuance expense		55,426	2,300,031	-,0-0,372	55,426
Change in assets, deferred outflows, liabilities		33,420			33,420
Change in assets, deferred outflows, liabilities and deferred inflows:					
Due from other funds		(1,171,158)	-	-	(1,171,158)
Accounts receivable – borrowers		-	(19,899)	22,430	2,531
Federal grant receivables		-	171,047	190,298	361,345
Loan receivables		(119,853)	-	-	(119,853)
Other assets		7,627	-	-	7,627
Deferred outflows – pension Deferred inflows – pension		(523,820)	-	-	(523,820)
Net pension liability		39,091	-	-	39,091
Accounts payable – other		762,458	-	-	762,458 1,036,805
Due to other funds		1,036,805	428.642	684.344	1,112,986
Net cash provided (used) by	_		420,042	004,344	1,112,900
operating activities	\$_	(1.648.527) \$	2.836.282 \$	3.062.739 \$	4.250.494
Supplemental cash flows information					
Noncash investing activities					
Loans receivable issued related to projects payable	\$	895,249 \$	116.646.704 \$	12.906.400 \$	130.448.353
Principal forgiveness/reductions on loans	Ψ	292	3,130,663	6,502,626	9,633,581
Noncash noncapital financing activities			-,,	-,- ,- ,-	.,,
Amortization of deferred amount from refunding		42,592	646,294	57,912	746,798
Amortization of refunding liability		-	1,609,325	613,497	2,222,822
Amortization of prepaid bond insurance		55,426	-	-	55,426
Underwriter's discount paid from bond proceeds		-	215,344	-	215,344
Deferred loss on refunding		-	1,666,673	-	1,666,673
Other		61,210	45,305	-	45,305 61,210
Loss on prepayment relating to prepaid bond insurance		01,210	-	-	01,210

THIS PAGE LEFT BLANK INTENTIONALLY

Note 1: Organization

Colorado Water Resources and Power Development Authority (the Authority) is a political subdivision of the State of Colorado (the State) established pursuant to the Colorado Water Resources and Power Development Act, Title 37, Article 95 of the Colorado Revised Statutes, as amended. The Authority is governed by a nine-member Board of Directors (the Board) who are appointed by the Governor of the State of Colorado with consent of the Colorado State Senate.

Reporting Entity

The Authority follows the Governmental Accounting Standards Board (GASB) accounting pronouncements that provide guidance for determining which governmental activities, organizations, and functions should be included within the financial reporting entity. GASB pronouncements set forth the financial accountability of a governmental organization's governing body as the basic criterion for including a possible governmental component unit in a primary government's financial reporting entity. Financial accountability includes, but is not limited to, appointment of a voting majority of the organization's governing body, ability to impose its will on the organization, or a potential for the organization to provide specific financial benefits or burdens and fiscal dependency.

The Authority is not financially accountable for any other organization. Under current GASB pronouncements, the Authority has been determined to be a component unit of the State of Colorado (the primary government). As such, the Authority's financial statements are included in the basic financial statements issued by the State.

The Authority was created to initiate, acquire, construct, maintain, repair, and operate, or cause to be operated, projects for the protection, preservation, conservation, upgrading, development, and utilization of the water resources of the State. The Authority is authorized to issue bonds, notes or other obligations which constitute its debt and not debt of the State.

Water Operations Enterprise Fund

One of the activities of the Water Operations Enterprise Fund is to administer the Small Water Resources Projects Program (SWRP). Although the Authority is statutorily authorized to finance individual water resources project loans up to \$500 million, the SWRP is currently limited by contract to \$150 million of total outstanding debt (excluding refunding bonds). All costs of project development may be financed through the SWRP.

Pursuant to the SWRP, proceeds of the bonds issued by the Authority are to be used to fund loans to local governmental agencies. Each local government evidences its obligations under its loan agreement by the issuance to the Authority of a governmental agency bond which is to be secured by a pledge of a specific revenue source or by a general obligation pledge. The repayments pursuant to the loan agreements by the local governmental agencies participating in the SWRP are structured to provide amounts sufficient to pay the principal and interest on the bonds issued by the Authority. The SWRP Debt Service Reserve Fund (DSRF) for the bonds issued by the Authority is funded by the Authority from available monies of the Authority. The principal and interest on the bonds issued by the Authority have been insured as to repayment to the bondholders.

In addition to the SWRP, in 1998, the Authority established the Water Revenue Bonds Program (WRBP) as part of the Water Operations Enterprise Fund. The WRBP was created to fund those projects that cannot be approved under the SWRP and are not eligible for funding or there is insufficient loan capacity under the Drinking Water Revolving Fund (DWRF) or the Water Pollution Control Revolving Fund

(WPCRF), two other funds administered by the Authority. The Authority is authorized to finance individual water resources project loans of \$500 million or less without approval from the State legislature. All costs of project development may be financed through the WRBP. Each local government evidences its obligations under its loan agreement by the issuance to the Authority of a governmental agency bond, which is secured by a pledge of a specific revenue source or by a general obligation pledge. The repayments, pursuant to the loan agreements by the local governmental agencies, are sufficient to pay the principal and interest on the bonds issued by the Authority. During the construction period, investment interest earned in the borrowers' project accounts may be requisitioned for project costs or to decrease loan interest payable to the Authority. Therefore, the Authority records investment interest as a liability in the accounts payable – borrowers account in the statements of net position.

During 2008, two new loan programs were created in the Water Operations Fund. Senate Bill 08-221 was enacted and authorized the Authority to issue bonds within the Watershed Protection and Forest Health Projects Program (WPFHP). Issued bonds are limited to a maximum of \$50 million and the proceeds would be used to fund loans to local governments. The loans will be made for approved projects, subject to the terms specified in the Federal Clean Water Act of 1987 (the Act). One of the primary purposes for the program is to mitigate the effects of the pine bark beetle infestation in Colorado forests. The program was on schedule to sunset in July 2013, but was extended by the legislature for another 10 years. In June 2008, the Authority's Board of Directors approved a Small Hydro Loan Program (SHLP) that was implemented in 2009. Loans for this program will be funded from unrestricted Authority cash and are limited to a maximum of \$2 million per borrower, up to a combined total of \$10 million. The maximum loan term is 20 years with an interest rate of 2%. In 2017, the maximum loan amount per borrower was increased to \$5 million and the loan term was increased to 30 years. The program was also changed to a revolving fund where loan repayments stay within the SHLP program.

Animas-La Plata Project

In a 2001 contract with the Animas-La Plata Water Conservancy District (the District), the Authority agreed to fund the District's payment of the non-tribal water capital obligation of the reconfigured Animas-La Plata Project in exchange for the District's 2,600 ac-ft of average annual depletion allocation. As a result of this agreement, the Authority entered into a Funding Agreement and Repayment Contract with the United States Bureau of Reclamation (the Bureau), to fund this upfront capital obligation. The Authority made construction progress payments to the Bureau for the construction of Animas-La Plata Project facilities. As of December 31, 2013, the Ridges Basin Dam is complete and the Lake Nighthorse Reservoir has been filled to capacity. The payments are capitalized as water depletion rights on the statements of net position.

In 2005, the District agreed to purchase 700 ac-ft of average annual depletion and provided earnest money deposit of \$90,453 and the City of Durango executed an agreement with the Authority giving the City of Durango the option to purchase 1,900 ac-ft of average annual depletion and provided an option payment of \$1,051,175. Both entities executed contracts in 2013.

Water Pollution Control Enterprise Fund

The Water Pollution Control Enterprise Fund includes the operations of the WPCRF, also known as the State Revolving Fund, and the Nonrevolving Fund. The Nonrevolving Fund accounts for administrative grant proceeds, loan administrative fees, and state match not drawn for projects.

The WPCRF was created by State statute (CRS 37-98-107.6) in response to the mandate from the Act. The Authority was authorized statutorily to implement the revolving loan portion of the Act. The

WPCRF was established for the purpose of financing loans to local governmental agencies for the construction of publicly-owned wastewater treatment projects and nonpoint source projects that meet specified eligibility requirements and that are placed on the *Water Pollution Control Revolving Fund Project Eligibility List* established in accordance with State statute. The statutes also authorize the Authority to issue bonds for such purposes and to designate assets in the WPCRF that may be pledged and assigned as security for payment of such bonds.

Pursuant to statutes, with the written consent of the Colorado Department of Public Health and Environment, the Authority is authorized, on behalf of the State, to execute all operating agreements and capitalization grant agreements with the United States Environmental Protection Agency (EPA). The Authority, the Water Quality Control Division of the Colorado Department of Public Health and Environment (WQCD), and the Division of Local Government of the Colorado Department of Local Affairs (DOLA) have entered into a Memorandum of Agreement under which each has agreed to assume specified responsibilities in connection with the operation of the WPCRF. In 2017 and 2016, the Authority incurred expenses for the two agencies totaling \$3,107,076 and \$2,464,730, respectively, in accordance with the agreement.

The WPCRF is capitalized by grants awarded by the EPA. Matching funds are provided by the Authority or its borrowers. In order to receive capitalization grants, matching funds must be provided in a ratio of \$1 of state match for every \$5 of capitalization grants. Administrative expense reimbursements funded by EPA capitalization grants are limited to a percentage (5/6th of 4%) of the capitalization grants. The grants contain conditions that include (1) a minimum percentage of the grant award be used for providing grants, negative interest rate loans or principal forgiveness, (2) a requirement that Davis-Bacon Act provisions be applied to the grant expenditures and (3) minimum percentages of the grants are required to be expended on "green" infrastructure. The grants also contain the condition requiring borrowers to abide by the American Iron and Steel provision.

The Authority issues bonds to provide loans to local governmental entities, either individually or in pools. Loans to borrowers may be provided from federal grants, bond proceeds and reloan funds (recycled grant funds). The matching requirement for the federal grants is provided by the Authority in the form of cash.

The Authority may use the reserve fund model or a cash flow model when financing leveraged loans depending on economic conditions at the time of bond issuance. With the reserve fund model, bonds are issued in an amount that equals the leveraged and the allocated grant portions of the loan and deposited to the borrower's project account. In addition, an amount equal to the required state match portion of the loan is deposited to the borrower's project account. When payments are made to the borrower for requisitioned project costs, the grant portion of the requisition is drawn from the EPA and paid to the borrower along with proportional bond proceeds and state match funds from the project account. At the same time, an amount of bond proceeds equal to the grant portion of the requisition is transferred to the DSRF to provide for the debt service reserve requirements. The balance in the DSRF is reduced annually by scheduled transfers to the reloan account (deallocation) as the debt service requirements change as bonds are paid. Reloan (recycled SRF proceeds) funds can replace the grant/state match portion of the loan. Investment interest earned in the project and matching account is applied as credits against the borrower's loan interest and principal (providing the subsidy to the borrower). With the cash flow model, bonds are issued only in the amount of the leveraged portion of the loan and deposited to the borrower's project account. The grant portion of the loan is drawn from the EPA, and along with the required proportional share of state match, are deposited to the borrower's project on a requisition basis and paid to the borrower along with the proportional leveraged portion of the requisition. The DSRF is fully funded from reloan funds at the execution of the bond issue and remains in the account until the requirement changes or full maturity of the bonds, at which time, it is transferred back to the reloan account. In the

cash flow model, the subsidy to the borrower is provided by the sizing of the bond issuance to the grant/state match or reloan portion of the loan.

Each local governmental agency evidences its obligation to the Authority under its loan agreement by the issuance to the Authority of a governmental agency bond, which is secured by a pledge of a specific revenue source or by a general obligation pledge. The loan repayments made by the local governmental agencies pursuant to direct loan agreements are structured, in the aggregate, to provide amounts sufficient to repay the Authority principal and stated interest (which may include an administrative surcharge). The loan repayments made by the local governmental agencies pursuant to leveraged loan agreements are structured, in the aggregate, to provide amounts sufficient to repay principal, premium (if any) and interest (less certain expected investment earnings) on the bonds issued by the Authority for the leveraged loans, as well as cash advances or bonds issued to provide the state matching requirements (if needed), and an administrative surcharge.

Loans are made at or below market interest rates (at terms generally not exceeding 20 years plus the construction period) with principal and interest payments commencing no later than one year after completion of the borrowers' project. During 2005, the Board approved a Disadvantaged Community Loan Program, whereby local governmental entities, with populations of 5,000 or less, may receive loans up to \$2.5 million for a term of 20 years. This program became effective January 1, 2006. These loans carry a 0% interest rate if the community's median household income is less than or equal to 60% of the State's median household income, and an interest rate of 50% of the approved direct loan rate if the community's median household income is 61% to 80% of the State's median household income. In 2014, the Board changed the population definition of a disadvantaged community to 10,000 or less. Also in 2014, the Water Resources and Reform Development Act (WRRDA) allowed for a Disadvantaged Community Loan to extend out to a 30-year term. The Board approved a 0% interest rate on American Recovery and Reinvestment Act of 2009 (ARRA) loans with remaining principal balances after any application of principal forgiveness.

Drinking Water Enterprise Fund

Drinking Water Revolving Fund

The Drinking Water Enterprise Fund includes the operations of the DWRF, also known as the State Revolving Fund, and the Nonrevolving Fund. The Nonrevolving Fund accounts for Safe Drinking Water set asides, including administrative grant proceeds, state direct loan program and loan administrative fees.

The DWRF was created by State statute (CRS 37-95-107.8) in 1995, in anticipation of the reauthorization of the federal Safe Drinking Water Act (SDWA). The SDWA was reauthorized in 1996 with a state revolving fund loan program. The DWRF was established to provide assistance to governmental agencies for projects that appear on the *Drinking Water Revolving Fund Project Eligibility List* (the List). The List, established in accordance with State statute, consists of new or existing water management facilities that extend, protect, improve, or replace domestic drinking water supplies in the State of Colorado and for any other means specified in the SDWA. The statutes also authorize the Authority to issue bonds for such purposes and to designate assets in the DWRF that may be pledged and assigned as security for payment of such bonds.

Pursuant to statutes, with the written consent of the Colorado Department of Public Health and Environment, the Authority is authorized, on behalf of the State, to execute all operating agreements and capitalization grant agreements with the EPA. The Authority, the WQCD and DOLA have entered into a Memorandum of Agreement under which each has agreed to assume specified responsibilities in connection with the operation of the DWRF. In 2017 and 2016, the Authority incurred expenses for the

two agencies totaling \$5,794,100 and \$7,075,116, respectively, in accordance with the agreement, which includes set asides paid to the WQCD as discussed below.

The DWRF is capitalized by grants awarded by the EPA. Matching funds are provided by the Authority. In order to receive capitalization grants, matching funds must be provided in a ratio of \$1 of state match for every \$5 of total capitalization grants. Administrative expense reimbursements funded by EPA capitalization grants are limited to a percentage (4%) of the capitalization grants. The grants contain conditions that include (1) a minimum of percentage of the grant award be used for providing grants, negative interest rate loans or principal forgiveness and (2) a requirement that Davis-Bacon Act provisions be applied to the grant expenditures. The grants also contain the condition requiring borrowers to use American Iron and Steel.

The Authority issues bonds to provide loans to local governmental agencies, either individually or in pools. Loans/grants to borrowers may be provided from federal grants, bond proceeds, reloan funds and state funds. The matching requirement for the federal grants is provided by the Authority in the form of cash.

The Authority may use the reserve fund model or a cash flow model when financing leveraged loans depending on economic conditions at time of bond issuance. With the reserve fund model, bonds are issued in an amount that equals the leveraged and the allocated grant portions of the loan and deposited to the borrower's project account. In addition, an amount equal to the required state match portion of the loan is deposited to the borrower's project account. When payments are made to the borrower for requisitioned project costs, the grant portion of the requisition is drawn from the EPA and paid to the borrower along with proportional bond proceeds and state match funds from the project account. At the same time, an amount of bond proceeds equal to the grant portion of the requisition is transferred to the DSRF to provide for the debt service reserve requirements. The balance in the DSRF is reduced annually by scheduled transfers to the reloan account (deallocation) as the debt service requirements change as bonds are paid. Reloan (recycled State Revolving Fund (SRF) proceeds) funds can replace the grant/state match portion of the loan. Investment interest earned in the project and matching account is applied as credits against the borrower's loan interest and principal (providing the subsidy to the borrower). With the cash flow model, bonds are issued only in the amount of the leveraged portion of the loan and deposited to the borrower's project account. The grant portion of the loan is drawn from the EPA, and along with the required proportional share of state match, are deposited to the borrower's project on a requisition basis and paid to the borrower along with the proportional leveraged portion of the requisition. The DSRF is fully funded from reloan funds at the execution of the bond issue and remains in the account until the requirement changes or full maturity of the bonds, at which time, it is transferred back to the reloan account. In the cash flow model, the subsidy to the borrower is provided by the sizing of the bond issuance to the grant/state match or reloan portion of the loan.

Each local governmental agency evidences its obligation to the Authority under its loan agreement by the issuance to the Authority of a governmental agency bond, which is secured by a pledge of a specific revenue source or by a general obligation pledge. The loan repayments made by the local governmental agencies pursuant to direct loan agreements are structured, in the aggregate, to provide amounts sufficient to repay the Authority principal and stated interest (which may include an administrative surcharge). The loan repayments made by the local governmental agencies pursuant to leveraged loan agreements are structured, in the aggregate, to provide amounts sufficient to repay principal, premium (if any) and interest (less certain expected investment earnings) on the bonds issued by the Authority for the leveraged loans, as well as cash advances or bonds issued to provide the state matching requirements (if needed), and an administrative surcharge.

Loans are made at or below market interest rates (at terms generally not exceeding 20 years plus the construction period) with principal and interest payments commencing no later than one year after completion of the borrowers' project(s). During 2005, the Board approved a Disadvantaged Community Loan Program, whereby local governmental entities, with populations of 5,000 or less, may receive loans up to \$2.5 million for a term of up to 30 years. These loans carry a 0% interest rate if the community's median household income is less than or equal to 60% of the State's median household income, and an interest rate of 50% of the approved direct loan rate if the community's median household income is 61% to 80% of the State's median household income. In 2014, the Board changed the population definition of a Disadvantaged Community to 10,000 or less. The Board approved a 0% interest rate on ARRA loans with remaining principal balances after any application of principal forgiveness.

Set Asides

The SDWA allows the State to "set aside" up to 31% of the annual capitalization grant for water quality programs and administration. With these set asides, the Authority, through the Water Quality Control Division of the Colorado Department of Public Health and Environment, provides assistance in the form of grants, with no repayment obligations, to eligible entities. Up to 10% of the DWRF's capitalization grants may be used for source water protection, capacity development, public water system supervision, and wellhead protection. In 1997, the entire 10% was used for source water protection, but since then no further funds have been set aside for this activity. Up to 15% (no more than 10% for any one purpose) of each grant may be used for the following items: loans for public water systems to acquire land or conversion easements, loans for community systems to implement source water protection measures or to implement recommendations in source water petitions, technical, and financial assistance to public water systems for capacity development, expenditures to delineate or assess source water protection areas, and expenditures to establish and implement wellhead protection programs. Up to 4% of the Authority's capitalization grants may be used for administration, and up to 2% of the capitalization grants each year may be used for an operator training and technical assistance (SSTTA) set aside to aid small community systems.

The Authority provides the matching requirement (20%) for the set aside portion of the grants in the State Revolving Fund through the loan program.

State Loans

Prior to receiving the award of the first federal capitalization grant, the DWRF loaned state-funded monies directly to local governmental agencies.

Note 2: Summary of Significant Accounting Policies

The significant accounting policies of the Authority are described as follows:

(a) Fund Accounting

The Authority is engaged only in business-type activities. To account for these activities, the accounts of the Authority are organized on the basis of three separate enterprise funds, each of which is considered a separate accounting entity. The accounting policies of the enterprise funds (Water Operations Fund, Water Pollution Control Fund and Drinking Water Fund) conform to accounting principles generally accepted in the United States of America as applicable to governmental units accounted for as enterprise funds. Enterprise funds are used since the Authority's powers are related to those operated in a manner similar to a financing institution where net income and capital maintenance are appropriate determinations of accountability. Each enterprise fund is considered a major fund in accordance with GASB Statement No. 34 (GASB 34), Basic Financial Statements – and Management's Discussion and Analysis – for State and Local Governments, as amended.

(b) Basis of Accounting

The Authority's financial statements are reported using the economic resources measurement focus and the accrual basis of accounting where revenues are recognized when earned and expenses when incurred for all exchange transactions, while those from government-mandated nonexchange transactions (principally federal grants) are recognized when all applicable eligibility requirements are met.

(c) Cash Equivalents

The Authority considers cash deposits held by money market mutual funds, local government investment pools, and other highly liquid investments with a maturity of three months or less when purchased to be cash equivalents.

(d) Prepaid Bond Insurance Costs

Prepaid bond insurance costs are reported as an asset and are recognized as an expense over the duration of the related debt using the straight-line method. The prepaid bond insurance costs are included in other assets on the statements of net position.

(e) Investments

The Authority records investments in money market mutual funds at fair value. Investments in U.S. Treasury Notes-SLGS and repurchase agreements are non-participating interest-earning investment contracts and are recorded at cost. Investments in local government investment pools are recorded at the net asset value per share.

(f) Assets Held for Others

In the WRBP program, a borrower may: 1) purchase a surety bond; 2) provide their own cash or 3) have additional bonds issued to meet the reserve requirement on the bonds. The borrower can choose to have these funds invested in money market (cash equivalent) or a security of their choosing that meets the Authority's investment policy criteria. The maturities of the securities held in the project accounts coincide with the borrowers' projected construction cost schedules. The borrowers assume the risks related to the value of the securities. The securities held in the respective debt service reserve funds are subject to market fluctuations; however, the borrowers are required to maintain the debt service reserve

requirement pursuant to the terms of the bond resolutions. Therefore, carrying these securities at par value is the appropriate accounting treatment, which reflects the value of the securities upon maturity. Whether the funds are in cash or a security, the Authority records them as assets held for others. The Authority records investment interest on these assets as a liability in accounts payable – borrowers.

(g) Loans Receivable

Loans receivable represent outstanding principal amounts lent to borrowers for the construction of water, wastewater and other water infrastructure projects. An allowance for uncollectible loans receivable has not been established since historical collection experience has shown amounts to be fully collected when due.

(h) Restricted Assets

Restricted assets represent cash and cash equivalents, investments, assets held for others and investment income receivable contained in project accounts, debt service accounts, debt service reserve accounts, state match holding accounts and the Animas-La Plata earnest money deposits and escrow accounts. Leveraged loans receivable provide security for the associated bonds; and loan payments received, net of state match principal and administrative fees, are restricted for payment of bond debt service.

(i) Capital Assets - Equipment

Equipment is recorded at cost. Depreciation expense is computed using the straight-line method over the estimated economic useful life of five years.

(j) Deferred Inflows and Outflows of Resources

Deferred inflows of resources is an acquisition of net position by a government that is applicable to a future reporting period and deferred outflows of resources is a consumption of net position by a government that is applicable to a future reporting period. Both deferred inflows and outflows are reported in the statements of net position but are not recognized in the financial statements as revenues, expenses or reduction of liabilities until the period(s) to which they relate.

(k) Amortization

Bond refunding costs or benefits are amortized using the effective interest method over the life of the outstanding bonds. The amortization amount is a component of interest on bonds, and the unamortized balances are recorded as deferred outflows of resources or deferred inflows of resources. The cost of issuing bonds is expensed in the period incurred, except for the premiums paid for bond insurance. As described above, prepaid bond insurance costs are included in other assets and are amortized using the straight-line method over the remaining life of the bonds. Prepaid bond insurance amortization is a component of bond issuance expense. Prepaid loan interest, resulting from a negotiated loan prepayment, is amortized over the number of years for which interest was prepaid and the unamortized balance is recorded as a deferred inflow.

Pension deferrals relating to pension investment earnings are amortized using the straight-line method over a five year period. The remaining pension deferrals are amortized using the straight-line method over the average expected service life of all participating members. These all are a component of pension expense.

Depending on the bond pricing structure, original issue discounts or premiums subtract from, or add to, net bond proceeds. The net proceeds are deposited in borrowers' project accounts and are made available for requisitions. Because the monetary effects of the discounts and premiums are passed through to the borrowers, the Authority makes no provision for the amortization of these amounts, except on refundings.

(I) Compensated Absences

The Authority has a policy which allows employees to accumulate unused vacation and sick leave benefits up to a certain maximum number of days. Compensated absences are recognized as current salary costs are incurred and are recorded in other liabilities in the statements of net position.

(m) Project Costs Payable

Project costs payable represents the liability of amounts loaned to borrowers that have not been requisitioned by the borrowers for their projects as of year-end. Project costs payable – leveraged loans is the liability for loans funded from bond proceeds, while project costs payable – direct loans is the liability for loans funded with available cash (reloan) or federal grant dollars, within the respective fund.

(n) Advance Receivable and Payable

The Water Operations Fund makes advances to the WPCRF and the DWRF for the purpose of financing the capitalization grant matching requirements. The advance is non-interest bearing. The advance is repaid from surplus loan administrative fees from the respective fund.

(o) Net Position

Net investment in capital assets represents capital assets, net of accumulated depreciation. Net position of the Authority is classified as restricted when external constraints imposed by debt agreements, grantors, or laws are placed on net position use. Unrestricted net position has no external restrictions and is available for the operations of the Authority.

(p) Operating Revenues and Expenses

Substantially all revenues and expenses, including interest received on investments and loans and interest paid on bonds, are considered operating items since the Authority issues bonds to finance loans for specific projects. In accordance with GASB 34, federal EPA capitalization grants are shown below operating income (loss) on the statements of revenues, expenses and changes in net position.

(q) Use of Estimates

The preparation of financial statements, in conformity with accounting principles generally accepted in the United States of America, requires management of the Authority to make estimates and judgments that affect the reported amounts of assets, liabilities, and deferred inflows and outflows of resources and the disclosures of contingencies at the date of the financial statements and revenues and expenses recognized during the reporting period. Actual results could differ significantly from those estimates.

(r) Advance Refunding of Bonds

When favorable market conditions develop, the Authority considers advance refunding earlier bond issues having higher interest rates. The Authority's refunding policy includes a targeted 5% present value savings rate before the refunding process is considered cost beneficial. Proceeds from the refunding bonds are used to pay bond issuance costs, including estimated future administrative costs of the Authority, and the balance of the proceeds is deposited into the refunded bonds escrow account.

Transferring the bonds to an escrow account constitutes a legal defeasance; therefore, the refunded bonds are removed from the financial statements. The Authority's current policy is to pass the refunding benefits through to associated leveraged loan borrowers. The reduction in bond debt service is credited to the loan repayments of the borrowers. When approved by the Board, program funds may be used to augment refunding bond proceeds in current and advanced refunding cash flows. Program funds are repaid by borrowers' loan repayments that exceed refunding bond debt service over the terms of the loans and bonds.

(s) Resource Use

When both restricted and unrestricted resources are available for use, it is the Authority's policy to use restricted resources first, then unrestricted resources as they are needed.

(t) Arbitrage Rebate Payable

The Authority accrues a liability for its estimated arbitrage rebate liability due to the federal government. An arbitrage rebate liability is created when, in certain circumstances, the Authority reinvests the proceeds of tax-exempt debt issuances in higher yielding taxable securities. The amount the Authority will be required to remit to the federal government could differ materially from the estimated liability in the near term. Arbitrage rebate payable is included in other liabilities on the statements of net position.

(u) Loan Principal Forgiveness

Leveraged loans in the WPCRF and DWRF contain interest rates that are subsidized, in part, by investment interest earned on outstanding principal balances in the respective borrowers' project accounts. After a borrower fully expends its project funds, any investment interest earned above the projected amount is passed through to the borrower as additional loan interest or principal credits. If credits are applied to loan principal, a corresponding amount is recorded as principal forgiveness, an operating expense. Beginning in 2010, base program grants for the WPCRF and DWRF contained grant conditions that included additional loan subsidies, grants or principal forgiveness. The Authority chose to meet this condition by offering loan principal forgiveness. In general, the Authority adopted a policy to forgive loan principal of up to \$2.0 million per eligible loan. Principal forgiveness related to EPA requirements is recorded in the period the loan is executed.

(v) Loan and Bond Prepayments

When favorable market conditions exist, borrowers may prepay loans, subject to the terms of the loan agreements and the associated bond resolutions. When a loan prepayment is authorized, the Authority uses the cash flow, including amounts above the carrying value of the loan (*i.e.* gain on prepayment), to extinguish the related debt, including the loss from the extinguishment. Historically, the amount of cash collected on the prepaid loans is approximately the same or slightly higher than the excess of cash required to extinguish the related debt.

(w) Pensions

The Authority participates in the State Division Trust Fund (SDTF), a cost-sharing multiple-employer defined benefit pension fund administered by the Public Employees' Retirement Association of Colorado (PERA). The net pension liability, deferred outflows of resources and deferred inflows of resources related to pensions, pension expense, information about the fiduciary net position of SDTF and additions to/deductions from the fiduciary net position of the SDTF have been determined on the same basis as they are reported by SDTF. For this purpose, benefit payments (including refunds of employee contributions)

are recognized when due and payable in accordance with the benefit terms. Investments are reported at fair value.

The pension activity of the Authority is recorded in the Water Operations Fund. It is not allocated to the Water Pollution Control Fund or Drinking Water Fund as those funds are used to account for the activity associated with the capitalization grants.

(x) Reclassifications

Certain reclassifications have been made to the 2016 financial statements to conform to the 2017 financial statement presentation. These reclassifications had no effect on the change in net position.

Note 3: Deposits and Investments

Deposits

The Colorado Public Deposit Protection Act (PDPA) requires that all units of Colorado governments deposit cash in eligible public depositories. State regulators determine the eligibility of depositories. Amounts on deposit in excess of federal insurance levels must be collateralized. The eligible collateral is determined by the PDPA. PDPA allows the financial institution to create a single collateral pool for all public funds. The pool for all the uninsured public deposits as a group is to be maintained by another financial institution or held in trust. The fair value of the collateral must be at least equal to 102% of the aggregate uninsured deposits.

The State regulatory commissions for banks and financial services are required by statute to monitor the naming of eligible depositories and reporting of the uninsured deposits and assets maintained in the collateral pools.

At December 31, 2017 and 2016, the Authority's deposits held in banks had a balance of \$305,068 and \$1,203,836, respectively, and a carrying amount of \$186,079 and \$1,196,284, respectively. The differences between the bank balances and carrying amounts are due to outstanding reconciling items (primarily outstanding checks) at year-end. Of the bank balances, \$250,000 was insured by federal depository insurance.

The Authority also deposits cash with the Colorado State Treasurer as required by Colorado Revised Statutes (C.R.S.). The State Treasurer pools these deposits and invests them in securities authorized by Section 24-75-601.1, C.R.S. The State Treasury acts as a bank for all state agencies and institutions of higher education, with the exception of the University of Colorado. Moneys deposited in the State Treasury are invested until the cash is needed. As of December 31, 2017 and 2016, the Authority had cash on deposit with the State Treasurer of \$21,566,384 and \$28,994,963, respectively, which represented approximately 0.32% and 0.43% of the total \$6,774,700,000 and \$6,779,600,000, respectively, fair value of deposits in the State Treasurer's Pool (the Pool).

Additional information on investments of the State Treasurer's Pool may be obtained in the State's Comprehensive Annual Financial Report for the years ended June 30, 2017 and 2016.

(A Component Unit of the State of Colorado) Notes to Financial Statements December 31, 2017 and 2016

Custodial Credit Risk. Custodial credit risk is the risk that in the event of a bank failure, the Authority's deposits may not be returned. The Authority's investment policy (the policy) does not limit the amount of deposit custodial credit risk. Under the provisions of GASB Statement No. 40, Deposit and Investment Risk Disclosures – an amendment of GASB Statement No. 3 (GASB 40), deposits collateralized under PDPA are not deemed to be exposed to custodial credit risk. Accordingly, deposits for the Authority over \$250,000 are deemed to be covered under PDPA.

Investments

Colorado statutes specify investment instruments meeting defined rating and risk criteria in which Colorado governmental units may invest, which include:

- Obligations of the United States and certain U.S. government agency securities
- Certain international agency securities
- General obligation and revenue bonds of U.S. local government entities
- Bankers' acceptances of certain banks
- Commercial paper
- Written repurchase agreements collateralized at no less than 102% by certain authorized securities
- Certain money market mutual funds
- Guaranteed investment contracts
- Local government investment pools

The Authority's investment policy authorizes similar investments to those detailed above, although certain investments such as guaranteed investment contracts are not authorized by the policy. The policy also differentiates the allowable investments for operating funds and the investment of bond proceeds and contributions to debt service reserve funds.

Credit Risk. Credit risk is the risk that an issuer or other counterparty to an investment will not fulfill its obligations. The risk is evidenced by a rating issued by a nationally recognized statistical rating organization (NRSRO), which regularly rates such obligations. The table below shows the minimum rating required by State statutes, the policy, debt agreements or investment agreements, and the actual rating at year-end. Direct obligations of the U.S. government and other debt explicitly guaranteed by the U.S. government are exempt from credit risk disclosure under GASB 40.

Although the policy requires repurchase agreements to be collateralized by authorized securities with a market value no less than 102% of the carrying value of the investment, all existing repurchase agreements specify a collateralization rate of 103% if the securities are direct obligations of the U.S. government and most agreements specify a 105% collateralization rate for authorized agency securities, if allowed. The ratings of the repurchase agreements below, as of December 31, 2017 and 2016, reflect the rating of the underlying securities held as collateral.

(A Component Unit of the State of Colorado) Notes to Financial Statements December 31, 2017 and 2016

2017

		Carrying Value	Minimum Legal Rating	Exempt From Disclosure	Not Rated	NRSRC Rating
Deposits held in banks	\$	186,079		X		
Cash held by State Treasurer		21,566,384		X		
COLOTRUST PLUS		282,800,035	N/A			AAAm
Federated Government Fund		17,695,721	N/A			AAAm
Total cash and cash equivalents		322,248,219	<u>.</u>			
U.S. Treasury Notes - SLGS		79,435,819	N/A	X		
Repurchase Agreements - collateralized		19,623,577			See deta	ail below
Total investments	•	99,059,396	-			
Total cash and invested funds	\$	421,307,615	:			
Investments are reported in the statements of net posi-	tion as fo	llows:				
Current assets/restricted assets/investr	nents		\$	11,064,991		
Noncurrent assets/restricted assets/inv	estments	.	_	87,994,405	_	
Total investments			\$	99,059,396	_	

2016

		2016				
		Carrying Value	Minimum Legal Rating	Exempt From Disclosure	Not Rated	NRSRC Rating
Deposits held in banks	\$	1,196,284	8	X		8
Cash held by State Treasurer		28,994,963		X		
COLOTRUST PLUS		291,468,491	N/A			AAAm
Federated Prime Obligations Fund		19,250,268	N/A			AAAm
Total cash and cash equivalents		340,910,006	•			
U.S. Treasury Notes - SLGS		84,041,215	N/A	X		
Repurchase Agreements - collateralized		23,639,212	•		See deta	ail below
Total investments		107,680,427				
Total cash and invested funds	\$	448,590,433				
Investments are reported in the statements of net posit	ion as fo	llows:				
Current assets/restricted assets/investn	nents		\$	8,621,031		
Noncurrent assets/restricted assets/inv	estments	.	_	99,059,396	_	
Total investments			\$	107,680,427	=	

(A Component Unit of the State of Colorado) Notes to Financial Statements December 31, 2017 and 2016

Below is a schedule that summarizes the credit quality of the securities held as collateral for the repurchase agreements as of December 31, 2017 and 2016:

	2017					
	Collateral Securities					
		Custodian				
	Exempt From	Portfolio	NRSRO			
	Disclosure	Percent	Rating			
U.S. Treasuries or obligations explicitly						
guaranteed by the U.S. government	X	49.2%				
Government agencies	_	50.8%	Aaa			
Total	=	100.0%				
		2016				
	Coll	ateral Securi	ties			
		Custodian				
	Exempt From	Portfolio	NRSRO			
	Disclosure	Percent	Rating			
U.S. Treasuries or obligations explicitly						
guaranteed by the U.S. government	X	57.4%				
Government agencies	-	42.6%	Aaa			
Total	<u>-</u>	100.0%				

Custodial Credit Risk. The custodial credit risk for investments is the risk that, in the event of the failure of the counterparty (e.g., broker-dealer) to a transaction, a government will not be able to recover the value of its investment or collateral securities that are in the possession of another party. Repurchase agreements totaling \$19,623,577 and \$23,639,212 as of December 31, 2017 and 2016, respectively, were acquired by the Authority's trustee, and the investments are held in the trustee's bank account at the Federal Reserve in book entry form. Consequently, the trustee is considered to be the purchaser as well as the custodian of the investments. Because the investments are not held in the Authority's name, the entire balance of repurchase agreements is subject to custodial credit risk. The policy does not limit custodial credit risk; however, the Board approves each repurchase agreement in conjunction with an associated bond resolution.

Concentration of Credit Risk. Concentration of credit risk is the risk of loss attributed to the magnitude of the investment in a single issuer. Investments in local government investment pools, money market mutual funds and direct obligations of the U.S. government are exempt from concentration of credit risk disclosure. As of December 31, 2017 and 2016, the Authority did not have any investments, including repurchase agreements, that represent 5% or more of total investments.

Only a limited number of repurchase agreement providers (eligible providers) offer this type of investment agreement, which may result in a higher level of investment concentration. To ensure a price that equals fair market value, the Authority makes a good faith effort to meet the safe harbor provision of Treasury Regulation Section 1.148-5(d)(6)(iii), which requires a minimum of three bids be obtained from eligible providers. The fair market value is then used to determine the yield for arbitrage purposes. The policy does not limit the concentration of repurchase agreements with any one eligible provider.

Interest Rate Risk. Interest rate risk is the risk that changes in interest rates will adversely affect the fair value of an investment. The Authority's investment policy, in accordance with Colorado law, limits the purchase of investments to securities with maturity dates of five years or less, unless the Board authorizes maturities in excess of five years. Pursuant to the terms of bond resolutions, the Board approves

(A Component Unit of the State of Colorado) Notes to Financial Statements December 31, 2017 and 2016

investments, held in debt service reserve funds, with maturities coinciding with bond maturities, normally of 20 years or more. These investments are exposed to interest rate risk; however, that risk is considered acceptable because the fixed earnings from these investments, included in the cash flow model, is required for future bond debt service.

As of December 31, 2017 and 2016, the Authority had the following investments and maturities:

			2017		
•	U.S. Treasury		Repurchase		Total
Maturity	Notes - SLGS		Agreements	_	Investments
2018 \$	4,910,663	\$	6,154,328	\$	11,064,991
2019	4,825,440		1,909,842		6,735,282
2020	5,155,748		967,790		6,123,538
2021	4,860,783		6,293,065		11,153,848
2022	17,797,728		1,067,523		18,865,251
2023-2027	26,942,423		1,537,685		28,480,108
2028-2032	13,030,299		1,693,344		14,723,643
2033-2034	1,912,735	_	=	_	1,912,735
Total \$	79,435,819	\$	19,623,577	\$	99,059,396

_			2016				
	U.S. Treasury		Repurchase	Total			
Maturity	Notes - SLGS		Agreements		Investments		
2017 \$	4,605,396	\$	4,015,632	\$	8,621,028		
2018	4,910,663		3,726,301		8,636,964		
2019	4,825,440		2,151,927		6,977,367		
2020	5,155,748		1,216,280		6,372,028		
2021	4,860,783		6,545,910		11,406,693		
2022-2026	26,689,213		3,526,968		30,216,181		
2027-2031	27,058,574		2,456,194		29,514,768		
2032-2034	5,935,398	_	=		5,935,398		
Total \$	84,041,215	\$	23,639,212	\$	107,680,427		

Fair Value Measurement. The Authority categorizes its fair value measurements within the fair value hierarchy established by generally accepted accounting principles. Certain investments, such as the Repurchase Agreements, U.S. Treasury Notes – State and Local Government Securities and COLOTRUST, are exempt from being measured at fair value and thus are excluded from the fair value hierarchy. The hierarchy is based on the valuation inputs used to measure the fair value of the asset. Level 1 inputs are quoted prices in active markets for identical assets; Level 2 inputs are significant other observable inputs; Level 3 inputs are significant unobservable inputs.

The Authority has the following recurring fair value measurements as of December 31:

• Federated Government Fund of \$17,695,721 and \$19,250,268 for 2017 and 2016, respectively, are valued using quoted market prices (Level 1 inputs)

(A Component Unit of the State of Colorado) Notes to Financial Statements December 31, 2017 and 2016

In addition, the Authority has investments in COLOTRUST of \$282,800,035 and \$291,468,491 at December 31, 2017 and 2016, respectively. COLOTRUST is measured at net asset value per share, which is designed to approximate fair value.

Investment in Local Government Investment Pools. The Authority may utilize two local government investment pools for investment, when a high degree of liquidity is prudent. The two pools are the Colorado Local Government Liquid Asset Trust (COLOTRUST) and the Colorado Surplus Asset Fund Trust (CSAFE), collectively, the Trusts. COLOTRUST is a local government investment pool with a stable net asset value and CSAFE is considered a qualifying external investment pool under GASB Statement No. 79, Certain External Investment Pools and Pool Participants. The State Securities Commissioner administers and enforces all State statutes governing the Trusts. The Trusts operate similarly to a money market fund and each share is equal in value to \$1.00, although not guaranteed. Investment objectives and strategies focus on safety, liquidity, transparency, and competitive yields through investment in a diversified portfolio of short-term marketable securities. The Trusts may invest in U.S. Treasury securities and repurchase agreements collateralized by U.S. Treasury securities, certain obligations of U.S. government agencies and highly rated commercial paper. A designated custodial bank serves as custodian for the Trusts' portfolios pursuant to a custodian agreement. The custodian acts as a safekeeping agent for the Trust's investment portfolios and provides services as the depository in connection with direct investments and withdrawals. The custodians' internal records segregate investments owned by the Trusts. The Trusts do not have any limitations or restrictions on participant withdrawals. The Authority did not have any investments in CSAFE at December 31, 2017 and 2016.

Note 4: Loans Receivable

The following is an analysis of changes in loans receivable for the years ended December 31, 2017 and 2016:

		Balance January 1, 2017		New loans	Repayments/ loans canceled		Balance December 31, 2017
Water Operations Fund:	_		-			-	
Small Water Resources							
Program	\$	7,097,500	\$	- \$	2,252,084	\$	4,845,416
Water Revenue Bonds							
Program		115,300,000		-	7,275,000		108,025,000
Interim loans		-		-	-		-
Small Hydro Loan Program		5,122,664		-	406,352		4,716,312
General Authority loans		3,580,071		-	180,777		3,399,294
Water Pollution Control Fund:							
Direct loans		96,018,437		9,495,457	9,103,264		96,410,630
Leveraged loans		463,846,984		-	32,125,485		431,721,499
Drinking Water Fund:							
Direct loans		90,664,948		4,097,642	8,139,844		86,622,746
Leveraged loans		209,891,016		56,990,796	22,513,713		244,368,099
		991,521,620	\$_	70,583,895 \$	81,996,519		980,108,996
Less current portion	_	69,049,625				_	70,105,052
Noncurrent portion	\$ _	922,471,995	:			\$	910,003,944

(A Component Unit of the State of Colorado) Notes to Financial Statements December 31, 2017 and 2016

		Balance January 1, 2016		New loans		Repayments/ loans canceled		Balance December 31, 2016
Water Operations Fund:	_		•				-	
Small Water Resources								
Program	\$	9,130,833	\$	-	\$	2,033,333	\$	7,097,500
Water Revenue Bonds								
Program		127,995,000		-		12,695,000		115,300,000
Small Hydro Loan Program		4,473,776		895,249		246,361		5,122,664
General Authority loans		3,636,428		119,853		176,210		3,580,071
Water Pollution Control Fund:								
Direct loans		90,386,227		14,029,536	*	8,397,326		96,018,437
Leveraged loans		405,767,432		104,612,168		46,532,616	*	463,846,984
Drinking Water Fund:								
Direct loans		89,800,971		12,906,400		12,042,423		90,664,948
Leveraged loans	_	228,874,948	_	-	_	18,983,932		209,891,016
	_	960,065,615	\$	132,563,206	\$	101,107,201		991,521,620
Less current portion	_	68,666,553	-					69,049,625
Noncurrent portion	\$	891,399,062	=				\$	922,471,995

^{*} Includes the remaining balance of a leveraged loan (\$2.0 million) that was converted to a direct loan

The above SHLP balance includes two loans made to local governmental agencies that employ members of the Authority's Board of Directors. The Board members were not involved in discussion and subsequent approval of the loans. Both board members were appointed after the loans were executed.

Scheduled maturities of the loans receivable are as follows as of December 31, 2017:

	_	Water Oper	ations	WPCRF		DWRF		Total	
		Principal	Interest	Principal	Interest	Principal	Interest	Principal	Interest
2018	\$	4,679,582 \$	5,810,777 \$	39,213,104 \$	7,400,192 \$	26,212,366 \$	3,144,066 \$	70,105,052 \$	16,355,035
2019		4,477,255	5,611,588	41,329,995	6,548,123	24,603,615	2,914,625	70,410,865	15,074,336
2020		2,576,355	5,462,471	38,859,401	5,745,699	22,459,741	2,587,104	63,895,497	13,795,274
2021		2,676,468	5,365,528	38,871,922	4,963,960	21,339,726	2,304,732	62,888,116	12,634,220
2022		2,760,934	5,264,377	35,587,898	4,223,799	25,290,054	1,989,606	63,638,886	11,477,782
2023-2027		23,676,693	24,271,330	170,660,046	12,384,079	91,240,646	6,491,684	285,577,385	43,147,093
2028-2032		40,775,472	16,696,268	103,354,023	5,406,245	71,760,051	2,581,208	215,889,546	24,683,721
2033-2037		29,811,412	5,917,312	53,278,010	1,163,918	38,182,670	653,053	121,272,092	7,734,283
2038-2042		7,665,470	1,481,851	6,491,443	48,741	8,943,606	54,555	23,100,519	1,585,147
2043-2047	_	1,886,381	118,250	486,287	7,724	958,370	<u> </u>	3,331,038	125,974
Total	\$_	120,986,022 \$	75,999,752 \$	528,132,129 \$	47,892,480 \$	330,990,845 \$	22,720,633 \$	980,108,996 \$	146,612,865

The schedule above does not include administrative fees due from the borrowers, which are recorded as revenue when due.

Included in the Water Operations Fund is a general Authority loan to the City of Durango for water rights purchase in the Animas-La Plata project. It has an interest rate of 1.95% and a final maturity date of 2033. The Authority also has a general Authority loan with the Town of Cokedale which refinanced two of its loans with DOLA as a means to lower its debt payments. The loan is a 0% loan and has a final maturity date of 2046. There are four loans in the SHLP that have interest rates of 2.00% and final maturity dates of 2030 to 2035. SWRP loans receivable have interest rates of 3.96% to 5.71% and have scheduled final maturity dates of 2019 to 2023, respectively. WRBP loans receivable have interest rates of 3.80% to 5.78% and have scheduled maturity dates of 2025 to 2044, respectively. During 2017 and 2016, two and one WRBP loans totaling \$3.6 million and \$7.7 million, respectively, were prepaid from

(A Component Unit of the State of Colorado) Notes to Financial Statements December 31, 2017 and 2016

the proceeds of borrower-issued refunding bonds or cash on hand. The associated WRBP bonds were either called or escrowed and legally defeased. The gross prepayment amounts, net of loan principal balances and reimbursed Authority costs, were recorded in loan interest income.

The WPCRF direct loans receivable have interest rates of 0.00% to 4.50% and have maturity dates of 2018 to 2047, respectively. The WPCRF leveraged loans receivable have interest rates of 1.667% to 4.64% and have scheduled final maturity dates of 2018 to 2038, respectively. During 2017 and 2016, 10 and nine borrowers made partial or full loan prepayments totaling \$0.9 million and \$14.8 million, respectively. The associated bonds (if applicable) were either called or escrowed and legally defeased. The gross prepayment amounts, net of loan principal balances and reimbursed Authority costs were recorded in loan interest income.

DWRF direct loans receivable have interest rates of 0.00% to 4.50% and have scheduled final maturity dates of 2018 to 2047, respectively. DWRF leveraged loans receivable have interest rates of 1.86% to 4.60% and have scheduled final maturity dates of 2018 to 2039, respectively. In 2017 and 2016, three and three borrowers made partial or full loan prepayments totaling \$3.4 million and \$0.5 million, respectively. The associated bonds (if applicable) were either called or escrowed and legally defeased. The gross prepayment amounts, net of loan principal balances and reimbursed Authority costs were recorded in loan interest income.

Note 5: Capital Assets

Capital assets activity for the years ended December 31, 2017 and 2016 was as follows:

				2	01	7		
	_	Beginning Balance	_	Additions		Retirements	_	Ending Balance
Equipment Less accumulated depreciation	\$	159,986	\$	-	\$	-	\$	159,986
for equipment	_	(126,287)		(10,050)			_	(136,337)
	\$ _	33,699	\$	(10,050)	\$		\$ =	23,649
				2	2010	6		
	_	Beginning Balance		Additions		Retirements	_	Ending Balance
Equipment Less accumulated depreciation	\$	142,706	\$	22,514	\$	(5,234)	\$	159,986
for equipment	_	(121,983)	_	(9,538)		5,234		(126,287)
	\$	20,723	\$	12,976	\$	-	\$ _	33,699

Depreciation expense for the years ended December 31, 2017 and 2016 was \$10,050 and \$9,538, respectively.

(A Component Unit of the State of Colorado) Notes to Financial Statements December 31, 2017 and 2016

Note 6: Noncurrent Liabilities

Other than Bonds Payable

Noncurrent liability activity, other than bonds payable, for the year ended December 31, 2017 was as follows:

		Balance January 1, 2017		Additions		Reductions		Balance December 31, 2017		Current Portion
Water Operations Fund:		-	_				_			
Project costs payable –										
direct loans	\$	250,333	\$	-	\$	250,333	\$	-	\$	-
Project costs payable – leveraged loans		6,891,180				2,831,274		4,059,906		4,059,906
Debt service reserve deposit		6,881,700		10.279		2,831,274		6.891.979		4,039,900
Net pension liability		4,095,207		3,146,714		_		7,241,921		_
Other liabilities		176,800		14,500		2,000		189,300		-
Total Water		,	_	, in the second second	_	,	_			
Operations										
Fund	\$_	18,295,220	\$_	3,171,493	\$_	3,083,607	\$_	18,383,106	\$_	4,059,906
Water Pollution Control Fund:										
Project costs payable – direct loans	Ф	10 722 001	Ф	0.405.457		15 017 000	Ф	12 010 210	Ф	0.501.000
Project costs payable –	\$	18,732,081	\$	9,495,457		15,217,228	\$	13,010,310	\$	9,501,089
leveraged loans		130,356,914				56,428,838		73,928,076		73,928,076
Advance payable		2,484,643		2,121,000		3,000,000		1,605,643		73,728,070
Other liabilities		11,017,414		121,245		3,125,101		8,013,558		_
Total Water	_	11,017,111	_	121,210	-	0,120,101	_	0,012,220	_	
Pollution										
Control Fund	\$	162,591,052	\$_	11,737,702	\$_	77,771,167	\$_	96,557,587	\$	83,429,165
Drinking Water Fund:							_			
Project costs payable –										
direct loans	\$	19,959,872	\$	4,097,801		17,089,130	\$	6,968,543	\$	6,968,543
Project costs payable –		22 (10 412		50,000,000		16 221 447		65 205 065		24,004,001
leveraged loans Advance payable		23,619,412		58,000,000		16,321,447		65,297,965		26,986,801
Other liabilities		6,492,130 1,535,960		2,868,800 154,358		3,000,000 571,066		6,360,930 1,119,252		14,671
Total Drinking	_	1,333,900	-	134,336	-	371,000	-	1,119,232	-	14,071
Water Fund	\$	51,607,374	\$	65,120,959	\$	36,981,643	\$	79,746,690	\$	33,970,015
Total enterprise funds:	—	<i>51</i> (007(<i>5</i> 7)	Ψ=	00(120()0)	Ψ=	2017011012	• * =	7,717.1010,70	· ~ =	55,570,615
Project costs payable –										
direct loans	\$	38,942,286	\$	13,593,258	\$	32,556,691	\$	19,978,853	\$	16,469,632
Project costs payable –										
leveraged loans		160,867,506		58,000,000		75,581,559		143,285,947		104,974,783
Debt service reserve deposit		6,881,700		10,279		-		6,891,979		-
Net pension liability		4,095,207		3,146,714		-		7,241,921		-
Advance payable Other liabilities		8,976,773		4,989,800		6,000,000		7,966,573		14.671
Total enterprise	_	12,730,174	-	290,103	_	3,698,167	-	9,322,110	-	14,671
funds	\$_	232,493,646	\$_	80,030,154	\$_	117,836,417	\$_	194,687,383	\$_	121,459,086

(A Component Unit of the State of Colorado) Notes to Financial Statements December 31, 2017 and 2016

Noncurrent liability activity, other than bonds payable, for the year ended December 31, 2016 was as follows:

Water Pollution Control Fund: Project costs payable			Balance January 1, 2016		Additions		Reductions		Balance December 31, 2016		Current Portion
Mirect loans				_		_		_		_	
Project costs payable											
Leveraged loans 13,694,330 - 6,803,150 6,891,180 4,692,123 Debt service reserve deposit 7,458,600 7,458,600 - 576,900 6,881,700 4,095,207 4,095,207		\$	-	\$	895,249	\$	644,916	\$	250,333	\$	250,333
Debt service reserve deposit 7,458,600 - 576,900 6,881,700 - 4,095,207 - 5,000 1											
Net pension liability 3,332,749 762,458 243,237 176,800 2,000 Total Water Operations Fund \$ 24,643,155 \$ 1,920,268 \$ 8,268,203 \$ 18,295,220 \$ 4,944,456 Water Pollution Control Fund: Project costs payable - direct loans \$ 19,777,473 \$ 12,034,536 \$ 13,079,928 \$ 18,732,081 \$ 15,732,081 Project costs payable - leveraged loans 49,025,726 107,200,000 25,868,812 130,356,914 76,190,486 Advance payable a 8,347,243 2,137,400 8,000,000 2,484,643 76,190,486 Advance payable a 84,363,659 \$ 131,082,486 \$ 52,855,093 \$ 162,591,052 \$ 93,148,539 Drinking Water Fund: Project costs payable - leveraged loans \$ 24,651,767 \$ 12,906,400 \$ 17,598,295 \$ 19,959,872 \$ 19,959,872 Project costs payable - leveraged loans 59,384,034					-		, ,				4,692,123
Other liabilities 157,476 262,561 243,237 176,800 2,000 Total Water Operations Fund \$ 24,643,155 \$ 1,920,268 \$ 8,268,203 \$ 18,295,220 \$ 4,944,456 Water Pollution Control Fund: Project costs payable – direct loans \$ 19,777,473 \$ 12,034,536 \$ 13,079,928 \$ 18,732,081 \$ 15,732,081 Project costs payable – leveraged loans 49,025,726 107,200,000 25,868,812 130,356,914 76,190,486 Advance payable 8,347,243 2,137,400 8,000,000 2,484,643 — Other liabilities 7,213,217 9,710,559 5,906,353 11,017,414 1,225,972 Total Water Pollution \$ 84,363,659 \$ 131,082,486 \$ 52,855,093 \$ 162,591,052 \$ 93,148,539 Drinking Water Fund: \$ 24,651,767 \$ 12,906,400 \$ 17,598,295 \$ 19,959,872 \$ 19,959,872 Project costs payable – leveraged loans \$ 59,384,034 — - 35,764,622 23,619,412 20,816,180 Advance payable 13,411,400 1,080,730 8,000,0					-		576,900				-
Total Water Operations Fund \$ 24,643,155 \$ 1,920,268 \$ 8,268,203 \$ 18,295,220 \$ 4,944,456 Water Pollution Control Fund: Project costs payable — direct loans \$ 19,777,473 \$ 12,034,536 \$ 13,079,928 \$ 18,732,081 \$ 15,732,081 Project costs payable — leveraged loans 49,025,726 107,200,000 25,868,812 130,356,914 76,190,486 Advance payable — 8,347,243 2,137,400 8,000,000 2,484,643 — 7,213,217 9,710,550 5,906,353 11,017,414 1,225,972 Total Water Pollution Control Fund \$ 84,363,659 \$ 131,082,486 \$ 52,855,093 \$ 162,591,052 \$ 93,148,539 Drinking Water Fund: Project costs payable — leveraged loans 59,384,034 — 35,764,622 23,619,412 20,816,180 Advance payable 9 13,411,400 1,080,730 8,000,000 6,492,130 — Other liabilities 2,531,121 165,137 1,160,298 1,535,960 — Total enterprise funds: Project costs payable — leveraged loans 9,9978,322 \$ 14,152,267 \$ 62,523,215 \$ 51,607,374 \$ 40,776,052 Total enterprise funds: Project costs payable — direct loans 44,429,240 \$ 25,836,185 \$ 31,323,139 \$ 38,942,286 \$ 35,942,286 Project costs payable — direct loans 122,104,090 107,200,000 68,436,584 160,867,506 101,698,789 Debt service reserve deposit 7,488,600 — 576,900 6,881,700 — 19,400,400 Net pension liability 3,332,749 762,458 — 4,095,207 — 4,4095,207 — 4,4095,207 — 4,4095,207 — 576,900 6,881,700 — 10,720,000 10,720,000 10,720,000 8,976,773 — 4,095,207 — 4,4095,207 — 4,4095,207 — 1,400,400 Net pension liability 3,332,749 762,458 — 4,095,207 — 4,4095,207 — 1,400,400 Net pension liability 3,332,749 762,458 — 4,095,207 — 4,4095,207 — 1,400,400 Net pension liabilities 9,901,814 10,138,248 7,309,888 12,730,174 1,227,972 Total enterprise					,		-				-
Operations Fund \$ 24,643,155 \$ 1,920,268 \$ 8,268,203 \$ 18,295,220 \$ 4,944,456		_	157,476	_	262,561		243,237		176,800	_	2,000
Fund											
Water Pollution Control Fund: Project costs payable - direct loans \$ 19,777,473 \$ 12,034,536 \$ 13,079,928 \$ 18,732,081 \$ 15,732,081 Project costs payable - leveraged loans 49,025,726 107,200,000 25,868,812 130,356,914 76,190,486 Advance payable 8,347,243 2,137,400 8,000,000 2,484,643 Other liabilities 7,213,217 9,710,550 5,906,353 11,017,414 1,225,972 Total Water Pollution Control Fund \$ 84,363,659 \$ 131,082,486 \$ 52,855,093 \$ 162,591,052 \$ 93,148,539 Project costs payable - direct loans \$ 24,651,767 \$ 12,906,400 \$ 17,598,295 \$ 19,959,872 \$ 19,959,872 Project costs payable - leveraged loans 59,384,034 - 35,764,622 23,619,412 20,816,180 Advance payable 13,411,400 1,080,730 8,000,000 6,492,130 - Particular Polluting Water Fund: Total Drinking Water Fund \$ 99,978,322 \$ 14,152,267 \$ 62,523,215 \$ 51,607,374 \$ 40,776,052 Project costs payable - leveraged loans \$ 44,429,240 \$ 25,836,185 \$ 31,323,139 \$ 38,942,286 \$ 35,942,286 Project costs payable - direct loans \$ 44,429,240 \$ 25,836,185 \$ 31,323,139 \$ 38,942,286 \$ 35,942,286 Project costs payable - leveraged loans \$ 122,104,090 107,200,000 68,436,584 160,867,506 101,698,789 Polebt service reserve deposit 7,458,600 - 576,900 6,881,700 - 6,881,700 - Polebt service reserve deposit 7,458,600 - 576,900 6,881,700 - 6,881,700 - 6,881,700 - 7,458,600 - 576,900 6,881,700 - 6,881,700 - 7,458,600 - 576,900 6,881,700 - 7,458,600 - 576,900 6,881,700 - 7,458,600 - 576,900 6,881,700 - 7,458,600 - 576,900 6,881,700 - 7,458,600 - 576,900 6,881,700 - 7,458,600 - 7,458,600 - 576,900 6,881,700 - 7,458,600 - 7,458,600 - 576,900 6,881,700 - 7,458,600 - 7,458,600 - 576,900 6,881,700 - 7,458,600 - 7,458,600 - 7,458,600 - 7,576,900 6,881,700 - 7,458,600 - 7,576,900 6,881,700 - 7,458,600 - 7,458,600 - 7,576,900 6,881,700 - 7,458,600 - 7,458,600 - 7,576,900 6,881,700 - 7,458,600 - 7,458,600 - 7,458,600 - 7,458,600 - 7,458,600 - 7,458,600 - 7,458,600 - 7,458,600 - 7,458,600 - 7,458,600 - 7,458,600 - 7,458,600 - 7,458,600 - 7,458,600 - 7,458,600 - 7,458,600 - 7,458,600 - 7,458,600 - 7,458,6	•										
Project costs payable		\$	24,643,155	\$	1,920,268	\$_	8,268,203	\$_	18,295,220	\$	4,944,456
Drinking Water Fund: Project costs payable											
Project costs payable — leveraged loans											
Leveraged loans		\$	19,777,473	\$	12,034,536	\$	13,079,928	\$	18,732,081	\$	15,732,081
Advance payable Other liabilities 7,213,217 9,710,550 5,906,353 11,017,414 1,225,972 Total Water Pollution Control Fund \$84,363,659 \$131,082,486 \$52,855,093 \$162,591,052 \$93,148,539 Drinking Water Fund: Project costs payable — direct loans \$24,651,767 \$12,906,400 \$17,598,295 \$19,959,872 \$19,959,872 Project costs payable — leveraged loans Advance payable 13,411,400 1,080,730 8,000,000 6,492,130 — Polyect liabilities 2,531,121 165,137 1,160,298 1,535,960 — Project costs payable — direct loans \$99,978,322 \$14,152,267 \$62,523,215 \$51,607,374 \$40,776,052 Project costs payable — direct loans \$44,429,240 \$25,836,185 \$31,323,139 \$38,942,286 \$35,942,286 Project costs payable — leveraged loans \$44,429,240 \$25,836,185 \$31,323,139 \$38,942,286 \$35,942,286 Project costs payable — leveraged loans \$44,429,240 \$25,836,185 \$31,323,139 \$38,942,286 \$35,942,286 Project costs payable — leveraged loans \$44,429,240 \$25,836,185 \$31,323,139 \$38,942,286 \$35,942,286 Project costs payable — leveraged loans \$44,429,240 \$25,836,185 \$31,323,139 \$38,942,286 \$35,942,286 Project costs payable — leveraged loans \$45,400,000 \$45	3 1 2										
Other liabilities 7,213,217 9,710,550 5,906,353 11,017,414 1,225,972 Total Water Pollution Control Fund: Project Costs payable – direct loans \$ 84,363,659 \$ 131,082,486 \$ 52,855,093 \$ 162,591,052 \$ 93,148,539 Drinking Water Fund: Project costs payable – direct loans \$ 24,651,767 \$ 12,906,400 \$ 17,598,295 \$ 19,959,872 \$ 1			, ,		, ,				, ,		76,190,486
Total Water Pollution Control Fund: Project costs payable – direct loans 59,384,034 165,137 1,160,298 1,535,960 1,5					2,137,400				2,484,643		-
Pollution Control Fund \$84,363,659 \$131,082,486 \$52,855,093 \$162,591,052 \$93,148,539		_	7,213,217	_	9,710,550	_	5,906,353		11,017,414	_	1,225,972
Control Fund \$ 84,363,659 \$ 131,082,486 \$ 52,855,093 \$ 162,591,052 \$ 93,148,539 Drinking Water Fund: Project costs payable – direct loans \$ 24,651,767 \$ 12,906,400 \$ 17,598,295 \$ 19,959,872 \$ 19,959,872 Project costs payable – leveraged loans \$ 59,384,034 - 35,764,622 23,619,412 20,816,180 Advance payable 13,411,400 1,080,730 8,000,000 6,492,130 - Other liabilities 2,531,121 165,137 1,160,298 1,535,960 - Total enterprise funds: Project costs payable – direct loans \$ 44,429,240 \$ 25,836,185 \$ 31,323,139 \$ 38,942,286 \$ 35,942,286 Project costs payable – leveraged loans 122,104,090 107,200,000 68,436,584 160,867,506 101,698,789 Debt service reserve deposit 7,458,600 - 576,900 6,881,700 - Net pension liability 3,332,749 762,458 - 4,095,207 - Advance payable 21,758,643 3,218,130 16,000,000 8,976,773 -	Total Water										
Drinking Water Fund: Project costs payable -											
Project costs payable – direct loans \$ 24,651,767 \$ 12,906,400 \$ 17,598,295 \$ 19,959,872 \$ 19,959,872 Project costs payable – leveraged loans 59,384,034 - 35,764,622 23,619,412 20,816,180 Advance payable 13,411,400 1,080,730 8,000,000 6,492,130 - Other liabilities 2,531,121 165,137 1,160,298 1,535,960 - Total Drinking Water Fund 99,978,322 \$ 14,152,267 \$ 62,523,215 \$ 51,607,374 \$ 40,776,052 Project costs payable – direct loans \$ 44,429,240 \$ 25,836,185 \$ 31,323,139 \$ 38,942,286 \$ 35,942,286 Project costs payable – leveraged loans 122,104,090 107,200,000 68,436,584 160,867,506 101,698,789 Debt service reserve deposit 7,458,600 - 576,900 6,881,700 - Potentiability 10,138,248 10,138,248 10,138,248 10,138,248 10,138,248 12,730,174 1,227,972 Total enterprise		\$	84,363,659	\$	131,082,486	\$_	52,855,093	\$_	162,591,052	\$	93,148,539
direct loans \$ 24,651,767 \$ 12,906,400 \$ 17,598,295 \$ 19,959,872 \$ 19,959,872 Project costs payable – leveraged loans 59,384,034 - 35,764,622 23,619,412 20,816,180 Advance payable Other liabilities 13,411,400 1,080,730 8,000,000 6,492,130 - Total Drinking Water Fund \$ 99,978,322 \$ 14,152,267 \$ 62,523,215 \$ 51,607,374 \$ 40,776,052 Total enterprise funds: Project costs payable – direct loans \$ 44,429,240 \$ 25,836,185 \$ 31,323,139 \$ 38,942,286 \$ 35,942,286 Project costs payable – leveraged loans 122,104,090 107,200,000 68,436,584 160,867,506 101,698,789 Debt service reserve deposit 7,458,600 - 576,900 6,881,700 - 4,095,207 - 4,095,207 - 4,095,207 - 4,095,207 - 5,000 - 5,000 6,881,700 - 7,000 - 7,000,000 8,976,773 - 7,000,000 - 7,000,000 8,976,773 - 7,000,000 - 7,000,000 - 7,000,000 - 7,000,000 - 7,000,000 - 7,000,000 - 7,000,000 - 7,000,000											
Project costs payable — leveraged loans											
leveraged loans 59,384,034 - 35,764,622 23,619,412 20,816,180 Advance payable 13,411,400 1,080,730 8,000,000 6,492,130 - Other liabilities 2,531,121 165,137 1,160,298 1,535,960 - Total Drinking Water Fund 99,978,322 14,152,267 62,523,215 51,607,374 440,776,052 Total enterprise funds: Project costs payable - direct loans 44,429,240 25,836,185 31,323,139 38,942,286 35,942,286 Project costs payable - leveraged loans 122,104,090 107,200,000 68,436,584 160,867,506 101,698,789 Debt service reserve deposit Net pension liability 3,332,749 762,458 - 576,900 6,881,700 - Advance payable 21,758,643 3,218,130 16,000,000 8,976,773 - Other liabilities 9,901,814 10,138,248 7,309,888 12,730,174 1,227,972 Total enterprise		\$	24,651,767	\$	12,906,400	\$	17,598,295	\$	19,959,872	\$	19,959,872
Advance payable 13,411,400 1,080,730 8,000,000 6,492,130 - Other liabilities 2,531,121 165,137 1,160,298 1,535,960 - Total Drinking Water Fund \$ 99,978,322 \$ 14,152,267 \$ 62,523,215 \$ 51,607,374 \$ 40,776,052 \$ Total enterprise funds: Project costs payable - direct loans \$ 44,429,240 \$ 25,836,185 \$ 31,323,139 \$ 38,942,286 \$ 35,942,286 \$ Project costs payable - leveraged loans 122,104,090 107,200,000 68,436,584 160,867,506 101,698,789 Debt service reserve deposit Net pension liability 3,332,749 762,458 - 4,095,207 - Advance payable 21,758,643 3,218,130 16,000,000 8,976,773 - Other liabilities 9,901,814 10,138,248 7,309,888 12,730,174 1,227,972 Total enterprise											
Other liabilities 2,531,121 165,137 1,160,298 1,535,960 - Total Drinking Water Fund \$ 99,978,322 \$ 14,152,267 \$ 62,523,215 \$ 51,607,374 \$ 40,776,052 Total enterprise funds: Project costs payable – direct loans \$ 44,429,240 \$ 25,836,185 \$ 31,323,139 \$ 38,942,286 \$ 35,942,286 Project costs payable – leveraged loans 122,104,090 107,200,000 68,436,584 160,867,506 101,698,789 Debt service reserve deposit Net pension liability 3,332,749 762,458 - 4,095,207 - Advance payable Other liabilities 21,758,643 3,218,130 16,000,000 8,976,773 - Other liabilities 9,901,814 10,138,248 7,309,888 12,730,174 1,227,972			, ,		-		, ,		, ,		20,816,180
Total Drinking Water Fund \$ 99,978,322 \$ 14,152,267 \$ 62,523,215 \$ 51,607,374 \$ 40,776,052 Total enterprise funds: Project costs payable — direct loans \$ 44,429,240 \$ 25,836,185 \$ 31,323,139 \$ 38,942,286 \$ 35,942,286 Project costs payable — leveraged loans 122,104,090 107,200,000 68,436,584 160,867,506 101,698,789 Debt service reserve deposit 7,458,600 - 576,900 6,881,700 - 576,900 - 576,900 6,881,700 - 576,900 - 576,900 6,881,700 - 576,900 - 576,									, ,		-
Water Fund \$ 99,978,322 \$ 14,152,267 \$ 62,523,215 \$ 51,607,374 \$ 40,776,052 Total enterprise funds: Project costs payable – direct loans \$ 44,429,240 \$ 25,836,185 \$ 31,323,139 \$ 38,942,286 \$ 35,942,286 Project costs payable – leveraged loans 122,104,090 107,200,000 68,436,584 160,867,506 101,698,789 Debt service reserve deposit 7,458,600 - 576,900 6,881,700 - Net pension liability 3,332,749 762,458 - 4,095,207 - Advance payable 21,758,643 3,218,130 16,000,000 8,976,773 - Other liabilities 9,901,814 10,138,248 7,309,888 12,730,174 1,227,972		_	2,531,121	_	165,137		1,160,298		1,535,960	_	
Total enterprise funds: Project costs payable – direct loans \$ 44,429,240 \$ 25,836,185 \$ 31,323,139 \$ 38,942,286 \$ 35,942,286 Project costs payable – leveraged loans 122,104,090 107,200,000 68,436,584 160,867,506 101,698,789 Debt service reserve deposit 7,458,600 - 576,900 6,881,700 - Net pension liability 3,332,749 762,458 - 4,095,207 - Advance payable 21,758,643 3,218,130 16,000,000 8,976,773 - Other liabilities 9,901,814 10,138,248 7,309,888 12,730,174 1,227,972	0										
Project costs payable – direct loans \$ 44,429,240 \$ 25,836,185 \$ 31,323,139 \$ 38,942,286 \$ 35,942,286 Project costs payable – leveraged loans 122,104,090 107,200,000 68,436,584 160,867,506 101,698,789 Debt service reserve deposit 7,458,600 - 576,900 6,881,700 - Net pension liability 3,332,749 762,458 - 4,095,207 - Advance payable 21,758,643 3,218,130 16,000,000 8,976,773 - Other liabilities 9,901,814 10,138,248 7,309,888 12,730,174 1,227,972		\$	99,978,322	\$	14,152,267	\$_	62,523,215	\$_	51,607,374	\$_	40,776,052
direct loans \$ 44,429,240 \$ 25,836,185 \$ 31,323,139 \$ 38,942,286 \$ 35,942,286 Project costs payable – leveraged loans 122,104,090 107,200,000 68,436,584 160,867,506 101,698,789 Debt service reserve deposit 7,458,600 - 576,900 6,881,700 - Net pension liability 3,332,749 762,458 - 4,095,207 - Advance payable 21,758,643 3,218,130 16,000,000 8,976,773 - Other liabilities 9,901,814 10,138,248 7,309,888 12,730,174 1,227,972 Total enterprise	*										
Project costs payable – leveraged loans 122,104,090 107,200,000 68,436,584 160,867,506 101,698,789 Debt service reserve deposit 7,458,600 - 576,900 6,881,700 - Net pension liability 3,332,749 762,458 - 4,095,207 - Advance payable 21,758,643 3,218,130 16,000,000 8,976,773 - Other liabilities 9,901,814 10,138,248 7,309,888 12,730,174 1,227,972 Total enterprise											
leveraged loans 122,104,090 107,200,000 68,436,584 160,867,506 101,698,789 Debt service reserve deposit 7,458,600 - 576,900 6,881,700 - Net pension liability 3,332,749 762,458 - 4,095,207 - Advance payable 21,758,643 3,218,130 16,000,000 8,976,773 - Other liabilities 9,901,814 10,138,248 7,309,888 12,730,174 1,227,972 Total enterprise		\$	44,429,240	\$	25,836,185	\$	31,323,139	\$	38,942,286	\$	35,942,286
Debt service reserve deposit 7,458,600 - 576,900 6,881,700 - Net pension liability 3,332,749 762,458 - 4,095,207 - Advance payable 21,758,643 3,218,130 16,000,000 8,976,773 - Other liabilities 9,901,814 10,138,248 7,309,888 12,730,174 1,227,972 Total enterprise											
Net pension liability 3,332,749 762,458 - 4,095,207 - Advance payable 21,758,643 3,218,130 16,000,000 8,976,773 - Other liabilities 9,901,814 10,138,248 7,309,888 12,730,174 1,227,972 Total enterprise			, ,		107,200,000				, ,		101,698,789
Advance payable 21,758,643 3,218,130 16,000,000 8,976,773 - Other liabilities 9,901,814 10,138,248 7,309,888 12,730,174 1,227,972 Total enterprise			, ,		-		576,900				-
Other liabilities 9,901,814 10,138,248 7,309,888 12,730,174 1,227,972 Total enterprise							-				-
Total enterprise											-
		_	9,901,814	_	10,138,248		7,309,888		12,730,174	_	1,227,972
funds \$\(\begin{array}{c ccccccccccccccccccccccccccccccccccc	•										
	funds	\$	208,985,136	\$	147,155,021	\$_	123,646,511	\$_	232,493,646	\$	138,869,047

(A Component Unit of the State of Colorado) Notes to Financial Statements December 31, 2017 and 2016

Bonds Payable

The following is an analysis of changes in bonds payable for the year ended December 31, 2017:

		Balance January 1, 2017		New issues		Retirements		Balance December 31, 2017
Water Operations Fund:	_		•		•		-	
Small Water Resources Program:								
Small Water Resources								
Revenue Bonds:								
1997 Series A	\$	140,000	\$	-	\$	140,000	\$	-
2003 Series A		655,000		-		85,000		570,000
2006 Series A		6,525,000		-		1,930,000		4,595,000
	_	7,320,000		-	-	2,155,000		5,165,000
Water Revenue Bonds Program:	_		•		•		-	
Water Resources Revenue Bonds:								
2004 Series B		1,855,000		-		1,855,000		-
2004 Series E		1,710,000		-		1,710,000		-
2005 Series B		1,255,000		-		115,000		1,140,000
2005 Series F		1,920,000		-		1,920,000		-
2009 Series A		5,055,000		-		305,000		4,750,000
2010 Series A		51,485,000		-		-		51,485,000
2011 Series A		8,620,000		-		195,000		8,425,000
2011 Series B		10,160,000		-		490,000		9,670,000
2011 Series C		5,890,000		-		20,000		5,870,000
2013 Series A		10,925,000		-		240,000		10,685,000
2014 Series A		16,425,000	_	-	_	425,000	_	16,000,000
		115,300,000	_	-		7,275,000	-	108,025,000
Total Water Operations Fund	_	122,620,000	\$	-	\$	9,430,000	-	113,190,000
Less current portion		(6,190,000)			•		H	(4,180,000)
Noncurrent bonds payable –	_	· · ·	•				-	· · · · · · · · · · · · · · · · · · ·
Water Operations Fund	\$ _	116,430,000	=				\$	109,010,000

		Balance January 1, 2017	New issues		Retirements		Balance December 31, 2017
Water Pollution Control Fund:	_			-			
Clean Water Revenue Bonds:							
1998 Series A	\$	45,000	\$ -	\$	30,000	\$	15,000
1998 Series B		190,000	-		90,000		100,000
1999 Series A		100,000	-		50,000		50,000
2001 Series A		1,155,000	-		355,000		800,000
2008 Series A		8,355,000	-		525,000		7,830,000
2010 Series A		58,620,000	-		2,835,000		55,785,000
2010 Series B		16,030,000	-		890,000		15,140,000
2011 Series A		11,290,000	-		700,000		10,590,000
2014 Series A		8,985,000	-		415,000		8,570,000
2015 Series A		14,865,000	-		710,000		14,155,000
2016 Series A		11,495,000	-		105,000		11,390,000
2016 Series B		14,180,000	-		705,000		13,475,000
	_	145,310,000	-	_	7,410,000		137,900,000
Wastewater Revolving Fund	_						
Refunding Revenue Bonds:							
2005 Series A and A2		29,145,000	-		7,090,000		22,055,000
Clean Water Refunding							
Revenue Bonds:							
2013 Series A		55,550,000	-		3,180,000		52,370,000
2016 Series A		35,720,000	-		4,005,000		31,715,000
	_	120,415,000	=	_	14,275,000		106,140,000
Total Water Pollution	_			_			<u> </u>
Control Fund		265,725,000	\$ -	\$	21,685,000		244,040,000
Less current portion		(21,685,000)	ł	=		•	(22,325,000)
Noncurrent bonds payable –	_	· · · · · · · · · · · · · · · · · · ·				•	
Water Pollution							
Control Fund	\$	244,040,000				\$	221,715,000

(A Component Unit of the State of Colorado) Notes to Financial Statements

December 31, 2017 and 2016

		Balance January 1,		New				Balance December 31,
		2017		issues		Retirements		2017
Drinking Water Fund:	_		-				-	
Revenue Bonds:								
Drinking Water Revenue Bonds:								
2006 Series A	\$	- , ,	\$	-	\$	530,000	\$	6,110,000
2006 Series B		21,310,000		-		2,130,000		19,180,000
2008 Series A		8,750,000		-		365,000		8,385,000
2008 Series B		6,295,000		-		390,000		5,905,000
2011 Series A		20,425,000		-		1,125,000		19,300,000
2012 Series A		15,875,000		-		735,000		15,140,000
2014 Series A		10,120,000		-		495,000		9,625,000
2015 Series A		7,540,000		-		425,000		7,115,000
2017 Series A	_		_	15,560,000		-		15,560,000
		96,955,000		15,560,000		6,195,000		106,320,000
Drinking Water Revolving Fund			_					
Refunding Revenue Bonds:								
2005 Series A		11,370,000		-		1,705,000		9,665,000
Drinking Water Refunding								
Revenue Bonds:								
2013 Series A		22,095,000		-		4,925,000		17,170,000
		33,465,000		-		6,630,000		26,835,000
Total Drinking Water Fund		130,420,000	\$ -	15,560,000	\$	12,825,000	-	133,155,000
Less current portion		(12,825,000)	=		: :		1	(13,600,000)
Noncurrent bonds payable –	_						-	
Drinking Water Fund	\$	117,595,000					\$	119,555,000
2 mining with 1 min	=	117,650,000					Ψ.	117,000,000
Total enterprise funds:								
Revenue bonds at par	\$	518,765,000	\$	15,560,000	\$	43,940,000	\$	490,385,000
Current portion	Ψ	(40,700,000)	Ψ=	12,200,000	Ψ	13,7 10,000	Ψ	(40,105,000)
1	φ-						φ-	, , ,
Noncurrent bonds payable	\$ _	478,065,000					\$ _	450,280,000

(A Component Unit of the State of Colorado) Notes to Financial Statements December 31, 2017 and 2016

The following is an analysis of changes in bonds payable for the year ended December 31, 2016:

		Balance						Balance
		January 1, 2016		New issues		Retirements		December 31, 2016
Water Operations Fund:			_				-	
Small Water Resources Program:								
Small Water Resources								
Revenue Bonds:								
1997 Series A	\$	275,000	\$	-	\$	135,000	\$	140,000
2003 Series A		735,000		-		80,000		655,000
2006 Series A		8,315,000	_		_	1,790,000	-	6,525,000
		9,325,000			_	2,005,000	_	7,320,000
Water Revenue Bonds Program:								_
Water Resources Revenue Bonds:								
2004 Series B		4,780,000		-		2,925,000		1,855,000
2004 Series E		1,890,000		-		180,000		1,710,000
2005 Series B		1,370,000		-		115,000		1,255,000
2005 Series F		2,120,000		-		200,000		1,920,000
2008 Series A		7,650,000		-		7,650,000		<u>-</u>
2009 Series A		5,350,000		-		295,000		5,055,000
2010 Series A		51,485,000		-		<u>-</u>		51,485,000
2011 Series A		8,810,000		-		190,000		8,620,000
2011 Series B		10,635,000		-		475,000		10,160,000
2011 Series C		5,910,000		-		20,000		5,890,000
2013 Series A		11,160,000		-		235,000		10,925,000
2014 Series A		16,835,000	_		-	410,000	-	16,425,000
		127,995,000	_		_	12,695,000	_	115,300,000
Total Water Operations Fund		137,320,000	\$	-	\$	14,700,000		122,620,000
Less current portion		(7,240,000)	_		-			(6,190,000)
Noncurrent bonds payable –							-	
Water Operations Fund	\$	130,080,000					\$	116,430,000
•	_							

(A Component Unit of the State of Colorado) Notes to Financial Statements

December 31, 2017 and 2016

		Balance January 1, 2016		New issues	Retirements		Balance December 31, 2016
Water Pollution Control Fund:	_		_			_	
Clean Water Revenue Bonds:							
1996 Series A	\$	10,000	\$	-	\$ 10,000	\$	-
1997 Series A		285,000		-	285,000		-
1998 Series A		115,000		-	70,000		45,000
1998 Series B		305,000		-	115,000		190,000
1999 Series A		165,000		-	65,000		100,000
2000 Series A		515,000		-	515,000		-
2001 Series A		1,555,000		-	400,000		1,155,000
2005 Series A		21,315,000		-	21,315,000		-
2005 Series B		10,210,000		-	10,210,000		-
2006 Series A		12,000,000		-	12,000,000		-
2006 Series B		8,970,000		-	8,970,000		-
2007 Series A		26,205,000		-	26,205,000		-
2008 Series A		8,870,000		-	515,000		8,355,000
2010 Series A		61,350,000		-	2,730,000		58,620,000
2010 Series B		16,915,000		-	885,000		16,030,000
2011 Series A		11,985,000		-	695,000		11,290,000
2014 Series A		9,055,000		-	70,000		8,985,000
2015 Series A		15,580,000		-	715,000		14,865,000
2016 Series A		-		11,505,000	10,000		11,495,000
2016 Series B	_	-		14,180,000		_	14,180,000
	_	205,405,000		25,685,000	85,780,000		145,310,000
Wastewater Revolving Fund Refunding Revenue Bonds:	_		_			-	
2004 Series A		13,895,000		-	13,895,000		-
2005 Series A and A2		37,085,000		-	7,940,000		29,145,000
Clean Water Refunding Revenue Bonds:							
2013 Series A		58,105,000		-	2,555,000		55,550,000
2016 Series A		-		38,850,000	3,130,000		35,720,000
		109,085,000	_	38,850,000	27,520,000		120,415,000
Total Water Pollution	_		_			-	<u> </u>
Control Fund		314,490,000	\$	64,535,000	\$ 113,300,000		265,725,000
Less current portion		(26,640,000)			· 		(21,685,000)
Noncurrent bonds payable – Water Pollution	-	(2,12 2,12 2,1	•				(,,,
Control Fund	\$ _	287,850,000	i			\$	244,040,000

(A Component Unit of the State of Colorado) Notes to Financial Statements December 31, 2017 and 2016

		Balance January 1, 2016		New issues		Retirements		Balance December 31, 2016
Drinking Water Fund:	-		•					
Revenue Bonds:								
Drinking Water Revenue Bonds:								
2006 Series A	\$	7,155,000	\$	-	\$	515,000	\$	6,640,000
2006 Series B		23,375,000		-		2,065,000		21,310,000
2008 Series A		9,500,000		-		750,000		8,750,000
2008 Series B		6,680,000		-		385,000		6,295,000
2011 Series A		21,535,000		-		1,110,000		20,425,000
2012 Series A		16,590,000		-		715,000		15,875,000
2014 Series A		10,630,000		-		510,000		10,120,000
2015 Series A		7,975,000		-		435,000		7,540,000
		103,440,000		-		6,485,000		96,955,000
Drinking Water Revolving Fund								
Refunding Revenue Bonds:								
2005 Series A		12,985,000		-		1,615,000		11,370,000
Drinking Water Refunding								
Revenue Bonds:								
2013 Series A		26,510,000		-		4,415,000		22,095,000
		39,495,000		-		6,030,000		33,465,000
Total Drinking Water Fund	-	142,935,000	\$	-	\$	12,515,000	•	130,420,000
Less current portion		(12,515,000)	•		: :	<u> </u>	=	(12,825,000)
Noncurrent bonds payable –	-	(•				-	(, , , -
Drinking Water Fund	\$	130,420,000					\$	117,595,000
		,:,:	•				Ť:	,
Total enterprise funds:								
Revenue bonds at par	\$	594,745,000	\$	64,535,000	\$	140,515,000	\$	518,765,000
Current portion		(46,395,000)	=		= :		=	(40,700,000)
Noncurrent bonds payable	\$	548,350,000	•				\$	478,065,000
1 tollesitelit collas pajuole	=	2 10,220,000	:				Ψ.	.70,000,000

All the outstanding SWRP bonds are insured by National Public Finance Guaranty, a wholly owned subsidiary of MBIA, Inc. The SWRP bonds are insured as to payment of principal and interest. The Water Resources Revenue Bonds Series 2005B, Series 2009A, Series 2010A, Series 2011A and Series 2013A are insured as to payment of principal and interest by Assured Guaranty Municipal Corp. The Water Resources Revenue Bonds Series 2014A are insured as to payment of principal and interest by Build America Mutual Assurance Company.

As of December 31, 2017, the outstanding bonds of the Authority had original principal amounts of \$23,580,000 for the SWRP, \$116,905,000 for the WRBP, \$331,975,000 for the Clean Water Revenue Bonds, \$178,930,000 for the Wastewater Revolving Fund Refunding Revenue Bonds and Clean Water Refunding Revenue Bonds, \$147,015,000 for the Drinking Water Revolving Fund Bonds and \$55,765,000 for Drinking Water Revolving Fund Refunding Revenue Bonds and Drinking Water Refunding Revenue Bonds, for a total of \$854,170,000. Principal payments on the bonds are made annually and/or semi-annual and interest on the bonds is payable semiannually with interest rates ranging from 2.0% to 5.9% and serial and term principal maturities, including mandatory sinking fund call provisions, extend through the year 2044. All bonds, except the Small Water Resources Revenue Bonds 2006A, the Wastewater Revolving Fund Refunding Revenue Bonds Series 2005A and 2005A-2 and the Drinking Water Revolving Fund Refunding Revenue Bonds Series 2005A, have optional initial

(A Component Unit of the State of Colorado) Notes to Financial Statements December 31, 2017 and 2016

call provisions, generally 8 to 10 years from the issue date. All outstanding bonds with call provisions may be called at par.

During 2017 and 2016, three and four borrowers in each year prepaid their leveraged loan(s) in full from the proceeds of borrower-issued refunding bonds or borrower's available cash. The WRBP and WPCRF bonds associated with these loan prepayments were called or escrowed and legally defeased. The bonds associated with the DWRF prepayments in 2017 will not be called until 2018. The total amounts deposited into the escrow accounts, net of the carrying value of the bonds, was recorded in bond interest expense.

The Authority's debt service requirements to maturity, excluding unamortized original issue discount and premium and deferred costs on refundings, are as follows as of December 31, 2017:

	_	Water Oper	ations	WPCR	<u> </u>	DWRI	F	Total	
		Principal	Interest	Principal	Interest	Principal	Interest	Principal	Interest
2018	\$	4,180,000 \$	5,704,859 \$	22,325,000 \$	10,215,468 \$	13,600,000 \$	5,149,701 \$	40,105,000 \$	21,070,028
2019		4,365,000	5,521,909	22,915,000	9,177,986	11,980,000	4,696,109	39,260,000	19,396,004
2020		2,105,000	5,320,650	20,720,000	8,097,361	11,760,000	4,201,065	34,585,000	17,619,076
2021		2,195,000	5,233,004	20,730,000	7,108,049	9,965,000	3,703,838	32,890,000	16,044,891
2022		2,270,000	5,141,369	17,900,000	6,102,449	13,985,000	3,265,513	34,155,000	14,509,331
2023-2027		21,095,000	23,805,813	86,530,000	18,457,038	38,870,000	10,131,229	146,495,000	52,394,080
2028-2032		38,050,000	16,509,868	43,000,000	6,108,368	24,150,000	3,712,126	105,200,000	26,330,362
2033-2037		29,415,000	5,909,592	9,060,000	938,306	7,695,000	710,757	46,170,000	7,558,655
2038-2042		7,645,000	1,481,851	860,000	27,913	1,150,000	54,476	9,655,000	1,564,240
2043-2044	_	1,870,000	118,250	-				1,870,000	118,250
Total	\$	113,190,000 \$	74,747,165 \$	244,040,000 \$	66,232,938 \$	133,155,000 \$	35,624,814 \$	490,385,000 \$	176,604,917

Total interest expense on bonds for 2017 (including loss on extinguishment) was \$6,013,645, \$9,679,297 and \$4,702,994 and for 2016 (including loss on extinguishment) was \$7,411,945, \$11,116,572 and \$5,077,639 for the Water Operations, Water Pollution Control and Drinking Water Funds, respectively.

The bond resolutions authorizing the various bond issues contain general provisions and provisions related to accounting and financial operations of the Authority. Management of the Authority believes they are in substantial compliance with these provisions.

Pursuant to terms set forth in the bond resolutions, various assets are pledged as security for the respective bonds issued to fund the loans. The pledged assets include loans receivable and investments held in project accounts, debt service reserve funds, debt service funds and various other accounts. Furthermore, as an additional credit enhancement, the Authority elected to cross collateralize the assets between the WPCRF and the DWRF programs.

			2017	1	
			Water		
		Water	Pollution	Drinking	
	_	Operations	Control	Water	Totals
Assets pledged for bonds payable	\$	132,934,284 \$	529,396,656 \$	324,747,918 \$	987,078,858
Bonds payable at par		113,190,000	244,040,000	133,155,000	490,385,000

			2016	ó	
			Water		_
	_	Water Operations	Pollution Control	Drinking Water	Totals
Assets pledged for bonds payable	\$	145,154,522 \$	583,392,977 \$	277,494,300 \$	1,006,041,799
Bonds payable at par		122,620,000	265,725,000	130,420,000	518,765,000

The Authority has provided a Debt Service Bond Reserve Account at least equal to the debt service reserve requirement under the Small Water Resources Bond Resolution. At December 31, 2017 and 2016, the Small Water Resources Debt Service Reserve requirement is \$8,500,000 and was fully funded. This amount is reflected in restricted net position of the Water Operations Enterprise Fund and in the pledged asset totals above. The Authority can issue up to \$150,000,000 (excluding refunding bonds) of outstanding Small Water Resources Revenue Bonds at the current funding level for the Small Water Resources Debt Service Reserve Account. At December 31, 2017 and 2016, the Authority had \$5,165,000 and \$7,320,000 of outstanding Small Water Resources Revenue Bonds, respectively.

Note 7: Refunded Debt

On May 12, 2016, the Authority issued current and advance refunding bonds Series 2016A in the WPCRF for \$38,850,000, and included cash totaling \$31,522,584 to refund \$78,390,000 of bonds from Series 1996A, 1997A, 2000A, 2004AR, 2005A, 2005B, 2006A, 2006B and 2007A. The cash included was from liquidated repurchase agreement investments associated with the refunded bond issues. The net proceeds were allocated to immediately redeem the entire refunded amount of the Series 1996A, 1997A, 2000A, 2004AR, 2005A and 2005B bonds. Proceeds from the Series 2016A, along with cash on hand, were also deposited to an Escrow Account held by the Authority's Trustee to provide future debt service for the early redemption of the Series 2006A, 2006B and 2007A bond issues. As a result, these refunded bonds are considered to be legally defeased and the liability has been removed from the Authority's long-term debt outstanding.

The Authority current refunded 1996A, 1997A, 2000A, 2004AR, 2005A and 2005B Series bonds and advance refunded the 2006A, 2006B and 2007A Series bonds that resulted in an economic gain (net present value savings) of \$6,363,349. A deferred outflow of \$1,666,673 and liability of \$4,935,994 were recorded and will be amortized over the life of the new bonds. The liability represents the refunding savings the Authority is obligated to pass through to the borrowers.

Note 8: Interfund Receivables, Payables and Transfers

The composition of interfund balances as of December 31, 2017 and 2016 is as follows:

Receivable Funds	Payable Funds	_	2017		2016
Water Operations	Water Pollution Control	\$	1,508,157	\$	1,378,025
	Drinking Water	_	1,811,423	_	3,622,230
Total		\$	3,319,580	\$	5,000,255

The outstanding balances between funds result from the Water Operations Fund paying certain operating expenses of the Water Pollution Control Fund and Drinking Water Fund for which it is reimbursed.

	-	2017 Transfer In		2016 Transfer In
Transfer Out	_	Drinking Water	_	Drinking Water
Water Pollution Control	\$	177,190	\$	190,565

Administrative fees collected in the Water Pollution Control Fund were transferred to the Drinking Water Fund to pay certain administrative expenses.

Note 9: Board-designated Accounts

Included in the balance of unrestricted net position of the Water Operations Enterprise Fund are monies designated by the Board for specific purposes. These amounts are not included in restricted net position, because the designations do not meet the definition of restricted net position as defined by accounting principles generally accepted in the United States of America. Board designations were as follows in the Water Operations Enterprise Fund as of December 31:

	2017	_	2016
Self-insurance account	\$ 801,060	\$	800,000
La Plata River escrow account	245,580		451,741
Total Board-designated accounts	\$ 1,046,640	\$	1,251,741

(A Component Unit of the State of Colorado) Notes to Financial Statements December 31, 2017 and 2016

Note 10: EPA Capitalization Grants

The following table details the EPA capitalization grants and matching requirements of \$1 of state match for every \$5 of the base program capitalization grants recognized, by project, during 2017 and 2016. Included in the base program capitalization grants recognized is the principal forgiveness recognized under the WPCRF and the DWRF programs during 2017 and 2016.

	Federal grants recognized 2017		Matching requirement 2017
Water Pollution Control Revolving Fund Projects:		. ,	
Leveraged loans:			
2016B Durango, City of	\$ 2,267,478	\$	453,496
2016A Evans, City of	7,885,827		1,577,165
2010A Glenwood Springs, City of	47,936		9,587
2015A La Junta, City of	804,916		160,983
2015A Louisville, City of	201,690		40,338
2014A Pueblo, City of	286,880		57,376
2011A South Adams County Water and Sanitation District	154,342		30,868
2016A Woodland Park, City of	1,429,812		285,962
Total leveraged loans	13,078,881		2,615,776
Base program direct loans:			
Bennett, Town of	689,727		137,945
Central Clear Creek Sanitation District	1,943,435		388,687
Crested Butte, Town of	925,908		185,182
Fairways Metropolitan District	723,903		144,781
Fowler, Town of	62,570		12,514
Gilcrest, Town of	65,254		13,051
Larimer County LID 2013-1 (Berthoud Estates)	731,652		146,330
Larimer County LID 2013-1 (Western Mini Ranches)	463,415		92,683
Las Animas, City of	60,782		12,156
Loma Linda Sanitation District	22,948		4,590
Monte Vista, City of	1,350		270
Nucla, Town of	33,377		6,675
Pritchett, Town of	33,725		6,745
Wray, Town of	732,406		146,481
	6,490,452		1,298,090
Base program design & engineering direct loans:			
Central Clear Creek Sanitation District	79,786		15,957
	79,786	. ,	15,957
Total Water Pollution Control Revolving Fund	\$ 19,649,119	\$	3,929,824

	Federal grants recognized 2017		Matching requirement 2017
Drinking Water Revolving Fund Projects:		_	
Leveraged loans:			
2015A Denver Southeast Surburban Water & Sanitation District	\$ 1,262,900 \$	5	252,580
2014A Left Hand Water District	1,703,967		340,793
2014A Paonia, Town of	792,090		158,418
2011A Sterling, City of	56,764		11,353
Total leveraged loans	3,815,721	_	763,144
Base program direct loans:			
Antonito, Town of	543,474		108,695
Bennett, Town of	342,461		68,492
Brookside, Town of	6,734		1,347
Burlington, City of	1,047,092		209,418
Center, Town of	138,147		27,629
Costilla County Garcia Domestic Water System	73,742		14,748
Eads, Town of	203,647		40,729
Empire, Town of	148,097		29,619
Evans, City of	91,173		18,235
Forest View Acres Water District	51,471		10,294
Genesee Water & Sanitation District	1,420,331		284,066
Highland Lakes Water District	188,706		37,741
La Plata Archuleta Water District	1,193,076		238,615
Lamar, City of	69,709		13,942
Larkspur, Town of	3,137		627
Oak Creek, Town of	368,579		73,716
Salida, City of	473,789		94,758
	6,363,365	_	1,272,673
Total Drinking Water Revolving Fund	10,179,086	_	2,035,817
Total EPA Capitalization Grants	\$ 29,828,205	\$ _	5,965,641

	Federal grants recognized 2016		Matching requirement 2016
Water Pollution Control Revolving Fund Projects:	2010	•	2010
Leveraged loans:			
2016A Evans, City of	\$ 751,249	\$	150,250
2015A La Junta, Čity of	459,322		91,864
2015A Louisville, City of	8,134,249		1,626,850
2014A Pueblo, City of	469,942		93,988
2011A South Adams County Water and Sanitation District	2,456,098		491,220
2016A Woodland Park, City of	131,859		26,372
Total leveraged loans	12,402,719	•	2,480,544
Base program direct loans:	, - , -		,,-
Ault, Town of	986,360		197,272
Cheraw, Town of	8,527		1,705
Dinosaur, Town of	83,330		16,666
Empire, Town of	8,972		1,794
Estes Park Sanitation District	3,666,649		733,330
Fairways Metropolitan District	505,351		101,070
Fowler, Town of	4,422		884
Gilcrest, Town of	252,208		50,442
Granby, Town of	55,221		11,044
Hotchkiss, Town of	419,392		83,878
La Veta, Town of	8,822		1,764
Larimer County LID 2013-1 (Berthoud Estates)	93,191		18,638
Loma Linda Sanitation District	965,399		193,080
Mansfield Heights Water & Sanitation District	24,173		4,835
Monte Vista, City of	356,481		71,296
Mountain View Villages Water & Sanitation District	797		159
Rocky Ford, City of	14,737		2,947
Shadow Mountain Village Local Improvement District	95,490		19,098
South Sheridan Water, Sanitation Sewer	16 666		2 222
and Storm Drainage District	16,666 154,603		3,333
Woodland Park, City of	,		30,921
Yampa Valley Housing Authority	51,570		10,314
	7,772,361		1,554,472
Base program design & engineering direct loans:	1.62.520		22.704
Bennett, Town of	163,530		32,706
Central Clear Creek Sanitation District	90,658		18,132
La Junta, City of	186,887		37,377
North La Junta	20,284		4,057
	461,359		92,272
Total Water Pollution Control Revolving Fund	\$ 20,636,439	\$	4,127,288

	Federal grants recognized 2016	Matching requirement 2016
Drinking Water Revolving Fund Projects:		
Leveraged loans:		
2014A Left Hand Water District	\$ 9,194,360 \$	1,838,872
2014A Paonia, Town of	517,305	103,461
2012A Rifle, City of	6,173,744	1,234,749
2011A Sterling, City of	971,161	194,232
Total leveraged loans	16,856,570	3,371,314
Base program direct loans:		
Castle Pines Metropolitan District	1,144,097	228,819
Costilla County Garcia Domestic Water System	94,965	18,993
Edgewater, City of	253,596	50,719
Empire, Town of	105,386	21,077
Evans, City of	65,455	13,091
Florissant Water & Sanitation District	69,017	13,803
Granby, Town of	88,013	17,603
Hayden, Town of	221,457	44,291
Larimer County LID 2013-3 (Fish Creek)	176,271	35,254
Larkspur, Town of	1,055,510	211,102
Louviers Water & Sanitation District	15,550	3,110
Manzanola, Town of	185,154	37,031
Paonia, Town of	70,321	14,064
Rangely, Town of	7,775	1,555
South Sheridan Water, Sanitary Sewer		
and Storm Drainage District	15,550	3,110
Wiley, Town of	23,593	4,719
	3,591,710	718,342
Total Drinking Water Revolving Fund	20,448,280	4,089,656
Total EPA Capitalization Grants	\$ 41,084,719 \$	8,216,944

Note 11: Defined Benefit Pension Plan

General Information about the Pension Plan

Plan Description. Eligible employees of the Authority are provided with pensions through the SDTF—a cost-sharing multiple-employer defined benefit pension plan administered by PERA. Plan benefits are specified in Title 24, Article 51 of the Colorado Revised Statutes (C.R.S.), administrative rules set forth at 8 C.C.R. 1502-1, and applicable provisions of the federal Internal Revenue Code. Colorado State law provisions may be amended from time to time by the Colorado General Assembly. PERA issues a publicly available comprehensive annual financial report that can be obtained at www.copera.org/investments/pera-financial-reports.

Benefits Provided. PERA provides retirement, disability, and survivor benefits. Retirement benefits are determined by the amount of service credit earned and/or purchased, highest average salary, the benefit structure(s) under which the member retires, the benefit option selected at retirement, and age at retirement. Retirement eligibility is specified in tables set forth at C.R.S. § 24-51-602, 604, 1713 and 1714.

The lifetime retirement benefit for all eligible retiring employees under the PERA Benefit Structure is the greater of the:

- Highest average salary multiplied by 2.5% and then multiplied by years of service credit.
- The value of the retiring employee's member contribution account plus a 100% match on eligible amounts as of the retirement date. This amount is then annuitized into a monthly benefit based on life expectancy and other actuarial factors.

The service retirement benefit is limited to 100% of highest average salary and also cannot exceed the maximum benefit allowed by federal Internal Revenue Code.

Members may elect to withdraw their member contribution accounts upon termination of employment with all PERA employers; waiving rights to any lifetime retirement benefits earned. If eligible, the member may receive a match of either 50% or 100% on eligible amounts depending on when contributions were remitted to PERA, the date employment was terminated, whether five years of service credit has been obtained and the benefit structure under which contributions were made.

Benefit recipients who elect to receive a lifetime retirement benefit are generally eligible to receive post-retirement cost-of-living adjustments (COLAs), referred to as annual increases in the C.R.S. Benefit recipients under the PERA benefit structure who began eligible employment before January 1, 2007 receive an annual increase of 2%, unless PERA has a negative investment year, in which case the annual increase for the next three years is the lesser of 2% or the average of the Consumer Price Index for Urban Wage Earners and Clerical Workers (CPI-W) for the prior calendar year. Benefit recipients under the PERA benefit structure who began eligible employment after January 1, 2007 receive an annual increase of the lesser of 2% or the average CPI-W for the prior calendar year, not to exceed 10% of PERA's Annual Increase Reserve (AIR) for the SDTF.

Disability benefits are available for eligible employees once they reach five years of earned service credit and are determined to meet the definition of disability. The disability benefit amount is based on the retirement benefit formula shown above considering a minimum 20 years of service credit, if deemed disabled.

Colorado Water Resources and Power Development Authority (A Component Unit of the State of Colorado)

Notes to Financial Statements December 31, 2017 and 2016

Survivor benefits are determined by several factors, which include the amount of earned service credit, highest average salary of the deceased, the benefit structure(s) under which service credit was obtained, and the qualified survivor(s) who will receive the benefits.

Contributions. Eligible employees and the Authority are required to contribute to the SDTF at a rate set by Colorado statute. The contribution requirements are established under C.R.S. § 24-51-401, et seq. Eligible employees are required to contribute 8% of their PERA-includable salary. The employer contribution requirements for all employees are summarized in the table below:

	For the Year Ended December 31, 2016	For the Year Ended December 31, 2017
Employer Contribution Rate ¹	10.15%	10.15%
Amount of Employer Contribution apportioned to the Health Care Trust Fund as specified in C.R.S. § 24-51-208(1)(f) ¹	(1.02)%	(1.02)%
Amount Apportioned to the SDTF ¹	9.13%	9.13%
Amortization Equalization Disbursement (AED) as specified in C.R.S. § 24-51-411 ¹	4.60%	5.00%
Supplemental Amortization Equalization Disbursement (SAED) as specified in C.R.S. § 24-51-411 ¹	4.50%	5.00%
Total Employer Contribution Rate to the SDTF ¹	18.23%	19.13%

¹ Rates are expressed as a percentage of salary as defined in C.R.S. § 24-51-101(42)

Employer contributions are recognized by the SDTF in the period in which the compensation becomes payable to the member and the Authority is statutorily committed to pay the contributions to the SDTF. Employer contributions recognized by the SDTF from the Authority were \$222,471 and \$204,771 for the years ended December 31, 2017 and 2016, respectively.

Pension Liabilities, Pension Expense, Deferred Outflows of Resources and Deferred Inflows of Resources Related to Pensions

At December 31, 2017 and 2016, the Authority reported a liability of \$7,241,921 and \$4,095,207, respectively, for its proportionate share of the net pension liability. The net pension liability was measured as of December 31, 2016 and 2015, respectively, and the total pension liability used to calculate the net pension liability was determined by actuarial valuations as of December 31, 2015 and 2014, respectively. Standard update procedures were used to roll forward the total pension liability to December 31, 2016 and 2015. The Authority's proportion of the net pension liability was based on the Authority's contributions to the SDTF for the calendar year associated with the above measurement date relative to the total contributions of participating employers to the SDTF.

At December 31, 2016, the Authority's proportion was 0.039%, which was the same as its proportion measured as of December 31, 2015. At December 31, 2015, the Authority's proportion was 0.039%, which was an increase of 0.004% from its proportion measured as of December 31, 2014.

(A Component Unit of the State of Colorado) Notes to Financial Statements December 31, 2017 and 2016

For the years ended December 31, 2017 and 2016, the Authority recognized pension expense of \$1,610,427 and \$482,501, respectively. At December 31, 2017 and 2016, the Authority reported deferred outflows of resources and deferred inflows of resources related to pensions from the following sources:

	2017				
	Deferred Outflows Defer			Deferred Inflows	
		of Resources		of Resources	
Difference between expected and actual experience	\$	71,987	\$		
Changes of assumptions or other inputs		1,842,391		22,291	
Net difference between projected and actual					
earnings on pension plan investments		240,075			
Changes in proportion		126,168			
Contributions subsequent to the measurement date		222,471			
Total	\$ _	2,503,092	\$	22,291	

	2016				
	Deferred Outflows		Deferred Inflows		
_	of Resources		of Resources		
\$	59,633	\$	126		
	_		48,476		
	308,570				
	205,728		8,060		
	204,771		_		
\$	778,702	\$	56,662		
	\$ _	Deferred Outflows of Resources \$ 59,633 308,570 205,728 204,771	Deferred Outflows of Resources \$ 59,633 \$ 308,570 205,728 204,771		

At December 31, 2017, the Authority reported \$222,471, as deferred outflows of resources related to pensions resulting from Authority contributions subsequent to the measurement date that will be recognized as a reduction of the net pension liability in the year ending December 31, 2018. Other amounts reported as deferred outflows of resources and deferred inflows of resources at December 31, 2016 related to pensions will be recognized in pension expense as follows:

Year Ending December 31,	Amount		
2018	\$	1,268,561	
2019		920,654	
2020		66,574	
2021		2,541	
	\$	2,258,330	

(A Component Unit of the State of Colorado) Notes to Financial Statements December 31, 2017 and 2016

Actuarial Assumptions. The total pension liability in the December 31, 2015 and 2014 actuarial valuations were determined using the following actuarial assumptions and other inputs, applied to all periods included in the measurement:

Actuarial cost method	Entry Age
Price inflation	2.80%
Real wage growth	1.10%
Wage inflation	3.90%
Salary increases, including wage inflation	3.90 - 9.57%
Long-term investment Rate of Return, net of pension	
plan investment expenses, including price inflation	7.50%
Discount rate	7.50%
Future post-retirement benefit increases:	
PERA Benefit Structure hired prior to January 1,	
2007; (automatic)	2.00%
PERA Benefit Structure hired after December 31,	
2006 (ad hoc, substantively automatic)	Financed by the
	Annual Increase Reserve

Based on the 2016 experience analysis and the October 28, 2016 actuarial assumptions workshop, revised economic and demographic assumptions were adopted by PERA's Board on November 18, 2016 and effective as of December 31, 2016. These revised assumptions shown below were reflected in the roll-forward calculation of the total pension liability from December 31, 2015 to December 31, 2016:

Actuarial cost method	Entry age
Price inflation	2.40%
Real wage growth	1.10%
Wage inflation	3.50%
Salary increases, including wage inflation	3.50 - 9.17%
Long-term investment Rate of Return, net of pension	
plan investment expenses, including price inflation	7.25%
Discount rate	5.26%
Post-retirement benefit increases:	
PERA benefit structure hired prior to January 1,	
2007 and DPS benefit structure (automatic)	2.00%
PERA benefit structure hired after December 31,	
2006 (ad hoc, substantively automatic)	Financed by the
	Annual Increase Reserve

Mortality rates used in the December 31, 2015 measurement period were based on the RP-2000 Combined Mortality Table for Males or Females, as appropriate, with adjustments for mortality improvements based on a projection of Scale AA to 2020 with Males set back one year, and Females set back two years. Active member mortality was based upon the same mortality rates but adjusted to 55% of the base rate for males and 40% of the base rate for females. For disabled retirees, the RP-2000 Disabled Mortality Table (set back two years for males and set back two years for females) was assumed.

The actuarial assumptions used in the December 31, 2015 measurement period were based on the results of an actuarial experience study for the period January 1, 2008 through December 31, 2011, adopted by PERA's Board on November 13, 2012, and an economic assumption study, adopted by PERA's Board on

(A Component Unit of the State of Colorado) Notes to Financial Statements December 31, 2017 and 2016

November 15, 2013 and January 17, 2014. There were no changes to assumptions or other inputs from the prior measurement period.

As a result of the 2016 experience analysis and the October 28, 2016 actuarial assumptions workshop, revised economic and demographic actuarial assumptions including withdrawal rates, retirement rates for early reduced and unreduced retirement, disability rates, administrative expense load, and pre- and post-retirement and disability mortality rates were adopted by PERA's Board on November 18, 2016 to more closely reflect PERA's actual experience. As the revised economic and demographic assumptions are effective as of the measurement date, December 31, 2016, these revised assumptions were reflected in the total pension liability roll-forward procedures.

Healthy mortality assumptions for active members reflect the RP-2014 White Collar Employee Mortality Table, a table specifically developed for actively working people. To allow for an appropriate margin of improved mortality prospectively, the mortality rates incorporate a 70% factor applied to male rates and a 55% factor applied to female rates.

Healthy, post-retirement mortality assumptions reflect the RP-2014 Healthy Annuitant Mortality Table, adjusted as follows:

- Males: Mortality improvement projected to 2018 using the MP-2015 projection scale, a 73% factor applied to rates for ages less than 80, a 108% factor applied to rates for ages 80 and above, and further adjustments for credibility.
- **Females:** Mortality improvement projected to 2020 using the MP-2015 projection scale, a 78% factor applied to rates for ages less than 80, a 109% factor applied to rates for ages 80 and above, and further adjustments for credibility.

For disabled retirees, the mortality assumption was changed to reflect 90% of the RP-2014 Disabled Retiree Mortality Table.

The long-term expected return on plan assets is reviewed as part of regular experience studies prepared every four or five years for PERA. Recently, this assumption has been reviewed more frequently. The most recent analyses were outlined in presentations to PERA's Board on October 28, 2016. As a result of the October 28, 2016 actuarial assumptions workshop and the November 18, 2016 PERA Board meeting, the economic assumptions changed, effective December 31, 2016, as follows:

- Investment rate of return assumption decreased from 7.50% per year, compounded annually, net of investment expenses to 7.25% per year, compounded annually, net of investment expenses.
- Price inflation assumption decreased from 2.80% per year to 2.40% per year.
- Real rate of investment return assumption increased from 4.70% per year, net of investment expenses, to 4.85% per year, net of investment expenses.
- Wage inflation assumption decreased from 3.90% per year to 3.50% per year.

Several factors were considered in evaluating the long-term rate of return assumption for the SDTF, including long-term historical data, estimates inherent in current market data, and a log-normal distribution analysis in which best-estimate ranges of expected future real rates of return (expected return,

(A Component Unit of the State of Colorado) Notes to Financial Statements December 31, 2017 and 2016

net of investment expense and inflation) were developed by the investment consultant for each major asset class. These ranges were combined to produce the long-term expected rate of return by weighting the expected future real rates of return by the target asset allocation percentage and then adding expected inflation.

The target allocation and best estimates of geometric real rates of return for each major asset class are summarized in the following table for each measurement date:

	December		December 31, 2015		
		30 Year Expected		10 Year Expected	
		Geometric Real		Geometric Real	
Asset Class	Target Allocation	Rate of Return	Target Allocation	Rate of Return	
U.S. Equity – Large Cap	21.20%	4.30%	26.76%	5.00%	
U.S. Equity – Small Cap	7.42%	4.80%	4.40%	5.19%	
Non U.S. Equity – Developed	18.55%	5.20%	22.06%	5.29%	
Non U.S. Equity – Emerging	5.83%	5.40%	6.24%	6.76%	
Core Fixed Income	19.32%	1.20%	24.05%	0.98%	
High Yield	1.38%	4.30%	1.53%	2.64%	
Long Duration Gov't/Credit	0.00%	0.00%	0.53%	1.57%	
Non U.S. Fixed Income- Developed	1.84%	0.60%	0.00%	0.00%	
Emerging Market Debt	0.46%	3.90%	0.43%	3.04%	
Core Real Estate	8.50%	4.90%	7.00%	5.09%	
Opportunity Fund	6.00%	3.80%	0.00%	0.00%	
Private Equity	8.50%	6.60%	7.00%	7.15%	
Cash	1.00%	0.20%	0.00%	0.00%	
Total	100.00%	•	100.00%	•	

In setting the long-term expected rate of return, projections employed to model future returns provide a range of expected long-term returns that, including expected inflation, ultimately support a long-term expected rate of return assumption of 7.25% and 7.50% for the 2016 and 2015 measurement dates, respectively.

Discount Rate. The discount rate used to measure the total pension liability was 5.26% for the 2016 measurement date and 7.50% for the 2015 measurement date. The projection of cash flows used to determine the discount rate applied the actuarial cost method and assumptions shown above. In addition, the following methods and assumptions were used in the projection of cash flows for each measurement date presented, as applicable:

- Updated economic and demographic actuarial assumptions adopted by PERA's Board on November 18, 2016.
- Total covered payroll for the initial projection year consists of the covered payroll of the active membership present on the valuation date and the covered payroll of future plan members assumed to be hired during the year. In subsequent projection years, total covered payroll was assumed to increase annually at a rate of 3.50% and 3.90% in the 2016 and 2015 measurement period, respectively.

- Employee contributions were assumed to be made at the current member contribution rate. Employee contributions for future plan members were used to reduce the estimated amount of total service costs for future plan members.
- Employer contributions were assumed to be made at rates equal to the fixed statutory rates specified in law, including current and estimated future AED and SAED, until the Actuarial Value Funding Ratio reaches 103%, at which point, the AED and SAED will each drop 0.50% every year until they are zero. Additionally, estimated employer contributions included reductions for the funding of the AIR and retiree health care benefits. For future plan members, employer contributions were further reduced by the estimated amount of total service costs for future plan members not financed by their member contributions.
- Employer contributions and the amount of total service costs for future plan members were based upon a process used by the plan to estimate future actuarially determined contributions assuming an analogous future plan member growth rate.
- The AIR balance was excluded from the initial fiduciary net position, as, per statute, AIR amounts cannot be used to pay benefits until transferred to either the retirement benefits reserve or the survivor benefits reserve, as appropriate. As the ad hoc postretirement benefit increases financed by the AIR are defined to have a present value at the long-term expected rate of return on plan investments equal to the amount transferred for their future payment, AIR transfers to the fiduciary net position and the subsequent AIR benefit payments have no impact on the Single Equivalent Interest Rate (SEIR) determination process when the timing of AIR cash flows is not a factor (*i.e.*, the plan's fiduciary net position is not projected to be depleted). When AIR cash flow timing is a factor in the SEIR determination process (*i.e.*, the plan's fiduciary net position is projected to be depleted), AIR transfers to the fiduciary net position and the subsequent AIR benefit payments were estimated and included in the projections.
- Benefit payments and contributions were assumed to be made at the end of the month.

Based on the above assumptions and methods, the projection test indicates the SDTF's fiduciary net position was projected to be depleted in 2039 and, as a result, the municipal bond index rate was used in the determination of the discount rate. The long-term expected rate of return of 7.25% on pension plan investments was applied to periods through 2039 and the municipal bond index rate, the December average of the Bond Buyer General Obligation 20-year Municipal Bond Index published weekly by the Board of Governors of the Federal Reserve System, was applied to periods on and after 2039 to develop the discount rate. For the 2016 measurement date, the municipal bond index rate was 3.86%, resulting in a discount rate of 5.26%.

As of the 2015 measurement date, the projection test indicated the SDTF's fiduciary net position was projected to be available to make all projected future benefit payments of current plan members. Therefore, the long-term expected rate of return on plan investments of 7.50% was applied to all periods of projected benefit payments to determine the total pension liability. The discount rate determination did not use a municipal bond index rate and the discount rate was 7.50%, 2.24% higher compared to the 2016 measurement date. There was no change in the discount rate from the 2014 measurement date.

Sensitivity of the Authority's Proportionate Share of the Net Pension Liability to Changes in the Discount Rate. The following presents the proportionate share of the net pension liability calculated using the discount rate of 5.26%, as well as what the proportionate share of the net pension liability would be if it were calculated using a discount rate that is one-percentage-point lower (4.26%) or one-percentage-point higher (6.26%) than the current rate:

	1% Decrease	Current Discount	1% Increase
	(4.26%)	Rate (5.26%)	(6.26%)
Proportionate share of the net pension liability	\$ 8,969,567	\$ 7,241,921	\$ 5,822,526

Pension Plan Fiduciary Net Position. Detailed information about the SDTF's fiduciary net position is available in PERA's comprehensive annual financial report which can be obtained at www.copera.org/investments/pera-financial-reports.

Note 12: Defined Contribution Pension Plan

Voluntary Investment Program

Plan Description. Employees of the Authority that are also members of the SDTF may voluntarily contribute to the Voluntary Investment Program, an Internal Revenue Code Section 401(k) defined contribution plan administered by PERA. Title 24, Article 51, Part 14 of the C.R.S., as amended, assigns the authority to establish the Plan provisions to the PERA Board of Trustees. PERA issues a publicly available comprehensive annual financial report for the Program. That report can be obtained at www.copera.org/investments/pera-financial-reports.

Funding Policy. The Voluntary Investment Program is funded by voluntary member contributions up to the maximum limits set by the Internal Revenue Service, as established under Title 24, Article 51, Section 1402 of the C.R.S., as amended. The Authority does not match contributions made by members of the plan. Employees are immediately vested in their own contributions and investment earnings. For the years ended December 31, 2017 and 2016, program members contributed \$85,350 and \$85,751 for the Voluntary Investment Program, respectively.

Note 13: Other Post-Employment Benefits

Health Care Trust Fund

Plan Description. The Authority contributes to the Health Care Trust Fund (HCTF), a cost-sharing multiple-employer healthcare trust administered by PERA. The HCTF benefit provides a health care premium subsidy and health care programs (known as PERACare) to PERA-participating benefit recipients and their eligible beneficiaries. Title 24, Article 51, Part 12 of the C.R.S., as amended, establishes the HCTF and sets forth a framework that grants authority to the PERA Board to contract, self-insure and authorize disbursements necessary in order to carry out the purposes of the PERACare program, including the administration of health care subsidies. PERA issues a publicly available comprehensive annual financial report that includes financial statements and required supplementary information for the HCTF. That report can be obtained at www.copera.org/investments/pera-financial-reports.

Funding Policy. The Authority is required to contribute at a rate of 1.02% of PERA-includable salary for all PERA members as set by statute. No member contributions are required. The contribution requirements for the Authority are established under Title 24, Article 51, Part 4 of the C.R.S., as amended. The apportionment of the contributions to the HCTF is established under Title 24, Article 51, Section 208(1)(f) of the C.R.S., as amended. For the years ended 2017, 2016 and 2015, the Authority's contributions to the HCTF were \$11,862, \$11,457 and \$11,028, respectively, equal to their required contributions for each year.

Note 14: Commitments

Leases

The Authority renewed its office facilities operating lease for six years with a termination date of December 31, 2018. Rent expense totaled \$142,863 and \$140,432 for 2017 and 2016, respectively. Below is a schedule of the noncancelable lease payments due as of December 31, 2017:

Year	 Rent
2018	\$ 124,219

Note 15: Tax, Spending and Debt Limitations

In November 1992, the voters of Colorado approved Amendment 1, referred to as the Taxpayer's Bill of Rights (TABOR), which added Section 20 to Article X of the Colorado Constitution. TABOR contains tax, spending, revenue, and debt limitations which apply to the State of Colorado and all local governmental agencies.

Enterprises, defined as government-owned businesses authorized to issue revenue bonds and receiving less than 10% of annual revenue in grants from all state and local governmental agencies combined, are excluded from the provisions of TABOR. The Authority's management believes that its operations qualify for this exclusion. However, TABOR is complex and subject to interpretation. Many of the provisions, including the qualification as an enterprise, may require judicial interpretation.

Note 16: Risk Management and Contingencies

The Authority is exposed to various risks of loss related to torts; thefts of, damage to, or destruction of assets; errors or omissions; injuries to employees; or acts of God. The Authority maintains commercial insurance for most risks of loss, excluding directors' and officers' legal liability for which the Authority is self-insured through a board-designated account. The Authority is fully insured for employee healthcare through PERA. There were no significant reductions in insurance coverage from the prior year, and there have been no settlements that exceed the Authority's insurance coverage during the past three years.

The Authority receives federal grant funds from the EPA. These amounts are subject to audit and adjustment by the federal government. Any disallowed claims, including amounts already collected, may constitute a liability of the Authority. The amount, if any, of expenses which may be disallowed by the federal government cannot be determined at this time, although the Authority expects such amounts, if any, to be immaterial to its financial operations.

Note 17: Subsequent Events

The capitalization grants in both the WPCRF and DWRF programs require that a minimum amount of the grant be used for additional subsidy. Additional subsidy can be grants, principal forgiveness, or negative interest loans. The Authority uses principal forgiveness as the additional subsidy. In the event there are remaining principal forgiveness funds available (un-awarded), which is generally not known or approved until January of the year subsequent to the loan executions, the Authority, with approval and coordination with the WCQD will award the remaining funds to eligible disadvantaged community loans that were executed during the year and reduce the outstanding balance of the loan as of the current year-end. The Authority recorded additional principal forgiveness in 2017 that was approved in 2018 in the WPCRF and DWRF programs of \$644,100 and \$1,175,701, respectively.

THIS PAGE LEFT BLANK INTENTIONALLY

REQUIRED SUPPLEMENTARY INFORMATION

(A Component Unit of the State of Colorado)

Schedule of the Authority's Proportionate Share of the Net Pension Liability (PERA – SDTF) Last Ten Fiscal Years *

	2017		2016		2015		2014
Authority's proportion of the net pension liability (asset)	0.039%		0.039%		0.035%		0.036%
Authority's proportionate share of the net pension liability (asset)	\$	7,241,921	\$	4,095,207	\$	3,332,749	\$ 3,182,700
Authority's covered-employee payroll	\$	1,123,266	\$	1,081,132	\$	953,971	\$ 919,869
Authority's proportionate share of the net pension liability (asset) as a percentage of its covered-employee payroll		645%		379%	6 349%		346%
Plan fiduciary net position as a percentage of the total pension liability		42.60%		56.10%		59.84%	61.08%

Information above is presented as of the measurement date for the respective reporting periods

^{*} Information is not currently available for prior years; additional years will be displayed as they become available

(A Component Unit of the State of Colorado) Schedule of the Authority's Contributions (PERA - SDTF) Last Ten Fiscal Years *

	2017 2016		2015		2014		
Contractually required	\$ 222,471	\$	204,771	\$	186,927	\$	156,737
Contributions in relation to the contractually required contribution	222,471		204,771		186,927		156,737
Contribution deficiency (excess)	\$ _	\$		\$		\$	_
Authority's covered-employee payroll	\$ 1,162,945	\$	1,123,266	\$	1,081,132	\$	953,971
Contributions as a percentage	19.13%		18.23%		17.29%		16.43%

Information above is presented as of the Authority's fiscal year for the respective reporting periods * Information is not currently available for prior years; additional years will be displayed as they

become available

(A Component Unit of the State of Colorado) Notes to Required Supplementary Information December 31, 2017 and 2016

Changes in actuarial assumptions

Changes in assumptions or other inputs effective for the December 31, 2016 measurement period are as follows:

- The investment return assumption was lowered from 7.50% to 7.25%.
- The price inflation assumption was lowered from 2.80% to 2.40%.
- The real rate of investment return assumption increased from 4.70% per year, net of investment expenses, to 4.85% per year, net of investment expenses.
- The wage inflation assumption was lowered from 3.90% to 3.50%.
- The mortality tables were changed from RP-2000 Combined Mortality Table for Males and Females, as appropriate, with adjustments for mortality improvements based on a projection scale of Scale AA to 2020 to RP-2014 White Collar Employee Mortality for active employees, RP-2014 Healthy Annuitant Mortality tables projected to 2020 using the MP-2015 projection scale for retirees, or RP-2014 Disabled Retiree Mortality Table for disabled retirees.
- The discount rate was lowered from 7.50% to 5.26%.

SUPPLEMENTARY INFORMATION

THIS PAGE LEFT BLANK INTENTIONALLY

(A Component Unit of the State of Colorado)

Regulatory Basis

Combining Schedule of Net Position Water Pollution Control Fund

Year Ended December 31, 2017

A	State Revolving		Nonrevolving		Water Pollution
Assets	<u>Fund</u>		Fund		Control Fund
Current assets: Cash and cash equivalents \$	112 127 940	\$	12 901 445	\$	126 010 204
	112,127,849	Э	13,891,445 236,298	Ф	126,019,294 236,298
Federal grants receivable Investment income receivable	124 997				236,298 151,649
Loans receivable	134,887 39,213,104		16,762		39,213,104
			2 020 906		
Accounts receivable – borrowers	3,026,816		2,030,806		5,057,622
Restricted assets:	27,249,773		015 449		29 165 221
Cash and cash equivalents Investments	5,401,605		915,448		28,165,221 5,401,605
Investment income receivable	274,551		-		274,551
Total current assets			17,000,750		
Noncurrent assets:	187,428,585		17,090,759		204,519,344
Restricted assets: Cash and cash equivalents	19,515,049				19,515,049
			-		
Investments	48,545,834		-		48,545,834
Investment income receivable	556,687		-		556,687
Loans receivable	488,919,025		-		488,919,025
Total noncurrent assets	557,536,595		- 15.000.550		557,536,595
Total assets	744,965,180		17,090,759		762,055,939
Deferred Outflows of Resources - Refunding Costs	3,059,167		-		3,059,167
Liabilities Current liabilities:					
Project costs payable – direct loans	9,501,089		-		9,501,089
Project costs payable – leveraged loans	73,928,076		-		73,928,076
Bonds payable	22,325,000		-		22,325,000
Accrued interest payable	3,429,114		-		3,429,114
Accounts payable – borrowers	509,068		-		509,068
Due to other funds	-		1,508,157		1,508,157
Total current liabilities	109,692,347	•	1,508,157		111,200,504
Noncurrent liabilities:					
Project costs payable – direct loans	3,509,221		-		3,509,221
Bonds payable	221,715,000		-		221,715,000
Advance payable	-		1,605,643		1,605,643
Other liabilities	8,013,558		-		8,013,558
Total noncurrent liabilities	233,237,779	-	1,605,643		234,843,422
Total liabilities	342,930,126	-	3,113,800		346,043,926
Deferred Inflows of Resources - Refunding Benefits	139,284	•	-		139,284
Net Position					
Restricted	404,954,937		13,976,959		418,931,896
Total net position \$	404,954,937	\$	13,976,959	\$	418,931,896
Total net position •	707,757,757	•	13,770,333	Ψ	710,731,890

See accompanying notes to regulatory basis schedules

(A Component Unit of the State of Colorado)

Regulatory Basis

Combining Schedule of Revenues, Expenses and Changes in Net Position Water Pollution Control Fund Year Ended December 31, 2017

		State Revolving Fund	Nonrevolving Fund		Water Pollution Control Fund
Operating revenues:				•	
Interest on loans	\$	7,971,756	\$ -	\$	7,971,756
Interest on investments Loan administrative fees:		4,244,815	195,788		4,440,603
Program revenue		-	1,631,033		1,631,033
Non-program revenue		-	4,103,758		4,103,758
EPA grants		-	376,343		376,343
Other		59,105	-		59,105
Total operating revenues	_	12,275,676	 6,306,922		18,582,598
Operating expenses:					
Interest on bonds		9,679,297	-		9,679,297
Grant administration		-	3,557,087		3,557,087
EPA set asides		-	376,343		376,343
Loan principal forgiven		2,705,502	-		2,705,502
Other		_	 76,400		76,400
Total operating expenses	_	12,384,799	 4,009,830		16,394,629
Operating income (loss)		(109,123)	2,297,092		2,187,969
EPA capitalization grants		19,649,119	-		19,649,119
Transfers in (out)		3,920,794	(4,097,984)	_	(177,190)
Change in net position	_	23,460,790	(1,800,892)	_	21,659,898
Net position, beginning of year	_	381,494,147	 15,777,851		397,271,998
Net position, end of year	\$ _	404,954,937	\$ 13,976,959	\$	418,931,896

See accompanying notes to regulatory basis schedules

(A Component Unit of the State of Colorado)

Regulatory Basis

Notes to the Regulatory Basis of the Combining Schedule of Net Position and the Combining Schedule of Revenues, Expenses and Changes in Net Position Water Pollution Control Fund

December 31, 2017

Note 1: Purpose

The Regulatory Basis Combining Schedule of Net Position and the Combining Schedule of Revenues, Expenses and Changes in Net Position have been prepared as required by the EPA for purposes of segregating the activities of the Water Pollution Control Fund between the State Revolving Fund and Nonrevolving Fund. The State Revolving Fund and Nonrevolving Fund are activities within the Water Pollution Control Enterprise Fund, a major fund for accounting purposes. The State Revolving Fund and Nonrevolving Fund, individually, do not constitute a fund for reporting purposes under generally accepted accounting principles. The regulatory basis in the aggregate is consistent with generally accepted accounting principles.

Note 2: Grant Administration

All loan administrative fees revenues and expenses related to the operation of the Water Pollution Control Fund, including the administration of EPA capitalization grants, are accounted for in the Nonrevolving Fund.

Note 3: Advance Payable

The Nonrevolving Fund accounts for the advance from the Water Operations Fund. A cash advance is made, as needed, to the Nonrevolving Fund to meet the state match requirement of EPA capitalization grants. The cash transferred to the State Revolving Fund is included in the net transfers line item. The advance is periodically repaid to the Water Operations Fund with revenue generated from loan administrative fees paid by borrowers.

(A Component Unit of the State of Colorado)

Regulatory Basis

Combining Schedule of Net Position

Drinking Water Fund

Year Ended December 31, 2017

Assets		State Revolving Fund		Nonrevolving Fund		Drinking Water Fund
Current assets:						
Cash and cash equivalents	\$	62,854,820	\$	8,536,368	\$	71,391,188
Federal grants receivable		-		1,101,328		1,101,328
Investment income receivable		73,783		10,272		84,055
Loans receivable		26,212,366		=		26,212,366
Accounts receivable – borrowers		1,138,843		1,259,641		2,398,484
Restricted assets:						
Cash and cash equivalents		17,402,446		151,770		17,554,216
Investments		5,663,386		-		5,663,386
Investment income receivable		192,883		-		192,883
Total current assets		113,538,527	-	11,059,379	_	124,597,906
Noncurrent assets:			_		_	
Restricted assets:						
Cash and cash equivalents		19,245,753		-		19,245,753
Investments		39,448,571		-		39,448,571
Investment income receivable		487,611		=		487,611
Loans receivable		304,778,479		-		304,778,479
Total noncurrent assets	-	363,960,414	-	-	-	363,960,414
Total assets		477,498,941	-	11,059,379	_	488,558,320
Deferred Outflows of Resources - Refunding Costs		120,405	_	-	_	120,405
Liabilities						
Current liabilities:						
Project costs payable – direct loans		6,968,543		_		6,968,543
Project costs payable – leveraged loans		26,986,801		_		26,986,801
Bonds payable		13,600,000		_		13,600,000
Accrued interest payable		1,653,874		_		1,653,874
Accounts payable – borrowers		152,427		254		152,681
Due to other funds		132,127		1,811,423		1,811,423
Accounts payable – other		_		71,908		71,908
Other liabilities		_		14,671		14,671
Total current liabilities	_	49,361,645	-	1,898,256	-	51,259,901
Noncurrent liabilities:	_	77,301,073	-	1,070,230	-	31,237,701
Project costs payable – leveraged loans		38,311,164		_		38,311,164
Bonds payable		119,555,000		_		119,555,000
Advance payable		119,333,000		6,360,930		6,360,930
Other liabilities		1,119,252		(14,671)		1,104,581
Total noncurrent liabilities		158,985,416	-	6,346,259	_	165,331,675
Total liabilities	_	208,347,061	-	8,244,515	_	216,591,576
			-	8,244,313	_	
Deferred Inflows of Resources - Refunding Benefits		26,411		-		26,411
Net Position						
Restricted		269,245,874		1,064,900		270,310,774
Unrestricted			_	1,749,964		1,749,964
Total net position	\$	269,245,874	\$	2,814,864	\$	272,060,738

See accompanying notes to regulatory basis schedules

(A Component Unit of the State of Colorado)

Regulatory Basis

Combining Schedule of Revenues, Expenses and Changes in Net Position Drinking Water Fund

Year Ended December 31, 2017

		State Revolving Fund		Nonrevolving Fund		Drinking Water Fund
Operating revenues:	_					
Interest on loans	\$	3,166,431	\$	681	\$	3,167,112
Interest on investments		2,406,143		131,743		2,537,886
Loan administrative fees		-		4,063,887		4,063,887
EPA grants:						
Administrative		-		573,760		573,760
Small Systems Training and Technical						
Assistance Program		-		239,875		239,875
Capacity Development		-		1,890,020		1,890,020
Wellhead Protection		-		1,083,189		1,083,189
Public Water System Supervision		-		1,060,198		1,060,198
Other	_	29,552	_		_	29,552
Total operating revenues	_	5,602,126	-	9,043,353	-	14,645,479
Operating expenses:						
Interest on bonds		4,702,994		_		4,702,994
Grant administration – state funded		-		1,705,714		1,705,714
EPA set asides:						
Administrative		-		573,760		573,760
Small Systems Training and Technical						
Assistance Program		-		239,875		239,875
Capacity Development		-		1,890,020		1,890,020
Wellhead Protection		-		1,083,189		1,083,189
Public Water System Supervision		-		1,060,198		1,060,198
Loan principal forgiven		2,604,015		-		2,604,015
Other		-		58,669		58,669
Total operating expenses	_	7,307,009	-	6,611,425	-	13,918,434
Operating income (loss)		(1,704,883)		2,431,928		727,045
EPA capitalization grants		10,179,086		-		10,179,086
Transfers in (out)	_	4,993,462	_	(4,816,272)	_	177,190
Change in net position	_	13,467,665	-	(2,384,344)	-	11,083,321
Net position, beginning of year	_	255,778,209		5,199,208	_	260,977,417
Net position, end of year	\$	269,245,874	\$	2,814,864	\$	272,060,738

See accompanying notes to regulatory basis schedules

(A Component Unit of the State of Colorado)

Regulatory Basis

Notes to the Regulatory Basis of the Combining Schedule of Net Position and the Combining Schedule of Revenues, Expenses and Changes in Net Position

Drinking Water Fund

December 31, 2017

Note 1: Purpose

The Regulatory Basis Combining Schedule of Net Position and the Combining Schedule of Revenues, Expenses and Changes in Net Position have been prepared as required by the EPA for purposes of segregating the activities of the State Revolving Fund and Nonrevolving Fund. The State Revolving Fund and Nonrevolving Fund, a major fund for accounting purposes. The State Revolving Fund and Nonrevolving Fund, individually, do not constitute a fund for reporting purposes under generally accepted accounting principles. The regulatory basis in the aggregate is consistent with generally accepted accounting principles.

Note 2: Nonrevolving Fund

The Authority issues direct loans to eligible municipalities which are funded with money from sources other than the State Revolving Funds. These loans are accounted for in the Nonrevolving Fund. All three loans previously outstanding matured in 2017 and there are no nonfederal direct loans at December 31, 2017.

Note 3: Grant Administration

All administrative expenses, both federally and state (loan surcharge fees) funded, related to the operation of the Drinking Water Fund, including the administration of EPA capitalization grants and set aside programs, are accounted for in the Nonrevolving Fund.

Note 4: Set Aside Revenue and Expenses

The set aside activities of the Drinking Water Fund are recorded in the Nonrevolving Fund. Set asides for each capitalization grant, other than for administration, are provided to public and private entities to improve the performance or quality of drinking water systems. The 20% state match for these set asides is deposited to the State Revolving Fund by the Authority.

Note 5: Advance Payable

The Nonrevolving Fund accounts for the advance from the Water Operations Fund. A cash advance is made, as needed, to the Nonrevolving Fund to meet the state match requirement of EPA capitalization grants. The cash transferred to the State Revolving Fund is included in the net transfers line item. The advance is periodically repaid to the Water Operations Fund with revenue generated from loan administrative fees paid by borrowers.

(A Component Unit of the State of Colorado)

Schedule of Revenues, Expenditures and Changes in Funds Available – Actual (Non-GAAP Budgetary Basis) and Budget

Water Operations Fund Year Ended December 31, 2017

	Actual	Original budget		Changes		Final budget		Variance – favorable (unfavorable)
Revenues:		~ aaget	•	On Marigos	-	» a a get	•	(41114 (014510)
Interest on investments \$	444,099	\$ 319,000	\$	_	\$	319,000	\$	125,099
WPCRF state match loan repayment	3,000,000	5,000,000		_	·	5,000,000		(2,000,000)
DWRF state match loan repayment	3,000,000	5,000,000		_		5,000,000		(2,000,000)
Loan principal payments – SWRP	2,250,625	4,000,000		_		4,000,000		(1,749,375)
Loan principal payments – WRBP	7,275,000	15,700,000		_		15,700,000		(8,425,000)
Loan principal payments – Interim	-	12,000,000		_		12,000,000		(12,000,000)
Loan principal payments – WPFHP	_	600,000		_		600,000		(600,000)
Loan principal payments – SHLP	263,400	310,000		_		310,000		(46,600)
Loan principal payments – Water Rights	179,663	200,000		_		200,000		(20,337)
Loan principal payments – Auth. Loan	1,115	-		_		-		1,115
Bond proceeds – WRBP	-	40,000,000		_		40,000,000		(40,000,000)
Refunding bond proceeds – WRBP	_	30,000,000		_		30,000,000		(30,000,000)
Bond proceeds – Watershed Prot.	_	20,000,000		_		20,000,000		(20,000,000)
Refunding bond proceeds – SWRP	_	10,000,000		_		10,000,000		(10,000,000)
Loan interest income – SWRP	308,308	410,000		_		410,000		(101,692)
Loan interest income – WRBP	5,582,443	7,700,000		_		7,700,000		(2,117,557)
Loan interest income – WPFHP	-	1,000,000		_		1,000,000		(1,000,000)
Loan interest income – SHLP	98,495	180,000		_		180,000		(81,505)
Loan interest income – Water Rights	66,311	80,000		_		80,000		(13,689)
Loan interest income – Interim loans	-	500,000		_		500,000		(500,000)
Other	22,898	121,000		_		121,000		(98,102)
Total revenues	22,492,357	153,120,000	,	-	_	153,120,000	į	(130,627,643)
Expenditures:								
WPCRF state match loans	2,121,000	2,600,000		-		2,600,000		479,000
DWRF state match loans	2,868,800	3,300,000		-		3,300,000		431,200
General/administrative	2,198,519	1,837,700		600,000		2,437,700		239,181
Interim loans made	-	12,000,000		-		12,000,000		12,000,000
Bond principal payments - SWRP	2,155,000	4,000,000		-		4,000,000		1,845,000
Bond principal payments – WRBP	7,275,000	16,500,000		-		16,500,000		9,225,000
Bond principal payments - WPFHP	-	600,000		-		600,000		600,000
Bond interest expense – SWRP	362,023	450,000		-		450,000		87,977
Bond Cost of Issuance – SWRP	3,765	4,000		-		4,000		235
Bond interest expense – WRBP	5,651,622	8,700,000		-		8,700,000		3,048,378
Bond Cost of Issuance – WRBP	30,543	1,100,000		-		1,100,000		1,069,457
Bond interest expense – WPFHP	-	1,000,000		-		1,000,000		1,000,000
Bond Cost of Issuance – WPFHP	-	800,000		-		800,000		800,000
Loans made – WRBP	-	40,000,000		-		40,000,000		40,000,000
Loans made – WPFHP	-	20,000,000		-		20,000,000		20,000,000
SHLP Loan Draws	107,382	4,000,000		-		4,000,000		3,892,618
SHLP Planning & Design Grants	19,935	217,000		-		217,000		197,065
Refunding Bonds Escrow								
Deposit – SWRP	-	9,650,000		-		9,650,000		9,650,000

(A Component Unit of the State of Colorado)

Schedule of Revenues, Expenditures and Changes in Funds Available Actual (Non-GAAP Budgetary Basis) and Budget (Continued)

Water Operations Fund

Year Ended December 31, 2017

	Actual	Original budget	Changes	Final budget	Variance – favorable (unfavorable)
Refunding Issuance Costs – SWRP	-	350,000	-	350,000	350,000
Refunding Bonds Escrow					
Deposit – WRBP	-	30,000,000	-	30,000,000	30,000,000
Refunding Issuance Costs – WRBP	-	900,000	-	900,000	900,000
Project expenditures	405,000	3,005,000	(600,000)	2,405,000	2,000,000
Principal Forgiveness	1,458	-	-	-	(1,458)
Arbitrage rebate – SWRP	-	100,000	-	100,000	100,000
Total expenditures	23,200,047	161,113,700		161,113,700	137,913,653
Excess of revenues over					
(under) expenditures	\$ (707,690) \$	(7,993,700) \$	- \$	(7,993,700) \$	7,286,010

See accompanying notes to budgetary basis reconciliation

(A Component Unit of the State of Colorado)

Reconciliation and Note of Non-GAAP Budgetary Basis (Actual) to Statement of Revenues, Expenses and Changes in Net Position

Water Operations Fund

Year Ended December 31, 2017

Revenues (budgetary basis):	\$	22,492,357
Loan principal payments – SWRP (a.)		(2,250,625)
Loan principal payments – WRBP (a.)		(7,275,000)
Loan principal payments – SHLP (a.)		(263,400)
Loan principal payments – Water Rights (a.)		(179,663)
Loan principal payments – Auth. Loan (a.)		(1,115)
WPCRF state match loan repayment (c.)		(3,000,000)
DWRF state match loan repayment (c.)		(3,000,000)
Revenues (GAAP basis)		6,522,554
Expenditures (budgetary basis):		23,200,047
Depreciation (b.)		10,050
WPCRF and DWRF advance – state match provided (c.)		(4,989,800)
Bond principal payments – SWRP (d.)		(2,155,000)
Bond principal payments – WRBP (d.)		(7,275,000)
Project costs paid – direct loans (e.)	_	(107,382)
Expenses (GAAP basis)	_	8,682,915
Change in net position per statement of revenues, expenses and changes in net position	\$	(2,160,361)

The budget for the Water Operations Fund is reported on the same basis as described in the Basis of Accounting section, except as follows:

- a. Leveraged and SHLP loan principal payments are recorded as revenue when received from the borrower.
- b. Depreciation of equipment is not budgeted.
- c. WPCRF and DWRF advance state match provided is treated as expenditure when transferred to the respective program.
- d. Bond principal payments are treated as expenditures when paid.
- e. Direct loans are treated as expenditures when draws are made from project accounts.

(A Component Unit of the State of Colorado)

Schedule of Revenues, Expenditures and Changes in Funds Available – Actual (Non-GAAP Budgetary Basis) and Budget

Water Pollution Control Fund Year Ended December 31, 2017

			Original	CI.	Final	Variance – favorable
Revenues:	_	Actual	budget	Changes	budget	(unfavorable)
Interest on investments	\$	4,440,603 \$	2,125,000 \$	- \$	2,125,000 \$	2,315,603
Administrative fee	Ψ	5,734,791	6,595,000	·	6,595,000	(860,209)
Loan interest income		7,971,756	10,223,000	_	10,223,000	(2,251,244)
EPA grants		20,025,462	28,300,000	_	28,300,000	(8,274,538)
Colorado state match		2,121,000	2,600,000	_	2,600,000	(479,000)
Loan principal repayments		38,523,247	38,850,000	_	38,850,000	(326,753)
Bond proceeds		-	20,000,000	-	20,000,000	(20,000,000)
Refunding bond proceeds		-	20,000,000	_	20,000,000	(20,000,000)
Other		59,105	-	-	-	59,105
Total revenues		78,875,964	128,693,000		128,693,000	(49,817,036)
Expenditures:					<u> </u>	
Grant administration		3,933,430	6,518,787	-	6,518,787	2,585,357
Bond principal payments		21,685,000	23,500,000	-	23,500,000	1,815,000
Advance repayments –						
state match		3,000,000	5,000,000	-	5,000,000	2,000,000
Transfer Administrative						
to DWRF		177,190	325,000	-	325,000	147,810
Project costs paid – direct loans		15,217,228	97,350,000	(500,000)	96,850,000	81,632,772
Loans made – leveraged loans		-	50,000,000	-	50,000,000	50,000,000
Planning and design grants to						
small local governments		76,400	240,000	-	240,000	163,600
Payment to refunded bond escrow		-	19,400,000	-	19,400,000	19,400,000
Refunding bonds issuance cost		-	600,000	-	600,000	600,000
Other		819,055	2,000,000	-	2,000,000	1,180,945
Loan principal forgiven		2,705,502	2,500,000	500,000	3,000,000	294,498
Bond interest expense		9,679,297	13,000,000	-	13,000,000	3,320,703
Capital asset acquisitions			5,000		5,000	5,000
Total expenditures		57,293,102	220,438,787		220,438,787	163,145,685
Excess of revenues		·				·
over expenditures	\$	21,582,862 \$	(91,745,787)	- \$	(91,745,787) \$	113,328,649

See accompanying notes to budgetary basis reconciliation

(A Component Unit of the State of Colorado)

Reconciliation and Note of Non-GAAP Budgetary Basis (Actual) to Statement of Revenues, Expenses and Changes in Net Position

Water Pollution Control Fund Year Ended December 31, 2017

Revenues (budgetary basis):	\$ 78,875,964
Loan principal payments (a.)	(38,523,247)
Advance – state match provided (b.)	(2,121,000)
Revenues (GAAP basis)	38,231,717
	_
Expenditures (budgetary basis):	57,293,102
Project costs paid – direct loans (c.)	(15,217,228)
Bond principal payments (d.)	(21,685,000)
State match repayment (e.)	(3,000,000)
Arbitrage rebate payments (f.)	(819,055)
Expenses (GAAP basis)	16,571,819
Change in net position per statement of revenues,	
expenses and changes in net position	\$ 21,659,898

The budget for the Water Pollution Control Fund is reported on the same basis as described in the Basis of Accounting section, except as follows:

- a. Loan principal payments are recorded as revenue when received from the borrower.
- b. Advance state match is treated as revenue when transferred from Water Operations.
- c. Direct loans are treated as expenditures when draws are made from project accounts.
- d. Bond principal payments are treated as expenditures when paid.
- e. WPCRF advance state match provided is treated as expenditure when transferred to the respective program.
- f. Arbitrage rebate payments are treated as expenditures when paid to the United States Treasury.

(A Component Unit of the State of Colorado)

Schedule of Revenues, Expenses and Changes in Funds Available – Actual (Non-GAAP Budgetary Basis) and Budget

Drinking Water Fund

Year Ended December 31, 2017

		Original			Final	Variance – favorable
	Actual	budget		Changes	budget	(unfavorable)
Revenues:				<u>8</u>	g	(52220 / 5200525)
Interest on investments	\$ 2,537,886 \$	1,925,00	0 \$	- \$	1,925,000	\$ 612,886
Loan interest income	3,167,112	4,000,00	0	-	4,000,000	(832,888)
Loan principal repayments	27,856,268	26,700,00	0	-	26,700,000	1,156,268
Bond proceeds	15,560,000	14,000,00	0	-	14,000,000	1,560,000
Refunding bond proceeds	-	38,800,00	0	-	38,800,000	(38,800,000)
Capital contributions – EPA	10,752,846	17,000,00	0	-	17,000,000	(6,247,154)
Colorado state match	2,868,800	3,300,00	0	-	3,300,000	(431,200)
EPA capitalization grant set						
asides revenue	4,273,282	8,687,72	22	-	8,687,722	(4,414,440)
Transfer administrative						
fees – WPCRF	177,190	325,00	0	-	325,000	(147,810)
Administrative fee income	4,063,887	4,717,00	0	-	4,717,000	(653,113)
Other	29,552		-	-	-	29,552
Total revenues	71,286,823	119,454,72	2	-	119,454,722	(48,167,899)
Expenditures:						
Grant administration – State funded	2,279,474	2,809,03	4	-	2,809,034	529,560
Bond principal payments made	12,825,000	13,000,00	0	-	13,000,000	175,000
Advance repayments – State						
match	3,000,000	5,000,00	00	-	5,000,000	2,000,000
Project costs paid – direct loans	16,895,696	41,500,00	0	(20,000,000)	21,500,000	4,604,304
Loans made – leveraged	56,990,796	40,000,00	0	20,000,000	60,000,000	3,009,204
Planning and design grants to						
small local governments	58,669	240,00	0	-	240,000	181,331
Payment to refunded bond escrow	-	43,000,00	0	-	43,000,000	43,000,000
Refunding bonds issuance cost	-	1,200,00	0	-	1,200,000	1,200,000
Loan principal forgiven	2,604,015	5,000,00	0	-	5,000,000	2,395,985
Bond interest expense	4,702,994	6,000,00	0	-	6,000,000	1,297,006
EPA capitalization grant set asides	4,273,282	7,361,57	'3	-	7,361,573	3,088,291
Arbitrage rebate payments	-	2,000,00	0	-	2,000,000	2,000,000
Capital asset acquisitions	-	5,00	0	-	5,000	5,000
Total expenditures	103,629,926	167,115,60	7	-	167,115,607	63,485,681
Excess of revenues						
over expenditures	\$ (32,343,103)	(47,660,88	\$	\$	(47,660,885)	\$ 15,317,782

See accompanying notes to budgetary basis reconciliation

(A Component Unit of the State of Colorado)

Reconciliation and Note of Non-GAAP Budgetary Basis (Actual) to Statement of Revenues, Expenses and Changes in Net Position

Drinking Water Fund December 31, 2017

Revenues (budgetary basis):	\$	71,286,823
Loan principal payments (a.)		(27,856,268)
Advance – state match provided (b.)		(2,868,800)
Revenues (GAAP basis)	_	25,001,755
Expenditures (budgetary basis):		103,629,926
Project costs paid – direct loans (c.)		(16,895,696)
Bond principal payments made (d.)		(12,825,000)
State match repayment (e.)		(3,000,000)
Expenses (GAAP basis)		13,918,434
Change in net position per statement of revenues,		_
expenses and changes in fund net position	\$	11,083,321

The budget for the Drinking Water Fund is reported on the same basis as described in the Basis of Accounting section, except as follows:

- a. Loan principal payments are recorded as revenue when received from the borrower.
- b. Advance state match is treated as revenue when transferred from Water Operations.
- c. Direct loans are treated as expenditures when draws are made from project accounts.
- d. Bond principal payments are treated as expenditures when paid.
- e. DWRF advance state match provided is treated as expenditure when transferred to the respective program.

(A Component Unit of the State of Colorado) Schedule of Project Costs Payable – By Borrower December 31, 2017

The following pages contain information, by borrower, showing balances in project costs payable (loan proceeds remaining) and loans receivable. The borrower accounts are categorized by fund, by programs within the fund and by loan types.

Leveraged loans are funded by bond proceeds and may be partially funded by EPA capitalization grants and Authority resources. These loans are designated by the year and series of bonds providing the related capital, such as 2006A.

Projects in the SHLP, WPCRF and DWRF may be financed by direct loans. Loans are funded by EPA capitalization grants, reloan monies and/or Authority resources. Base program loans are those not funded by 2009 ARRA grants. Disadvantaged Community Loans are discussed in the notes to the financial statements. ARRA loans are listed separately. The Authority provided principal forgiveness on certain 2009 ARRA direct loans and certain base program direct loans after 2009. Therefore, certain borrowers that received principal forgiveness will appear in the project costs payable list, but not in the loans receivable list.

Certain DWRF loans were funded from Authority cash and are listed separately under the State Direct loan heading.

	Project costs payable
Water Operations Fund: WRBP:	
2011C Donala Water and Sanitation District	\$ 2,630,137
2011B Steamboat Springs, City of	1,429,769
Total Water Operations Fund	4,059,906
Water Pollution Control Fund:	
Direct loans:	
Base program:	
Crested Butte, Town of	934,707
Durango, City of	2,500,000
Fairways Metropolitan District	226,395
Grand Mesa Metropolitan District	400,000
Hi-Land Acres Water and Sanitation District	650,000
Larimer County LID 2013-1 (Berthoud Estates)	111,661
Larimer County LID 2014-1 (Western Mini Ranches)	260,695
Larimer County LID 2016-1 (Wonderview)	320,000
Three Lakes Water & Sanitation District	10,000
Woodland Park, City of	1,645,944

(A Component Unit of the State of Colorado) Schedule of Project Costs Payable – By Borrower December 31, 2017

		Project costs payable
	Control Fund (Continued):	
	ram - disadvantaged communities:	
	t, Town of	1,011,481
	Clear Creek Sanitation District	167,785
	l Clear Creek Sanitation District	500,000
	Town of	1,247,664
	st, Town of	315,752
	ciss, Town of	196,709
	imas, City of	452,764
	Vista, City of	330,935
	ain View Villages Water and Sanitation District	14,221
,	Town of	559,946
	tt, Town of	50,615
Wray,	City of	25,000
	ram - design & engineering:	
	to, Town of	129,998
	Sanitation District	250,000
	l Clear Creek Sanitation District	45,460
	g, Town of	250,000
	imas, City of	1,678
	La Junta Sanitation District	59,831
	Town of	114,584
	County Phippsburg	26,000
_	che, Town of	94,700
	rs Water and Sanitation District	105,785
	Total direct loans	13,010,310
Leveraged lo	ans:	
2016A	Evans, City of	48,809,219
2016B	Durango, City of	13,074,197
2015A	La Junta, City of	10,587,269
2015A	Louisville, City of	20,000
2016A	Woodland Park, City of	1,437,391
<u>-</u>	Fotal leveraged loans	73,928,076
	Vater Pollution Control Fund	86,938,386
Drinking Water	Fund:	
Direct loans:	I dild.	
Base prog	ram·	
	t, Town of	55,458
	ee Water & Sanitation District	408,150
	Junction, City of	540,606
	nd Lakes Water District	498,787
_	ta Archuleta Water District	448,297
Spring	Canyon Water & Sanitation District	10,599

(A Component Unit of the State of Colorado) Schedule of Project Costs Payable – By Borrower December 31, 2017

			Project costs payable
Drinking Water	Fund (continued):	_	
Base progr	ram - disadvantaged communities:		
Burling	ton, City of		429,051
Burling	ton, City of		250,000
Center,	Town of		216,513
Empire	, Town of		10,000
Lake C	ity, Town of		500,000
Lamar,	City of		1,429,708
Merino	, Town of		178,962
Merino	, Town of		355,000
Salida,	City of		1,015,574
Base Prog	ram - design & engineering:		
	Vista, Town of		148,636
Cedare	dge, Town of		22,900
	, City of		62,505
Hotchk		72,000	
Lake C	ity, Town of		70,000
	Springs, Town of		200,000
	on, Town of		45,797
	Total direct loans	_	6,968,543
Leveraged loa	ans:		
2017A	Breckenridge, Town of		58,000,000
2015A	Denver Southeast Water & Sanitation District		4,627,697
2014A	Left Hand Water District		226,209
2014A	Paonia, Town of		725,524
2015A	Roxborough Water & Sanitation District (Plum Valley)		1,718,535
Т	otal leveraged loans	_	65,297,965
Total D	rinking Water Fund		72,266,508
Т	otal project costs payable	\$	163,264,800
	- · ·	_	

(A Component Unit of the State of Colorado) Schedule of Loans Receivable – By Borrower December 31, 2017

		_	Loans Receivable
Water Operations F	Fund:		_
Small Hydro Loa	an Program:		
2009	Cortez, City of	\$	787,634
2011	Northern Water Conservancy District		1,571,638
2016	St. Charles Mesa Water District		696,017
2013	Tri-County Water Conservancy District	_	1,661,023
	Total Water Operations Fund loans receivable – SHLP	_	4,716,312
General Authorit	ty Loans		
2016	Cokedale, Town of		118,738
2013	Durango, City of		3,280,556
	Total Water Operations Fund loans receivable – Authority	_	3,399,294
Small Water Res	sources Program:		
2000A	Parker Water and Sanitation District		4,296,667
2003A	Rifle, City of	_	548,749
	Total Water Operations Fund loans receivable – SWRP	_	4,845,416
Water Revenue 1	Bond Program:		
2011C	Donala Water and Sanitation District		5,870,000
2005B	Fort Lupton, City of		1,140,000
2011A	Fountain, City of		8,425,000
2013A	Fountain, City of		10,685,000
2014A	Fountain, City of		16,000,000
2009A	North Weld County Water District		4,750,000
2010A	Parker Water and Sanitation District		51,485,000
2011B	Steamboat Springs, City of	_	9,670,000
	Total Water Operations Fund loans receivable – WRBP	_	108,025,000
	Total Water Operations Fund loans receivable	_	120,986,022
Water Pollution Co Federal direct los			
Base program			
2015	Ault, Town of		1,787,393
2013	Bayfield, Town of		498,307
2006	Bennett, Town of		88,327
2006	Boulder County		773,141

(A Component Unit of the State of Colorado)

		Loans Receivable
Water Pollution Conf	trol Fund (continued):	
2012	Cherokee Metropolitan District	1,980,000
2010	Cherry Hills Heights Water and Sanitation District	67,693
2011	Colorado Centre Metropolitan District	1,491,454
2007	Cortez Sanitation District	1,122,661
2010	Crested Butte, Town of	1,034,525
2017	Crested Butte, Town of	2,491,477
2006	Cucharas Sewer and Water District	438,096
2007	Donala Water and Sanitation District	1,246,286
2016	Durango, City of	2,437,500
1991	Eagle, Town of	957,894
2007	Elizabeth, Town of	615,975
2009	Erie, Town of	578,660
2014	Estes Park Sanitation District	2,741,564
2015	Estes Park Sanitation District	1,217,404
1998	Evans, City of	43,619
2009	Evergreen Metropolitan District	1,316,478
2008	Fairplay Sanitation District	1,275,624
2013	Fairways Metropolitan District	1,250,955
2016	Fairways Metropolitan District	323,700
2004	Garden Valley Water and Sanitation District	134,256
2015	Granby, Town of	2,082,512
2017	Grand Mesa Metropolitan District #2	400,000
2012	Hayden, Town of	359,021
2017	Hi-Land Acres Water &Sanitation District	650,000
2013	Hillcrest Water and Sanitation District	447,220
2012	Hot Sulphur Springs, Town of	554,908
2002	Julesburg, Town of	264,166
2006	Kersey, Town of	962,188
2005	Kremmling Sanitation District	460,162
1999	La Junta, Čity of	64,198
2010	Lamar, City of	1,450,028
2008	Larimer County Local Improvement District	226,505
2010	Larimer County Local Improvement District	180,093
2013	Larimer County Local Improvement District	1,007,376
2014	Larimer County Local Improvement District	861,822
2016	Larimer County Local Improvement District	1,024,537
2016	Larimer County Local Improvement District	1,514,809
2017	Larimer County Local Improvement District	320,000
1998	Las Animas, City of	79,232
1999	Left Hand Water and Sanitation District	9,529
2000	Left Hand Water and Sanitation District	9,471
2014	Loma Linda Sanitation District	800,793
2016	Loma Linda Sanitation District	487,786
2014	Lyons, Town of	4,582,306
2013	Mansfield Heights Water and Sanitation District	433,238
2007	Mead, Town of	1,829,923
1999	Monte Vista, Town of	107,467
2012	Mountain Water and Sanitation District	1,550,000

(A Component Unit of the State of Colorado) Schedule of Loans Receivable – By Borrower (Continued)

December 31, 2017

		Loans Receivable
Water Pollution C	Control Fund (continued):	
2011	Nederland, Town of	1,450,000
1999	New Castle, Town of	51,945
2009	Pagosa Area Water and Sanitation District	634,745
2006	Ralston Valley Water and Sanitation District	580,753
2012	South Durango Sanitation District	633,168
2011	Tabernash Meadows Water and Sanitation District	255,500
2014	Three Lakes Water & Sanitation District	1,822,485
2010	Upper Blue Sanitation District	1,364,801
2010	Woodland Park, City of	463,537
2015	Woodland Park, City of	1,850,000
	m-disadvantaged communities:	
2006	Ault, Town of	653,508
2017	Bennett, Town of	2,455,900
2009	Boone, Town of	221,717
2015	Cedaredge, Town of	875,000
2016	Central Clear Creek Sanitation District	1,943,820
2017	Central Clear Creek Sanitation District	500,000
2010	Cheyenne Wells Sanitation District #1	190,264
2006	Clifton Sanitation District #2	952,381
2014	Cokedale, Town of	155,410
2009	Crested Butte South Metropolitan District	1,542,931
2011	Crowley, Town of	1,469,139
2015	Dinosaur, Town of	87,500
2014	Fowler, Town of	1,190,000
2015	Gilcrest, Town of	983,981
2006	Haxtun, Town of	160,777
2015	Hotchkiss, Town of	218,015
2009	Kit Carson, Town of	161,875
2006	La Jara, Town of	318,750
2015	La Jara, Town of	282,872
2014	La Veta, Town of	229,500
2015	La Veta, Town of	105,000
2008	Las Animas, City of	207,350
2011	Las Animas, City of	228,812
2013	Las Animas, City of	105,377
2009	Mancos, Town of	600,000
2011	Mancos, Town of	40,945
2008	Manzanola, Town of	55,200
2015	Monte Vista, City of	1,222,036
2009	Mountain View Villages Water and Sanitation District	1,003,305

(A Component Unit of the State of Colorado) Schedule of Loans Receivable – By Borrower (Continued)

December 31, 2017

		Loans Receivable
Water Pollution Co	ontrol Fund (continued):	
2012	Naturita, Town of	93,068
2013	Olney Springs, Town of	258,400
2006	Ordway, Town of	284,525
2014	Pagosa Springs General Improvement District, Town of	1,805,469
2008	Penrose Sanitation District	79,836
2015	Pritchett, Town of	161,550
2011	Redstone Water and Sanitation District	1,701,515
2012	Rocky Ford, City of	1,207,112
2014	Rocky Ford, City of	610,548
2007	Romeo, Town of	90,942
2009	Seibert, Town of	93,750
2015	Shadow Mountain Village Local Improvement District	297,912
2011	Silver Plume, Town of	93,377
2012	Simla, Town of	89,900
2013	South Sheridan Water, Sanitary Sewer	
	and Storm Drainage District	1,638,790
2006	Springfield, Town of	253,650
2006	Stratton, Town of	231,338
2006	Sugar City Town of	153,000
2009	Sugar City Town of	28,010
2016	Wray, City of	1,628,032
2015	Yampa Valley Housing Authority	520,950
ARRA direct	loans:	
2009	Erie, Town of	1,250,000
2009	Georgetown, Town of	2,375,000
2009	Manitou Springs, City of	52,126
2009	Pagosa Area Water and Sanitation District	4,573,752
2009	Pueblo, City of	937,500
	Total WPCRF direct loans	96,410,630
Leveraged lo	ans:	
2007A	Bayfield, Town of	3,095,000
2010B	Boxelder Sanitation District	8,155,000
2010B	Brush!, City of	6,985,000
2006B	Cherokee Metropolitan District	8,234,510
2006A	Clifton Sanitation District #2	5,395,000
2003A	Colorado City Metropolitan District	703,078
1998B	Colorado Springs, City of	4,278,670
2001A	Cortez Sanitation District	2,080,000
2002B	Denver Southeast Suburban Water and Sanitation District	2,325,000
2005A	Denver Southeast Suburban Water and Sanitation District	2,435,000
2006A	Donala Water and Sanitation District	2,683,890
2016B	Durango, City of	56,182,879

(A Component Unit of the State of Colorado)

		Loans Receivable
Water Pollution C	ontrol Fund (continued):	Heccivable
2007A	Eagle, Town of	7,977,288
2005A	Eaton, Town of	2,717,836
2008A	Elizabeth, Town of	3,226,697
2004A	Englewood, City of	28,317,492
1998A	Evans, City of	75,747
2016A	Evans, City of	39,844,188
2001A	Fort Collins, City of	2,245,000
2011A	Fountain Sanitation District	5,086,692
1999A	Fremont Sanitation District	1,132,595
2010A	Fruita, City of	17,970,000
2005B	Glendale, City of	5,110,093
2010A	Glenwood Springs, City of	23,573,975
2006A	Granby Sanitation District	2,623,044
1999A	Grand County Water and Sanitation District	285,328
2015A	La Junta, City of	12,314,270
2001A	Lafayette, City of	2,283,653
2004A	Littleton, City of	23,795,794
2015A	Louisville, City of	29,713,737
2002A	Mesa County	3,520,000
2003A	Milliken, Town of	2,426,683
2001A	Mount Crested Butte Water and Sanitation District	1,326,801
2011A	Nederland, Town of	1,451,792
2008A	New Castle, Town of	5,295,152
2001A	Parker Water and Sanitation District	1,276,632
2002B	Parker Water and Sanitation District	10,351,196
2001A	Plum Creek Wastewater Authority	6,805,000
2002B	Plum Creek Wastewater Authority	1,125,000
2005A	Plum Creek Wastewater Authority	755,000
2003A	Pueblo, City of	3,148,922
2010A	Pueblo, City of	16,451,772
2014A	Pueblo, City of	3,796,975
2011A	Pueblo West Metropolitan District	3,880,539
2007A	Rifle, City of	11,188,504
2005A	Roxborough Water and Sanitation District	4,870,000
2002A	South Adams County Water and Sanitation District	2,205,000
2014A	South Adams County Water and Sanitation District	21,211,952
1999A	Steamboat Springs, City of	396,418
2001A	Steamboat Springs, City of	1,511,845

(A Component Unit of the State of Colorado)

		Loans Receivable
Water Pollution	Control Fund (continued):	
2000A	Three Lakes Water and Sanitation District	947,267
1998A	Trinidad, City of	475,349
2002A	Wellington, Town of	1,511,260
2005A	Westminster, City of	6,860,000
2011A	Windsor, Town of	2,010,255
2016A	Woodland Park, City of	6,075,729
	Total WPCRF leveraged loans	431,721,499
•	Total Water Pollution Control Fund loans receivable	528,132,129
Drinking Water	Fund:	
Federal direc	t loans:	
Base prog		
2011	Alma, Town of	298,173
2009	Baca Grande Water and Sanitation District	974,726
2002	Basalt, Town of	315,739
2016	Bennett, Town of	2,438,928
2010	BMR Metropolitan District	766,373
2006	Castle Pines Metropolitan District	1,099,714
2006	Castle Pines Metropolitan District	142,609
2014	Castle Pines Metropolitan District	1,342,378
1998	Chatfield South Water District	15,968
2013	Coal Creek, Town of	225,906
2010	Colorado Springs Utilities	6,061,837
2015	Columbine Lake Water District	628,757
2010	Cortez, City of	310,548
2012	Crested Butte, Town of	310,671
2010	Crested Butte South Metropolitan District	729,176
2006	Cucharas Sanitation and Water District	153,448
2012	Cucharas Sanitation and Water District	70,327
2015	Dillon, Town of	1,640,236
2010	Divide MPC Metropolitan District #1	97,577

(A Component Unit of the State of Colorado)

		Loans Receivable
Drinking Water Fund		
2015	Edgewater, City of	868,876
2011	El Rancho Florida Metropolitan District	1,087,350
2013	Evans, City of	935,946
2005	Florence, City of	373,540
2012	Forest View Acres Water District	1,550,000
2016	Forest View Acres Water District	477,171
2015	Genesee Water & Sanitation District	2,250,000
2011	Georgetown, Town of	539,681
2010	Grand Junction, City of	2,613,467
2016	Grand Junction, City of	1,575,645
2002	Hayden, Town of	299,857
2014	Hayden, Town of	630,447
2015	Highland Lakes Water District	1,865,798
2016	La Plata Archuleta Water District	2,385,853
2014	La Plata County Palo Verde Public Improvement District	242,353
2009	Lake Durango Water Authority	1,267,672
2009	Lamar, City of	735,383
2014	Larimer County Local Improvement District	263,112
1998	Left Hand Water and Sanitation District	7,158
2011	Mountain Water and Sanitation District	675,000
2003	Mustang Water Authority	290,394
2009	Nederland, Town of	1,632,796
2003	Oak Creek, Town of	345,917
2005	Olde Stage Water District	47,156
2008	Olde Stage Water District	96,928
2003	Ouray, City of	192,210
2009	Palmer Lake, Town of	1,155,896
2010	Pine Drive Water District	171,559
2004	Pinewood Springs Water District	53,090
2006	Pinewood Springs Water District	384,053
2006	Platte Canyon Water and Sanitation District Subdistrict #1	216,191
2008	Platte Canyon Water and Sanitation District Subdistrict #2	263,661
2006	Ralston Valley Water and Sanitation District	657,850
2013	Rangely, Town of	1,267,447
2012	Rifle, City of	1,542,933
2011	Salida, City of	395,125
2000	Sedalia Water and Sanitation District	48,383
2015	Spring Canyon Water & Sanitation District	2,047,709
2016	Spring Canyon Water & Sanitation District	286,302
2017	Spring Canyon Water & Sanitation District	293,256
2004	Swink, Town of	272,337
_00.	- · ·, - · · · · · · · ·	

(A Component Unit of the State of Colorado)

		Loans Receivable
Drinking Water Fu	und (continued):	
2010	Teller County Water & Sanitation District	1,272,302
1999	Thunderbird Water and Sanitation District	34,884
2002	Thunderbird Water and Sanitation District	111,479
2013	Timbers Water and Sanitation District	271,250
2010	Tree Haus Metropolitan District	664,153
2001	Wellington, Town of	299,940
2003	Westwood Lakes Water District	178,883
2002	Woodland Park, City of	242,050
Base prograi	m-disadvantaged communities:	
2015	Antonito, Town of	752,505
2009	Arriba, Town of	370,333
2006	Bethune, Town of	264,733
2011	Blanca, Town of	255,642
2006	Boone, Town of	339,293
2006	Bristol Water and Sanitation District	120,000
2016	Burlington, City of	1,050,684
2017	Burlington, City of	249,403
2015	Center, Town of	1,011,083
2009	Creede, City of	948,194
2012	Crowley, Town of	86,667
2008	Del Norte, Town of	416,710
2008	East Alamosa Water and Sanitation District	1,366,667
2008	Eckley, Town of	52,500
2015	Flagler, Town of	78,850
2006	Genoa, Town of	113,750
2007	Hillrose, Town of	508,290
2008	Hotchkiss, Town of	376,478
2008	Kim, Town of	82,600
2005	La Jara, Town of	75,000
2008	La Veta, Town of	883,452
2015	Lake City, Town of	458,333
2016	Lamar, City of	192,242
2014	Larkspur, Town of	1,800,000
2008	Las Animas, Town of	568,400

(A Component Unit of the State of Colorado)

		Loans Receivable
Drinking Water F	fund (continued):	
2005	Log Lane Village, Town of	660,282
2012	Louviers Water and Sanitation District	118,703
2011	Manassa, Town of	386,105
2012	Merino, Town of	96,681
2017	Merino, Town of	354,152
2011	Mesa Water and Sanitation District	84,878
2011	Monte Vista, City of	283,652
2012	Navajo Western Water District	818,987
2011	Nunn, Town of	359,763
2006	Ordway, Town of	130,000
2007	Ordway, Town of	76,200
2006	Palisade, Town of	1,266,667
2008	Paonia, Town of	242,206
2006	Pritchett, Town of	123,333
2009	Rockvale, Town of	227,476
2009	Rye, Town of	419,159
2017	Salida, City of	660,841
2006	Sedgwick, Town of	258,383
2013	South Sheridan Water, Sanitary Sewer	200,000
2010	and Storm Drainage District	1,804,660
2007	Stratton, Town of	361,927
2008	Stratton, Town of	69,373
2013	Stratton, Town of	811,783
2010	Swink, Town of	207,259
2006	Walden, Town of	550,814
2014	Williamsburg, Town of	754,073
2014	Yampa, Town of	490,384
2015	Yampa Valley Housing Authority	182,862
ARRA direc	et loans:	
2009	Divide MPC Metropolitan District	91,206
2009	Florence, City of	1,200,000
2009	Gateway Metropolitan District	360,359
2009	Georgetown, Town of	837,500
2009	Hot Sulphur Springs, Town of	812,500
2009	La Junta, City of	1,143,750
2009	Lamar, City of	2,470,234
2009	Manitou Springs, City of	775,851
2009	Manitou Springs, City of	335,799
2009	Manitou Springs, City of	775,851
2009	Ophir, Town of	312,500
2009	Ridgway, Town of	281,250
	Total Drinking Water Fund direct loans	86,622,746
Leveraged 1	oans:	
2006B	Alamosa, City of	6,431,735
2006B	Arapahoe County Water and Wastewater PID	6,210,762

(A Component Unit of the State of Colorado)

		Loans Receivable
Drinking Wat	er Fund (continued):	
2017A	Breckenridge, Town of	56,990,796
1998A	Buena Vista, Town of	88,275
2014A	Clifton Water District	12,978,792
2006B	Cottonwood Water and Sanitation District	5,852,526
2006A	Craig, City of	3,296,996
2015A	Denver Southeast Suburban Water & Sanitation District	13,010,175
1997A	Englewood, City of	790,147
2008A	Estes Park, Town of	3,502,119
2000A	Evergreen Metropolitan District	1,099,271
2002A	Evergreen Metropolitan District	614,681
2003B	Florence, City of	5,724,269
1999A	Fort Collins, City of	503,103
1998A	Fort Morgan, City of	1,531,765
2000A	Fountain Valley Authority	1,485,417
2003A	Fountain Valley Authority	1,204,696
2015A	Genesee Water & Sanitation District	9,027,435
1999A	Glenwood Springs, City of	180,850
1999A	Grand County Water and Sanitation District	210,710
2002A	Grand Junction, City of	1,147,536
1999A	Greeley, City of	2,012,858
2002A	Idaho Springs, City of	699,186
1999A	Julesburg, Town of	131,156
2002A	La Junta, City of	3,124,043
1999A	Left Hand Water District	677,589
2014A	Left Hand Water District	25,810,345
2000A	Limon, Town of	287,078
2003A	Longmont, City of	6,965,550
2003A	Lyons, Town of	1,851,039
2008A	Pagosa Area Water and Sanitation District	5,633,622
2006B	Palisade, Town of	2,619,577
2014A	Paonia, Town of	2,595,972
2008B	Project 7 Water Authority	6,774,781
2000A	Pueblo Board of Waterworks	5,424,683
2012A	Rifle, City of	18,416,008
2015A	Roxborough Water & Sanitation District (Plum Valley)	4,742,183
2011A	Sterling, City of	22,229,710
2000A	Westminster, City of	2,490,663
	Total Drinking Water Fund leveraged loans	244,368,099
	Total Drinking Water Fund loans receivable	330,990,845
	Total loans receivable	\$ 980,108,996

THIS PAGE LEFT BLANK INTENTIONALLY

Water Operations Fund	Original issue amount	Current amount outstanding	Interest rate	Due dates	Early redemption
Small Water Resources Program:					
Small Water Resources Revenue Bonds:					
2003 Series A	9,610,000	570,000	2.0% – 4.50%	Serial Bonds through 2013, term bonds subject to mandatory redemption in 2014 and 2015. Two borrowers prepaid their loans in 2012, resulting in the call of associated bonds of approximately \$6,400,000	2014 – 2023 at par
2006 Series A	13,970,000	4,595,000	3.75% - 5.00%	Serial Bonds through 2019	The bonds are not subject to early redemption
Total Small Water Resources Program Revenue Bonds	23,580,000	5,165,000		Ç	

Water Operations Fund	Original issue amount	Current amount outstanding	Interest rate	Due dates	Early redemption
Water Revenue Bonds Program:	amount	outstanding	Tau	Due dates	Early reachiption
Water Resources Revenue Bonds:					
2005 Series B	2,300,000	1,140,000	3.0% - 4.625%	Serial Bonds through 2017, term bonds subject to mandatory redemption 2020 - 2025	2015 – 2025 at par
2009 Series A	6,940,000	4,750,000	2.5% - 4.55%	Serial Bonds through 2029	2020 – 2029 at par
2010 Series A	51,485,000	51,485,000	4.55% - 5.9%	Serial Bonds 2023 - 2027, term bonds subject to mandatory redemption 2030 and 2035	2020 – 2035 at par
2011 Series A	9,350,000	8,425,000	2.0% - 5.125%	Serial Bonds 2013 - 2026, term bonds subject to mandatory redemption 2031, 2036 and 2041	2022 – 2041 at par
2011 Series B	12,350,000	9,670,000	3.0% - 5.0%	Serial Bonds 2012 - 2023, term bonds subject to mandatory redemption 2026 and 2031	2022 – 2031 at par
2011 Series C	5,965,000	5,870,000	2.0% - 5.0%	Serial Bonds 2013 - 2027, term bonds subject to mandatory redemption 2031 and 2036	2022 – 2036 at par
2013 Series A	11,615,000	10,685,000	2.0% - 4.0%	Serial Bonds 2014 - 2027, term bonds subject to mandatory redemption 2033, 2038 and 2043	2023 – 2043 at par
2014 Series A	16,900,000	16,000,000	2.0% - 5.0%	Serial Bonds 2015 - 2027, term bonds subject to mandatory redemption 2029, 2039 and 2044	2025 – 2044 at par
Total Water Revenue Bonds Program	116,905,000	108,025,000			
Total Water Operations Fund	\$ 140,485,000 \$	113,190,000			

Water Pollution Control Revolving Fund	Original issue amount	Current amount outstanding	Interest rate	Due dates	Early redemption
Clean Water Revenue Bonds 1998 Series A (Eagle River Water and Sanitation District, City of Trinidad, City of Westminster, Buena Vista Sanitation District, and City of Evans)	\$ 31,190,000 \$	15,000	3.7% - 5.125%	Serial Bonds through 2012, term bonds subject to mandatory redemption 2013 – 2018. \$15,375,000 of bonds maturing in 2009 and thereafter were refunded with the issuance of the 2005 Series A Wastewater Revolving Fund Refunding Revenue Bonds	2009 at par
Clean Water Revenue Bonds 1998 Series B (City of Colorado Springs)	20,810,000	100,000	3.7% - 5.375%	Serial Bonds through 2012, term bonds subject to mandatory redemption 2013 – 2016 and 2017 – 2019 \$13,630,000 of bonds maturing in 2009 and thereafter were refunded with the issuance of the 2005 Series A Wastewater Revolving Fund Refunding Revenue Bonds	2009 at par
Clean Water Revenue Bonds 1999 Series A (City of Aurora, Fremont Sanitation District, Grand County Water and Sanitation District, Mt. Werner Water and Sanitation District, and City of Steamboat Springs)	39,220,000	50,000	4.25% – 5.25%	Serial Bonds through 2014, term bonds subject to mandatory redemption 2015 – 2019. Mt. Werner Water and Sanitation District's outstanding bonds in the amount of \$2,700,000 were defeased in 2001. \$15,435,000 of bonds maturing in 2010 and thereafter were refunded with the issuance of the 2005 Series A Wastewater Revolving Fund Refunding Revenue Bonds. In 2012, the City of Aurora prepaid its loan and the 1999A bond totaling \$195,000 were called	2009 at par
Clean Water Revenue Bonds 2001 Series A (Cortez Sanitation District, City of Fort Collins, Fraser Sanitation District, City of Lafayette, Mt. Crested Butte Water and Sanitation District, Parker Water and Sanitation District, Plum Creek Wastewater Authority, and City of Steamboat Springs)	69,710,000	800,000	4.0% - 5.625%	Serial Bonds through 2019, term bonds subject to mandatory redemption in 2020 through 2021. \$37,250,000 of bonds maturing in 2012 and thereafter were refunded with the issuance of the 2005 Series A-2 Wastewater Revolving Fund Refunding Revenue Bonds	2012 – 2021 at par

Water Pollution Control Revolving Fund	Original issue amount	Current amount outstanding	Interest rate	Due dates	Early redemption
Clean Water Revenue Bonds 2008 Series A (Town of Elizabeth, Town of New Castle)	12,305,000	7,830,000	3.5% - 5.0%	Serial Bonds through 2028, term bond subject to mandatory redemption in 2030	2019 – 2030 at par
Clean Water Revenue Bonds 2010 Series A (City of Fruita, City of Glenwood Springs, City of Pueblo)	73,835,000	55,785,000	2.0% - 5.0%	Serial Bonds through 2030, term bond subject to mandatory redemptions in 2029 and 2032	2020 – 2032 at par
Clean Water Revenue Bonds 2010 Series B (Boxelder Sanitation District, City of Brush!)	19,875,000	15,140,000	2.0% - 4.0%	Serial Bonds through 2032	2020 – 2032 at par
Clean Water Revenue Bonds 2011 Series A (Windsor, Nederland, Fountain SD, Pueblo West)	14,620,000	10,590,000	2.0% - 4.0%	Serial Bonds through 2032	2021 – 2032 at par
Clean Water Revenue Bonds 2014 Series A (South Adams County, Pueblo)	9,075,000	8,570,000	2.0% - 4.0%	Serial Bonds through 2036	2025 – 2036 at par
Clean Water Revenue Bonds 2015 Series A (La Junta, Louisville)	15,650,000	14,155,000	2.0% - 5.0%	Serial Bonds through 2037	2026 – 2037 at par
Clean Water Revenue Bonds 2016 Series A (Evans, Woodland Park)	11,505,000	11,390,000	2.0% - 5.0%	Serial Bonds through 2038	2027 – 2038 at par
Clean Water Revenue Bonds 2016 Series B (Durango)	14,180,000	13,475,000	2.5% - 5.0%	Serial Bonds through 2038	2027 – 2038 at par
Total WPCRF Clean Water Revenue Bonds payable	331,975,000	137,900,000			

Original issue amount	Current amount outstanding	Interest rate	Due dates	Early redemption
78,865,000	22,055,000	3.0% - 5.25%	Serial Bonds through 2021	The bonds are not subject to early redemption
61,215,000	52,370,000	2.0% - 5.00%	Serial Bonds through 2025	2023 – 2025 at par
38,850,000	31,715,000	1.5% - 5.00%	Serial Bonds through 2027, term bonds subject to mandatory redemption 2028	2027 – 2028 at par
178,930,000 \$ 510,905,000 \$	106,140,000 244,040,000			
	issue amount 78,865,000 61,215,000 38,850,000 178,930,000	issue amount outstanding 78,865,000 22,055,000 61,215,000 52,370,000 38,850,000 31,715,000	issue amount amount amount outstanding Interest rate 78,865,000 22,055,000 3.0% – 5.25% 61,215,000 52,370,000 2.0% – 5.00% 38,850,000 31,715,000 1.5% – 5.00% 178,930,000 106,140,000	issue amount amount outstanding Interest rate Due dates 78,865,000 22,055,000 3.0% – 5.25% Serial Bonds through 2021 61,215,000 52,370,000 2.0% – 5.00% Serial Bonds through 2025 38,850,000 31,715,000 1.5% – 5.00% Serial Bonds through 2027, term bonds subject to mandatory redemption 2028 178,930,000 106,140,000 1.5% – 5.00% Mandatory redemption 2028

Dill War Dall Dal		Original issue	Current amount	Interest	D. 14	P. I. J. 6
Drinking Water Revolving Fund Drinking Water Revenue Bonds		amount	outstanding	rate	Due dates	Early redemption
Series 2006A (City of Craig and Little Thompson Water District)	\$	11,275,000 \$	6,110,000	4.0% - 5.0%	Serial Bonds through 2027, term bond subject to mandatory redemption in 2025 and 2026	2017 – 2027 at par
Drinking Water Revenue Bonds Series 2006B (City of Alamosa, Arapahoe County Water & Wastewater PID, Cottonwood Water & Sanitation District, and Town of Palisade)		38,045,000	19,180,000	4.0% - 5.0%	Serial Bonds through 2024, term bonds subject to mandatory redemption in 2025 through 2028	2017 – 2028 at par
Drinking Water Revenue Bonds Series 2008A (Pagosa Area Water and Sanitation District, Town of Estes Park)		11,235,000	8,385,000	3.5% – 4.25	Serial Bonds through 2029	2019 – 2029 at par
Drinking Water Revenue Bonds Series 2008B (Project 7 Water Authority)		8,870,000	5,905,000	3.0% - 5%	Serial Bonds through 2024, term bonds subject to mandatory redemption in 2026 through 2030	2019 – 2030 at par
Drinking Water Revenue Bonds Series 2011A (City of Sterling)		24,795,000	19,300,000	2.0% - 4.375%	Serial Bonds through 2032	2022 – 2032 at par
Drinking Water Revenue Bonds Series 2012A (City of Rifle)		17,970,000	15,140,000	2.0% - 5%	Serial Bonds through 2034	2023 – 2034 at par
Drinking Water Revenue Bonds Series 2014A (Clifton WD, Left Hand WD Town of Paonia) Drinking Water Revenue Bonds		11,140,000	9,625,000	2.0% - 3.25%	Serial Bonds through 2035	2025 – 2035 at par
Series 2015A (Genesee, Denver SE Plum Valley Heights) Drinking Water Revenue Bonds		8,125,000	7,115,000	2.0% - 4.0%	Serial Bonds through 2028, term bonds subject to mandatory redemption in 2029, 2030, 2035 and 2036	2026 – 2036 at par
Series 2016A (Breckenridge)		15,560,000	15,560,000	2.125% - 5.0%	Serial Bonds through 2039	2028 – 2039 at par
Total DWRF Revenue Bonds payable		147,015,000	106,320,000			
Drinking Water Revolving Fund Refunding Revenue Bonds 2005 Series A (Partial Refunding of the Drinking Water Revolving Fund Revenue Bonds Series 2000A)		20,305,000	9,665,000	3.0% – 5.5%	Serial Bonds through 2022	The bonds are not subject to early redemption
Drinking Water Refunding Revenue Bonds 2013 Series A (Refunding of the Drinking Water Revolving Fund Revenue Bonds Series 1997A, 1998A, 1999A, 2002A,						
2003A, and 2003B)	_	35,460,000	17,170,000	2.0% - 5.0%	Serial Bonds through 2025	2023 - 2025 at par
		55,765,000	26,835,000			
Total Drinking Water						
Revolving Fund	\$ =	202,780,000 \$	133,155,000			

THIS PAGE LEFT BLANK INTENTIONALLY

(A Component Unit of the State of Colorado)

Schedule of Cash, Cash Equivalents and Investments Held by Trustees – By Investment Type December 31, 2017

		Cash	Cash held by State Treasurer	Money Market	Local Government Investment Pools	U.S. Treasury Notes-SLGS Bonds, and Agency (fair value)	Assets Held for Others	Repurchase agreements	Total cash and investments by bond issue
Water Operations Fund:	_	Casii	Treasurer	Williey Warket	1 0015	(tail value)	Others	agreements	by bolid issue
Small Water Resources Projects Program									
Debt Service Reserve Fund	\$	- \$	- \$	- \$	8,500,000 \$	- \$	- \$	- \$	8,500,000
Small Water Resources Projects Bonded Funds		-	-	-	439,371	-	-	-	439,371
Water Revenue Bonds Program		-	-	4,179,193	1,261	-	6,944,203	-	11,124,657
Animas-La Plata Account		-	1,605,479	-	-	-	-	-	1,605,479
Authority Operating	_	186,079	19,273,605		6,172,510		-		25,632,194
Subtotal – Water Operations Fund		186,079	20,879,084	4,179,193	15,113,142	-	6,944,203	-	47,301,701
Water Pollution Control Revolving Fund:									
Clean Water Revenue Bonds, 1998 Series A		-	-	380,529	-	-	-	180,477	561,006
Clean Water Revenue Bonds, 1998 Series B		-	-	334,751	-	-	-	1,343,350	1,678,101
Clean Water Revenue Bonds, 1999 Series A		-	-	411,363	-	-	-	621,708	1,033,071
Clean Water Revenue Bonds, 2001 Series A		-	-	1,049,616	-	6,351	-	6,651,714	7,707,681
Refunding Revenue Bonds, 2005 Series A and A2		-	-	513,498	-	500,704	-	-	1,014,202
Clean Water Revenue Bonds, 2008 Series A		-	-	4,126	-	3,459,241	-	-	3,463,367
Clean Water Revenue Bonds, 2010 Series A		-	-	322,572	-	21,370,315	-	-	21,692,887
Clean Water Revenue Bonds, 2010 Series B		-	-	5,434	-	10,617,186	-	-	10,622,620
Clean Water Revenue Bonds, 2011 Series A		-	-	5,539	-	9,196,393	-	-	9,201,932
Refunding Revenue bonds, 2013 Series A		-	-	-	11,226,782	-	-	-	11,226,782
Clean Water Revenue Bonds, 2014 Series A		-	-	-	767,271	-	-	-	767,271
Clean Water Revenue Bonds, 2015 Series A		-	-	-	5,149,407	-	-	-	5,149,407
Clean Water Revenue Bonds, 2016 Series A		-	-	-	5,241,848	-	-	-	5,241,848
Clean Water Revenue Bonds, 2016 Series B		-	-	-	14,340,434	-	-	-	14,340,434
Refunding Revenue Bonds, 2016 Series A		-	-	-	4,315,367	-	-	-	4,315,367
Direct Loan Project Accounts		-	- -	-	10,000	-	-	-	10,000
WPCRF State Match Holding Account		-	490,399	-	-	-	-	-	490,399
Direct Loan Surplus Matching Account		-	-	2,686,285	-	-	-	-	2,686,285
CWSRF Reloan Account		-	-		112,127,849	-	-	-	112,127,849
WPCRF Administrative Fee Account		-	-	-	13,891,445	-	-	-	13,891,445
WPCRF State Match Precon Account			_		425,049		-		425,049
Subtotal – Water Pollution									
Control Revolving Fund			490,399	5,713,713	167,495,452	45,150,190	-	8,797,249	227,647,003

(A Component Unit of the State of Colorado)

Schedule of Cash, Cash Equivalents and Investments Held by Trustees – By Investment Type (Continued) December 31, 2017

	C	ısh	Cash held by State Treasurer	Money Market	Local Government Investment Pools	U.S. Treasury Notes-SLGS Bonds, and Agency (fair value)	Assets Held for Others	Repurchase agreements	Total cash and investments by bond issue
Drinking Water Revolving Fund:			110000101	manag manag	1 0015	(Iun (unu)	Others	ugreements	by bolla issue
Refunding Revenue Bonds, 2005 Series A		-	-	498,502	-	_	_	_	498,502
Drinking Water Revenue Bonds, 2006 Series A		-	-	3,565,867	-	-	-	2,663,455	6,229,322
Drinking Water Revenue Bonds, 2006 Series B		-	-	946,294	-	-	-	8,162,873	9,109,167
Drinking Water Revenue Bonds, 2008 Series A		-	-	356,709	-	4,431,194	-	-	4,787,903
Drinking Water Revenue Bonds, 2008 Series B		-	-	3,053	-	3,669,960	-	-	3,673,013
Drinking Water Revenue Bonds, 2011 Series A		-	-	6,798	-	12,361,655	-	-	12,368,453
Drinking Water Revenue Bonds, 2012 Series A		-	-	5,179	-	13,822,820	-	-	13,827,999
Refunding Revenue Bonds, 2013 Series A		-	-	-	6,909,661	-	-	-	6,909,661
Drinking Water Revenue Bonds, 2014 Series A		-	-	-	1,268,978	-	-	-	1,268,978
Drinking Water Revenue Bonds, 2015 Series A		-	-	-	2,404,998	-	-	-	2,404,998
Drinking Water Revenue Bonds, 2017 Series A		-	-	-	18,153,230	-	-	-	18,153,230
DWRF State Match Precon Account		-	-	-	-	-	-	-	-
DWRF LL Precon-State Match Account		-	-	-	151,770	-	-	-	151,770
Federal Direct Loan Project, Accounts		-	-	-	178,962	-	-	-	178,962
Drinking Water Funding Account		-	196,891	-	-	-	-	-	196,891
Drinking Water State Match Holding Account		-	10	-	-	-	-	-	10
State Direct Loan Surplus Matching Account		-	-	15,673	-	-	-	-	15,673
State Direct Loan Reloan Account		-	-	-	1,508,519	-	-	-	1,508,519
State Direct Loan Administrative Fee Account		-	-	-	42,468	-	-	-	42,468
Federal Direct Loan Surplus Matching Account		-	-	2,404,740	-	-	-	-	2,404,740
DWRF Reloan Account		-	-	-	62,854,820	-	-	-	62,854,820
DWRF Administrative Fee Account			<u> </u>		6,718,035		<u>-</u>	-	6,718,035
Subtotal – Drinking Water									
Revolving Fund		-	196,901	7,802,815	100,191,441	34,285,629	-	10,826,328	153,303,114
Colorado Water Resources and Power Development Authority –				, ,					
total cash and investments	\$ 1	86,079 \$	21,566,384 \$	17,695,721 \$	282,800,035 \$	79,435,819 \$	6,944,203 \$	19,623,577 \$	428,251,818

(A Component Unit of the State of Colorado)

Schedule of Cash, Cash Equivalents and Investments Held by Trustees – By Account Type December 31, 2017

		Rebate accounts	SWRP revenue or Debt service funds	Debt service reserve funds	Project accounts	DWRF and WPCRF matching accounts	Cost of issuance accounts	Other accounts	Total cash and investments by bond issue
Water Operations Fund:	_								•
Small Water Resources Projects Program									
Debt Service Reserve Fund	\$	- \$	- \$	8,500,000 \$	- \$	- \$	- \$	- \$	8,500,000
Small Water Resources Projects Bonded Funds		-	439,211	-	-	-	-	160	439,371
Water Revenue Bonds Program		-	8,362	6,944,203	4,172,092	-	-	-	11,124,657
Animas-La Plata Account		-	-	-	-	-	-	1,605,479	1,605,479
Authority Operating		-	-	-	5,608,610	-	-	20,023,584	25,632,194
Subtotal – Water Operations Fund		-	447,573	15,444,203	9,780,702			21,629,223	47,301,701
Water Pollution Control Revolving Fund:									
Clean Water Revenue Bonds, 1998 Series A		378,778	-	-	-	182,228	-	-	561,006
Clean Water Revenue Bonds, 1998 Series B		331,964	-	-	-	1,346,137	-	-	1,678,101
Clean Water Revenue Bonds, 1999 Series A		406,294	-	-	-	626,777	-	-	1,033,071
Clean Water Revenue Bonds, 2001 Series A		987,412	6,353	-	-	6,713,916	-	-	7,707,681
Refunding Revenue Bonds, 2005 Series A and A2		-	1,014,202	-	-	-	-	-	1,014,202
Clean Water Revenue Bonds, 2008 Series A		-	-	-	=	3,463,367	-	-	3,463,367
Clean Water Revenue Bonds, 2010 Series A		-	-	-	=	21,692,887	-	-	21,692,887
Clean Water Revenue Bonds, 2010 Series B		-	-	-	-	10,622,620	-	-	10,622,620
Clean Water Revenue Bonds, 2011 Series A		-	-	-	-	9,201,932	-	-	9,201,932
Refunding Revenue Bonds, 2013 Series A		-	130,800	-	-	11,095,982	-	-	11,226,782
Clean Water Revenue Bonds, 2014 Series A		-	22,931	-	-	744,340	-	-	767,271
Clean Water Revenue Bonds, 2015 Series A		-	-	-	3,754,851	1,394,556	-	-	5,149,407
Clean Water Revenue Bonds, 2016 Series A		-	-	-	3,949,397	1,292,451	-	-	5,241,848
Clean Water Revenue Bonds, 2016 Series B		-	-	-	12,818,277	1,522,157	-	-	14,340,434
Refunding Revenue Bonds, 2016 Series A		-	250,800	-	-	4,064,567	-	-	4,315,367
Direct Loan Project Accounts		-	-	-	10,000	-	-	-	10,000
WPCRF State Match Holding Account		-	-	-	-	-	-	490,399	490,399
Direct Loan Surplus Matching Account		-	-	-	-	-	-	2,686,285	2,686,285
CWSRF Reloan Account		-	-	-	-	-	-	112,127,849	112,127,849
WPCRF Administrative Fee Account		-	-	-	-	-	-	13,891,445	13,891,445
WPCRF State Match Precon Account							<u> </u>	425,049	425,049
Subtotal – Water Pollution		<u> </u>	<u></u>	·		<u> </u>		<u></u>	
Control Revolving Fund		2,104,448	1,425,086		20,532,525	73,963,917		129,621,027	227,647,003

(A Component Unit of the State of Colorado)

Schedule of Cash, Cash Equivalents and Investments Held by Trustees – By Account Type December 31, 2017

	Rebate accounts	SWRP revenue or Debt service funds	Debt service reserve funds	Project accounts	DWRF and WPCRF matching accounts	Cost of issuance accounts	Other accounts	Total cash and investments by bond issue
Drinking Water Revolving Fund:								
Refunding Revenue Bonds, 2005 Series A	-	498,502	-	-	-	-	-	498,502
Drinking Water Revenue Bonds, 2006 Series A	65,533	3,142,835	-	-	3,020,954	-	-	6,229,322
Drinking Water Revenue Bonds, 2006 Series B	901,551	-	-	-	8,207,616	-	-	9,109,167
Drinking Water Revenue Bonds, 2008 Series A	-	320,056	-	-	4,467,847	-	-	4,787,903
Drinking Water Revenue Bonds, 2008 Series B	-	-	-	-	3,673,013	-	-	3,673,013
Drinking Water Revenue Bonds, 2011 Series A	-	-	-	-	12,368,453	-	-	12,368,453
Drinking Water Revenue Bonds, 2012 Series A	-	-	-	-	13,827,999	-	-	13,827,999
Refunding Revenue Bonds, 2013 Series A	-	989,806	-	-	5,919,855	-	-	6,909,661
Drinking Water Revenue Bonds, 2014 Series A	-	-	-	287,779	981,199	-	-	1,268,978
Drinking Water Revenue Bonds, 2015 Series A	-	18,334	-	1,683,894	702,770	-	-	2,404,998
Drinking Water Revenue Bonds, 2017 Series A	-	-	-	16,578,591	1,519,867	54,772	-	18,153,230
DWRF State Match Precon Account	-	-	-	-	-	-	-	-
DWRF LL Precon-State Match Account	-	-	-	-	-	-	151,770	151,770
Federal Direct Loan Project Accounts	-	-	-	178,962	-	-	-	178,962
Drinking Water Funding Account	-	-	-	-	-	-	196,891	196,891
Drinking Water State Match Holding Account	-	-	-	-	-	-	10	10
State Direct Loan Surplus Matching Account	-	-	-	-	-	-	15,673	15,673
State Direct Loan Reloan Account	-	-	-	-	-	-	1,508,519	1,508,519
State Direct Loan Administrative Fee Account	-	-	-	-	-	-	42,468	42,468
Federal Direct Loan Surplus Matching Account	-	-	-	-	-	-	2,404,740	2,404,740
DWRF Reloan Account	-	-	-	-	-	-	62,854,820	62,854,820
DWRF Administrative Fee Account	<u>-</u>		<u> </u>			<u>-</u>	6,718,035	6,718,035
Subtotal – Drinking Water								
Revolving Fund	967,084	4,969,533	<u> </u>	18,729,226	54,689,573	54,772	73,892,926	153,303,114
Colorado Water Resources and Power								
Development Authority – total cash and investments	\$ 3,071,532 \$	6,842,192 \$	15,444,203 \$	49,042,453 \$	128,653,490 \$	54,772 \$	225,143,176 \$	428,251,818

OTHER INFORMATION

THIS PAGE LEFT BLANK INTENTIONALLY

(A Component Unit of the State of Colorado)

Matching Account Investments

Water Pollution Control Revolving Fund and Drinking Water Revolving Fund December 31, 2017

Bond Issue Series	Investment Provider	Investment Description	Amou	int Invested (1)
DWRF 2017 A	Colotrust	Money Market	\$	1,518,956
WPCRF 2016 B	Colotrust	Money Market		1,502,400
WPCRF 2016 A	Colotrust	Money Market		1,273,150
WPCRF 2016 AR	Colotrust	Money Market		3,779,388
WPCRF 2015 A	Colotrust	Money Market		1,365,118
DWRF 2015 A	Colotrust	Money Market		687,638
WPCRF 2014 A	Colotrust	Money Market		728,244
DWRF 2014 A	Colotrust	Money Market		959,263
WPCRF 2013 AR	Colotrust	Money Market		10,744,750
DWRF 2013 AR	Colotrust	Money Market		5,080,581
DWRF 2012 A	United States	SLGs ⁽³⁾		13,822,820
DWRF 2011 A	United States	SLGs		12,361,655
WPCRF 2011 A	United States	SLGs		9,196,393
WPCRF 2010 B	United States	SLGs		10,617,186
WPCRF 2010 A	United States	SLGs		21,370,315
DWRF 2008 B	United States	SLGs		3,669,960
DWRF 2008 A	United States	SLGs		4,431,194
WPCRF 2008 A	United States	SLGs		3,459,241
DWRF 2006 B	Assured Guaranty	Repurchase Agreement		8,162,873
DWRF 2006 A	Mass Mutual ⁽²⁾	Repurchase Agreement		2,663,455
WPCRF 2001 A	AIG	Repurchase Agreement		6,651,714
WPCRF 1999 A	Mass Mutual ⁽²⁾	Repurchase Agreement		621,708
WPCRF 1998 B	AIG	Repurchase Agreement		1,343,350
WPCRF 1998 A	AIG	Repurchase Agreement		180,480
TOTAL			\$	126,191,832

⁽¹⁾ Amount Invested does not include state matching principal and/or investment earnings.

⁽²⁾ These agreements were originally with Trinity Plus Funding Company, LLC and were later assigned to Mass Mutual.

⁽³⁾ Treasury Securities - State and Local Government Series

(A Component Unit of the State of Colorado) Cash Flows Sufficiency Table Water Pollution Control Revolving Fund December 31, 2017

The following table estimates for each bond year through the final maturity date of the bonds (1) the total scheduled loan repayments securing the WPCRF bonds (adjusted as noted), (2) the aggregate debt service on the WPCRF senior bonds outstanding as December 31, 2017 (except as noted), (3) the aggregate debt service on the WPCRF subordinated bonds outstanding as December 31, 2017, and (4) the projected aggregate release of moneys from the WPCRF matching accounts and repayments of the WPCRF direct loans. The table is based on the assumptions that all loan repayments securing WPCRF bonds will be made on a timely basis and that none of the amounts on deposit in the WPCRF matching accounts will be required to provide for payment of the debt service on the WPCRF bonds. However, there is no assurance that the projections reflected in the following table will be realized. This table is intended to compare the aggregate debt service for the WPCRF bonds to the scheduled loan repayments securing such bonds and to the estimated matching account release amounts, which would be deposited to the Clean Water Surplus Account and would be available if necessary to pay a portion of such debt service. However, the Authority expects that, absent a failure of the governmental agencies (borrowers) to pay the loan repayments when due, the loan repayments will exceed the amount necessary to pay the bonds when due.

2034	10,091,906	2,389,749	-	2,935,437
2035	10,352,130	2,411,011	-	3,532,547
2036	7,871,049	1,643,111	-	2,077,657
2037	6,595,529	1,122,955	-	1,285,178
2038	5,895,924	887,913	-	3,084,184
2032	15,001,725	7,550,661	-	8,977,464
2033	9,891,315	2,431,480		3,427,148
2030	17,485,138	10,336,080	-	8,215,552
2031	15,468,784	8,256,230		5,568,721
2028	20,138,023	12,191,561	-	9,400,262
2029	17,755,881	10,773,836		6,834,089
2027	23,366,280	14,137,843	-	10,544,396
2025	34,905,062	15,698,836	-	9,593,189
2026	24,182,291	14,903,624		9,606,763
2024	35,795,412	23,926,542	_	8,939,445
2022	34,698,401	23,391,359		8,731,524
2023	36,437,795	26,286,323		8,847,751
2021	39,045,414	23,565,734	4,172,525	13,880,997
2020	39,699,834	23,915,636	4,901,725	8,484,487
2018	\$ 42,361,192	\$ 24,362,443	\$ 8,178,025	\$ 10,773,071
2019	43,157,470	24,568,036	7,524,950	9,393,141
	Total Loan Repayments on all WPCRF Leveraged Loans (1)	Total Debt Service on WPCRF Senior Bonds ⁽²⁾	Total Debt Service on WPCRF Subordinate Bonds	Projected Moneys Released from WPCRF Matching Accounts and WPCRF Direct Loan Repayments ⁽⁴⁾

(1) Not including repayments of WPCRF Direct Loans but including the excess portion of the loan repayments allocated to the repayment of funds deposited by the Authority as State matching funds and of federal capitalization grants or equity funds allocable to certain loans. Also includes scheduled earnings from investment of matching accounts and project loan subaccounts relating to the WPCRF Bonds.

Colorado Water Resources and Power Development Authority (A Component Unit of the State of Colorado) Cash Flows Sufficiency Table Water Pollution Control Revolving Fund December 31, 2017

- (2) Includes debt service on the Bonds. Such debt service on the WPCRF Senior Bonds is shown net of amounts from the matching account which will be transferred to the debt service fund to reduce final loan repayments for certain borrowers. Amounts subject to change. Debt service is shown for all WPCRF Bonds outstanding as of December 31, 2017. There is no restriction on the Authority's ability to issue future additional WPCRF Bonds.
- (3) Amounts subject to change due to additional issuance or refinancings of WPCRF Subordinated Bonds.
- (4) These amounts are only estimated, and are subject to change in the event WPCRF Matching Accounts are diminished due to deficient loan repayments on WPCRF Bonds or insufficient investment earnings.

(A Component Unit of the State of Colorado) Cash Flows Sufficiency Table Drinking Water Revolving Fund December 31, 2017

The following table estimates for each bond year through the final maturity date of the bonds (1) the total scheduled loan repayments securing the DWRF bonds (adjusted as noted), (2) the aggregate debt service on the DWRF senior bonds outstanding as of December 31, 2017, (3) the aggregate debt service on the DWRF subordinated bonds outstanding as of December 31, 2017, and (4) the projected aggregate release of moneys from the DWRF matching accounts and repayments of the DWRF direct loans. The table is based on assumptions that all loan repayments securing DWRF bonds will be made on a timely basis and that none of the amounts on deposit in the DWRF matching accounts will be required to provide for payment of the debt service on the DWRF bonds. However, there is no assurance that the projections reflected in the following table will be realized. This table is intended to compare the aggregate debt service for the DWRF bonds to the scheduled loan repayments securing such bonds and to the estimated matching account release amounts, which would be deposited to the Drinking Water Surplus Account and would be available if necessary to pay a portion of such debt service. However, the Authority expects that, absent a failure of the governmental agencies (borrowers) to pay loan repayments when due, the loan repayments will exceed the amount necessary to pay the bonds when due.

	Total Loan Repayments on all DWRF Leveraged Loans	Total Debt Service on DWRF Senior Bonds ⁽²⁾	Total Debt Service on Subordinate DWRF Bonds	Projected Moneys Released from DWRF Matching Accounts and DWRF Direct Loan Repayments ⁽⁴⁾
2018	\$ 29,298,220	\$ 15,496,306	\$ 2,317,638	\$ 8,154,696
2019	23,832,314	13,071,546	2,344,188	8,017,742
2020	21,453,208	13,532,203	2,428,863	8,329,362
2021	18,825,933	13,012,411	523,088	8,199,403
2022	22,833,610	12,626,159	3,734,700	8,567,364
2023	15,782,548	9,955,507	-	7,766,729
2024	15,404,824	10,084,124	-	7,883,214
2025	14,663,757	8,935,344	-	7,008,678
2026	14,319,195	9,248,813	-	6,588,641
2027	13,823,200	8,650,975	-	7,271,181
2028	13,504,510	7,782,388	-	9,087,693
2029	11,059,822	5,476,869	-	7,222,120
2030	10,980,813	5,292,981	-	6,481,936
2031	10,408,986	4,670,350	-	4,582,050
2032	10,575,135	4,639,538	-	5,263,387
2033	8,854,946	2,917,375	-	3,327,118
2034	9,020,470	2,837,256	-	4,111,852
2035	5,234,556	1,157,175	-	2,486,045
2036	4,122,098	859,163	-	1,973,991
2037	3,057,879	634,788	-	1,017,852
2038	3,116,846	616,663	-	779,007
2039	3,170,184	587,813	-	2,178,645
Totals	\$ 283,343,054	\$ 152,085,747	\$ 11,348,477	\$ 126,298,706

Colorado Water Resources and Power Development Authority (A Component Unit of the State of Colorado) Cash Flows Sufficiency Table Drinking Water Revolving Fund December 31, 2017

- (1) Not including repayments of the DWRF direct loans but including the excess portion of the loan repayments allocated to the repayment of the funds deposited by the Authority as State matching funds and of federal capitalization grants or equity funds allocable to certain loans. Also includes scheduled earnings from investment of matching accounts and project loan subaccounts relating to the DWRF bonds.
- (2) Includes debt service on the bonds. Such debt service on the DWRF bonds is shown net of amounts from the matching account which will be transferred to the debt service fund to reduce final loan repayments for certain borrowers. Amounts subject to change. Debt service is shown for all DWRF senior bonds outstanding as of December 31, 2017. There is no restriction on the Authority's ability to issue future and additional DWRF bonds.
- (3) Amounts subject to change due to additional issuance or refinancings of DWRF subordinated bonds.
- (4) These amounts are only estimated and are subject to change in the event DWRF Matching Accounts are diminished due to deficient loan repayments on DWRF Bonds or insufficient investment earnings.

(A Component Unit of the State of Colorado)

Borrowers	Security Pledge	Outstanding Bond Principal (\$)	Total Loan Outstanding (\$)	Loan Term
WATER POLLUTION CONTROL REVOLVING FUND (WPCRF)				
2016 Series BDurango, City of, Colorado	wastewater revenues	\$ 13,475,000 \$	56,182,879	2038
 2016 Series A Evans, City of, Colorado, acting by and through its wastewater utilities enterprise 	wastewater revenues	10,015,000	39,844,188	2038
 Woodland Park, City of, acting by and through its wastewater activity enterprise 	wastewater revenues	1,375,000 11,390,000	6,075,729 45,919,917	2038
 2015 Series A La Junta, City of, Colorado, acting by and through its wastewater enterprise Louisville, City of, Colorado 	wastewater revenues water, stormwater and wastewater revenues	3,885,000 10,270,000 14,155,000	12,314,270 29,713,737 42,028,007	2037 2035
 2014 Series A Pueblo, City of, Colorado, acting by and through its Sewer Enterprise South Adams County Water and Sanitation District, acting by and through the South Adams County Water and Sanitation 	wastewater revenues	1,235,000	3,796,975	2035
District Activity Enterprise	water and wastewater revenues	7,335,000 8,570,000	21,211,952 25,008,927	2036

(A Component Unit of the State of Colorado)

Borrowers	Security Pledge	Outstanding Bond Principal (\$)	Total Loan Outstanding (\$)	Loan Term
2011 Series A				
 Fountain Sanitation District, acting by and through its Jimmy Camp Creek Basin Wastewater Enterprise Nederland, Town of, Colorado 	wastewater revenues wastewater revenues and sales	4,345,000	5,086,692	2032
 Pueblo West Metropolitan District, acting by and through the Pueblo West Water Enterprise and the Pueblo West 	tax revenues	1,240,000	1,451,792	2032
Wastewater Enterprise > Windsor, Town of, Colorado, acting by and through its Sewer	water and wastewater revenues	3,315,000	3,880,539	2032
Utilities Enterprise	wastewater revenues	1,690,000 10,590,000	2,010,255 12,429,279	2027
2010 Series B				
 Boxelder Sanitation District, acting by and through its Water Activity Enterprise Brush!, City of, acting by and through its Wastewater Activity 	wastewater revenues	8,155,000	8,155,000	2032
Enterprise	wastewater revenues	6,985,000 15,140,000	6,985,000 15,140,000	2031
2010 Series A				
 Fruita, City of, Colorado, acting by and through its Sewer Fund Enterprise Glenwood Springs, City of, Colorado, acting by and through its 	wastewater revenues	17,970,000	17,970,000	2032
Utility Enterprise > Pueblo, City of, Colorado, acting by and through its Sewer	water and wastewater revenues	22,345,000	23,573,975	2032
Enterprise	wastewater revenues	15,470,000 55,785,000	16,451,772 57,995,747	2030

(A Component Unit of the State of Colorado)

		Outstanding Bond	Total Loan	Loan
Borrowers	Security Pledge	Principal (\$)	Outstanding (\$)	Term
2008 Series A				
> Elizabeth, Town of, Colorado	sales & use taxes	2,960,000	3,226,697	2029
New Castle, Town of, Colorado, acting by and through its				
Town of New Castle Water and Sewer Enterprise	water and wastewater revenues	4,870,000	5,295,152	2030
		7,830,000	8,521,848	
2007 Series A				
> Bayfield, Town of, Colorado, acting by and through its Town of				
Bayfield Sewer Enterprise	wastewater revenues	1,530,000	3,095,000	2028
> Eagle, Town of, acting by and through its Wastewater				
Enterprise	wastewater revenues	4,080,000	7,977,288	2028
> Rifle, City of, acting by and through its Sewer Enterprise	wastewater revenues	5,835,000	11,188,504	2028
		11,445,000	22,260,792	
2006 Series B				
> Cherokee Metropolitan District, acting by and through its Water	•			
and Wastewater Activity Enterprise	water and wastewater revenues	4,260,000	8,234,510	2027
		4,260,000	8,234,510	
2006 Series A				
> Clifton Sanitation District No. 2, acting by and through its				
sanitary Sewer Activity Enterprise	wastewater revenues	2,640,000	5,395,000	2027
> Donala Water and Sanitation District, acting by and through its				
Gleneagle Enterprise	water and wastewater revenues	1,265,000	2,683,890	2027
> Granby Sanitation District, acting by and through its Water				
Activity Enterprise	wastewater revenues	1,195,000	2,623,044	2027
		5,100,000	10,701,934	

(A Component Unit of the State of Colorado)

		Outstanding Bond	Total Loan	Loan
Borrowers	Security Pledge	Principal (\$)	Outstanding (\$)	Term
2005 Series B				
> Glendale, City of, Colorado, acting by and though its				
Wastewater Enterprise	wastewater revenues	2,195,000	5,110,093	2027
·		2,195,000	5,110,093	
2005 Series A				
> Denver Southeast Suburban Water and Sanitation District,				
acting by and through its Water and Wastewater Utility				
Enterprise	water and wastewater revenues	1,155,000	2,435,000	2026
> Eaton, Town of, Colorado, acting by and through its Sewer				
Fund Enterprise	wastewater revenues	1,160,000	2,717,836	2027
> Plum Creek Water Reclamation Authority	wastewater revenues	305,000	755,000	2026
> Roxborough Water & Sanitation District	general obligation	2,300,000	4,870,000	2026
> Westminster, City of, Colorado acting by and through the City				
of Westminster, Colorado Water and Wastewater Utility				
Enterprise	water and wastewater revenues	3,205,000	6,860,000	2025
		8,125,000	17,637,836	
2004 Series A				
> Englewood, City of, Colorado, acting by and through its Sewer				
Utility Enterprise	wastewater revenues	19,460,000	28,317,492	2025
> Littleton, City of, Colorado, acting by and through the City of				
Littleton, Colorado Sewer Utility Enterprise	wastewater revenues	16,855,000	23,795,794	2025
		36,315,000	52,113,286	

(A Component Unit of the State of Colorado)

		Outstanding Bond	Total Loan	Loan
Borrowers	Security Pledge	Principal (\$)	Outstanding (\$)	Term
2003 Series A				
 Colorado City Metropolitan District, acting in the capacity of its Wastewater Enterprise Milliken, Town of, Colorado, acting by and through its 	wastewater revenues	380,000	703,078	2024
Wastewater Enterprise > Pueblo, City of, Colorado, acting by and through its Sewer	wastewater revenues	1,385,000	2,426,683	2024
Enterprise	wastewater revenues	1,695,000 3,460,000	3,148,922 6,278,683	2024
 2002 Series B Denver Southeast Suburban Water and Sanitation District, acting by and through its Water and Wastewater Utility Enterprise Parker Water and Sanitation District, acting by and through its Water Activity Enterprise and its Sanitary Sewer Activity Enterprise 	water and wastewater revenues	1,325,000 6,050,000	2,325,000 10,351,196	2023
> Plum Creek Water Reclamation Authority	wastewater revenues	665,000 8,040,000	1,125,000 13,801,196	2023
 2002 Series A Mesa County, Colorado South Adams County Water and Sanitation District, acting by and through the South Adams County Water and Sanitation 	wastewater revenues	2,185,000	3,520,000	2024
District Activity Enterprise > Wellington, Town of, Colorado, acting by and through the	water and wastewater revenues	1,465,000	2,205,000	2022
Town of Wellington, Colorado Sewer Enterprise	wastewater revenues	905,000 4,555,000	1,511,260 7,236,260	2022

(A Component Unit of the State of Colorado)

Borrowers	Security Pledge	Outstanding Bond Principal (\$)	Total Loan Outstanding (\$)	Loan Term
2001 Series A				
> Cortez Sanitation District	general obligation	1,995,000	2,080,000	2020
> Fort Collins, City of, Colorado, acting by and through the City				
of Fort Collins, Colorado, Stormwater Utility Enterprise				
	stormwater revenues	2,425,000	2,245,000	2021
> Fraser Sanitation District	wastewater revenues	495,000	-	n/a*
> Lafayette, City of, Colorado, acting by and through its Water				
Reclamation Fund Enterprise	water and wastewater revenue	2,030,000	2,283,653	2021
> Mt. Crested Butte Water and Sanitation District	general obligation	1,175,000	1,326,801	2021
 Parker Water and Sanitation District, acting by and through its Water Activity Enterprise and its Sanitary Sewer Activity 				
Enterprise	water and wastewater revenue	1,135,000	1,276,632	2021
> Plum Creek Water Reclamation Authority	wastewater revenues	6,525,000	6,805,000	2021
> Steamboat Springs, City of, Colorado	water and wastewater revenue	1,335,000	1,511,845	2021
		17,115,000	17,528,931	
2000 Series A				
> Three Lakes Water & Sanitation District	general obligation	590,000	947,268	2019
		590,000	947,268	

(A Component Unit of the State of Colorado)

Borrowers	Security Pledge	Outstanding Bond Principal (\$)	Total Loan Outstanding (\$)	Loan Term
1999 Series A				
 Fremont Sanitation District, acting by and through its Wastewater Enterprise Grand County Water and Sanitation District No. 1, Grand 	wastewater revenue	1,010,000	1,132,595	2019
County, Colorado > Steamboat Springs, City of, Colorado, acting by and through	general obligation	255,000	285,328	2018
the City of Steamboat Springs Utilities Fund Enterprise	water and wastewater revenue	350,000	396,418	2019
		1,615,000	1,814,341	
1998 Series B				
> Colorado Springs Utilities, City of, Colorado	wastewater revenue	3,800,000	4,278,670	2019
		3,800,000	4,278,670	
998 Series A				
> Evans, City of, Colorado, acting by and through its Wastewate Utility Enterprise	er wastewater revenue	65,000	75,747	2018
 Trinidad, City of, Colorado, acting by and through its Wastewater Enterprise 	wastewater revenue	425,000	475,349	2018
Wastewater Enterprise	waste water revenue	490,000	551,096	2010
TOTALS FOR WPCRF LEVERAGED LOANS:		244,040,000	431,721,499	

(A Component Unit of the State of Colorado)

Borrowers	Security Pledge	Outstanding Bond Principal (\$)	Total Loan Outstanding (\$)	Loan Term
	, ,	, (,,	3 (1)	
DIRECT LOANS		4		
2017 Direct Loans		(No bonds issue	d for direct loans)	00.40
> Bennett, Town of (DL#3)	wastewater revenue		2,455,900	2048
> Central Clear Creek Sanitation District (DL#3)	general Obligation		500,000	2048
> Crested Butte, Town of (DL#2)	water and wastewater revenue		2,491,477	2037
> Grand Mesa Metropolitan District #2	all system revenues		400,000	2048
> Hi-Land Acres Water & Sanitation District	water and wastewater revenue		650,000	2047
> Larimer County Local Improvement District 2013-1				
(Wonderview)	special assessment		320,000	2037
2016 Direct Loans				
> Central Clear Creek Sanitation District (DL#2)	general Obligation		1,943,820	2047
> Durango, City of	wastewater revenue		2,437,500	2037
> Fairways Metropolitan District (DL#2)	wastewater revenue		323,700	2037
> Larimer County Local Improvement District 2013-1 (Berthoud				
Estates) (DL#2)	special assessment		1,024,537	2036
> Larimer County Local Improvement District 2014-1 (Western				
Mini Ranches)	special assessment		1,514,809	2036
> Loma Linda Sanitation District (DL#2)	wastewater revenue		487,786	2036
> Wray, City of (DL#2)	wastewater revenue		1,628,032	2037
2015 Direct Loans				
> Ault, Town of (DL#2)	wastewater revenue		1,787,393	2035
> Cedaredge, Town of	wastewater revenue		875,000	2036
> Dinosaur, Town of	wastewater revenue		87,500	2035
> Estes Park Sanitation District (DL#2)	wastewater revenue		1,217,404	2035
> Gilcrest, Town of	wastewater revenue		983,981	2035
> Granby, Town of	wastewater revenue		2,082,512	2035
> Hotchkiss, Town of	wastewater revenue		218,015	2035
•			•	

(A Component Unit of the State of Colorado)

		Outstanding Bond	Total Loan	Loan
Borrowers	Security Pledge	Principal (\$)	Outstanding (\$)	Term
Lo loro Tours of (DL#2)	water and westewater revenue		202.072	2025
> La Jara, Town of (DL#2)	water and wastewater revenue		282,872	2035
> La Veta, Town of (DL#2)	wastewater revenue		105,000	2035
> Monte Vista, City of (DL#2)	wastewater revenue		1,222,036	2035
> Pritchett, Town of	wastewater revenue		161,550	2035
> Shadow Mountain Village Local Improvement District	special assessment		297,912	2035
> Woodland Park, City of (DL#2)	wastewater revenue		1,850,000	2036
Yampa Valley Housing Authority	lot rent revenue		520,950	2035
2014 Direct Loans				
> Cokedale, Town of (DL #2)	water and wastewater revenue		155,410	2034
> Estes Park Sanitation District (DL#1)	wastewater revenue		2,741,564	2035
> Fowler, Town of	wastewater revenue		1,190,000	2034
> La Veta, Town of (DL#1)	wastewater revenue		229,500	2034
> Larimer County Local Improvement District 2013-1 (Berth	noud			
Estates) (DL#1)	special assessment		861,822	2034
> Loma Linda Sanitation District (DL#1)	wastewater revenue		800,793	2035
> Lyons, Town of	water and wastewater revenue		4,582,306	2034
> Pagosa Springs General Improvement District, Town of (DL#4)			
	wastewater revenue		1,805,469	2035
> Rocky Ford, City of (DL#2)	wastewater revenue		610,548	2035
> Three Lakes Water & Sanitation District	wastewater revenue		1,822,485	2035
2013 Direct Loans			, ,	
> Bayfield, Town of	wastewater revenue		498,307	2033
> Fairways Metropolitan District (DL#1)	wastewater revenue		1,250,955	2033
> Hillcrest Water & Sanitation District	wastewater revenue		447,220	2033
> Larimer County Local Improvement District 2012-1 (River			,==0	
Estates)	special assessment		1,007,376	2033
2014100)	-1- 30:00 00000		.,,5.	

(A Component Unit of the State of Colorado)

Borrowers	Security Pledge	Outstanding Bond Principal (\$)	Total Loan Outstanding (\$)	Loan Term
> Las Animas, City of (DL#4)	wastewater revenue		105,377	2034
> Mansfield Heights Water & Sanitation District	wastewater revenue		433,238	2033
> Olney Springs, Town of	wastewater revenue		258,400	2033
> South Sheridan Water, Sanitation, Sewer & Storm Drainage	е			
District	wastewater revenue		1,638,790	2034
2012 Direct Loans				
> Cherokee Metropolitan District	water and wastewater revenue		1,980,000	2033
> Hayden, Town of	water and wastewater revenue		359,021	2033
> Hot Sulpher Springs, Town of	wastewater revenue		554,908	2032
> Mountain Water & Sanitation District (DL#2)	general obligation		1,550,000	2033
> Naturita, Town of	water and wastewater revenue		93,068	2032
> Rocky Ford, City of (DL#1)	wastewater revenue		1,207,112	2033
> Simla, Town of	wastewater revenue		89,900	2033
> South Durango Sanitation District	wastewater revenue		633,168	2032
2011 Direct Loans				
> Colorado Centre Metropolitan District	wastewater revenue		1,491,454	2031
> Crowley, Town of	wastewater revenue		1,469,139	2031
> Eagle, Town of	wastewater revenue		957,894	2031
> Las Animas, City of (DL#3)	wastewater revenue		228,812	2032
> Mancos, Town of (DL#2)	wastewater revenue		40,945	2031
> Nederland, Town of	wastewater revenues and sales			
	tax revenues		1,450,000	2032
> Redstone Water and Sanitation District	water and wastewater revenue			
	and property tax		1,701,515	2032
> Silver Plume, Town of	wastewater revenue		93,377	2031
> Tabernash Meadows Water & Sanitation District	water and wastewater revenue		255,500	2031

(A Component Unit of the State of Colorado)

_	0 " 0 "	Outstanding Bond	Total Loan	Loan
Borrowers	Security Pledge	Principal (\$)	Outstanding (\$)	Term
2010 Direct Loans				
> Cherry Hills Heights Water and Sanitation District	property tax revenue		67,693	2020
> Cheyenne Wells Sanitation District #1	wastewater revenue		190,264	2031
> Crested Butte, Town of (DL#1)	water and wastewater revenue		1,034,525	2031
> Lamar, City of	water and wastewater revenue		1,450,028	2031
> Larimer County Local Improvement District 2008-1 (Hidde	en			
View Estates)	special assessment		180,093	2031
> Upper Blue Sanitation District	wastewater revenue		1,364,801	2030
> Woodland Park, City of (DL#1)	wastewater revenue		463,537	2031
2009 Direct Loans			·	
> Boone, Town of	water and wastewater revenue		221,717	2030
> Crested Butte South Metropolitan District	water and wastewater revenue		1,542,931	2030
> Erie, Town of (DL#3)	wastewater revenue		578,660	2030
> Evergreen Metropolitan District	wastewater revenue		1,316,478	2029
> Kit Carson, Town of (DL#1)	water and wastewater revenue		161,875	2030
> Mancos, Town of (DL#1)	wastewater revenue		600,000	2029
> Mountain View Water & Sanitation District (DL#1)	wastewater revenue		1,003,305	2029
> Pagosa Springs Area Water & Sanitation District	water and wastewater revenue		634,745	2030
> Seibert, Town of	wastewater revenue		93,750	2030
> Sugar City, Town of (DL#2)	wastewater revenue		28,010	2028
2008 Direct Loans			,	
> Fairplay Sanitation District	general obligation		1,275,624	2028
> Larimer County Local Improvement District No 2007-1 (G	<u> </u>		. ,	
View Meadows)	special assessment		226,505	2028
> Las Animas, City of (DL#2)	wastewater revenue		207,350	2028
> Manzanola, Town of (DL#2)	wastewater revenue		55,200	2029
> Penrose Sanitation District	wastewater revenue		79,836	2029
2007 Direct Loans			,	
> Cortez Sanitation District	wastewater revenue		1,122,661	2027
> Donala Water & Sanitation District	water and wastewater revenue		1,246,286	2028
	440		, ,	

(A Component Unit of the State of Colorado)

		Outstanding Bond	Total Loan	Loan
Borrowers	Security Pledge	Principal (\$)	Outstanding (\$)	Term
> Elizabeth, Town of	water and wastewater revenue		615,975	2027
> Mead, Town of	wastewater revenue		1,829,923	2028
> Romeo, Town of	water and wastewater revenue		90,942	2028
2006 Direct Loans				
> Ault, Town of (DL#1)	wastewater revenue		653,508	2026
> Bennett, Town of (DL#1)	wastewater revenue		88,327	2026
> Boulder County	special assessment		773,141	2025
> Clifton Sanitation District 2	wastewater revenue		952,381	2027
> Cucharas Sanitation & Water District	water and wastewater revenue		438,096	2027
> Haxtun, Town of	wastewater revenue		160,777	2027
> Kersey, Town of (DL#2)	wastewater revenue		962,188	2026
> La Jara, Town of (DL#1)	water and wastewater revenue		318,750	2026
> Ordway, Town of (DL#2)	wastewater revenue		284,525	2027
> Ralston Valley Water & Sanitation District	general obligation		580,753	2026
> Springfield, Town of (DL#2)	wastewater revenue		253,650	2027
> Stratton, Town of	wastewater revenue		231,338	2027
> Sugar City, Town of (DL#1)	wastewater revenue		153,000	2026
2005 Direct Loans				
> Kremmling Sanitation District	wastewater revenue		460,162	2025
2004 Direct Loans				
> Garden Valley Water & Sanitation District	water and wastewater revenue		134,256	2024
2002 Direct Loans				
> Julesburg, Town of	wastewater revenue		264,166	2022
2000 Direct Loans				
> Left Hand Water & Sanitation District (DL#2)	general obligation		9,471	2020

(A Component Unit of the State of Colorado)

Information Regarding Outstanding Bonds, Loans and Direct Loans Under the Water Pollution Control and Drinking Water Revolving Fund Programs by Series December 31, 2017

Borrowers	Security Pledge	Outstanding Bond Principal (\$)	Total Loan Outstanding (\$)	Loan Term
999 Direct Loans				
> La Junta, City of	wastewater revenue		64,198	2019
> Left Hand Water & Sanitation District (DL#1)	general obligation		9,529	2018
> Monte Vista, Town of (DL#1)	wastewater revenue		107,467	2019
> New Castle, Town of	water and wastewater revenue		51,945	2019
998 Direct Loans				
> Evans, City of	wastewater revenue		43,619	2019
> Las Animas, City of (DL#1)	wastewater revenue		79,232	2018
TOTAL FOR WPCRF DIRECT LOANS			87,222,253	

DRINKING WATER REVOLVING FUND (DWRF)

2017 Series A

2015 Series A

Sanitation District

>	Town of Breckenridge, Colorado, Acting by and Through Its	
	Water Activity Enterprise	

water revenue **15,560,000 56,990,796** 2039

Denver Southeast Suburban Water and Sanitation District, Colorado, Acting by and through its Water Activity Enterprise Genesee Water and Sanitation District Plum Valley Heights Subdistrict of the Roxborough Water and

water and wastewater revenue general obligation	3,260,000	13,010,175	2036
	2,670,000	9,027,435	2034
general obligation _	1,185,000 7,115,000	4,742,183 26,779,793	2036

(A Component Unit of the State of Colorado)

Borrowers	Security Pledge	Outstanding Bond Principal (\$)	Total Loan Outstanding (\$)	Loan Term
2014 Series A				
 Clifton Water District Mesa County, Colorado, Acting by and through its Water Activity Enterprise Left Hand Water District, Acting by and through its Water 	water revenue	3,025,000	12,978,792	2035
Activity Enterprise > Paonia, Town of, Colorado, Acting by and through its Town of	water revenue	5,930,000	25,810,345	2034
Paonia Water and Sewer Enterprise	water and wastewater revenue	9,625,000	2,595,972 41,385,108	2035
2012 Series A > Rifle, City of	water revenue	15,140,000	18,416,008	2034
 2011 Series A Sterling, City of, Colorado, Acting by and through its Water Enterprise 	water revenue	19,300,000	22,229,712	2032
 2008 Series B Project 7 Water Authority, Colorado, Acting by and through its Water Activity Enterprise 	water revenue	5,905,000	6,774,781	2030
 2008 Series A Estes Park, Town of, Colorado, acting by and through its Water Activity Enterprise Pagosa Springs Area Water & Sanitation District, Colorado, 	water revenue	3,085,000	3,502,119	2028
acting by and through its Water & Sewer Activity Enterprise	water and wastewater revenue	5,300,000 8,385,000	5,633,622 9,135,741	2028

(A Component Unit of the State of Colorado)

Borrowers	Security Pledge	Outstanding Bond Principal (\$)	Total Loan Outstanding (\$)	Loan Term
Donowers	Security Fledge	F ППСІраї (ф)	Outstanding (φ)	161111
2006 Series B				
> Alamosa, City of, Colorado	sales tax revenue	5,830,000	6,431,735	2027
> Arapahoe County Water & Wastewater PID	general obligation	5,640,000	6,210,762	2022
> Cottonwood Water & Sanitation District	general obligation	5,325,000	5,852,526	2027
> Palisade, Town of, Colorado	water revenue	2,385,000	2,619,577	2028
		19,180,000	21,114,601	
2006 Series A				
> Craig, City of, Colorado, acting by and through its Water				
Activity Enterprise	water revenue	3,005,000	3,296,996	2027
> Little Thompson Water District, acting by and through it Water				
Activity Enterprise	water revenue	3,105,000	-	n/a*
		6,110,000	3,296,996	
2003 Series B				
> Florence, City of, Colorado, acting by and through its Water				
Activity Enterprise	water revenue	3,510,000	5,724,269	2025
2003 Series A				
> Fountain Valley Authority	water revenue	640,000	1,204,696	2024
> Longmont, City of, Colorado	water revenue	4,165,000	6,965,550	2023
> Lyons, Town of, Colorado, acting by and through its Water				
Fund and Sewer Fund	water and wastewater revenue	1,005,000	1,851,039	2024
		5,810,000	10,021,285	

(A Component Unit of the State of Colorado)

		Outstanding Bond	Total Loan	Loan
Borrowers	Security Pledge	Principal (\$)	Outstanding (\$)	Term
2002 Series A				
> Evergreen Metropolitan District, acting by and through its				
Water Enterprise	water revenue	370,000	614,681	2022
> Grand Junction, City of, Colorado	water revenue	810,000	1,147,536	2022
> Idaho Springs, City of, Colorado, acting by and through the				
City of Idaho Springs Water Activity Enterprise	water and wastewater revenue	420,000	699,186	2022
> La Junta, City of, Colorado, acting by and through its Water				
Enterprise	water revenue	2,075,000	3,124,043	2022
		3,675,000	5,585,446	
2000 Series A				
> Evergreen Metropolitan District, acting by and through its				
Water Enterprise	water revenue	940,000	1,099,271	2020
> Fountain Valley Authority	water revenue	1,265,000	1,485,417	2020
> Limon, Town of, Colorado, acting by and through its Water				
Enterprise	water revenue	240,000	287,078	2020
> Board of Water Works, Pueblo Colorado, operating as an				
enterprise	water revenue	4,690,000	5,424,683	2022
> Westminster, City of, Colorado, acting by and through its				
Water and Wastewater Utility Enterprise	water and wastewater revenue	2,530,000	2,490,663	2020
		9,665,000	10,787,112	
1999 Series A				
> Fort Collins, City of, Colorado, acting by and through the city	of			
Fort Collins, Colorado, Water Utility Enterprise	water revenue	410,000	503,103	2019
> Glenwood Springs, City of, Colorado	sales & use tax	140,000	180,850	2018
> Grand County Water and Sanitation District No. 1, Winter				
Park, Colorado	general obligation	85,000	210,710	2018
	-			

(A Component Unit of the State of Colorado)

Borrowers	Security Pledge	Outstanding Bond Principal (\$)	Total Loan Outstanding (\$)	Loan Term
Donowers	Geodiny Fledge	τ πιτοιραί (ψ)	Outstanding (ψ)	101111
> Greeley, City of, Colorado, acting by and through its Water				
Activity Enterprise	water revenue	1,275,000	2,012,858	2019
> Julesburg, Town of, Colorado, acting by and through the Tow	า			
of Julesburg, Colorado, Water Enterprise	water revenue	80,000	131,156	2019
> Left Hand Water District, Boulder and Weld Counties,	water revenue	E90 000	677 500	2010
Colorado, acting by and through its Water Enterprise	water revenue	580,000 2,570,000	677,589 3,716,265	2019
		2,070,000	3,7 70,200	
1998 Series A				
> Buena Vista, Town of, acting by and through its Water Activity		00.000	00.075	0040
Enterprise	water revenue	30,000	88,275	2018
 Fort Morgan, City of, Colorado, acting by and through its Wate Works and Distribution Enterprise 	water revenue	1,195,000	1,531,765	2019
Works and Distribution Enterprise	mater revenue	1,225,000	1,620,039	2010
1007.0				
1997 Series AEnglewood, City of, Colorado, acting by and through its Water				
Utility Enterprise	water revenue	380,000	790,147	2018
Cumy Emorphics		,		
TOTALS FOR DWRF LEVERAGED LOANS		133,155,000	244,368,099	
DIRECT LOANS		(A)		
2017 Direct Loans	water and wastewater revenue	(No bonds issu	ued for direct loans)	2047
> Burlington, City of (DL#3)> Merino, Town of (DL#2)	water revenue		249,403 354,152	2047
> Salida, City of (DL#3)	water and wastewater revenue		660,841	2037
> Spring Canyon Water & Sanitation District (DL#3)	water and wastewater revenue		293,256	2036

(A Component Unit of the State of Colorado)

Borrowers	Security Pledge	Outstanding Bond Principal (\$)	Total Loan Outstanding (\$)	Loan Term
2016 Direct Loans				
> Bennett, Town of	water revenue		2,438,928	2036
> Burlington, City of (DL#2)	water and wastewater revenue		1,050,684	2047
> Forest View Acres Water District (DL#2)	water revenue		477,171	2036
> Grand Junction, City of (DL#2)	water revenue		1,575,645	2036
> La Plata Archuleta Water District	general obligation		2,385,853	2036
> Lamar, City of (DL#4)	water revenue		192,242	2047
> Spring Canyon Water & Sanitation District (DL#2)	water and wastewater revenue		286,302	2036
2015 Direct Loans				
> Antonito, Town of	water and wastewater revenue		752,505	2045
> Center, Town of	water revenue		1,011,083	2045
> Columbine Lake Water District	water revenue		628,757	2035
> Dillon, Town of (DL#2)	water revenue		1,640,236	2035
> Edgewater, City of	water revenue		868,876	2035
> Flagler, Town of (DL#2)	water revenue		78,850	2046
> Genesee Water & Sanitation District	water and wastewater revenue		2,250,000	2035
> Highland Lakes Water District	water revenue		1,865,798	2035
> Lake City, Town of (DL#1)	water and wastewater revenue		458,333	2045
> Spring Canyon Water & Sanitation District (DL#1)	water and wastewater revenue		2,047,709	2035
> Yampa Valley Housing Authority (Fish Creek)	lot rent revenue		182,862	2045
2014 Direct Loans				
> Castle Pines Metropolitan District (DL#3)	water and wastewater revenue		1,342,378	2035
> Hayden, Town of (DL#2)	water and wastewater revenue		630,447	2035
> La Plata County Palo Verde Public Improvement District	water revenue		242,353	2034
> Larimer County Local Improvement District 2013-3 (Fish				
Creek)	special assessment		263,112	2034
> Larkspur, Town of	water, wastewater, property			
	revenue		1,800,000	2044
> Williamsburg, Town of	water revenue		754,073	2044
> Yampa, Town of	water and wastewater revenue		490,384	2045

(A Component Unit of the State of Colorado)

Borrowers	Security Pledge	Outstanding Bond Principal (\$)	Total Loan Outstanding (\$)	Loan Term
2013 Direct Loans				
> Coal Creek, Town of	water revenue		225,906	2033
> Evans, City of	water revenue		935,946	2023
> Rangely, Town of	water revenue		1,267,447	2033
> South Sheridan Water, Sanitation, Sewer & Storm Drainage				
District	wastewater revenue		1,804,660	2044
> Stratton, Town of (DL#3)	water revenue		811,783	2044
> Timbers Water & Sanitation District	general obligation		271,250	2033
2012 Direct Loans				
> Crested Butte, Town of	water and wastewater revenue		310,671	2032
> Crowley, Town of	water revenue		86,667	2043
> Cucharas Sanitation & Water District (DL#2)	water and wastewater revenue		70,327	2033
> Forest View Acres Water District (DL#1)	water revenue		1,550,000	2033
> Louviers Water & Sanitation District	water revenue		118,703	2043
> Merino, Town of (DL#1)	water revenue		96,681	2043
> Navajo Western Water District	water revenue		818,987	2042
> Rifle, City of	water revenue		1,542,933	2032
2011 Direct Loans				
> Alma, Town of	water revenue		298,173	2031
> Blanca, Town of (DL#2)	water and wastewater revenue		255,642	2041
> El Rancho Florida Metropolitan District	general obligation		1,087,350	2032
> Georgetown, Town of (DL#2)	water revenue		539,681	2031
> Manassa, Town of	water revenue		386,105	2041
> Mesa Water & Sanitation District	water and wastewater revenue		84,878	2041
> Monte Vista, Town of	water revenue		283,652	2042
> Mountain Water and Sanitation District	general obligation		675,000	2031
> Nunn, Town of	water revenue		359,763	2042
> Salida, City of (DL#1)	water and wastewater revenue		395,125	2032

(A Component Unit of the State of Colorado)

Borrowers	Security Pledge	Outstanding Bond Principal (\$)	Total Loan Outstanding (\$)	Loan Term
2010 Direct Loans				
> BMR Metropolitan District	water revenue		766,373	2031
> Colorado Springs, City of	enterprise revenues		6,061,837	2030
> Cortez, City of	water revenue		310,548	2030
> Crested Butte South Metropolitan District (DL#1)	water and wastewater revenue		729,176	2031
> Divide MPC Metropolitan District 1 (DL#2)	water revenue		97,577	2030
> Grand Junction, City of (DL#1)	water revenue		2,613,467	2030
> Pine Drive Water District	water revenue		171,559	2030
> Swink, Town of (DL#2)	water revenue		207,259	2041
> Teller County Water & Sanitation District 1	water and wastewater revenue		1,272,302	2031
> Tree Haus Metropolitan District	general obligation		664,153	2031
2009 Direct Loans	gamera canganan			
> Arriba. Town of	water revenue		370,333	2039
> Baca Grande Water & Sanitation District	general obligation		974,726	2029
> Creede, City of	water revenue		948,194	2039
> Lake Durango Water Authority	water revenue		1,267,672	2029
> Lamar, City of (DL#1)	water and wastewater revenue		735,383	2030
> Nederland, Town of	water revenue and sales tax		1,632,796	2030
> Palmer Lake, Town of	water revenue		1,155,896	2030
> Rockvale, Town of	water revenue		227,476	2039
> Rye, Town of (DL#1)	water revenue		419,159	2039
2008 Direct Loans				
> Del Norte, Town of	water revenue		416,710	2029
> East Alamosa Water & Sanitation District	water and wastewater revenue		1,366,667	2038
> Eckley, Town of	water revenue		52,500	2028
> Hotchkiss, Town of (DL#1)	water revenue		376,478	2028
> Kim, Town of (DL#1)	water revenue		82,600	2038
> La Veta, Town of	water revenue		883,452	2039
> Las Animas, City of	water revenue		568,400	2038
> Olde Stage Water District (DL#2)	water revenue		96,928	2029
> Paonia, Town of (DL#1)	water and wastewater revenue		242,206	2029
> Platte Canyon Water & Sanitation Subdistrict 2 (DL#2)	general obligation		263,661	2028
> Stratton, Town of (DL#2)	water revenue		69,373	2039

(A Component Unit of the State of Colorado)

		Outstanding Bond	Total Loan	Loan
Borrowers	Security Pledge	Principal (\$)	Outstanding (\$)	Term
2007 Direct Loans				
> Hillrose, Town of	water revenue		508,290	2037
> Ordway, Town of (DL#2)	water revenue		76,200	2037
> Stratton, Town of (DL#1)	water revenue		361,927	2038
2006 Direct Loans			,	
> Bethune, Town of	water revenue		264,733	2036
> Boone, Town of	water and wastewater revenue		339,293	2036
> Bristol Water and Sanitation District	water revenue		120,000	2035
> Castle Pines Metropolitan District (DL#1)	water and wastewater revenue		1,099,714	2026
> Castle Pines Metropolitan District (DL#2)	water and wastewater revenue		142,609	2027
> Cucharas Sanitation & Water District (DL#1)	water and wastewater revenue		153,448	2027
> Genoa, Town of	water revenue		113,750	2037
> Ordway, Town of (DL#1)	water revenue		130,000	2037
> Palisade, Town of	water revenue		1,266,667	2036
> Pinewood Springs Water District (DL#2)	water revenue		384,053	2026
> Platte Canyon Water and Sanitation Subdistrict 2 (DL#1)	water revenue		216,191	2026
> Pritchett, Town of	water revenue		123,333	2036
> Ralston Valley Water and Sanitation District	general obligation		657,850	2027
> Sedgwick, Town of	water and wastewater revenue		258,383	2036
> Walden, Town of	water and wastewater revenue		550,814	2031
2005 Direct Loans				
> Florence, City of (DL#1)	water revenue		373,540	2025
> La Jara, Town of	water and wastewater revenue		75,000	2025
> Log Lane Village, Town of	water revenue		660,282	2035
> Olde Stage Water District (DL#1)	water revenue		47,156	2025
2004 Direct Loans				
> Pinewood Springs Water District (DL#1)	general obligation		53,090	2024
> Swink, Town of (DL#1)	water revenue		272,337	2024

(A Component Unit of the State of Colorado)

Information Regarding Outstanding Bonds, Loans and Direct Loans Under the Water Pollution Control and Drinking Water Revolving Fund Programs by Series December 31, 2017

Borrowers	Security Pledge	Outstanding Bond Principal (\$)	Total Loan Outstanding (\$)	Loan Term
2003 Direct Loans				
> Mustang Water Authority	water revenue		290,394	2024
> Oak Creek, Town of (DL#1	water revenue		345,917	2023
> Ouray, City of	water revenue and sales tax		192,210	2020
> Westwood Lakes Water District	general obligation		178,883	2023
002 Direct Loans	3		-,	
> Basalt, Town of	water revenue		315,739	2022
> Hayden, Town of (DL#1)	water and wastewater revenue		299,857	2022
> Thunderbird Water and Sanitation District (DL#2)	water revenue		111,479	2012
> Woodland Park, City of	water revenue		242,050	2022
001 Direct Loans			,	
> Wellington, Town of	water revenue		299,940	2022
2000 Direct Loans				
> Sedalia Water & Sanitation District	general obligation		48,383	2019
999 Direct Loans				
> Thunderbird Water and Sanitation District (DL#1)	general obligation		34,884	2019
998 Direct Loans			,	
> Chatfield South Water District	general obligation		15,968	2018
> Left Hand Water & Sanitation District	general obligation		7,158	2018
TOTAL FOR DWRF DIRECT LOANS			77,225,946	
TOTAL COMBINED WPCRF and DWRF LOANS		377,195,000	840,537,797	

Note: Series Total Loan(s) Outstanding column includes principal (used for payment of principal on bonds), principal 2 (state match, deallocated), and may include equity principal (federal/reloan, deallocated).

Note: For the purpose of this financial report this note is to reconcile the difference between the total loans receivable on this schedule to the loan receivables balance on the financial statements for the WPCRF and DWRF funds. The difference of the amounts included in the financials and the WPCRF and DWRF Direct Loans by Series are amounts due due from loans funded under the American Reinvestment & Recovery Act of 2009 (ARRA). Payments from ARRA loans are not included as security for the bonds.

^{*} Loan principal was paid in full by borrower; funds held by Trustee for payment of bond principal and interest due.

(A Component Unit of the State of Colorado)

				Total Bond		
	Bond Issue /			Principal	Total Loan(s)	Loan
Borrowers	Direct Loan	Program	Security Pledge	Outstanding (\$)	Outstanding (\$)	Term
	2016 Series B	WPCRF	wastewater revenue			2038
Durango, City of, Colorado	2016 Direct	WPCRF	wastewater revenue	\$ 13,475,000	\$ 58,620,379	2037
Breckenridge, Town of, Colorado, Acting by and Through Its				Ψ 10,170,000	Ψ 00,020,010	
Water Activity Enterprise	2017 Series A	DWRF	water revenue	15,560,000	56,990,796	2039
Evans, City of, Colorado, acting by and through its wastewater	2016 Series A	WPCRF	wastewater revenue			2038
	1998 Direct	WPCRF	wastewater revenue			2019
utilities enterprise	1998 Series A	WPCRF	wastewater revenue	10,080,000	39,963,554	2018
Louisvilla City of Colorada	2015 Series A	WPCRF	water, stormwater and			2035
Louisville, City of, Colorado	2015 Selles A	WPCRF	wastewater revenue	10,270,000	29,713,737	2035
Englewood, City of, Colorado, acting by and through its Sewer	2004 Series A	WPCRF	wastewater revenue			2025
Utility Enterprise	2004 Selles A		wastewater revenue	19,460,000	28,317,492	2023
Left Hand Water District, Acting by and through its Water	2014 Series A	DWRF	water revenue			2034
Activity Enterprise	1999 Series A	DWRF	water revenue	6,510,000	26,487,934	2019
Littleton, City of, Colorado, acting by and through the City of	2004 Series A	WPCRF	wastewater revenue			2025
Littleton, Colorado Sewer Utility Enterprise	2004 Oches A	WI OIKI	wastewater revenue	16,855,000	23,795,794	2020
Glenwood Springs, City of, Colorado, acting by and through its	2010 Series A	WPCRF	water and wastewater revenue			2032
Utility Enterprise			water and wastewater revenue	22,345,000	23,573,975	
South Adams County Water and Sanitation District, acting by	2014 Series A	WPCRF	water and wastewater revenue			2036
and through the South Adams County Water and Sanitation	2002 Series A	WPCRF	water and wastewater revenue	8,800,000	23,416,952	2022
Pueblo, City of, Colorado, Acting by and Through its Sewer	2014 Series A	WPCRF	wastewater revenue			2035
Enterprise	2010 Series A	WPCRF	wastewater revenue			2030
	2003 Series A	WPCRF	wastewater revenue	18,400,000	23,397,669	2024
Sterling, City of, Colorado, Acting by and through its Water	2011 Series A	DWRF	water revenue			2032
Enterprise		DWKI	water revenue	19,300,000	22,229,712	2032
Rifle, City of	2012 Series A	DWRF	water revenue			2034
	2012 Direct	DWRF	water revenue	15,140,000	19,958,942	2032
Fruita, City of, Colorado, acting by and through its Sewer Fund	2010 Series A	WPCRF	wastewater revenue			2032
Enterprise	2010 001100 /1	****	Tractoriator revenue	17,970,000	17,970,000	

(A Component Unit of the State of Colorado)

Borrowers	Bond Issue / Direct Loan	Program	Security Pledge	Total Bond Principal Outstanding (\$)	Total Loan(s) Outstanding (\$)	Loan Term
Donor Couth and Cubushan Water and Conitation District	2015 Series A	DWRF	water and wastewater revenue			2036
Denver Southeast Suburban Water and Sanitation District,	2002 Series B	WPCRF	water and wastewater revenue			2023
Colorado, Acting by and through its Water Activity Enterprise	2005 Series A	WPCRF	water and wastewater revenue	5,740,000	17,770,175	2026
Clifton Water District Mesa County, Colorado, Acting by and through its Water Activity Enterprise	2014 Series A	DWRF	water revenue	3,025,000	12,978,792	2035
La Junta, City of, Colorado, acting by and through its	2015 Series A	WPCRF	wastewater revenue			2037
wastewater enterprise	1999 Direct	WPCRF	wastewater revenue	3,885,000	12,378,468	2019
Parker Water and Sanitation District, acting by and through its	2002 Series B	WPCRF	water and wastewater revenue			2025
Water Activity Enterprise and its Sanitary Sewer Activity	2001 Series A	WPCRF	water and wastewater revenue	7,185,000	11,627,828	2021
Rifle, City of, acting by and through its Sewer Enterprise	2007 Series A	WPCRF	wastewater revenue	5,835,000	11,188,504	2028
Cherokee Metropolitan District, acting by and through its Water	2006 Series B	WPCRF	water and wastewater revenue			2027
and Wastewater Activity Enterprise	2012 Direct	WPCRF	water and wastewater revenue	4,260,000	10,214,510	2033
Westminster, City of, Colorado acting by and through the City	2005 Series A	WPCRF	water and wastewater revenue			2025
of Westminster, Colorado Water and Wastewater Utility	2000 Series A	DWRF	water and wastewater revenue			2020
Enterprise	1998 Series A	WPCRF	water and wastewater revenue			2017
Litterprise	1997 Series A	WPCRF	water and wastewater revenue	5,735,000	9,350,663	2017
Genesee Water and Sanitation District	2015 Series A	DWRF	general obligation	2,670,000	9,027,435	2036
Eagle, Town of, acting by and through its Wastewater	2007 Series A	WPCRF	wastewater revenue			2028
Enterprise	2011 Direct	WPCRF	wastewater revenue	4,080,000	8,935,182	2031
	2005 Series A	WPCRF	wastewater revenue			2026
Plum Creek Water Reclamation Authority	2002 Series B	WPCRF	wastewater revenue			2023
	2001 Series A	WPCRF	wastewater revenue	7,495,000	8,685,000	2021
Woodland Park, City of, acting by and through its wastewater	2016 Series A	WPCRF	wastewater revenue			2038
activity enterprise	2015 Direct	WPCRF	wastewater revenue			2036
activity enterprise	2010 Direct	WPCRF	wastewater revenue	1,375,000	8,389,266	2031

(A Component Unit of the State of Colorado)

Borrowers	Bond Issue / Direct Loan	Program	Security Pledge	Total Bond Principal Outstanding (\$)	Total Loan(s) Outstanding (\$)	Loan Term
Boxelder Sanitation District, acting by and through its Water Activity Enterprise	2010 Series B	WPCRF	wastewater revenue	8,155,000	8,155,000	2032
Brush!, City of, acting by and through its Wastewater Activity Enterprise	2010 Series B	WPCRF	wastewater revenue	6,985,000	6,985,000	2031
Longmont, City of, Colorado	2003 Series A	DWRF	water revenue	4,165,000	6,965,550	2023
Project 7 Water Authority, Colorado, Acting by and through its Water Activity Enterprise	2008 Series B	DWRF	water revenue	5,905,000	6,774,781	2030
Lyons, Town of, Colorado, acting by and through its Water	2003 Series A	DWRF	water and wastewater revenue			2024
Fund and Sewer Fund	2014 Direct	DWRF	water and wastewater revenue	1,005,000	6,433,345	
Alamosa, City of, Colorado	2006 Series B	DWRF	sales tax revenue	5,830,000	6,431,735	2027
Clifton Sanitation District No. 2, acting by and through its	2006 Series A	WPCRF	wastewater revenue			2027
sanitary Sewer Activity Enterprise	2006 Direct	WPCRF	wastewater revenue	2,640,000	6,347,381	2027
Pagosa Springs Area Water & Sanitation District, Colorado,	2008 Series A	DWRF	water and wastewater revenue			2028
acting by and through its Water & Sewer Activity Enterprise	2009 Direct	WPCRF	water and wastewater revenue	5,300,000	6,268,367	2030
Arapahoe County Water & Wastewater Public Improvement District	2006 Series B	DWRF	general obligation	5,640,000	6,210,762	2022
Florence, City of, Colorado, acting by and through its Water	2003 Series B	DWRF	water revenue			2025
Activity Enterprise	2005 Direct	DWRF	water revenue	3,510,000	6,097,809	2025
Colorado Springs Utilities, City of, Colorado	2010 Direct	DWRF	enterprise revenues		6,061,837	2030
Cottonwood Water & Sanitation District	2006 Series B	DWRF	general obligation	5,325,000	5,852,526	2027
Pueblo Board of Water Works, Colorado, operating as an enterprise	2000 Series A	DWRF	water revenue	4,690,000	5,424,683	2022
New Castle, Town of, Colorado, acting by and through its	2008 Series A	WPCRF	water and wastewater revenue			2030
Town of New Castle Water and Sewer Enterprise	1999 Direct	WPCRF	water and wastewater revenue	4,870,000	5,347,097	2019

(A Component Unit of the State of Colorado)

Borrowers	Bond Issue / Direct Loan	Program	Security Pledge	Total Bond Principal Outstanding (\$)	Total Loan(s) Outstanding (\$)	Loan Term
	2002 Series A	DWRF	water revenue			2022
Grand Junction, City of, Colorado	2010 Direct	DWRF	water revenue			2030
	2016 Direct	DWRF	water revenue	810,000	5,336,648	2036
Glendale, City of, Colorado, acting by and though its Wastewater Enterprise	2005 Series B	WPCRF	wastewater revenue	2,195,000	5,110,093	2027
Fountain Sanitation District, acting by and through its Jimmy Camp Creek Basin Wastewater Enterprise	2011 Series A	WPCRF	wastewater revenue	4,345,000	5,086,692	2032
Roxborough Water & Sanitation District	2005 Series A	WPCRF	general obligation	2,300,000	4,870,000	2026
Plum Valley Heights Subdistrict of the Roxborough Water and Sanitation District	2015 Series A	DWRF	general obligation	1,185,000	4,742,183	2036
Colorado Springs, City of	1998 Series B	WPCRF	wastewater revenue	3,800,000	4,278,670	2019
Estes Park Sanitation District	2015 Direct	WPCRF	wastewater revenue			2035
	2014 Direct	WPCRF	wastewater revenue		3,958,968	2035
Donala Water and Sanitation District, acting by and through its	2006 Series A	WPCRF	water and wastewater revenue			2027
Gleneagle Enterprise	2007 Direct	WPCRF	water and wastewater revenue	1,265,000	3,930,176	2028
Palisade, Town of, Colorado	2006 Series B	DWRF	water revenue			2028
	2006 Direct	DWRF	water revenue	2,385,000	3,886,243	2036
Pueblo West Metropolitan District, acting by and through the						
Pueblo West Water Enterprise and the Pueblo West	2011 Series A	WPCRF	water and wastewater revenue	0.045.000	0.000 500	2032
Wastewater Enterprise	0040 D:	5)4/55		3,315,000	3,880,539	2222
0 (10 " T (2012 Direct	DWRF	water and wastewater revenue			2032
Crested Butte, Town of	2010 Direct	WPCRF	water and wastewater revenue		0.000.070	2030
	2017 Direct	WPCRF	water and wastewater revenue	4 500 000	3,836,673	2037
Bayfield, Town of, Colorado, acting by and through its Town of	2007 Series A	WPCRF	wastewater revenue	1,530,000	3,593,307	2028
Bayfield Sewer Enterprise	2013 Direct	WPCRF	wastewater revenue	0.405.000	0.500.000	2033
Mesa County, Colorado	2002 Series A	WPCRF	wastewater revenue	2,185,000	3,520,000	2024
Estes Park, Town of, Colorado, acting by and through its Water Activity Enterprise	2008 Series A	DWRF	water revenue	3,085,000	3,502,119	2028

(A Component Unit of the State of Colorado)

				Total Bond		
	Bond Issue /			Principal	Total Loan(s)	Loan
Borrowers	Direct Loan	Program	Security Pledge	Outstanding (\$)	Outstanding (\$)	Term
South Sheridan Water, Sanitation, Sewer & Storm Drainage	2013 Direct	WPCRF	wastewater revenue			2034
District	2013 Direct	DWRF	water and wastewater revenue		3,443,450	2044
Craig, City of, Colorado, acting by and through its Water Activity Enterprise	2006 Series A	DWRF	water revenue	3,005,000	3,296,996	2027
Elizabeth, Town of, Colorado	2008 Series A	WPCRF	sales & use taxes	2,960,000	3,226,697	2029
La Junta, City of, Colorado, acting by and through its Water Enterprise	2002 Series A	DWRF	water revenue	2,075,000	3,124,043	2022
Nederland, Town of, Colorado	2011 Series A	WPCRF	wastewater revenue and sales tax revenues			2032
Nederland, Town of, Colorado	2011 Direct	WPCRF	wastewater revenue and sales tax revenues	1,240,000	2,901,792	2032
Paonia, Town of, Colorado, Acting by and through its Town of	2014 Series A	DWRF	water and wastewater revenue			2035
Paonia Water and Sewer Enterprise	2008 Direct	DWRF	water and wastewater revenue	670,000	2,838,177	2029
Eaton, Town of, Colorado, acting by and through its Sewer Fund Enterprise	2005 Series A	WPCRF	wastewater revenue	1,160,000	2,717,836	2027
Fountain Valley Authority	2003 Series A	DWRF	water revenue			2024
- Ourtain valley Authority	2000 Series A	DWRF	water revenue	1,905,000	2,690,113	2020
	2015 Direct	DWRF	water and wastewater revenue			2035
Spring Canyon Water & Sanitation District	2016 Direct	DWRF	water and wastewater revenue			2036
	2017 Direct	DWRF	water and wastewater revenue		2,627,267	2036
Granby Sanitation District, acting by and through its Water Activity Enterprise	2006 Series A	WPCRF	wastewater revenue	1,195,000	2,623,044	2027
	2014 Direct	DWRF	water and wastewater revenue			2035
Castle Pines Metropolitan District	2006 Direct	DWRF	water and wastewater revenue			2027
	2006 Direct	DWRF	water and wastewater revenue		2,584,702	2026

(A Component Unit of the State of Colorado)

	Dand Janes /			Total Bond	-	
	Bond Issue /	5	0 " 5" 1	Principal	Total Loan(s)	Loan
Borrowers	Direct Loan	Program	Security Pledge	Outstanding (\$)	Outstanding (\$)	Term
Bennett, Town of	2017 Direct	WPCRF	wastewater revenue			2048
Berniett, Town of	2006 Direct	WPCRF	wastewater revenue		2,544,227	2026
Central Clear Creek Sanitation District	2017 Direct	WPCRF	general obligation			2048
Central Clear Creek Sanitation District	2016 Direct	WPCRF	general obligation		2,443,820	2047
Ault, Town of	2015 Direct	WPCRF	wastewater revenue			2035
Aut, Town of	2006 Direct	WPCRF	wastewater revenue		2,440,901	2026
Bennett, Town of	2016 Direct	DWRF	water revenue		2,438,928	2036
Milliken, Town of, Colorado, acting by and through its Wastewater Enterprise	2003 Series A	WPCRF	wastewater revenue	1,385,000	2,426,683	2024
La Plata Archuleta Water District	2016 Direct	DWRF	general obligation		2,385,853	2036
	2010 Direct	WPCRF	water and wastewater revenue			2031
Lamar, City of	2009 Direct	DWRF	water and wastewater revenue			2030
	2016 Direct	DWRF	water and wastewater revenue		2,377,653	2047
Lafayette, City of, Colorado, acting by and through its Water Reclamation Fund Enterprise	2001 Series A	WPCRF	water and wastewater revenue	2,030,000	2,283,653	2021
Crested Butte South Metropolitan District	2010 Direct	DWRF	water and wastewater revenue			2031
·	2009 Direct	WPCRF	water and wastewater revenue		2,272,107	2030
Genesee Water & Sanitation District	2015 Direct	DWRF	water and wastewater revenue		2,250,000	2035
Fort Collins, City of, Colorado, acting by and through the City of Fort Collins, Colorado, Stormwater Utility Enterprise	2001 Series A	WPCRF	stormwater revenues	2,425,000	2,245,000	2021
	2012 Direct	WPCRF	general obligation	2,120,000	_,_ 10,000	2033
Mountain Water & Sanitation District	2011 Direct	DWRF	general obligation		2,225,000	2031
Granby, Town of	2015 Direct	WPCRF	wastewater revenue		2,082,512	2035
Cortez Sanitation District	2001 Series A	WPCRF	general obligation	1,995,000	2,080,000	2020

(A Component Unit of the State of Colorado)

P	Bond Issue /	D	O	Total Bond Principal	Total Loan(s)	Loan
Borrowers	Direct Loan	Program	Security Pledge	Outstanding (\$)	Outstanding (\$)	Term
Forest View Acres Water District	2012 Direct	DWRF	water revenue			2033
	2016 Direct	DWRF	water revenue		2,027,171	2036
Greeley, City of, Colorado, acting by and through its Water Activity Enterprise	1999 Series A	DWRF	water revenue	1,275,000	2,012,858	2019
Windsor, Town of, Colorado, acting by and through its Sewer Utilities Enterprise	2011 Series A	WPCRF	wastewater revenue	1,690,000	2,010,255	2027
Steamboat Springs, City of, Colorado, acting by and through	1999 Series A	WPCRF	water and wastewater revenue			2019
the City of Steamboat Springs Utilities Fund Enterprise	2001 Series A	WPCRF	water and wastewater revenue	1,685,000	1,908,263	2021
Larimer County Local Improvement District 2013-1 (Berthoud	2016 Direct	WPCRF	Special assessment			2036
Estates)	2014 Direct	WPCRF	Special assessment		1,886,359	2034
Highland Lakes Water District	2015 Direct	DWRF	water revenue		1,865,798	2035
Mead, Town of	2016 Direct	WPCRF	wastewater revenue		1,829,923	2028
Three Lakes Water & Sanitation District	2014 Direct	WPCRF	wastewater revenue		1,822,485	2035
Rocky Ford, City of	2014 Direct	WPCRF	wastewater revenue			2035
rooky rord, only or	2012 Direct	WPCRF	wastewater revenue		1,817,660	2033
Pagosa Springs General Improvement District, Town of	2014 Direct	WPCRF	wastewater revenue		1,805,469	2035
Larkspur, Town of	2014 Direct	DWRF	water, wastewater, property revenue		1,800,000	2044
Evergreen Metropolitan District, acting by and through its	2002 Series A	DWRF	water revenue		, ,	2022
Water Enterprise	2000 Series A	DWRF	water revenue	1,310,000	1,713,951	2020
Redstone Water and Sanitation District	2011 Direct	WPCRF	water and wastewater revenue and property tax	, ,	1,701,515	2032
Dillon, Town of	2015 Direct	DWRF	water revenue		1,640,236	2035
Nederland, Town of	2009 Direct	DWRF	water revenue and sales tax		1,632,796	2030
Wray, City of	2016 Direct	WPCRF	wastewater revenue		1,628,032	2037
Fairways Metropolitan District	2013 Direct	WPCRF	wastewater revenue			2033
i ali ways ivieli opolitati District	2016 Direct	WPCRF	wastewater revenue		1,574,655	2037

(A Component Unit of the State of Colorado)

Borrowers	Bond Issue / Direct Loan	Program	Security Pledge	Total Bond Principal Outstanding (\$)	Total Loan(s) Outstanding (\$)	Loan Term
Fort Morgan, City of, Colorado, acting by and through its Water Works and Distribution Enterprise	1998 Series A	DWRF	water revenue	1,195,000	1,531,765	2019
Larimer County Local Improvement District 2014-1 (Western Mini Ranches)	2016 Direct	WPCRF	special assessments		1,514,809	2036
Wellington, Town of, Colorado, acting by and through the Town of Wellington, Colorado Sewer Enterprise	2002 Series A	WPCRF	wastewater revenue	905,000	1,511,260	2022
Colorado Centre Metropolitan District	2011 Direct	WPCRF	wastewater revenue		1,491,454	2031
Crowley, Town of	2011 Direct	WPCRF	wastewater revenue		1,469,139	2031
East Alamosa Water & Sanitation District	2008 Direct	DWRF	water and wastewater revenue		1,366,667	2038
Upper Blue Sanitation District	2010 Direct	WPCRF	wastewater revenue		1,364,801	2030
Monte Vista, City of	2015 Direct	WPCRF	wastewater revenue			2035
Worke visia, Oily of	1999 Direct	WPCRF	wastewater revenue		1,329,502	2019
Mt. Crested Butte Water and Sanitation District	2001 Series A	WPCRF	general obligation	1,175,000	1,326,801	2021
Evergreen Metropolitan District	2009 Direct	WPCRF	wastewater revenue		1,316,478	2029
Burlington, City of	2017 Direct	DWRF	water and wastewater revenue			2047
Builington, Oity of	2016 Direct	DWRF	water and wastewater revenue		1,300,087	2047
	2014 Direct	DWRF	water and wastewater revenue			2035
Hayden, Town of	2012 Direct	WPCRF	water and wastewater revenue			2033
	2002 Direct	DWRF	water and wastewater revenue		1,289,325	2022
Loma Linda Sanitation District	2014 Direct	WPCRF	wastewater revenue			2035
Eoma Emda Samtation District	2016 Direct	WPCRF	wastewater revenue		1,288,578	2036
Fairplay Sanitation District	2008 Direct	WPCRF	general obligation		1,275,624	2028
Teller County Water & Sanitation District 1	2010 Direct	DWRF	water and wastewater revenue		1,272,302	2031
Lake Durango Water Authority	2009 Direct	DWRF	water revenue		1,267,672	2029
Rangely, Town of	2013 Direct	DWRF	water revenue		1,267,447	2033
	2013 Direct	DWRF	water revenue			2044
Stratton, Town of	2008 Direct	DWRF	water revenue			2039
	2007 Direct	DWRF	water revenue		1,243,083	2038

(A Component Unit of the State of Colorado)

				Total Bond		
	Bond Issue /			Principal	Total Loan(s)	Loan
Borrowers	Direct Loan	Program	Security Pledge	Outstanding (\$)	Outstanding (\$)	Term
	2006 Direct	WPCRF	general obligation			2026
Ralston Valley Water & Sanitation District	2006 Direct	DWRF	general obligation		1,238,602	2027
Fowler, Town of	2014 Direct	WPCRF	wastewater revenue		1,190,000	2034
Palmer Lake, Town of	2009 Direct	DWRF	water revenue		1,155,896	2030
Fremont Sanitation District, acting by and through its Wastewater Enterprise	1999 Series A	WPCRF	wastewater revenue	1,010,000	1,132,595	2019
Cortez Sanitation District	2007 Direct	WPCRF	wastewater revenue		1,122,661	2027
El Rancho Florida Metropolitan District	2011 Direct	DWRF	general obligation		1,087,350	2032
Salida, City of	2017 Direct	DWRF	water and wastewater revenue			2037
Salida, Oity Oi	2011 Direct	DWRF	water and wastewater revenue		1,055,966	2032
Center, Town of	2015 Direct	DWRF	water revenue		1,011,083	2045
Larimer County Local Improvement District 2012-1 (River Glen Estates)	2013 Direct	WPCRF	Special Assessments		1,007,376	2033
Mountain View Water & Sanitation District	2009 Direct	WPCRF	wastewater revenue		1,003,305	2029
Gilcrest, Town of	2015 Direct	WPCRF	wastewater revenue		983,981	2035
Baca Grande Water & Sanitation District	2009 Direct	DWRF	general obligation		974,726	2029
Versey Town of	2006 Direct	WPCRF	wastewater revenue			2026
Kersey, Town of	1999 Direct	WPCRF	wastewater revenue		962,188	2020
Creede, City of	2009 Direct	DWRF	water revenue		948,194	2039
Three Lakes Water & Sanitation District	2000 Series A	WPCRF	general obligation	590,000	947,268	2019
Evans, City of	2013 Direct	DWRF	water revenue		935,946	2023
La Veta, Town of	2008 Direct	DWRF	water revenue		883,452	2039
Cedaredge, Town of	2015 Direct	WPCRF	wastewater revenue		875,000	2036
Edgewater, City of	2015 Direct	DWRF	water revenue		868,876	2035
Navajo Western Water District	2012 Direct	DWRF	water revenue		818,987	2042
Englewood, City of, Colorado, acting by and through its Water Utility Enterprise	1997 Series A	DWRF	water revenue	380,000	790,147	2018

(A Component Unit of the State of Colorado)

	Bond Issue /			Total Bond Principal	Total Loan(s)	Loan
Borrowers	Direct Loan	Program	Security Pledge	Outstanding (\$)	Outstanding (\$)	Term
Boulder County	2006 Direct	WPCRF	special assessment		773,141	2025
BMR Metropolitan District	2010 Direct	DWRF	water revenue		766,373	2031
Williamsburg, Town of	2014 Direct	DWRF	water revenue		754,073	2044
Antonito, Town of	2015 Direct	DWRF	water and wastewater revenue		752,505	2045
Yampa Valley Housing Authority	2015 Direct	WPCRF	lot rent revenue		700.040	2035
	2015 Direct	DWRF	lot rent revenue		703,812	2045
Colorado City Metropolitan District, acting in the capacity of its Wastewater Enterprise	2003 Series A	WPCRF	wastewater revenue	380,000	703,078	2024
Idaho Springs, City of, Colorado, acting by and through the City of Idaho Springs Water Activity Enterprise	2002 Series A	DWRF	water and wastewater revenue			2022
City of Idano Springs Water Activity Enterprise	1997 Direct	DWRF	water and wastewater revenue	420,000	699,186	2017
	2015 Direct	WPCRF	water and wastewater revenue			2035
La Jara, Town of	2006 Direct	WPCRF	water and wastewater revenue			2026
	2005 Direct	DWRF	water and wastewater revenue		676,622	2025
Tree Haus Metropolitan District	2010 Direct	DWRF	general obligation		664,153	2031
	2012 Direct	DWRF	water and wastewater revenue			2033
Cucharas Sanitation & Water District	2006 Direct	WPCRF	water and wastewater revenue			2027
	2006 Direct	DWRF	water and wastewater revenue		661,871	2027
Log Lane Village, Town of	2005 Direct	DWRF	water revenue		660,282	2035
Hi-Land Acres Water and Sanitation District	2017 Direct	WPCRF	water and wastewater revenue		650,000	2047
Mancos, Town of	2011 Direct	WPCRF	wastewater revenue			2031
	2009 Direct	WPCRF	wastewater revenue		640,945	2029
South Durango Sanitation District	2012 Direct	WPCRF	wastewater revenue		633,168	2032
Columbine Lake Water District	2015 Direct	DWRF	water revenue		628,757	2035
	2013 Direct	WPCRF	wastewater revenue			2034
Las Animas, City of	2011 Direct	WPCRF	wastewater revenue			2032
Lao / minao, Ony or	2008 Direct	WPCRF	wastewater revenue			2028
	1998 Direct	WPCRF	wastewater revenue		620,772	2018
Elizabeth, Town of	2007 Direct	WPCRF	water and wastewater revenue		615,975	2027

(A Component Unit of the State of Colorado)

				Total Bond		
	Bond Issue /			Principal	Total Loan(s)	Loan
Borrowers	Direct Loan	Program	Security Pledge	Outstanding (\$)	Outstanding (\$)	Term
	2009 Direct	WPCRF	wastewater revenue			2030
Erie, Town of, Colorado, acting by and through the Erie	1997 Series A	WPCRF	wastewater revenue			2017
Wastewater Enterprise	1997 Direct	WPCRF	wastewater revenue		578.660	2017
Las Animas, City of	2008 Direct	DWRF	wastewater revenue		568,400	2038
	2006 Direct	DWRF	water and wastewater revenue		000,400	2036
Boone, Town of	2009 Direct	WPCRF	water and wastewater revenue		561,010	2030
Hot Sulphur Springs, Town of	2012 Direct	WPCRF	wastewater revenue		554,908	2032
Walden, Town of	2006 Direct	DWRF	water and wastewater revenue		550,814	2031
Georgetown, Town of	2011 Direct	DWRF	water revenue		539,681	2031
Hillrose, Town of	2007 Direct	DWRF	water revenue		508,290	2037
Fort Collins, City of, Colorado, acting by and through the city of		DWRF	water revenue			2019
Fort Collins, Colorado, Water Utility Enterprise	1997 Series A	DWRF	water revenue	410,000	503,103	2017
Grand County Water and Sanitation District No. 1, Winter Park		DWRF	general obligation	-,	,	2018
Colorado	1999 Series A	WPCRF	general obligation	340,000	496,038	2018
Yampa, Town of	2014 Direct	DWRF	water and wastewater revenue	·	490,384	2045
	2010 Direct	DWRF	water revenue			2041
Swink, Town of	2004 Direct	DWRF	water revenue		479,597	2024
Trinidad, City of, Colorado, acting by and through its	4000 Carias A	WDCDE				2040
Wastewater Enterprise	1998 Series A	WPCRF	wastewater revenue	425,000	475,349	2018
Kremmling Sanitation District	2005 Direct	WPCRF	wastewater revenue		460,162	2025
Lake City, Town of	2015 Direct	DWRF	water and wastewater revenue		458,333	2045
Merino, Town of	2017 Direct	DWRF	water revenue			2047
	2012 Direct	DWRF	water revenue		450,833	2043
Hillcrest Water & Sanitation District	2013 Direct	WPCRF	wastewater revenue		447,220	2033
Mansfield Heights Water & Sanitation District	2013 Direct	WPCRF	wastewater revenue		433,238	2033
Rye, Town of	2009 Direct	DWRF	water revenue		419,159	2039
Del Norte, Town of	2008 Direct	DWRF	water revenue		416,710	2029
Grand Mesa Metropolitan District	2017 Direct	WPCRF	All System Revenue		400,000	2048
Manassa, Town of	2011 Direct	DWRF	water revenue		386,105	2041

(A Component Unit of the State of Colorado)

D	Bond Issue /	D	O it . Di. i	Total Bond Principal	Total Loan(s)	Loan
Borrowers	Direct Loan	Program	Security Pledge	Outstanding (\$)	Outstanding (\$)	Term
Pinewood Springs Water District	2006 Direct	DWRF	water revenue		384,053	2026
Hotchkiss, Town of	2008 Direct	DWRF	water revenue		376,478	2028
Arriba, Town of	2009 Direct	DWRF	water revenue		370,333	2039
Nunn, Town of	2011 Direct	DWRF	water revenue		359,763	2042
Oak Creek, Town of	2017 Direct	DWRF	water revenue			2047
Oak Creek, Town Or	2003 Direct	DWRF	water revenue		345,917	2023
La Veta, Town of	2015 Direct	WPCRF	wastewater revenue			2035
La veta, Towit of	2014 Direct	WPCRF	wastewater revenue		334,500	2034
Larimer County Local Improvement District 2016-1 (Wonderview)	2017 Direct	WPCRF	special assessment		320,000	2037
Basalt, Town of	2002 Direct	DWRF	water revenue		315,739	2022
Cortez, City of	2010 Direct	DWRF	water revenue		310,548	2030
Wellington, Town of	2001 Direct	DWRF	water revenue		299,940	2022
Alma, Town of	2011 Direct	DWRF	water revenue		298,173	2022
Shadow Mountain Village Local Improvement District	2015 Direct	WPCRF	special assessment		297,912	2035
Mustang Water Authority	2003 Direct	DWRF	water revenue		290,394	2024
Limon, Town of, Colorado, acting by and through its Water	2003 Direct	DWK	water revenue		230,334	
Enterprise	2000 Series A	DWRF	water revenue	240,000	287,078	2020
Ordway, Town of	2006 Direct	WPCRF	wastewater revenue		284,525	2027
Monte Vista, Town of	2011 Direct	DWRF	water revenue		283,652	2042
Timbers Water & Sanitation District	2013 Direct	DWRF	general obligation		271,250	2033
Bethune, Town of	2006 Direct	DWRF	water revenue		264,733	2036
Julesburg, Town of	2002 Direct	WPCRF	wastewater revenue		264,166	2022
Platte Canyon Water & Sanitation District, Subdistrict #2	2008 Direct	DWRF	general obligation		263,661	2028
Larimer County Local Improvement District 2013-3 (Fish Creek)	2014 Direct	DWRF	special assessment		263,112	2034

(A Component Unit of the State of Colorado)

				Total Bond		
	Bond Issue /			Principal	Total Loan(s)	Loan
Borrowers	Direct Loan	Program	Security Pledge	Outstanding (\$)	Outstanding (\$)	Term
Olney Springs, Town of	2013 Direct	WPCRF	wastewater revenue		258,400	2033
Sedgwick,, Town of	2006 Direct	DWRF	water and wastewater revenue		258,383	2036
Blanca, Town o	2011 Direct	DWRF	water and wastewater revenue		255,642	2041
Tabernash Meadows Water & Sanitation District	2011 Direct	WPCRF	water and wastewater revenue		255,500	2031
	2006 Direct	WPCRF	wastewater revenue		·	2027
Springfield, Town of	2000 Direct	WPCRF	wastewater revenue		253,650	2020
La Plata County Palo Verde Public Improvement District	2014 Direct	DWRF	water revenue		242,353	2034
Woodland Park, City of	2002 Direct	DWRF	water revenue		242,050	2022
Stratton,, Town of	2006 Direct	WPCRF	wastewater revenue		231,338	2027
Rockvale, Town of	2009 Direct	DWRF	water revenue		227,476	2039
Larimer County Local Improvement District No 2007-1 (Glacier	2008 Direct	WPCRF	special assessment		000 505	2028
View Meadows)	0040 Di	DIMPE	•		226,505	0000
Coal Creek, Town of	2013 Direct	DWRF	water revenue		225,906	2033
Hotchkiss, Town of	2015 Direct	WPCRF	wastewater revenue		218,015	2035
Platte Canyon Water and Sanitation Subdistrict #1	2006 Direct	DWRF	water revenue		216,191	2026
Ordway, Town of	2007 Direct	DWRF	water revenue			2037
•	2006 Direct	DWRF	water revenue		206,200	2037
Ouray, City of	2003 Direct	DWRF	water revenue and sales tax		192,210	2024
Cheyenne Wells Sanitation District	2010 Direct	WPCRF	wastewater revenue		190,264	2031
Sugar City, Town of	2009 Direct	WPCRF	wastewater revenue			2028
Sugar City, 10W101	2006 Direct	WPCRF	wastewater revenue		181,010	2026
Glenwood Springs, City of, Colorado	1999 Series A	DWRF	sales & use tax	140,000	180,850	2018
Larimer County Local Improvement District 2008-1 (Hidden	2010 Direct	WPCRF	special assessment		400,000	2031
View Estates)	0000 D:		•		180,093	
Westwood Lakes Water District	2003 Direct	DWRF	general obligation		178,883	2023
Pine Drive Water District	2010 Direct	DWRF	water revenue		171,559	2030
Kit Carson, Town of	2009 Direct	WPCRF	water and wastewater revenue		161,875	2030

(A Component Unit of the State of Colorado)

				Total Bond		
	Bond Issue /			Principal	Total Loan(s)	Loan
Borrowers	Direct Loan	Program	Security Pledge	Outstanding (\$)	Outstanding (\$)	Term
Pritchett, Town of	2015 Direct	WPCRF	wastewater revenue		161,550	2035
Haxtun, Town of	2006 Direct	WPCRF	wastewater revenue		160,777	2027
Cokedale, Town of (DL #2)	2014 Direct	WPCRF	Water and wastewater revenue		155,410	2034
Olde Stage Water District	2008 Direct	DWRF	water revenue			2029
Olde Stage Water District	2005 Direct	DWRF	water revenue		144,084	2025
Garden Valley Water & Sanitation District	2004 Direct	WPCRF	water and wastewater revenue		134,256	2024
Julesburg, Town of, Colorado, acting by and through the Town of Julesburg, Colorado, Water Enterprise	1999 Series A	DWRF	water revenue	80,000	131,156	2019
Pritchett, Town of	2006 Direct	DWRF	water revenue		123,333	2036
Bristol Water and Sanitation District	2006 Direct	DWRF	water revenue		120,000	2035
Louviers Water & Sanitation District	2012 Direct	DWRF	water revenue		118,703	2043
Genoa, Town of	2006 Direct	DWRF	water revenue		113,750	2037
Thunderbird Water and Sanitation District	2002 Direct	DWRF	water revenue		111,479	2012
Divide MPC Metropolitan District 1	2010 Direct	DWRF	water revenue		97,577	2030
Seibert, Town of	2009 Direct	WPCRF	wastewater revenue		93,750	2030
Silver Plume, Town of	2011 Direct	WPCRF	wastewater revenue		93,377	2031
Naturita, Town of	2012 Direct	WPCRF	water and wastewater revenue		93,068	2032
Romeo, Town of	2007 Direct	WPCRF	water and wastewater revenue		90,942	2028
Simla, Town of	2012 Direct	WPCRF	wastewater revenue		89,900	2033
Buena Vista, Town of, acting by and through its Water Activity Enterprise	1998 Series A	DWRF	water revenue	30,000	88,275	2018
Dinosaur, Town of	2015 Direct	WPCRF	wastewater revenue		87,500	2035
Crowley, Town of	2012 Direct	DWRF	water revenue		86,667	2043

(A Component Unit of the State of Colorado)

Information Regarding Outstanding Bonds, Loans and Direct Loans Under the Water Pollution Control and Drinking Water Revolving Fund Programs in Aggregate December 31, 2017

				Total Bond		
	Bond Issue /			Principal	Total Loan(s)	Loan
Borrowers	Direct Loan	Program	Security Pledge	Outstanding (\$)	Outstanding (\$)	Term
Mesa Water & Sanitation District	2011 Direct	DWRF	water and wastewater revenue		84,878	2041
Kim, Town of	2008 Direct	DWRF	water revenue		82,600	2038
Penrose Sanitation District	2008 Direct	WPCRF	wastewater revenue		79,836	2029
Flagler, Town of (DL)	2015 Direct	DWRF	water revenue		78,850	2046
Cherry Hills Heights Water and Sanitation District	2010 Direct	WPCRF	property tax revenue		67,693	2020
Manzanola, Town of	2008 Direct	WPCRF	wastewater revenue		55,200	2029
Pinewood Springs Water District	2004 Direct	DWRF	general obligation		53,090	2024
Eckley, Town of	2008 Direct	DWRF	water revenue		52,500	2028
Sedalia Water & Sanitation District	2000 Direct	DWRF	general obligation		48,383	2019
Thunderbird Water and Sanitation District	1999 Direct	DWRF	general obligation		34,884	2019
	2000 Direct	WPCRF	general obligation			2020
Left Hand Water & Sanitation District	1999 Direct	WPCRF	general obligation			2018
	1998 Direct	DWRF	general obligation		26,157	2018
Chatfield South Water District	1998 Direct	DWRF	general obligation		15,968	2018
Little Thompson Water District, acting by and through it Water	2006 Series A	DWRF	water revenue	2 105 000		2027
Activity Enterprise* Fraser Sanitation District*	2001 Series A	WPCRF	wastewater revenue	3,105,000 495,000		2021
riasei Sailialion District	ZUUT GEHES A	WECKE	wasiewaiei ievellue	495,000		2021
TOTAL COMBINED WPCRF and DWRF LOANS				377,195,000	840,537,797	

Note: Series Total Loan(s) Outstanding column includes principal (used for payment of principal on bonds), principal 2 (state match, deallocated), and may include equity principal (federal/reloan, deallocated).

Note: For the purpose of this financial report this note is to reconcile the difference between the total loans receivable on this schedule to the loan receivables balance on the financial statements for the WPCRF and DWRP funds. The difference of the amounts included in the financials and the WPCRF and DWRF Direct Loans by Aggregate are amounts due from loans funded under the American Reinvestment & Recovery Act of 2009 (ARRA). Payments from ARRA loans are not included as security for the bonds.

^{*} Loan principal paid in full by borrower: funds held by Trustee for payment of bond principal and interest due.



Independent Auditor's Report on Internal Control Over Financial Reporting and on Compliance and Other Matters Based on an Audit of Financial Statements Performed in Accordance with Government Auditing Standards

Board of Directors Colorado Water Resources and Power Development Authority Denver, Colorado

We have audited, in accordance with auditing standards generally accepted in the United States of America and the standards applicable to financial audits contained in *Government Auditing Standards*, issued by the Comptroller General of the United States, the financial statements of each major fund of Colorado Water Resources and Power Development Authority (the Authority), a component unit of the State of Colorado, as of and for the year ended December 31, 2017, and the related notes to the financial statements, which collectively comprise the Authority's basic financial statements and have issued our report thereon dated April 10, 2018.

Internal Control Over Financial Reporting

In planning and performing our audit of the financial statements, we considered the Authority's internal control over financial reporting (internal control) to determine the audit procedures that are appropriate in the circumstances for the purpose of expressing our opinions on the financial statements, but not for the purpose of expressing an opinion on the effectiveness of the Authority's internal control. Accordingly, we do not express an opinion on the effectiveness of the Authority's internal control.

A deficiency in internal control exists when the design or operation of a control does not allow management or employees, in the normal course of performing their assigned functions, to prevent, or detect and correct, misstatements on a timely basis. A material weakness is a deficiency, or a combination of deficiencies, in internal control such that there is a reasonable possibility that a material misstatement of the Authority's financial statements will not be prevented, or detected and corrected, on a timely basis. A significant deficiency is a deficiency, or a combination of deficiencies, in internal control that is less severe than a material weakness, yet important enough to merit attention by those charged with governance.

Our consideration of internal control was for the limited purpose described in the first paragraph of this section and was not designed to identify all deficiencies in internal control that might be material weaknesses or significant deficiencies. Given these limitations, during our audit we did not identify any deficiencies in internal control that we consider to be material weaknesses. However, material weaknesses may exist that have not been identified.



Board of Directors Colorado Water Resources and Power Development Authority

Compliance and Other Matters

As part of obtaining reasonable assurance about whether the Authority's financial statements are free of material misstatement, we performed tests of its compliance with certain provisions of laws, regulations, contracts and grant agreements, noncompliance with which could have a direct and material effect on the determination of financial statement amounts. However, providing an opinion on compliance with those provisions was not an objective of our audit, and accordingly, we do not express such an opinion. The results of our tests disclosed no instances of noncompliance or other matters that are required to be reported under *Government Auditing Standards*.

Purpose of this Report

The purpose of this report is solely to describe the scope of our testing of internal control and compliance and the results of that testing, and not to provide an opinion on the effectiveness of the Authority's internal control or on compliance. This report is an integral part of an audit performed in accordance with *Government Auditing Standards* in considering the Authority's internal control and compliance. Accordingly, this communication is not suitable for any other purpose.

Denver, Colorado April 10, 2018

BKD,LLP



Independent Auditor's Report on Compliance for Each Major Federal Program and Report on Internal Control Over Compliance

Board of Directors Colorado Water Resources and Power Development Authority Denver, Colorado

Report on Compliance for the Major Federal Program

We have audited Colorado Water Resources and Power Development Authority's (the Authority), a component unit of the State of Colorado, compliance with the types of compliance requirements described in the *OMB Compliance Supplement* that could have a direct and material effect on the Authority's major federal program for the year ended December 31, 2017. The Authority's major federal program is identified in the summary of auditor's results section of the accompanying schedule of findings and questioned costs.

Management's Responsibility

Management is responsible for compliance with federal statutes, regulations and the terms and conditions of its federal awards applicable to its federal programs.

Auditor's Responsibility

Our responsibility is to express an opinion on compliance for the Authority's major federal program based on our audit of the types of compliance requirements referred to above. We conducted our audit of compliance in accordance with auditing standards generally accepted in the United States of America; the standards applicable to financial audits contained in *Government Auditing Standards*, issued by the Comptroller General of the United States; and the audit requirements of Title 2 U.S. *Code of Federal Regulations* Part 200, *Uniform Administrative Requirements, Cost Principles, and Audit Requirements for Federal Awards* (Uniform Guidance). Those standards and the Uniform Guidance require that we plan and perform the audit to obtain reasonable assurance about whether noncompliance with the types of compliance requirements referred to above that could have a direct and material effect on a major federal program occurred. An audit includes examining, on a test basis, evidence about the Authority's compliance with those requirements and performing such other procedures as we considered necessary in the circumstances.

We believe that our audit provides a reasonable basis for our opinion on compliance for the major federal program. However, our audit does not provide a legal determination of the Authority's compliance.



Board of Directors Colorado Water Resources and Power Development Authority

Opinion on the Major Federal Program

In our opinion, the Authority complied, in all material respects, with the types of compliance requirements referred to above that could have a direct and material effect on its major federal program for the year ended December 31, 2017.

Report on Internal Control Over Compliance

Management of the Authority is responsible for establishing and maintaining effective internal control over compliance with the types of compliance requirements referred to above. In planning and performing our audit of compliance, we considered the Authority's internal control over compliance with the types of requirements that could have a direct and material effect on its major federal program to determine the auditing procedures that are appropriate in the circumstances for the purpose of expressing an opinion on compliance for the major federal program and to test and report on internal control over compliance in accordance with the Uniform Guidance, but not for the purpose of expressing an opinion on the effectiveness of internal control over compliance. Accordingly, we do not express an opinion on the effectiveness of the Authority's internal control over compliance.

A deficiency in internal control over compliance exists when the design or operation of a control over compliance does not allow management or employees, in the normal course of performing their assigned functions, to prevent, or detect and correct, noncompliance with a type of compliance requirement of a federal program on a timely basis. A material weakness in internal control over compliance is a deficiency, or combination of deficiencies, in internal control over compliance such that there is a reasonable possibility that material noncompliance with a type of compliance requirement of a federal program will not be prevented, or detected and corrected, on a timely basis. A significant deficiency in internal control over compliance is a deficiency, or a combination of deficiencies, in internal control over compliance with a type of compliance requirement of a federal program that is less severe than a material weakness in internal control over compliance, yet important enough to merit attention by those charged with governance.

Our consideration of internal control over compliance was for the limited purpose described in the first paragraph of this section and was not designed to identify all deficiencies in internal control over compliance that might be material weaknesses or significant deficiencies. We did not identify any deficiencies in internal control over compliance that we consider to be material weaknesses. However, material weaknesses may exist that have not been identified.

The purpose of this report on internal control over compliance is solely to describe the scope of our testing of internal control over compliance and the results of that testing based on the requirements of the Uniform Guidance. Accordingly, this report is not suitable for any other purpose.

Denver, Colorado April 10, 2018

BKDLLP

(A Component Unit of the State of Colorado) Schedule of Expenditures of Federal Awards Year Ended December 31, 2017

Grantor Program title	Federal CFDA number	Grant award	Passed Through to Subrecipients	Accrued January 1, 2017	Receipts	Expenditures	Accrued December 31, 2017
U.S. Environmental Protection Agency:							
Direct payments:							
Clean Water State Revolving Fund Cluster Capitalization Grants for Clean Water State Revolving Funds: 2015 Grant	66.458	11,158,000	\$ 689,625 \$	- \$	689,625 \$	689,625 \$;
2016 Grant	66.458	10,687,000	10,590,242	65,662	10,686,999	10,621,337	-
2017 Grant	66.458	10,605,000	8,369,252		8,478,202	8,714,500	236,298
Total federal awards –							
Clean Water State Revolving Fu	nd Cluster		19,649,119	65,662	19,854,826	20,025,462	236,298
Drinking Water State Revolving Fund Cluster Capitalization Grants for Drinking Water State Revolving Funds:							
2014 Grant	66.468	15,394,000	-	507,334	507,334	-	-
2015 Grant	66.468	15,293,000	-	1,830,508	2,818,230	987,722	-
2016 Grant	66.468	14,468,000	5,477,538	315,875	8,061,496	8,476,939	731,318
2017 Grant	66.468	14,344,000	4,701,548		5,191,457	5,561,467	370,010
Total federal awards –						_	
Drinking Water State Revolving	Fund Cluster		10,179,086	2,653,717	16,578,517	15,026,128	1,101,328
Total federal awards			\$ 29,828,205 \$	2,719,379 \$	36,433,343 \$	35,051,590 \$	1,337,626

See accompanying notes to schedule of expenditures of federal awards.

(A Component Unit of the State of Colorado)

Notes to Schedule of Expenditures of Federal Awards

Year Ended December 31, 2017

Note 1: Basis of Presentation

The accompanying schedule of expenditures of federal awards (the Schedule) includes the federal award activity of Colorado Water Resources and Power Development Authority (the Authority) under programs of the federal government for the year ended December 31, 2017. The accompanying notes are an integral part of this Schedule. The information in this Schedule is presented in accordance with the requirements of Title 2 U.S. *Code of Federal Regulations* Part 200, *Uniform Administrative Requirements, Cost Principles, and Audit Requirements for Federal Awards* (Uniform Guidance). Because the Schedule presents only a selected portion of the operations of the Authority, it is not intended to and does not present the financial position, changes in net position or cash flows of the Authority.

Note 2: Subrecipients

Expenditures reported on the Schedule are reported on the accrual basis of accounting. Such expenditures are recognized following, as applicable, either the cost principles in OMB A-87 or the cost principles contained in Title 2 U.S. *Code of Federal Regulations* Part 200, *Uniform Administrative Requirements, Cost Principles, and Audit Requirements for Federal Awards*, wherein certain types of expenditures are not allowable or are limited as to reimbursement. Negative amounts shown on the Schedule represent adjustments or credits made in the normal course of business to amounts reported as expenditures in prior years. The Authority has elected not to use the 10% de minimis indirect cost rate allowed under the Uniform Guidance.

Note 3: Set Asides

For the year ended December 31, 2017, the following DWRF grant amounts were used for the set aside programs:

		Set aside amount
DWRF program year:	_	
2015	\$	987,722
2016		2,999,401
2017		859,919
Total	\$	4,847,042

THIS PAGE LEFT BLANK INTENTIONALLY

(A Component Unit of the State of Colorado)
Schedule of Findings and Questioned Costs
Year Ended December 31, 2017

Section I – Summary of Auditor's Results

Financial Statements

66.468

1.	• 1			statements audited we in the United States of	
	□ Unmodified	Qualified	Adverse	Disclaimer	
2.	Internal control over	er financial reportin	g:		
	Material weaknes	s(es) identified?		Yes	⊠ No
	Significant deficion	ency(ies) identified	?	☐ Yes	None Reported
3.	Noncompliance ma	aterial to financial s	tatements noted?	Yes	⊠ No
Fe	deral Awards				
4.	Internal control over	er compliance for m	najor federal awards	s programs:	
	Material weaknes	s(es) identified?		☐ Yes	⊠ No
	Significant deficie	ency(ies) identified	?	Yes	None Reported
5.	Type of auditor's r	eport issued on com	npliance for major f	ederal award programs	::
	Unmodified	Qualified	Adverse	Disclaimer	
6.	Any audit findings accordance with 2	disclosed required CFR 200.516(a)?	to be reported in	☐ Yes	⊠ No
7.	Identification of m	ajor programs:			
	CFDA Number	I	Name of Federal P	rogram or Cluster	

Drinking Water State Revolving Fund Cluster

(A Component Unit of the State of Colorado) Schedule of Findings and Questioned Costs (Continued) Year Ended December 31, 2017

8.	Dollar thresh	\$1,051,548						
9.	Auditee qual	□ No						
	Section II – Financial Statement Findings							
	Reference Number	Finding						
		No matters are reportable.						
	Section III – Federal Award Findings and Questioned Costs							
	Reference Number	Finding						

No matters are reportable.

(A Component Unit of the State of Colorado)
Summary Schedule of Prior Audit Findings
Year Ended December 31, 2017

Reference		
Number	Summary of Finding	Status

No matters are reportable.