convention, cannot provide data for the cohort requested, whose methodology is unclear, or about wh you have questions or comments in general. This information will not be published but will help the		A. Genera	I Information					
Name: Ryan Lambert Title: Director Office: Institutional Research Mailing Address: 3645 W. 112th Ave City/State/Zip/Country: Westminster, CO 80031 Phone: 303-404-5316 Fax: 303-404-5693 E-mail Address: rvan.lambert@frontrange.edu Are your responses to the CDS posted for reference on your institution's Web site? Yes No If yes, please provide the URL of the corresponding Web page: https://lamarcc.edu/about-lcc/facts-figures/	Δ٥	A0 Respondent Information (Not for Publication)						
Title: Director Office: Institutional Research Mailing Address: 3645 W. 112th Ave City/State/Zip/Country: Westminster, CO 80031 Phone: 303-404-5316 Fax: 303-404-5693 E-mail Address: rvan.lambert@frontrange.edu Are your responses to the CDS posted for reference on your institution's Web site? Yes If yes, please provide the URL of the corresponding Web page: https://lamarcc.edu/about-lcc/facts-figures/ A0A We invite you to indicate if there are items on the CDS for which you cannot use the requested analyt convention, cannot provide data for the cohort requested, whose methodology is unclear, or about whyou have questions or comments in general. This information will not be published but will help the	ΛŪ		Rvan Lambert					
Mailing Address: 3645 W. 112th Ave City/State/Zip/Country: Westminster, CO 80031 Phone: 303-404-5316 Fax: 303-404-5693 E-mail Address: rvan.lambert@frontrange.edu Are your responses to the CDS posted for reference on your institution's Web site? Yes If yes, please provide the URL of the corresponding Web page: https://lamarcc.edu/about-lcc/facts-figures/ A0A We invite you to indicate if there are items on the CDS for which you cannot use the requested analyt convention, cannot provide data for the cohort requested, whose methodology is unclear, or about why you have questions or comments in general. This information will not be published but will help the		Title:						
City/State/Zip/Country: Westminster, CO 80031 Phone: 303-404-5316 Fax: 303-404-5693 E-mail Address: rvan.lambert@frontrange.edu Are your responses to the CDS posted for reference on your institution's Web site? Yes If yes, please provide the URL of the corresponding Web page: https://lamarcc.edu/about-lcc/facts-figures/ A0A We invite you to indicate if there are items on the CDS for which you cannot use the requested analyt convention, cannot provide data for the cohort requested, whose methodology is unclear, or about why you have questions or comments in general. This information will not be published but will help the		Office:	Institutional Research					
Phone: 303-404-5316 Fax: 303-404-5693 E-mail Address: ryan.lambert@frontrange.edu Are your responses to the CDS posted for reference on your institution's Web site? Yes No If yes, please provide the URL of the corresponding Web page: https://lamarcc.edu/about-lcc/facts-figures/ A0A We invite you to indicate if there are items on the CDS for which you cannot use the requested analytic convention, cannot provide data for the cohort requested, whose methodology is unclear, or about why you have questions or comments in general. This information will not be published but will help the		Mailing Address:	3645 W. 112th Ave					
Fax: 303-404-5693 E-mail Address: ryan.lambert@frontrange.edu Are your responses to the CDS posted for reference on your institution's Web site? Yes No If yes, please provide the URL of the corresponding Web page: https://lamarcc.edu/about-lcc/facts-figures/ A0A We invite you to indicate if there are items on the CDS for which you cannot use the requested analytic convention, cannot provide data for the cohort requested, whose methodology is unclear, or about why you have questions or comments in general. This information will not be published but will help the		City/State/Zip/Country:	Westminster, CO 80031					
E-mail Address: rvan.lambert@frontrange.edu Are your responses to the CDS posted for reference on your institution's Web site? Yes No If yes, please provide the URL of the corresponding Web page: https://lamarcc.edu/about-lcc/facts-figures/ A0A We invite you to indicate if there are items on the CDS for which you cannot use the requested analytic convention, cannot provide data for the cohort requested, whose methodology is unclear, or about why you have questions or comments in general. This information will not be published but will help the		Phone:	303-404-5316					
Are your responses to the CDS posted for reference on your institution's Web site? No If yes, please provide the URL of the corresponding Web page: https://lamarcc.edu/about-lcc/facts-figures/ AOA We invite you to indicate if there are items on the CDS for which you cannot use the requested analytic convention, cannot provide data for the cohort requested, whose methodology is unclear, or about why you have questions or comments in general. This information will not be published but will help the		Fax:	303-404-5693					
reference on your institution's Web site? No If yes, please provide the URL of the corresponding Web page: https://lamarcc.edu/about-lcc/facts-figures/ A0A We invite you to indicate if there are items on the CDS for which you cannot use the requested analytic convention, cannot provide data for the cohort requested, whose methodology is unclear, or about why you have questions or comments in general. This information will not be published but will help the		E-mail Address:	ryan.lambert@frontrange.edu					
A0A We invite you to indicate if there are items on the CDS for which you cannot use the requested analytic convention, cannot provide data for the cohort requested, whose methodology is unclear, or about whe you have questions or comments in general. This information will not be published but will help the								
convention, cannot provide data for the cohort requested, whose methodology is unclear, or about wh you have questions or comments in general. This information will not be published but will help the		https://lamarcc.edu/about-lcc/facts-figures/						
publishers further refine CDS items.	A0A							
	Δ1	Address Information						

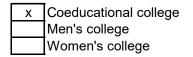
~ '	Address mornation	
	Name of College/University:	Lamar Community College
	Mailing Address:	2401 Main Street
	City/State/Zip/Country:	Lamar, CO 81052
	Street Address (if different):	
	City/State/Zip/Country:	
	Main Phone Number:	719-336-2248
	WWW Home Page Address:	www.lamarcc.edu
	Admissions Phone Number:	719-336-1590
	Admissions Toll-Free Phone Number:	800-968-6920
	Admissions Office Mailing Address:	
	City/State/Zip/Country:	
	Admissions Fax Number:	719-336-2400
	Admissions E-mail Address:	admissions@lamarcc.edu
	If there is a separate URL for your school's online	application, please specify:

If you have a mailing address other than the above to which applications should be sent, please provide:

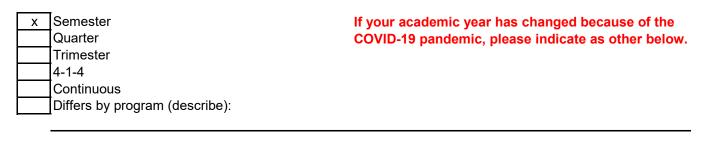
A2 Source of institutional control (Check only one):

Х	Public
	Private (nonprofit)
	Proprietary

A3 Classify your undergraduate institution:



A4 Academic year calendar:



Other (describe):

A5 Degrees offered by your institution:

1
Certificate
Diploma
Associate
Transfer Associate
Terminal Associate
Bachelor's
Postbachelor's certificate
Master's
Post-master's certificate
Doctoral degree research/scholarship
Doctoral degree – professional practice
Doctoral degree other

A6 Diversity, Equity, and Inclusion

If you have a diversity, equity, and inclusion office or department, please provide the URL of the corresponding Web page:

B. ENROLLMENT AND PERSISTENCE

B1 Institutional Enrollment - Men and Women

Provide numbers of students for each of the following categories as of the institution's official fall reporting date or as of **October**

- Note: Report students formerly designated as "first professional" in the graduate cells.
- · For information on reporting study abroad students please see: This Document at NCES.GOV
- If your institution collects and reports non-binary gender data, please use the "Another Gender" category.
- In cases where gender information is not provided, please distribute across the two-binary categories.

	FULL-TIME			PART-TIME	
	Men	Women	Another Gender	Men	Women
Undergraduates					
Degree-seeking, first-time, first-					
vear	71	81		9	12
Other first-year, degree-seeking	22	17		2	10
All other degree-seeking	53	56		20	41
Total degree-seeking	146	154	0	31	63
All other undergraduates enrolled	16	36		102	120
Total undergraduates	162	190	0	133	183
Graduate			· · · · · · · · · · · · · · · · · · ·		
Degree-seeking, first-time					
All other degree-seeking					
All other graduates enrolled in					
Total graduate	0	0	0	0	0
Total all students	162	190	0	133	183

Total all undergraduates	668
Total all graduate	0
GRAND TOTAL ALL STUDENTS	668

B2 Enrollment by Racial/Ethnic Category.

Provide numbers of undergraduate students for each of the following categories as of the institution's official fall reporting date or 2022.

- Include international students only in the category "Nonresidents."
- Complete the "Total Undergraduates" column only if you cannot provide data for the first two columns.
- Report as your institution reports to IPEDS: persons who are Hispanic should be reported only on the Hispanic line, not under any race, and persons who are non-Hispanic multi-racial should be reported only under "Two or more races."
- New guidance from IPEDS for reporting aggregate data:

Racial/ethnic designations are requested only for United States citizens, residents, and other eligible non-citizens. Eligible non-citizens include all students who completed high school or a GED equivalency within the United States (including DACA and undocumented students) and who were not on an F-1 non-immigrant student visa at the time of high school graduation.

More information about other eligible (for financial aid purposes) non-citizens is available at https://studentaid.gov/understandaid/eligibility/requirements/non-us-citizens.

Nonresident - A person who is not a citizen or national of the United States and who is in this country on a student visa or temporary basis and does not have the right to remain indefinitely. Do not include DACA, undocumented, or other eligible noncitizens in this category.

NOTE - Nonresidents are to be reported separately, in the boxes provided, rather than included in any of the seven racial/ethnic categories or in race/ethnicity unknown.

	Degree-Seeking First-Time First Year	Degree-Seeking Undergraduates (include first-time first-year)	Total Undergraduates (both degree & non-degree- seeking)
Nonresidents	10	17	18
Hispanic/Latino	76	156	255
Black or African American, non-Hispanic	11	31	31
White, non-Hispanic	65	162	320
American Indian or Alaska Native, non-Hispanic	4	11	18
Asian, non-Hispanic	0	0	1
Native Hawaiian or other Pacific Islander, non-Hispa	2	2	2
Two or more races, non-Hispanic	5	13	16
Race and/or ethnicity unknown	0	2	7

practice

	TOTAL		0	0	0
	Persistence				
B 3	Number of degrees awarded by	your institution f	rom <u>July 1, <mark>2021</mark>,</u>	to June 30, 2022.	
	Certificate/diploma	98			
	Associate degrees	116	-		
	Bachelor's degrees				
	Postbachelor's certificates				
	Master's degrees				
	Post-Master's certificates				
	Doctoral degrees –				
	Doctoral degrees – professional				

The items in this section correspond to data elements collected by the IPEDS Web-based Data Collection System's Graduation F (GRS).

• For complete instructions and definitions of data elements, see the IPEDS GRS Forms and Instructions for the 2022-2023 Survey. <u>https://nces.ed.gov/ipeds/use-the-data/survey-components/9/graduation-rates</u>

For Two-Year Institutions

Doctoral degrees - other

B4-B21: Graduation Rates

Please provide data for the 2019 cohort if available. If 2019 cohort data are not available, provide data for the 2018 cohort.

		2019 Cohort	2018 Cohort
B12	Initial cohort, total of first-time, full-time degree/certificate-seeking students:	179	138
B13	Of the initial cohort, how many did not persist and did not graduate for the following reasons: • Death • Permanently Disability • Service in the armed forces, • Foreign aid service of the federal government • Official church missions • Report total allowable exclusions		
B14	Final cohort, after adjusting for allowable exclusions:	179	7 131
B15	Completers of programs of less than two years duration (total):	45	25
B16	Completers of programs of less than two years within 150 percent of normal time:	43	22
B17	Completers of programs of at least two but less than four years (total):	53	37
B18	Completers of programs of at least two but less than four-years within 150 percent of normal time:	53	36
B19	Total transfers-out (within three years) to other institutions:	69	57
B20	Total transfers to two-year institutions:	39	29
B21	Total transfers to four-year institutions:	44	40

B22. Retention Rates

Report for the cohort of all full-time, first-time bachelor's (or equivalent) degree-seeking undergraduate students who entered in F preceding summer term).

• The initial cohort may be adjusted for students who departed for the following reasons:

* Death

* Permanent Disability

- * Service in the armed forces
- * Foreign aid service of the federal government
- * Official church missions
- * No other adjustments to the initial cohort should be made.

B22 For the cohort of all full-time bachelor's (or equivalent) degree-seeking undergraduate students who entered your institution as first-year students in Fall 2021 (or the preceding summer term), what percentage was enrolled at your institution as of the date your institution calculates its official enrollment in Fall 2022.

61.90%

<u>19, 2022.</u>

Another Gender
Another Gender
0
0
0
0

То	tal	То		
Men	Women	FT	FT PT	
				Total
80	93	152	21	173
24	27	39	12	51
73	97	109	61	170
177	217	300	94	394
118	156	52	222	274
295	373	352	316	668

as of October 19,

Common Data Set 2021-2022

Rate Survey

all 2021 (or the

C. FIRST-TIME, FIRST-YEAR ADMISSION

C1-C2: Applications

- **C1 First-time, first-year students:** Provide the number of degree-seeking, first-time, first-year students who applied, were admitted, and enrolled (full- or part-time) in **Fall 2022**.
 - Include early decision, early action, and students who began studies during summer in this cohort.
 - Applicants should include only those students who fulfilled the requirements for consideration for admission (i.e., who completed actionable applications) and who have been notified of one of the following actions: admission, non-admission, placement on waiting list, or application withdrawn (by applicant or institution).
 - Since the total may include students who did not provide gender data, the detail need not sum to the total.
 - If your institution collects and reports non-binary gender data, please use the "Another Gender" category.

• Note that recent high school graduates and other students without prior postsecondary experience will still be considered "first-time students" for fall enrollment reporting purposes even if they enrolled in the summer prior to fall enrollment.

Total first-time, first-year women who applied364Total first-time, first-year of another gender who applied358Total first-time, first-year men who were admitted358Total first-time, first-year women who were admitted364Total first-time, first-year of another gender who were admitted364Total first-time, first-year of another gender who were admitted364Total full-time, first-time, first-year men who enrolled68Total part-time, first-time, first-year men who enrolled23Total full-time, first-time, first-year women who enrolled82Total part-time, first-time, first-year of another gender who enrolled40Total full-time, first-time, first-year of another gender who enrolled722Total full-time, first-time, first-year of another gender who enrolled722Total first-time, first-year (degree-seeking) who were admitted722Total first-time, first-year (degree-seeking) enrolled122	Total first-time, first-year men who applied	358
Total first-time, first-year men who were admitted358Total first-time, first-year women who were admitted364Total first-time, first-year of another gender who were admitted364Total full-time, first-year of another gender who were admitted68Total part-time, first-time, first-year men who enrolled68Total part-time, first-time, first-year men who enrolled82Total full-time, first-time, first-year women who enrolled82Total part-time, first-time, first-year women who enrolled40Total full-time, first-time, first-year of another gender who enrolled722Total first-time, first-year (degree-seeking) who were admitted722Total first-time, first-year (degree-seeking) who were admitted722	Total first-time, first-year women who applied	364
Total first-time, first-year women who were admitted364Total first-time, first-year of another gender who were admitted364Total full-time, first-year of another gender who enrolled68Total part-time, first-time, first-year men who enrolled23Total full-time, first-time, first-year women who enrolled82Total part-time, first-time, first-year women who enrolled40Total full-time, first-time, first-year of another gender who enrolled40Total full-time, first-time, first-year of another gender who enrolled722Total first-time, first-year (degree-seeking) who were admitted722Total first-time, first-year (degree-seeking) who were admitted722	Total first-time, first-year of another gender who applied	
Total first-time, first-year women who were admitted364Total first-time, first-year of another gender who were admitted364Total full-time, first-year of another gender who enrolled68Total part-time, first-time, first-year men who enrolled23Total full-time, first-time, first-year women who enrolled82Total part-time, first-time, first-year women who enrolled40Total full-time, first-time, first-year of another gender who enrolled40Total full-time, first-time, first-year of another gender who enrolled722Total first-time, first-year (degree-seeking) who were admitted722Total first-time, first-year (degree-seeking) who were admitted722		
Total first-time, first-year of another gender who were admittedTotal full-time, first-time, first-year men who enrolled68Total part-time, first-time, first-year men who enrolled23Total full-time, first-time, first-year women who enrolled82Total part-time, first-time, first-year women who enrolled40Total full-time, first-time, first-year of another gender who enrolled70Total full-time, first-time, first-year of another gender who enrolled722Total first-time, first-year (degree-seeking) who were admitted722	Total first-time, first-year men who were admitted	358
Total full-time, first-time, first-year men who enrolled68Total part-time, first-time, first-year men who enrolled23Total full-time, first-time, first-year women who enrolled82Total part-time, first-time, first-year women who enrolled40Total full-time, first-time, first-year of another gender who enrolled70Total full-time, first-time, first-year of another gender who enrolled722Total first-time, first-year (degree-seeking) who were admitted722	Total first-time, first-year women who were admitted	364
Total part-time, first-time, first-year men who enrolled23Total full-time, first-time, first-year women who enrolled82Total part-time, first-time, first-year women who enrolled40Total full-time, first-time, first-year of another gender who enrolled40Total full-time, first-time, first-year of another gender who enrolled722Total first-time, first-year (degree-seeking) who were admitted722	Total first-time, first-year of another gender who were admitted	
Total part-time, first-time, first-year men who enrolled23Total full-time, first-time, first-year women who enrolled82Total part-time, first-time, first-year women who enrolled40Total full-time, first-time, first-year of another gender who enrolled40Total full-time, first-time, first-year of another gender who enrolled722Total first-time, first-year (degree-seeking) who were admitted722		
Total full-time, first-time, first-year women who enrolled82Total part-time, first-time, first-year women who enrolled40Total full-time, first-time, first-year of another gender who enrolled40Total part-time, first-time, first-year of another gender who enrolled722Total first-time, first-year (degree-seeking) who applied722Total first-time, first-year (degree-seeking) who were admitted722	Total full-time, first-time, first-year men who enrolled	68
Total part-time, first-time, first-year women who enrolled40Total full-time, first-time, first-year of another gender who enrolled70Total part-time, first-time, first-year of another gender who enrolled722Total first-time, first-year (degree-seeking) who applied722Total first-time, first-year (degree-seeking) who were admitted722	Total part-time, first-time, first-year men who enrolled	23
Total part-time, first-time, first-year women who enrolled40Total full-time, first-time, first-year of another gender who enrolled70Total part-time, first-time, first-year of another gender who enrolled722Total first-time, first-year (degree-seeking) who applied722Total first-time, first-year (degree-seeking) who were admitted722		
Total full-time, first-time, first-year of another gender who enrolledTotal part-time, first-time, first-year of another gender who enrolledTotal first-time, first-year (degree-seeking) who applied722Total first-time, first-year (degree-seeking) who were admitted722	Total full-time, first-time, first-year women who enrolled	82
Total part-time, first-time, first-year of another gender who enrolledTotal first-time, first-year (degree-seeking) who applied722Total first-time, first-year (degree-seeking) who were admitted722	Total part-time, first-time, first-year women who enrolled	40
Total part-time, first-time, first-year of another gender who enrolledTotal first-time, first-year (degree-seeking) who applied722Total first-time, first-year (degree-seeking) who were admitted722		
Total first-time, first-year (degree-seeking) who applied722Total first-time, first-year (degree-seeking) who were admitted722	Total full-time, first-time, first-year of another gender who enrolled	
Total first-time, first-year (degree-seeking) who were admitted722	Total part-time, first-time, first-year of another gender who enrolled	
Total first-time, first-year (degree-seeking) who were admitted722		
	Total first-time, first-year (degree-seeking) who applied	722
Total first-time, first-year (degree-seeking) enrolled 122	Total first-time, first-year (degree-seeking) who were admitted	722
, , , , , , , , , , , , , , , , , , , ,	Total first-time, first-year (degree-seeking) enrolled	122

C2 First-time, first-year wait-listed students

Students who met admission requirements but whose final admission was contingent on space availability

	Yes	No
Do you have a policy of placing students on a waiting list?		Х

If yes, please answer the questions below for Fall 2022 admissions:

WAITING LIST	TOTAL
Number of qualified applicants offered a place on waiting list:	
Number accepting a place on the waiting list:	
Number of wait-listed students admitted:	

Is your waiting list ranked?

If yes, do you release that information to students?
Do you release that information to school counselors?

Yes	No	

C3-C5: Admission Requirements

C3 High school completion requirement

Check the appropriate box to identify your high school completion requirement for degree-seeking entering students:



High school diploma is required and GED is accepted

High school diploma is required and GED is not accepted

x High school diploma or equivalent is not required

C4 Does your institution require or recommend a general college-preparatory program for degreeseeking students?

	Require
	Recommend
Х	Neither require nor recommend

C5 Distribution of high school units required and/or recommended. Specify the distribution of academic high school course units required and/or recommended of all or most degree-seeking students using Carnegie units (one unit equals one year of study or its equivalent). If you use a different system for calculating units, please convert.

	Required	Recommended
Total academic units		12
English		4
Mathematics		3
Science		2
Of these, units that must be		1
Foreign language		0
Social studies		0
History		3
Academic electives		
Computer Science		
Visual/Performing Arts		
Other (specify)		

C6-C7: Basis for Selection

C6 Do you have an open admission policy, under which virtually all secondary school graduates or students with GED equivalency diplomas are admitted without regard to academic record, test scores, or other qualifications? If so, check which applies:

Open admission policy as described above for all students

Open admission policy as described above for most students, but--

selective admission for out-of-state students

selective admission to some programs

other (explain):

C7 Relative importance of each of the following academic and nonacademic factors in your first-time, first-year, degree-seeking general (not including programs with specific criteria) admissions decisions.

	Very Important	Important	Considered	Not Considered
Academic				
Rigor of secondary school record				Х
Class rank				Х
Academic GPA				Х
Standardized test scores				Х
Application Essay				Х
Recommendation(s)				Х
Nonacademic				
Interview				Х
Extracurricular activities				Х
Talent/ability				Х
Character/personal qualities				Х
First generation				Х
Alumni/ae relation				Х
Geographical residence				Х
State residency				Х
Religious affiliation/commitment				Х
Racial/ethnic status				Х
Volunteer work				Х
Work experience				Х
Level of applicant's interest				Х

Please provide additional information if the importance of any specific academic or nonacademic factors differ by academic pro

C8: SAT and ACT Policies Entrance exams Does your institution make use of SAT, ACT, or SAT Subject Test scores in **admission** decisions for first-time, first-year, degree-seeking applicants?

Yes	No
	x

C8A If yes, place check marks in the appropriate boxes below to reflect your institution's policies for use in admission for Fall 2023.

	ADMISSION				
	Require	Recommend	Require for Some	Consider if Submitted	Not Considered
SAT or ACT					х
ACT Only					Х
SAT Only					х

C8B Has been removed from the CDS.

C8C Has been removed from the CDS.

C8D In addition, does your institution use applicants' test scores for academic advising?



C8E Latest date by which SAT or ACT scores must be received for fall-term admission Latest date by which SAT Subject Test scores must be received for fall-term admission

C8F	If necessary, use this space to clarify your test
	policies (e.g., if tests are recommended for some
	students, or if tests are not required of some students
	due to differences by academic program, student
	academic background, or if other examinations may
	be considered in lieu of the SAT and ACT):

C8G Please indicate which tests your institution uses for placement (e.g., state tests):

Х	SAT
Х	ACT
Х	SAT Subject Tests
	AP
	CLEP
	Institutional Exam
	State Exam (specify):

C9-C12: First-time, first-year Profile

Provide information for **ALL enrolled**, **degree-seeking**, **full-time and part-time**, **first-time**, **first-year students** enrolled in **Fall 2022**, including students who began studies during summer, international students/nonresidents, and students admitted under special arrangements.

- C9 Percent and number of first-time, first-year students enrolled in Fall 2022 who submitted national standardized (SAT/ACT) test scores.
 - Include information for ALL enrolled, degree-seeking, first-time, first-year students who submitted test scores.
 - Do not include partial test scores (e.g., mathematics scores but not critical reading for a category of students) or combine other standardized test results (such as TOEFL) in this item.
 - Do not convert SAT scores to ACT scores and vice versa.
 - If a student submitted multiple sets of scores for a single test, report this information according to how you use the data. For example:
 - If you consider the highest scores from either submission, use the highest combination of scores (e.g., verbal from one submission, math from the other).
 - If you average the scores, use the average to report the scores.

	Percent	Number
Submitting SAT Scores		
Submitting ACT Scores		

For each assessment listed below, report the score that represents the 25th percentile (the score that 25 percent of the first-time, first-year population scored at or below) and the 75th percentile score (the score that 25 percent scored at or above).

Assessment	25th Percentile	50th Percentile	75th Percentile
SAT Composite			
SAT Evidence-Based Reading and			
SAT Math			
ACT Composite			
ACT Math			
ACT English			
ACT Writing			
ACT Science			
ACT Reading			

Percent of first-time, first-year students with scores in each range:

Score Range	SAT Evidence-	SAT Math
700-800		
600-699		
500-599		
400-499		
300-399		
200-299		
Totals should = 100%	0.00%	0.00%

Score Range	SAT Composite
1400-1600	
1200-1399	
1000-1199	
800-999	
600-799	
400-599	
Totals should = 100%	0.00%

Score Range	ACT Composite	ACT English	ACT Math	ACT Reading	ACT Science
30-36					
24-29					
18-23					
12-17					
6-11					
Below 6					
Totals should = 100%	0.00%	0.00%	0.00%	0.00%	0.00%

C10 Percent of all degree-seeking, first-time, first-year students who had high school class rank within each of the following ranges (report information for those students from whom you collected high school rank information)

Assessment	Percent
Percent in top tenth of high school graduating class	
Percent in top quarter of high school graduating class	

Percent in top half of high school graduating class	Top half +
Percent in bottom half of high school graduating class	bottom half = 100%
Percent in bottom quarter of high school graduating class	
Percent of total first-time, first-year students who submitted high school	
class rank:	

C11 Percentage of all enrolled, degree-seeking, first-time, first-year students who had high school gradepoint averages within each of the following ranges (using 4.0 scale). Report information only for those students from whom you collected high school GPA.

Score Range	Percent
Percent who had GPA of 4.0	
Percent who had GPA between 3.75 and 3.99	
Percent who had GPA between 3.50 and 3.74	
Percent who had GPA between 3.25 and 3.49	
Percent who had GPA between 3.00 and 3.24	
Percent who had GPA between 2.50 and 2.99	
Percent who had GPA between 2.0 and 2.49	
Percent who had GPA between 1.0 and 1.99	
Percent who had GPA below 1.0	
Totals should = 100%	0.00%

C12	Average high school GPA of all degree-seeking, first-time, first-year	
	students who submitted GPA:	

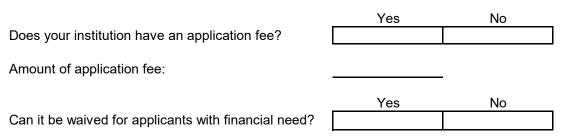
Percent of total first-time, first-year students who submitted high school GPA:

0.00%
0.00%

C13-C20: Admission Policies

C13 Application Fee

If your institution has waived its application fee for the Fall 2024 admission cycle please select no.



If you have an application fee and an on-line application option, please indicate policy for students who apply on-line:

	Same fee Free Beduced			
	Reduced	Yes	No	
	Can on-line application fee be waived for applicants with financial need?	100		
C14	Application closing date	Yes	No	
	Does your institution have an application closing date?			
	Date Application closing date (fall) Priority Date			
	· · · · · · · · · · · · · · · · · · ·		Yes	No
C15	Are first-time, first-year students accepted for terms fall?	s other than the		

C16 Notification to applicants of admission decision sent (fill in one only)

On a rolling basis beginning (date):	
By (date):	
Other:	

C17 Reply policy for admitted applicants (fill in one only)

No set date	Must reply by (date):	
Must reply by May 1st or within weeks if notified thereafter	No set date	-
	Must reply by May 1st or within	weeks if notified thereafter
Other:	Other:	

Deadline for housing deposit (MMDD): Amount of housing deposit:

Refundable if student does not enroll?

Yes, in full
Yes, in part
No

C18 Deferred admission

Does your institution allow students to postpone enrollment after admission?

If yes, maximum period of postponement:

C19 Early admission of high school students

Does your institution allow high school students to enroll as full-time, first-time, first-year students one year or more before high school graduation?



No

Yes

C20 Common Application: Question removed from CDS. (Initiated during 2006-2007 cycle)

C21-C22: Early Decision and Early Action Plans

C21 Early Decision

Does your institution offer an early decision plan (an admission plan that permits students to apply and be notified of an admission decision well in advance of the regular notification date and that asks students to commit to attending if accepted) for first-time, first-year applicants for fall enrollment?

If "yes," please complete the following: First or only early decision plan closing date


First or only early decision plan notification date

Other early decision plan closing date

Other early decision plan notification date

For the Fall 2022 entering class:

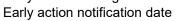
Number of early decision applications received by your institution Number of applicants admitted under early decision plan Please provide significant details about your early decision plan:




C22 Early action

Do you have a nonbinding early action plan whereby students are notified of an admission decision well in advance of the regular notification date but do not have to commit to attending your college?

If "yes," please complete the following: Early action closing date





	Yes	No
Is your early action plan a "restrictive" plan under which you limit students from applying to other early plans?		

Common Data Set 2021-2022

Common Data Set 2021-2022

D. TRANSFER ADMISSION

D1-D2: Fall Applicants

- Yes No D1 Does your institution enroll transfer students? (If no, please х skip to Section E) If yes, may transfer students earn advanced standing credit by transferring credits earned from course work х completed at other colleges/universities?
- D2 Provide the number of students who applied, were admitted, and enrolled as degree-seeking transfer students in Fall 2022.

If your institution collects and reports non-binary gender data, please use the "Another Gender" category.


	Applicants	Admitted	Enrolled
Men	35	35	8
Women	71	71	13
Another Gender			
Total	106	106	21

D3-D11: Application for Admission

D3 Indicate terms for which transfers may enroll:

	-
Х	Fall
	Winter
Х	Spring
Х	Summer

Must a transfer applicant have a minimum number of D4 credits completed or else must apply as an entering firstyear student? If yes, what is the minimum number of credits and the unit



of measure?

D5 Indicate all items required of transfer students to apply for admission:

	Required of All	Recommended of All	Recommended of Some	Required of Some	Not Required
High school transcript	х				
College transcript(s)					Х
Essay or personal					х
Interview					Х
Standardized test scores					Х
Statement of good standing from prior					х

- If a minimum high school grade point average is required D6 of transfer applicants, specify (on a 4.0 scale):
- D7 If a minimum college grade point average is required of transfer applicants, specify (on a 4.0 scale):
- D8 List any other application requirements specific to transfer applicants:
- D9 List application priority, closing, notification, and candidate reply dates for transfer students. If applications are reviewed on a continuous or rolling basis, place a check mark in the "Rolling admission" column.

D9		Priority Date	Closing Date	Notification Date	Reply Date	Koning
D9	Fall					Х
D9	Winter					
D9	Spring					Х
D9	Summer					Х

D10 Does an open admission policy, if reported, apply to transfer students?



D11 Describe additional requirements for transfer admission, if applicable:

D12	D12-D17: Transfer Credit Policies Report the lowest grade earned for any course that may be transferred for credit:		
D13	Maximum number of credits or courses that may be	Number 45	Unit Type credits
D14	transferred from a two-year institution: Maximum number of credits or courses that may be	Number	Unit Type
014	transferred from a four-year institution:	45	credits
D15	Minimum number of credits that transfers must complete at your institution to earn an associate degree:	15.00	
D16	Minimum number of credits that transfers must complete at your institution to earn a bachelor's degree:		
D17	Describe other transfer credit policies:		

D18-D22: Military Service Transfer Credit Policies

D18 Does your institution accept the following military/veteran transfer credits:

		Yes	No
	American Council on Education (ACE) College Level Examination Program (CLEP) DANTES Subject Standardized Tests (DSST)		
D19	Maximum number of credits or courses that may be transferred based on military education evaluated by the	Number	Unit Type
D20	American Council on Education (ACE): Maximum number of credits or courses that may be transferred	Number	Unit Type
	based on Department of Defense supported prior learning assessments (College Level Examination Program (CLEP) or DANTES Subject Standardized Tests (DSST)):		
D24		Yes	No
D21	Are the military/veteran credit transfer policies published on your website?		
	If yes, please provide the URL where the policy can be locat	ed:	

D22 Describe other military/veteran transfer credit policies unique to your institution:

E. ACADEMIC OFFERINGS AND POLICIES

E1 Special study options: Identify those programs available at your institution. Refer to the glossary for definitions.

	Accelerated program
	Comprehensive transition and postsecondary program for students with intellectual disabilities
	Cross-registration
Х	Distance learning
	Double major
Х	Dual enrollment
Х	English as a Second Language (ESL)
	Exchange student program (domestic)
	External degree program
	Honors Program
	Independent study
Х	Internships
	Liberal arts/career combination
	Student-designed major
	Study abroad
	Teacher certification program
	Undergraduate Research
	Weekend college
	Other (specify):
	-

E2 Has been removed from the CDS.

E3 Areas in which all or most students are required to complete some course

	work prior to graduation:
	Arts/fine arts
	Computer literacy
Х	English (including composition)
	Foreign languages
	History
	Physical Education
	Humanities
	Intensive writing
Х	Mathematics
	Philosophy
	Sciences (biological or physical)
	Social science
	Other (describe):

F. STUDENT LIFE

F1 Percentages of first-time, first-year degree-seeking students and degree-seeking undergraduates enrolled in Fall 2022 who fit the following categories:

	First-time, first- year students	Undergraduate s
Percent who are from out of state (exclude international/nonresidents from the numerator and denominator)	29%	28%
Percent of men who join fraternities	0%	0%
Percent of women who join sororities	0%	0%
Percent who live in college-owned, -operated, or - affiliated housing		
Percent who live off campus or commute		
Percent of students age 25 and older	9%	16%
Average age of full-time students	19	19
Average age of all students (full- and part-time)	19	20

F2 Activities offered. Identify those programs available at your institution.

	Campus Ministries
	Choral groups
	Concert band
	Dance
	Drama/theater
Х	International Student Organization
	Jazz band
	Literary magazine
	Marching band
	Model UN
	Music ensembles
	Musical theater
	Opera
	Pep band
	Radio station
Х	Student government
	Student newspaper
	Student-run film society
	Symphony orchestra
	Television station
	Yearbook

F3 ROTC (program offered in cooperation with Reserve Officers' Training Corps)

	Marine Option (for Naval ROTC)	On Campus	At Cooperating Institution	Name of Cooperating
Army ROTC is offered:				
Naval ROTC is offered:				
Air Force ROTC is offered:				

F4 Housing: Check all types of college-owned, -operated, or -affiliated housing available for undergraduates at your institution.

Х	Coed dorms
Х	Men's dorms
Х	Women's dorms
	Apartments for married students
	Apartments for single students
	Special housing for disabled students
	Special housing for international students
	Fraternity/sorority housing
	Cooperative housing
	Theme housing
	Wellness housing
	Living Learning Communities
	Other housing options (specify):

G. ANNUAL EXPENSES

G0 Please provide the URL of your institution's net price calculator:

https://lamarcc.edu/admission/paying-for-college/net-price-calculator/

Provide 2023-2024 academic year costs of attendance for the following categories that are applicable to your institution.

x Check here if your institution's 2023-2024 academic year costs of attendance are not available at this time and provide an approximate date (i.e., month/day) when your institution's final 2023-2024 academic year costs of attendance will be available:

G1 Undergraduate full-time tuition, required fees, room and board

List the typical tuition, required fees, and room and board for a full-time undergraduate student for the **FULL 2023-2024** academic year. (30 semester hours or 45 quarter hours for institutions that derive annual tuition by multiplying credit hour cost by number of credits).

- A full academic year refers to the period of time generally extending from September to June; usually equated to two semesters, two trimesters, three quarters, or the period covered by a four-one-four plan.
- Room and board is defined as double occupancy and 19 meals per week or the maximum meal plan.
- **Required fees** include only charges that all full-time students must pay that are **not** included in tuition (e.g., registration, health, or activity fees.)
- Do not include optional fees (e.g., parking, laboratory use).

	First-Year	Undergraduates
PRIVATE INSTITUTIONS		
Tuition:		
PUBLIC INSTITUTIONS		
Tuition: In-district		
Tuition: In-state (out-of-district):	\$3,754	\$3,754
Tuition: Out-of-state:	\$6,258	\$6,258
Tuition: Non-resident	\$6,258	\$6,258
FOR ALL INSTITUTIONS		
Required Fees	\$462	\$462
Room and Board (on-campus):	\$7,510	\$7,510
Room Only (on-campus):	\$2,440	\$2,440
Board Only (on-campus meal plan):	\$5,070	\$5,070

Comprehensive tuition and room and board fee (if your college cannot provide separate tuition and room and board fees):

Other:

G

 G2
 Number of credits per term a student can take for the stated full-time tuition.
 Minimum
 Maximum

Yes

х

No

Х

- **G3** Do tuition and fees vary by year of study (e.g., sophomore, junior, senior)?
- **G4** Do tuition and fees vary by undergraduate instructional program?

If yes, what percentage of full-time undergraduates pay more than the tuition and fees reported in G1?

G5 Provide the estimated expenses for a typical full-time undergraduate student:

	Residents	Commuters (living at home)	Commuters (not living at home)
Books and supplies:	\$1,460	\$1,460	\$1,460
Room only:			
Board only:			
Room and board total*			\$7,510
Transportation:		\$1,665	\$1,665
Other expenses:		\$4,635	\$4,635

* If your college cannot provide separate room and board figures for commuters not living at home

\$156.40
\$260.75
\$260.75

G6 Undergraduate per-credit-hour charges (tuition only):

H. FINANCIAL AID

Please refer to the following financial aid definitions when completing Section H.

Awarded aid: The dollar amounts offered to financial aid applicants.

Financial aid applicant: Any applicant who submits any one of the institutionally required financial aid applications/forms, such as the FAFSA.

Indebtedness: Aggregate dollar amount borrowed through any loan program (federal, state, subsidized, unsubsidized, private, etc.; excluding parent loans) while the student was enrolled at an institution. Student loans co-signed by a parent are assumed to be the responsibility of the student and **should** be included.

Institutional scholarships and grants: Endowed scholarships, annual gifts and tuition funded grants for which the institution determines the recipient.

Financial need: As determined by your institution using the federal methodology and/or your institution's own standards.

Need-based aid: College-funded or college-administered award from institutional, state, federal, or other sources for which a student must have financial need to qualify. This includes both institutional and non-institutional student aid (grants, jobs, and loans).

Need-based scholarship or grant aid: Scholarships and grants from institutional, state, federal, or other sources for which a student must have financial need to qualify.

Need-based self-help aid: Loans and jobs from institutional, state, federal, or other sources for which a student must demonstrate financial need to qualify.

Non-need-based scholarship or grant aid: Scholarships and grants, gifts, or merit-based aid from institutional, state, federal, or other sources (including unrestricted funds or gifts and endowment income) awarded solely on the basis of academic achievement, merit, or any other non-need-based reason. When reporting questions H1 and H2, non-need-based aid that is used to meet need should be counted as need-based aid.

Note: Suggested order of precedence for counting non-need money as need-based:

- 1. Non-need institutional grants
- 2. Non-need tuition waivers
- 7. Non-need student loans

6. Non-need outside grants

- 3. Non-need athletic awards
- 8. Non-need parent loans9. Non-need work
- 4. Non-need federal grants5. Non-need state grants

Non-need-based self-help aid: Loans and jobs from institutional, state, or other sources for which a student need not demonstrate financial need to qualify.

Private student loans: A nonfederal loan made by a lender such as a bank, credit union or private lender used to pay for up to the annual cost of education, less any financial aid received.

External scholarships and grants: Scholarships and grants received from outside (private) sources that students bring with them (e.g., Kiwanis, National Merit scholarships). The institution may process paperwork to receive the dollars, but it has no role in determining the recipient or the dollar amount **Work study and employment:** Federal and state work study aid, and any employment packaged by your institution in financial aid awards.

DO NOT INCLUDE ANY AID RELATED TO THE CARES ACT OR UNIQUE THE COVID-19 PANDEMIC

Aid Awarded to Enrolled Undergraduates

H1 Enter total dollar amounts awarded to enrolled full-time and less than full-time degree-seeking undergraduates (using the same cohort reported in CDS Question B1, "total degree-seeking" undergraduates) in the following categories.

- If the data being reported are final figures for the 2021-2022 academic year (see the next item below), use the 2021-2022 academic year's CDS Question B1 cohort.
- Include aid awarded to international students (i.e., those not qualifying for federal aid).
- Aid that is non-need-based but that was used to meet need should be reported in the need-based aid column.

• For a suggested order of precedence in assigning categories of aid to cover need, see the entry for "non-

• Do NOT include any aid related to the CARES Act or unique to the COVID-19 pandemic.

Indicate the academic year for which data are reported for **items H1**, **H2**, **H2A**, and **H6** below:

2022-2023	2021-2022 Final

Which needs-analysis methodology does your institution use in awarding institutional aid? (Formerly H3)

Federal methodology (FM)

Institutional methodology (IM)

Both FM and IM

	Need-based	Non-need-
Scholarships/Grants		
Federal		
State all states, not only the state in which your institution is located		
Institutional: Endowed scholarships, annual gifts and tuition funded grants, awarded by the college, excluding athletic aid and tuition		
waivers (which are reported below).		
Scholarships/grants from external sources (e.g. Kiwanis, National		
Merit) not awarded by the college		
Total Scholarships/Grants	\$0	\$0
Self-Help		
Student loans from all sources (excluding parent loans)		
Federal Work-Study		
State and other (e.g., institutional) work-study/employment (Note:		
Excludes Federal Work-Study captured above.)		
Total Self-Help	\$0	\$0
Parent Loans		
Tuition Waivers		
Note: Reporting is optional. Report tuition waivers in this row if you		
choose to report them. Do not report tuition waivers elsewhere.		
Athletic Awards		

H2 Number of Enrolled Students Awarded Aid: List the number of degree-seeking full-time and less-thanfull-time undergraduates who applied for and were awarded financial aid from any source.

- Aid that is non-need-based but that was used to meet need should be counted as needbased aid.
- Numbers should reflect the cohort awarded the dollars reported in H1.
- In the chart below, students may be counted in more than one row, and full-time, first-time, first-year students should also be counted as full-time undergraduates.

• Do NOT include any aid related to the CARES Act or unique to the COVID-19 pandemic.

		Full-time First-time First-year	Full-time Undergrad (Incl. Fresh)	Less Than Full-time Undergrad
Α	Number of degree-seeking undergraduate students			
в	(CDS Item B1 if reporting on Fall 2022 cohort) Number of students in line a who applied for need-based financial aid			
С	Number of students in line b who were determined to have financial need			
D	Number of students in line c who were awarded any financial aid			
Е	Number of students in line d who were awarded any need-based scholarship or grant aid			
F	Number of students in line d who were awarded any need-based self-help aid			
G	Number of students in line d who were awarded any non- need-based scholarship or grant aid			
н	Number of students in line d whose need was fully met (<u>exclude PLUS loans, unsubsidized loans, and private</u> <u>alternative loans</u>)			
1	On average, the percentage of need that was met of students who were awarded any need-based aid. Exclude any aid that was awarded in excess of need as well as any resources that were awarded to replace EFC (PLUS loans, unsubsidized loans, and private alternative loans)			

J	The average financial aid package of those in line d . Exclude any resources that were awarded to replace EFC <u>(PLUS loans, unsubsidized loans, and private</u> <u>alternative loans)</u>		
к	Average need-based scholarship and grant award of those in line e		
L	Average need-based self-help award (<u>excluding PLUS</u> <u>loans, unsubsidized loans, and private alternative loans</u>) of those in line f		
М	Average need-based loan (<u>excluding PLUS loans,</u> <u>unsubsidized loans, and private alternative loans</u>) of those in line f who were awarded a need-based loan		

H2A Number of Enrolled Students Awarded Non-need-based Scholarships and Grants: List the number of degree-seeking full-time and less-than-full-time undergraduates who had no financial need and who were awarded institutional non-need-based scholarship or grant aid.

• Numbers should reflect the cohort awarded the dollars reported in H1.

• In the chart below, students may be counted in more than one row, and full-time, first-time, first-year students should also be

• Do NOT include any aid related to the CARES Act or unique to the COVID-19 pandemic.

		Full-time First-time First-year	Full-time Undergrad (Incl. Fresh.)	Less Than Full-time Undergrad
Ν	Number of students in line a who had no financial need and who were awarded institutional non-need-based scholarship or grant aid (exclude those who were awarded athletic awards and tuition benefits)			
0	Average dollar amount of institutional non-need-based scholarship and grant aid awarded to students in line n			
Ρ	Number of students in line a who were awarded an institutional non-need-based athletic scholarship or grant			
Q	Average dollar amount of institutional non-need-based athletic scholarships and grants awarded to students in line p			


Note: These are the graduates and loan types to include and exclude in order to fill out CDS H4 and H5.

Include:

- 2022 undergraduate class: all students who started at your institution as first-time students and received a bachelor's degree between July 1, 2021 and June 30, 2022.
- Only loans made to students who borrowed while enrolled at your institution.
- Co-signed loans.

Exclude

- Students who transferred in.
- Money borrowed at other institutions.
- Parent loans
- Students who did not graduate or who graduated with another degree or certificate (but no bachelor's degree).
- Any aid related to the CARE Act or unique the COVID-19 pandemic.
- H4 Provide the number of students in the 2022 undergraduate class who started at your institution as first-time students and received a bachelor's degree between July 1, 2021 and June 30, 2022. Exclude students who transferred into your institution.



H5. Number and percent of students in class (defined in H4 above) borrowing from federal, non-federal, and any loan sources, and the average (or mean) amount borrowed.

• The "Average per-undergraduate-borrower cumulative principal borrowed," is designed to provide better information about student borrowing from federal and nonfederal (institutional, state, commercial) sources.

The numbers, percentages, and averages for each row should be based only on the loan source specified for ٠ the particular row. For example, the federal loans average (row b) should only be the cumulative average of federal loans and the private loans average (row e) should only be the cumulative average of private loans.

Source/Type of Loan		Number in the class (defined in H4 above) who borrowed from the types of loans specified in the first column	Percent of the class (defined above) who borrowed from the types of loans specified in the first column (nearest 1%)	Average per- undergraduate- borrower cumulative principal borrowed from the types of loans specified in the first column (nearest \$1)
A	Any loan program: Federal Perkins, Federal Stafford Subsidized and Unsubsidized, institutional, state, private loans that your institution is aware of, etc. Include both Federal Direct Student Loans and Federal Family Education Loans.			
В	Federal loan programs: Federal Perkins, Federal Stafford Subsidized and Unsubsidized. Include both Federal Direct Student Loans and Federal Family Education Loans.			
С	Institutional loan programs.			
D	State loan programs.			
E	Private student loans made by a bank or lender.			

Aid to Undergraduate Degree-seeking Nonresidents

Report numbers and dollar amounts for the same academic year checked in item H1 •

Indicate your institution's policy regarding institutional scholarship and grant aid for undergraduate degree-H6 seeking nonresidents:

Institutional need-based scholarship or grant aid is available
Institutional non-need-based scholarship or grant aid is available
Institutional scholarship or grant aid is not available
If institutional financial aid is available for undergraduate degree-seeking nonresidents, provide the number of undergraduate degree-seeking nonresidents who were awarded need-based or non-need-based aid:
Average dollar amount of institutional financial aid awarded to undergraduate degree- seeking nonresidents:

Total dollar amount of institutional financial aid awarded to undergraduate degreeseeking nonresidents:

Check off all financial aid forms nonresident first-year financial aid applicants must submit: H7

Institution's own financial aid form
CSS/Financial Aid PROFILE
International Student's Financial Aid Application
International Student's Certification of Finances
Other (specify):

Process for First-Year Students

Check off all financial aid forms domestic first-year financial aid applicants must submit: H8

FAFSA
Institution's own financial aid form
CSS/Financial Aid PROFILE
State aid form
Noncustodial PROFILE
Business/Farm Supplement
Other (specify):

H9 Indicate filing dates for first-year students:

Priority date for filing required financial aid forms:

Deadline for filing required financial aid forms:

No deadline for filing required forms (applications processed on a rolling basis)

H10 Indicate notification dates for first-year students (answer a or b):

a) Students notified on or about (date):

b) Students notified on a rolling basis: Yes No If yes, starting date:

H11 Indicate reply dates:

indicate ropiy	<u>uutoo.</u>	
Students mus	t reply by (date):	
or within	weeks of notification.	

Types of Aid Available

Please check off all types of aid available to undergraduates at your institution:

H12 Loans

Direct Subsidized Stafford Loans
Direct Unsubsidized Stafford Loans
Direct PLUS Loans
Federal Perkins Loans
Federal Nursing Loans
State Loans
College/university loans from institutional funds
Other (specify):

H13 Need Based Scholarships and Grants

Federal Pell
SEOG
State scholarships/grants
Private scholarships
College/university scholarship or grant aid from institutional funds
United Negro College Fund
Federal Nursing Scholarship
Other (specify):

H14 Check off criteria used in awarding institutional aid. Check all that apply.

	Non-Need Based	Need-Based
Academics		
Alumni affiliation		
Art		
Athletics		
Job skills		
ROTC		

Leadership	
Minority status	
Music/drama	
Religious affiliation	
State/district residency	

H15 If your institution has recently implemented any major financial aid policy, program, or initiative to make your institution more affordable to incoming students such as replacing loans with grants, or waiving costs for families below a certain income level please provide details below:

Are these policies related to the COVID-19 pandemic?



I. INSTRUCTIONAL FACULTY AND CLASS SIZE

I-1. Please report the number of instructional faculty members in each category for Fall 2022. Include faculty who are on your institution's payroll on the census date your institution uses for IPEDS/AAUP.

The following definition of full-time instructional faculty is used by the American Association of University Professors (AAUP) in its annual Faculty Compensation Survey (the part time definitions are not used by AAUP). Instructional Faculty is defined as those members of the instructional-research staff whose major regular assignment is instruction, including those with released time for research. Use the chart below to determine inclusions and exclusions:

1		Full-time	Part-time
		Full-lime	Fart-time
А	Instructional faculty in preclinical and clinical medicine, faculty who are not paid (e.g., those who donate their services or are in the military), or research-only faculty, post-doctoral fellows, or pre-doctoral fellows	Exclude	Include only if they teach one or more non- clinical credit courses
в	Administrative officers with titles such as dean of students, librarian, registrar, coach, and the like, even though they may devote part of their time to classroom instruction and may have faculty status	Exclude	Include if they teach one or more non- clinical credit courses
С	Other administrators/staff who teach one or more non-clinical credit courses even though they do not have faculty status	Exclude	Include
D	Undergraduate or graduate students who assist in the instruction of courses, but have titles such as teaching assistant, teaching fellow, and the like	Exclude	Exclude
Е	Faculty on sabbatical or leave with pay	Include	Exclude
F	Faculty on leave without pay	Exclude	Exclude
G	Replacement faculty for faculty on sabbatical leave or leave with pay	Exclude	Include

Full-time instructional faculty: faculty employed on a full-time basis for instruction (including those with released time for research)

Part-time instructional faculty: Adjuncts and other instructors being paid solely for part-time classroom instruction. Also includes full-time faculty teaching less than two semesters, three quarters, two trimesters, or two four-month sessions. Employees who are not considered full-time instruction faculty but who teach one or more non-clinical credit courses may be counted as part-time faculty.

Minority faculty: includes faculty who designate themselves as Black, non-Hispanic; American Indian or Alaska Native; Asian, Native Hawaiian or other Pacific Islander, or Hispanic.

Doctorate: includes such degrees as Doctor of Philosophy, Doctor of Education, Doctor of Juridical Science, and Doctor of Public Health in any field such as arts, sciences, education, engineering, business, and public administration. Also includes terminal degrees formerly designated as "first professional," including dentistry (DDS or DMD), medicine (MD), optometry (OD), osteopathic medicine (DO), pharmacy (DPharm or BPharm), podiatric medicine (DPM), veterinary medicine (DVM), chiropractic (DC or DCM), or law (JD).

Terminal master's degree: a master's degree that is considered the highest degree in a field: example, M. Arch (in architecture) and MFA (master of fine arts in art or theater).

I-1.			Full-Time	Part-Time	Total
	Α	Total number of instructional faculty	25	20	45
	В	Total number who are members of minority groups	3	2	5
	С	Total number who are women	13	12	25
	D	Total number who are men	12	8	20
	Е	Total number who are nonresidents (international)	2		2
	F	Total number with doctorate, or other terminal degree			
	G	Total number whose highest degree is a master's but not a terminal master's			
	Н	Total number whose highest degree is a bachelor's			
	Ι	Total number whose highest degree is unknown or other (Note: Items f , g , h , and i must sum up to item a .)			
	J	Total number in stand-alone graduate/professional programs in which faculty teach virtually only graduate-level students			

I-2. Student to Faculty Ratio

Report the Fall 2022 ratio of full-time equivalent students (full-time plus 1/3 part time) to full-time equivalent instructional faculty (full time plus 1/3 part time). In the ratio calculations, exclude both faculty and students in stand-alone graduate or professional programs such as medicine, law, veterinary, dentistry, social work, business, or public health in which faculty teach virtually only graduate level students.

• Do not count undergraduate or graduate student teaching assistants as faculty.

Fall 2022 Student to Faculty ratio 15 to 1 (based on	465.3	students
--	-------	----------

and 31.7 faculty).

I-3. Undergraduate Class Size

In the table below, please use the following definitions to report information about the size of classes and class sections offered in the Fall 2022 term.

Please include classes that have been moved online in response to the COVID-19 pandemic.

Class Sections: A class section is an organized course offered for credit, identified by discipline and number, meeting at a stated time or times in a classroom or similar setting, and not a subsection such as a laboratory or discussion session. Undergraduate class sections are defined as any sections in which at least one degree-seeking undergraduate student is enrolled for credit. Exclude distance learning classes and noncredit classes and individual instruction such as dissertation or thesis research, music instruction, or one-to-one readings. Exclude students in independent study, co-operative programs, internships, foreign language taped tutor sessions, practicums, and all students in one-on-one classes. Each class section should be counted only once and should not be duplicated because of course catalog cross-listings.

Class Subsections: A class subsection includes any subsection of a course, such as laboratory, recitation, and discussion subsections that are supplementary in nature and are scheduled to meet separately from the lecture portion of the course. Undergraduate subsections are defined as any subsections of courses in which degree-seeking undergraduate students enrolled for credit. As above, exclude noncredit classes and individual instruction such as dissertation or thesis research, music instruction, or one-to-one readings. Each class subsection should be counted only once and should not be duplicated because of cross-listings.

Using the above definitions, please report for each of the following class-size intervals the number of *class sections* and *class subsections* offered in Fall 2022. For example, a lecture class with 800 students who met at another time in 40 separate labs with 20 students should be counted once in the "100+" column in the class section column and 40 times under the "20-29" column of the class subsections table.

Number of Class Sections with Undergraduates Enrolled

	2-9	10-19	20-29	30-39	40-49	50-99	100+	Total
CLASS SECTIONS	65	53	19	3	0	0	0	140
	2-9	10-19	20-29	30-39	40-49	50-99	100+	Total

Undergraduate Class Size (provide numbers)

J. Disciplinary areas of DEGREES CONFERRED

J1 Degrees conferred between July 1, 2021 and June 30, 2022

For each of the following discipline areas, provide the percentage of diplomas/certificates, associate, and bachelor's degrees awarded. To determine the percentage, use majors, not headcount (e.g., students with one degree but a double major will be represented twice). Calculate the percentage from your institution's IPEDS Completions by using the sum of 1st and 2nd majors for each CIP code as the numerator and the sum of the Grand Total by 1st Majors and the Grand Total by 2nd major as the denominator. If you prefer, you can compute the percentages using 1st majors only.

Category	Diploma/Certificates	Associate	Bachelor's	CIP 2020 Categories to Include
Agriculture	18.4%	12.9%		01
Natural resources and conservation				03
Architecture				04
Area, ethnic, and gender studies				05
Communication/journalism				09
Communication technologies				10
Computer and information sciences				11
Personal and culinary services	11.2%	5.2%		12
Education	2.0%			13
Engineering				14
Engineering technologies				15
Foreign languages, literatures, and linguistics				16
Family and consumer sciences				19
Law/legal studies				22
English				23
Liberal arts/general studies		63.8%		24
Library science				25
Biological/life sciences				26
Mathematics and statistics				27
Military science and military technologies				28 & 29
Interdisciplinary studies				30
Parks and recreation	1.0%			31
Philosophy and religious studies				38
Theology and religious vocations				39
Physical sciences				40
Science technologies				41
Psychology				42
Homeland Security, law enforcement, firefighting,				43
Public administration and social services				44
Social sciences				45
Construction trades	31.6%	3.4%		46
Mechanic and repair technologies				47
Precision production				48
Transportation and materials moving				49
Visual and performing arts				50
Health professions and related programs	33.7%	13.8%		51
Business/marketing	2.0%	0.9%		52
History				54
Other				
TOTAL (should = 100%)	100.0%	100.0%	0.00%	

98 116

Common Data Set Definitions

All definitions related to the financial aid section appear at the end of the Definitions document.

Items preceded by an asterisk (*) represent definitions agreed to among publishers which do not appear on the CDS document but may be present on individual publishers' surv

Additional guidance for some terms, particularly those common with the IPEDS survey, may be found here: https://surveys.nces.ed.gov/ipeds/public/glossary

*Academic advisement: Plan under which each student is assigned to a faculty member or a trained adviser, who, through regular meetings, helps the student plan and implement i Accelerated program: Completion of a college program of study in fewer than the usual number of years, most often by attending summer sessions and carrying extra courses duri Admitted student: Applicant who is offered admission to a degree-granting program at your institution.

*Adult student services: Admission assistance, support, orientation, and other services expressly for adults who have started college for the first time, or who are re-entering after a American Indian or Alaska Native: A person having origins in any of the original peoples of North and South America (including Central America) and maintaining tribal affiliati Applicant (first-time, first year): An individual who has fulfilled the institution's requirements to be considered for admission (including payment or waiving of the application fee Application fee: That amount of money that an institution charges for processing a student's application for acceptance. This amount is not creditable toward tuition and required f Asian: A person having origins in any of the original peoples of the Far East, Southeast Asia, or the Indian subcontinent, including, for example, Cambodia, China, India, Japan, Kc Associate degree: An award that normally requires at least two but less than four years of full-time equivalent college work.

Bachelor's degree: An award (baccalaureate or equivalent degree, as determined by the Secretary of the U.S. Department of Education) that normally requires at least four years bu Black or African American: A person having origins in any of the black racial groups of Africa.

Board (charges): Assume average cost for 19 meals per week or the maximum meal plan.

Books and supplies (costs): Average cost of books and supplies. Do not include unusual costs for special groups of students (e.g., engineering or art majors), unless they constitute Calendar system: The method by which an institution structures most of its courses for the academic year.

Campus Ministry: Religious student organizations (denominational or nondenominational) devoted to fostering religious life on college campuses. May also refer to Campus Crusa

*Career and placement services: A range of services, including (often) the following: coordination of visits of employers to campus; aptitude and vocational testing; interest inven Carnegie units: One year of study or the equivalent in a secondary school subject.

Certificate: See Postsecondary award, certificate, or diploma.

Class rank: The relative numerical position of a student in his or her graduating class, calculated by the high school on the basis of grade-point average, whether weighted or unwei College-preparatory program: Courses in academic subjects (English, history and social studies, foreign languages, mathematics, science, and the arts) that stress preparation for Common Application: The standard application form distributed by the National Association of Secondary School Principals for a large number of private colleges who are member *Community service program: Referral center for students wishing to perform volunteer work in the community or participate in volunteer activities coordinated by academic dep Commuter: A student who lives off campus in housing that is not owned by, operated by, or affiliated with the college. This category includes students who commute from home as Comprehensive transition and postsecondary program for students with intellectual disabilities: Programs designed to support postsecondary students with intellectual disabi Clock hour: A unit of measure that represents an hour of scheduled instruction given to students. Also referred to as contact hour.

Continuous basis (for program enrollment): A calendar system classification that is used by institutions that enroll students at any time during the academic year. For example, a Cooperative education program: A program that provides for alternate class attendance and employment in business, industry, or government.

Cooperative housing: College-owned, -operated, or -affiliated housing in which students share room and board expenses and participate in household chores to reduce living expen *Counseling service: Activities designed to assist students in making plans and decisions related to their education, career, or personal development.

Credit: Recognition of attendance or performance in an instructional activity (course or program) that can be applied by a recipient toward the requirements for a degree, diploma, c Credit course: A course that, if successfully completed, can be applied toward the number of courses required for achieving a degree, diploma, certificate, or other recognized posts Credit hour: A unit of measure representing an hour (50 minutes) of instruction over a 15-week period in a semester or trimester system or a 10-week period in a quarter system. It Cross-registration: A system whereby students enrolled at one institution may take courses at another institution without having to apply to the second institution.

Deferred admission: The practice of permitting admitted students to postpone enrollment, usually for a period of one academic term or one year.

Degree: An award conferred by a college, university, or other postsecondary education institution as official recognition for the successful completion of a program of studies. Degree-seeking students: Students enrolled in courses for credit who are recognized by the institution as seeking a degree or recognized postsecondary credential. At the undergrac Differs by program (calendar system): A calendar system classification that is used by institutions that have occupational/vocational programs of varying length. These schools m Diploma: See Postsecondary award, certificate, or diploma.

Distance learning: An option for earning course credit at off-campus locations via cable television, internet, satellite classes, videotapes, correspondence courses, or other means. Doctor's degree-research/scholarship: A Ph.D. or other doctor's degree that requires advanced work beyond the master's level, including the preparation and defense of a dissertar Doctor's degree-professional practice: A doctor's degree that is conferred upon completion of a program providing the knowledge and skills for the recognition, credential, or lice Doctor's degree-other: A doctor's degree that does not meet the definition of a doctor's degree - research/scholarship or a doctor's degree - professional practice. **Double major:** Program in which students may complete two undergraduate programs of study simultaneously.

Dual enrollment: A program through which high school students may enroll in college courses while still enrolled in high school. Students are not required to apply for admission t Early action plan: An admission plan that allows students to apply and be notified of an admission decision well in advance of the regular notification dates. If admitted, the candid Early admission: A policy under which students who have not completed high school are admitted and enroll full time in college, usually after completion of their junior year. Early decision plan: A plan that permits students to apply and be notified of an admission decision (and financial aid offer if applicable) well in advance of the regular notification English as a Second Language (ESL): A course of study designed specifically for students whose native language is not English.

Exchange student program-domestic: Any arrangement between a student and a college that permits study for a semester or more at another college in the United States without External degree program: A program of study in which students earn credits toward a degree through independent study, college courses, proficiency examinations, and personal (Extracurricular activities (as admission factor): Special consideration in the admissions process given for participation in both school and nonschool-related activities of interest First-time student: A student attending any institution for the first time at the level enrolled. Includes students enrolled in the fall term who attended a postsecondary institution for First-time, first-year student: A student attending any institution for the first time at the undergraduate level. Includes students enrolled in the fall term who attended college for th First-year student: A student who has completed less than the equivalent of 1 full year of undergraduate work; that is, less than 30 semester hours (in a 120-hour degree program) of the equivalent of 1 full year of undergraduate work; that is, less than 30 semester hours (in a 120-hour degree program) of the equivalent of 1 full year of undergraduate work; that is, less than 30 semester hours (in a 120-hour degree program) of the equivalent of 1 full year of undergraduate work; that is, less than 30 semester hours (in a 120-hour degree program) of the equivalent of 1 full year of undergraduate work; that is, less than 30 semester hours (in a 120-hour degree program) of the equivalent of 1 full year of undergraduate work; that is, less than 30 semester hours (in a 120-hour degree program) of the equivalent of 1 full year of undergraduate work; that is, less than 30 semester hours (in a 120-hour degree program) of the equivalent of 1 full year of undergraduate work; that is, less than 30 semester hours (in a 120-hour degree program) of the equivalent of 1 full year of undergraduate work; that is, less than 30 semester hours (in a 120-hour degree program) of 1 full year of undergraduate work; that is, less than 30 semester hours (in a 120-hour degree program) of 1 full year of undergraduate work; that is, less than 30 semester hours (in a 120-hour degree program) of 1 full year of undergraduate work; that is, less than 30 semester hours (in a 120-hour degree program) of 1 full year of undergraduate work; that is, less than 30 semester hours (in a 120-hour degree program) of 1 full year o New student orientation: Orientation addressing the academic, social, emotional, and intellectual issues involved in beginning college. May be a few hours or a few days in length Full-time student (undergraduate): A student enrolled for 12 or more semester credits, 12 or more quarter credits, or 24 or more clock hours a week each term.

Geographical residence (as admission factor): Special consideration in the admission process given to students from a particular region, state, or country of residence. Grade-point average (academic high school GPA): The sum of grade points a student has earned in secondary school divided by the number of courses taken. The most common Graduate student: A student who holds a bachelor's or equivalent, and is taking courses at the post-baccalaureate level.

*Health services: Free or low cost on-campus primary and preventive health care available to students.

High school diploma or recognized equivalent: A document certifying the successful completion of a prescribed secondary school program of studies, or the attainment of satisfa Hispanic or Latino: A person of Mexican, Puerto Rican, Cuban, South or Central American, or other Spanish culture or origin, regardless of race.

Honors program: Any special program for very able students offering the opportunity for educational enrichment, independent study, acceleration, or some combination of these. Independent study: Academic work chosen or designed by the student with the approval of the department concerned, under an instructor's supervision, and usually undertaken ou In-state tuition: The tuition charged by institutions to those students who meet the state's or institution's residency requirements.

International student: See Nonresident.

International student group: Student groups that facilitate cultural dialogue, support a diverse campus, assist international students in acclimation and creating a social network. Internship: Any short-term, supervised work experience usually related to a student's major field, for which the student earns academic credit. The work can be full- or part-time, o *Learning center: Center offering assistance through tutors, workshops, computer programs, or audiovisual equipment in reading, writing, math, and skills such as taking notes, ma

*Legal services: Free or low cost legal advice for a range of issues (personal and other).

Liberal arts/career combination: Program in which a student earns undergraduate degrees in two separate fields, one in a liberal arts major and the other in a professional or speci Living learning community: Residential programs that allow students to interact with students who share common interests. In addition to living together, students may also partic Master's degree: An award that requires the successful completion of a program of study of generally one or two full-time equivalent academic years of work beyond the bachelor's Minority affiliation (as admission factor): Special consideration in the admission process for members of designated racial/ethnic minority groups. *Minority student center: Center with programs, activities, and/or services intended to enhance the college experience of students of color.

Model United Nations: A simulation activity focusing on conflict resolution, globalization, and diplomacy. Assuming roles as foreign ambassadors and "delegates," students condu

Native Hawaiian or Other Pacific Islander: A person having origins in any of the original peoples of Hawaii, Guam, Samoa, or other Pacific Islands.

Nonresident: A person who is not a citizen or national of the United States and who is in this country on a visa or temporary basis and does not have the right to remain indefinitely ***On-campus day care:** Licensed day care for students' children (usually age 3 and up); usually for a fee.

Open admission: Admission policy under which virtually all secondary school graduates or students with GED equivalency diplomas are admitted without regard to academic recoi **Other expenses (costs):** Include average costs for clothing, laundry, entertainment, medical (if not a required fee), and furnishings.

Out-of-state tuition: The tuition charged by institutions to those students who do not meet the institution's or state's residency requirements.

Part-time student (undergraduate): A student enrolled for fewer than 12 credits per semester or quarter, or fewer than 24 clock hours a week each term.

Permanent Resident or other eligible non-citizen: A person who is not a citizen or national of the United States and who has been admitted as a legal immigrant for the purpose c ***Personal counseling**: One-on-one or group counseling with trained professionals for students who want to explore personal, educational, or vocational issues.

Post-baccalaureate certificate: An award that requires completion of an organized program of study requiring 18 credit hours beyond the bachelor's; designed for persons who hav Post-master's certificate: An award that requires completion of an organized program of study of 24 credit hours beyond the master's degree but does not meet the requirements o Postsecondary award, certificate, or diploma: Includes the following three IPEDS definitions for postsecondary awards, certificates, and diplomas of varying durations and credit

Less Than 1 Academic Year : Requires completion of an organized program of study at the postsecondary level (below the baccalaureate degree) in less than 1 academic year (2 se

At Least 1 But Less Than 2 Academic Years: Requires completion of an organized program of study at the postsecondary level (below the baccalaureate degree) in at least 1 but le

At Least 2 But Less Than 4 Academic Years: Requires completion of an organized program of study at the postsecondary level (below the baccalaureate degree) in at least 2 but le

Private institution: An educational institution controlled by a private individual(s) or by a nongovernmental agency, usually supported primarily by other than public funds, and op **Private for-profit institution:** A private institution in which the individual(s) or agency in control receives compensation, other than wages, rent, or other expenses for the assumpt **Private nonprofit institution:** A private institution in which the individual(s) or agency in control receives no compensation, other than wages, rent, or other expenses for the assumpt **Proprietary institution:** See **Private for-profit institution.**

Public institution: An educational institution whose programs and activities are operated by publicly elected or appointed school officials, and which is supported primarily by publ Quarter calendar system: A calendar system in which the academic year consists of three sessions called quarters of about 12 weeks each. The range may be from 10 to 15 weeks. Race/ethnicity: Category used to describe groups to which individuals belong, identify with, or belong in the eyes of the community. The categories do not denote scientific definiti Race/ethnicity unknown: Category used to classify students or employees whose race/ethnicity is not known and whom institutions are unable to place in one of the specified racia Recognized Postsecondary Credential: Includes both Title IV eligible degrees, certificates, and other recognized postsecondary credentials. Any credential that is received after cc Religious affiliation/commitment (as admission factor): Special consideration given in the admission process for affiliation with a certain church or faith/religion, commitment tc *Religious counseling: One-on-one or group counseling with trained professionals for students who want to explore religious problems or issues.

*Remedial services: Instructional courses designed for students deficient in the general competencies necessary for a regular postsecondary curriculum and educational setting.

Required fees: Fixed sum charged to students for items not covered by tuition and required of such a large proportion of all students that the student who does NOT pay is the exce **Room and board (charges)**—on campus: Assume double occupancy in institutional housing and 19 meals per week (or maximum meal plan).

Secondary school record (as admission factor): Information maintained by the secondary school that may include such things as the student's high school transcript, class rank, C Semester calendar system: A calendar system that consists of two semesters during the academic year with about 16 weeks for each semester of instruction. There may be an addit Student-designed major: A program of study based on individual interests, designed with the assistance of an adviser.

Study abroad: Any arrangement by which a student completes part of the college program studying in another country. Can be at a campus abroad or through a cooperative agreem ***Summer session:** A summer session is shorter than a regular semester and not considered part of the academic year. It is not the third term of an institution operating on a trimeste **Talent/ability (as admission factor):** Special consideration given to students with demonstrated talent/abilities in areas of interest to the institution (e.g., sports, the arts, languages **Teacher certification program:** Program designed to prepare students to meet the requirements for certification as teachers in elementary, middle/junior high, and secondary schore **Transfer applicant:** An individual who has fulfilled the institution's requirements to be considered for admission (including payment or waiving of the application fee, if any) and v

Transfer student: A student entering the institution for the first time but known to have previously attended a postsecondary institution at the same level (e.g., undergraduate). The Transportation (costs): Assume two round trips to student's hometown per year for students in institutional housing or daily travel to and from your institution for commuter stude Trimester calendar system: An academic year consisting of 3 terms of about 15 weeks each.

Tuition: Amount of money charged to students for instructional services. Tuition may be charged per term, per course, or per credit.

*Tutoring: May range from one-on-one tutoring in specific subjects to tutoring in an area such as math, reading, or writing. Most tutors are college students; at some colleges, they

Common Data Set 2019-2020

Unit: a standard of measurement representing hours of academic instruction (e.g., semester credit, quarter credit, clock hour).

Undergraduate: A student enrolled in a four- or five-year bachelor's degree program, an associate degree program, or a vocational or technical program below the baccalaureate. Undergraduate Research: Opportunities offered to undergraduate students to make original contributions in an academic discipline via the exploration of a specific research topic. *Veteran's counseling: Helps veterans and their dependents obtain benefits for their selected program and provides certifications to the Veteran's Administration. May also provid *Visually impaired: Any person whose sight loss is not correctable and is sufficiently severe as to adversely affect educational performance.

Volunteer work (as admission factor): Special consideration given to students for activity done on a volunteer basis (e.g., tutoring, hospital care, working with the elderly or disab Wait list: List of students who meet the admission requirements but will only be offered a place in the class if space becomes available.

Weekend college: A program that allows students to take a complete course of study and attend classes only on weekends.

White: A person having origins in any of the original peoples of Europe, the Middle East, or North Africa.

*Women's center: Center with programs, academic activities, and/or services intended to promote an understanding of the evolving roles of women.

Work experience (as admission factor): Special consideration given to students who have been employed prior to application, whether for relevance to major, demonstration of er

Financial Aid Definitions

External scholarships and grants: Scholarships and grants received from outside (private) sources that students bring with them (e.g., Kiwanis, National Merit scholarships). The

Financial aid applicant: Any applicant who submits any one of the institutionally required financial aid applications/forms, such as the FAFSA.

Indebtedness: Aggregate dollar amount borrowed through any loan program (federal, state, subsidized, unsubsidized, private, etc.; excluding parent loans) while the student was en

Institutional scholarships and grants: Endowed scholarships, annual gifts and tuition funded grants for which the institution determines the recipient.

Financial need: As determined by your institution using the federal methodology and/or your institution's own standards.

Need-based aid: College-funded or college-administered award from institutional, state, federal, or other sources for which a student must have financial need to qualify. This inclu

Need-based scholarship or grant aid: Scholarships and grants from institutional, state, federal, or other sources for which a student must have financial need to qualify.

Need-based self-help aid: Loans and jobs from institutional, state, federal, or other sources for which a student must demonstrate financial need to qualify.

Non-need-based scholarship or grant aid: Scholarships and grants, gifts, or merit-based aid from institutional, state, federal, or other sources (including unrestricted funds or gifts

Note: Suggested order of precedence for counting non-need money as need-based:

- 1. Non-need institutional grants
- 2. Non-need tuition waivers
- 3. Non-need athletic awards
- 4. Non-need federal grants
- 5. Non-need state grants
- 6. Non-need outside grants
- 7. Non-need student loans
- 8. Non-need parent loans
- 9. Non-need work

Non-need-based self-help aid: Loans and jobs from institutional, state, or other sources for which a student need not demonstrate financial need to qualify.

Work study and employment: Federal and state work study aid, and any employment packaged by your institution in financial aid awards.

T

<u> </u>	

T

1

<u> </u>	

T

T

<u> </u>	

T

It not more than five years of full-time equivalent college-level work. This includes ALL bachelor's degrees conferred in a five-year cooperative (work-study plan) program. (A c

stories, personal counseling; help in resume writing, interviewing, launching the job search; listings for those students desiring employment and those seeking permanent position

1ay enroll students at specific times depending on the program desired. For example, a school might offer a two-month program in January, March, May, September, and Novemb

tion based on original research, or the planning and execution of an original project demonstrating substantial artistic or scholarly achievement. Some examples of this type of de nse required for professional practice. The degree is awarded after a period of study such that the total time to the degree, including both pre-professional and professional prepa

date. Applicants agree to accept an offer of admission and, if admitted, to withdraw their applications from other colleges. There are three possible decisions for early decision ar

system of assigning numbers to grades counts four points for an A, three points for a B, two points for a C, one point for a D, and no points for an E or F. Unweighted GPA's as

of obtaining permanent resident status (and who holds either a registration card [Form I-551 or I-151], a Temporary Resident Card [Form I-688], or an Arrival-Departure Record

ompletion of a program that is eligible for Title IV federal student aid. Credentials that are awarded to recognize an individual's attainment of measurable technical or industry/oc

r system or the fourth term of an institution operating on a quarter calendar system. The institution may have 2 or more sessions occurring in the summer months. Some schools,

and endowment income) awarded solely on the basis of academic achievement, merit, or any other non-need-based reason. When reporting questions H1 and H2, non-need-based

xooperative plan provides for alternate class attendance and employment in business, industry, or government; thus, it allows students to combine actual work experience with

ration, equals at least six full-time equivalent academic years. Some of these degrees were formerly classified as "first-professional" and may include: Chiropractic (D.C. or E

[Form I-94] with a notation that conveys legal immigrant status, such as Section 207 Refugee, Section 208 Asylee, Conditional Entrant Parolee or Cuban-Haitian).

cupational skills necessary to obtain employment or advance within an industry occupation. (Generally based on standards developed or endorsed by employers or industry a

).C.M.); Dentistry (D.D.S. or D.M.D.); Law (L.L.B. or J.D.); Medicine (M.D.); Optometry (O.D.); Osteopathic Medicine (D.O); Pharmacy (Pharm.D.); Podiatry (D.P.M., Pod.D., 1

D.P.); or, Veterinary Medicine (D.V.M.), and others, as designated by the awarding institution.