(7) Conservation Board; Distribution to Soil Conservation Districts

	FY 2007-08	3	FY 2008-09		FY 2009-10		FY 2009-10		FY 2010-11	1
	Actuals	FTE	Actuals	FTE	Appropriated	FTE	Estimate	FTE	Request	FTE
B 09-259, SB 07-239, HB 08-1	1375, Prior Year App	propriation	(Long Bill)							
Total Funds	\$391,714	0.0	\$391,714	0.0	\$191,714	0.0	\$191,714	0.0	\$191,714	0.0
General Fund	\$391,714	0.0	\$391,714	0.0	\$191,714		\$191,714		\$191,714	
General Fund Exempt	\$0		\$0		\$0		\$0		\$0	
Cash Funds	\$0	0.0	\$0	0.0	\$0		\$0		\$0	
Cash Funds Exempt /										
Reappropriated Funds	\$0		\$0		\$0		\$0		\$0	
Federal Funds	\$0	0.0	\$0	0.0	\$0		\$0		\$0	

Total Appropriation

Total Funds	\$391,714	0.0	\$391,714	0.0	\$191,714	0.0	\$191,714	0.0	\$191,714	0.0
General Fund	\$391,714		\$391,714		\$191,714		\$191,714		\$191,714	
General Fund Exempt	\$0		\$0		\$0		\$0		\$0	
Cash Funds	\$0		\$0		\$0		\$0		\$0	
Cash Funds Exempt /										
Reappropriated Funds	\$0		\$0		\$0		\$0		\$0	
Federal Funds	\$0		\$0		\$0		\$0		\$0	

Request Year Base and Other Adjustments (see Reconciliation for details)

Total Funds	N/A	\$0	0.0							
General Fund	N/A		N/A		N/A		N/A		\$0	
General Fund Exempt	N/A		N/A		N/A		N/A		\$0	
Cash Funds	N/A		N/A		N/A		N/A		\$0	
Cash Funds Exempt /										
Reappropriated Funds	N/A		N/A		N/A		N/A		\$0	
Federal Funds	N/A		N/A		N/A		N/A		\$0	

Total Spending Authority / Request

Total Funds	\$391,714	0.0	\$391,714	0.0	\$191,714	0.0	\$191,714	0.0	\$191,714	0.0
General Fund	\$391,714		\$391,714		\$191,714		\$191,714		\$191,714	
General Fund Exempt	\$0		\$0		\$0		\$0		\$0	
Cash Funds	\$0		\$0		\$0		\$0		\$0	

(7) Conservation Board; Distribution to Soil Conservation Districts

	FY 2007-08			FY 2008-09		FY 2009-10		FY 2009-10		FY 2010-11	
-	Actuals	FTE	-	Actuals	FTE	Appropriated	FTE	 Estimate	FTE	 Request	FTE
Cash Funds Exempt /										•	
Reappropriated Funds	\$0			\$0		\$0		\$0		\$0	
Federal Funds	\$0			\$0		\$0		\$0		\$0	
Expenditures											
Total Funds	\$391,714	0.0		\$391,714	0.0	N/A	N/A	N/A	N/A	N/A	N/A
General Fund	\$391,714			\$391,714		N/A		N/A		N/A	
General Fund Exempt	\$0			\$0		N/A		N/A		N/A	
Cash Funds	\$0			\$0		N/A		N/A		N/A	
Cash Funds Exempt /											
Reappropriated Funds	\$0			\$0		N/A		N/A		N/A	
Federal Funds	\$0			\$0		N/A		N/A		N/A	
Under/(Over) Expenditures Total Funds	\$0	0.0		\$0	0.0	N/A	N/A	N/A	N/A	N/A	N/A
General Fund	\$0	010		\$0		N/A		N/A		N/A	
General Fund Exempt	\$0			\$0		N/A		N/A		N/A	
Cash Funds	\$0			\$0		N/A		N/A		N/A	
Cash Funds Exempt /											
Reappropriated Funds	\$0			\$0		N/A		N/A		N/A	
Federal Funds	\$0			\$0		N/A		N/A		N/A	

(1) Commissioner's Office and Administrative Services; Personal Services

\$119,352

\$0

	FY 2007-08	3	FY 2008-09	9	FY 2009-10		FY 2009-10		FY 2010-11	i
	Actuals	FTE	Actuals	FTE	Appropriated	FTE	Estimate	FTE	Request	FTE
SB 09-259, SB 07-239, HB 08-1	375. Prior Year App	ropriation	(Long Bill)							
Total Funds	\$1,572,971	19.7	\$1,629,112	18.7	\$1,715,866	18.7	\$1,715,866	18.7	\$1,715,866	18.7
General Fund	\$978,219	19.7	\$759,777	18.7	\$640,260	18.7	\$640,260	18.7	\$640,260	18.7
General Fund Exempt	\$0		\$0		\$0		\$0		\$0	
Cash Funds	\$134,521		\$0		\$0		\$0		\$0	
Cash Funds Exempt /										
Reappropriated Funds	\$460,231		\$869,335		\$1,075,606		\$1,075,606		\$1,075,606	
Federal Funds	\$0		\$0		\$0		\$0		\$0	
Total Funds General Fund	\$0 \$0	0.0	(\$88,514) (\$239,485)	0.0	N/A N/A	N/A	N/A N/A	N/A	N/A N/A	
		0.0						1 1/7 1	1	
General Fund Exempt	\$0		\$0		N/A		N/A		N/A	
Cash Funds	\$0		\$0		N/A		N/A		N/A	
Cash Funds Exempt / Reappropriated Funds	\$0		\$150,971		\$0		\$0		N/A	
Federal Funds	\$0		\$0				\$0 N/A		N/A	
	ψυ		ψυ		IN/A		IN/A		IN/A	
HB 07-1198(ICS Cash Fund/GF	.)									
Total Funds	\$0	0.0	\$0	0.0	\$0	0.0	\$0	0.0	N/A	N/.
General Fund	(\$119,352)		\$0		\$0		\$0		N/A	
General Fund Exempt	\$0		\$0		\$0		\$0		N/A	
Cash Funds	\$0		\$0		\$0		\$0		N/A	
Cash Funds Exempt /										
	\$440.050		^	1 1	\$ 0		^	1	N1/A	

Total Appropriation

Federal Funds

Reappropriated Funds

Total Funds	\$1,572,971	19.7	\$1,540,598	18.7	\$1,715,866	18.7	\$1,715,866	18.7	\$1,715,866	18.7
General Fund	\$858,867	19.7	\$520,292	18.7	\$640,260	18.7	\$640,260	18.7	\$640,260	18.7
General Fund Exempt	\$0	0.0	\$0	0.0	\$0	0.0	\$0	0.0	\$0	0.0
Cash Funds	\$134,521	0.0	\$0	0.0	\$0	0.0	\$0	0.0	\$0	0.0

\$0

\$0

\$0

\$0

\$0

\$0

N/A

N/A

(1) Commissioner's Office and Administrative Services; Personal Services

	FY 2007-08		FY 2008-09		FY 2009-10		FY 2009-10		FY 2010-11	
Cash Funds Exempt /	* 570 500	• •	¢4,000,000	• •	\$4.075.000		\$4.075.000	~ ~	\$4.075.000	•
Reappropriated Funds	\$579,583	0.0	 \$1,020,306	0.0	\$1,075,606	0.0	\$1,075,606	0.0	\$1,075,606	0.
Federal Funds	\$0	0.0	\$0	0.0	\$0	0.0	\$0	0.0	\$0	0.
OTS Expenditures / Allocation										
Total Funds	\$144,000		#REF!		N/A		#REF!		N/A	
General Fund	\$144,000		#REF!		N/A		#REF!		N/A	
General Fund Exempt	\$0		\$0		N/A		\$0		N/A	
Cash Funds	\$0		#REF!		N/A		#REF!		N/A	
Cash Funds Exempt /										
Reappropriated Funds	\$0		\$0		N/A		\$0		N/A	
Federal Funds	\$0		#REF!		N/A		\$0		N/A	
24 Quantanental #4 (Chart Title)										
31 Supplemental #1 (Short Title) Total Funds) N/A	N/A	N/A	N/A	N/A	N/A	\$0	0.0	N/A	Ν
General Fund	N/A		N/A		N/A		\$0		N/A	
General Fund Exempt	N/A		N/A		N/A		\$0		N/A	
Cash Funds	N/A		N/A		N/A		\$0		N/A	
Cash Funds Exempt /										
Reappropriated Funds	N/A		N/A		N/A		\$0		N/A	
Federal Funds	N/A		N/A		N/A		\$0		N/A	

Request Year Base and Other Adjustments (see Reconciliation for details)

Total Funds	N/A	\$10,810,957	156.2							
General Fund	N/A		N/A		N/A		N/A		\$2,991,134	37.0
General Fund Exempt	N/A		N/A		N/A		N/A		\$0	0.0
Cash Funds	N/A		N/A		N/A		N/A		\$7,287,027	116.2
Cash Funds Exempt /										
Reappropriated Funds	N/A		N/A		N/A		N/A		\$6,391	
Federal Funds	N/A		N/A		N/A		N/A		\$526,405	3.0

Total Spending Authority / Request

Total Funds	\$1,716,971	19.7	#REF!	18.7	\$1,715,866	18.7	#REF!	18.7	\$12,526,823	174.9
General Fund	\$1,002,867		#REF!		\$640,260	18.7	#REF!	18.7	\$3,631,394	55.7
General Fund Exempt	\$0		\$0		\$0	0.0	\$0	0.0	\$0	0.0

(1) Commissioner's Office and Administrative Services; Personal Services

	FY 2007-08	FY 2008-09	FY 2009-10	FY 2009-10	FY 2010-11
Cash Funds	\$134,521	#REF!	\$0 0.0	#REF! 0.0	\$7,287,027 116.2
Cash Funds Exempt /					
Reappropriated Funds	\$579,583	\$1,020,306	\$1,075,606 0.0	\$1,075,606 0.0	\$1,081,997 0.0
Federal Funds	\$0	#REF!	\$0 0.0	\$0 0.0	\$526,405 3.0

Expenditures

Total Funds	\$1,716,327	19.2	\$1,758,709	16.9	N/A	N/A	N/A	N/A	N//	A N/A
General Fund	\$878,680	19.2	\$605,690	16.9	N/A		N/A		N//	٩
General Fund Exempt	\$0		\$0		N/A		N/A		N//	٩
Cash Funds	\$134,522				N/A		N/A		N//	A
Cash Funds Exempt /	\$703,125		\$1,153,019		N/A		N/A		N//	A
Federal Funds	\$0		\$0		N/A		N/A		N//	A

Total Funds	\$644	0.0	#REF!	0.0	N/A	N/A	N/A	N/A	N/A	N/A
General Fund	\$124,187		#REF!		N/A		N/A		N/A	
General Fund Exempt	\$0		\$0		N/A		N/A		N/A	
Cash Funds	(\$1)		#REF!		N/A		N/A		N/A	
Cash Funds Exempt /										
Reappropriated Funds	(\$123,542)		(\$132,713)		N/A		N/A		N/A	
Federal Funds	\$0		#REF!		N/A		N/A		N/A	

(1) Commissioner's Office and Administrative Services; Health, Life, and Dental

	FY 2007-08	3	FY 2008-09)	FY 2009-10)	FY 2009-10		FY 2010-11	
	Actuals	FTE	Actuals	FTE	Appropriated	FTE	Estimate	FTE	Request	F
3 09-259, SB 07-239, HB 08- [.]	1375. Prior Year App	ropriation (Lona Bill)							
Total Funds	\$1,233,295	0.0	\$1,382,417	0.0	\$1,609,102	0.0	\$1,609,102	0.0	\$1,609,102	Τ
General Fund	\$443,971		\$370,583		\$431,350		\$431,350		\$431,350	
General Fund Exempt	\$0		\$0		\$0		\$0		\$0	T
Cash Funds	\$430,520		\$969,845		\$1,128,878		\$1,128,878		\$1,128,878	T
Cash Funds Exempt /										T
Reappropriated Funds	\$326,491		\$0		\$0		\$0		\$0	
Federal Funds	\$32,313		\$41,989		\$48,874		\$48,874		\$48,874	Г
Fotal Funds General Fund	\$0 \$0	0.0	\$0 \$0	0.0	\$0 \$0	0.0	(\$42,917)	0.0	N/A N/A	
Refinance of Department P	rogromo with Ag Mat	Cook								
							(\$42,917)		N/A	_
General Fund Exempt	\$0		\$0		\$0		\$0		N/A	
Cash Funds	\$0		\$0		\$0		\$0		N/A	
Cash Funds Exempt /										
Reappropriated Funds	\$0		\$0		\$0		\$0		N/A	
Federal Funds	\$0		\$0		\$0		\$0		N/A	
3 07-1198(ICS Cash Fund/GF	=)									
01-1130(100 Cash 1 unu/01		0.0	\$0	0.0	\$0	0.0	\$0	0.0	N/A	
Total Funds	\$0	0.0	D U	0.0	Ψυ					
	\$0 (\$109,262)	0.0	\$0 \$0	0.0		0.0	\$0 \$0		N/A	
Total Funds General Fund General Fund Exempt		0.0		0.0	\$0 \$0 \$0	0.0			N/A N/A	
General Fund	(\$109,262)	0.0	\$0		\$0		\$0			\ \
General Fund General Fund Exempt	(\$109,262) \$0	0.0	\$0 \$0		\$0 \$0		\$0 \$0		N/A	\ \
General Fund General Fund Exempt Cash Funds	(\$109,262) \$0		\$0 \$0		\$0 \$0		\$0 \$0		N/A	

Total Funds	\$1,233,295	0.0	\$1,382,417	0.0	\$1,609,102	0.0	\$1,566,185	0.0	\$1,609,102	0.0
General Fund	\$334,709	0.0	\$370,583	0.0	\$431,350	0.0	\$388,433	0.0	\$431,350	0.0
General Fund Exempt	\$0	0.0	\$0	0.0	\$0	0.0	\$0	0.0	\$0	0.0
Cash Funds	\$430,520	0.0	\$969,845	0.0	\$1,128,878	0.0	\$1,128,878	0.0	\$1,128,878	0.0

(1) Commissioner's Office and Administrative Services; Health, Life, and Dental

	FY 2007-08	3	FY 2008-09	9	_	FY 2009-1	0	_	FY 2009-10		FY 2010-11	
	Actuals	FTE	Actuals	FTE		Appropriated	FTE		Estimate	FTE	Request	FTE
Cash Funds Exempt /												
Reappropriated Funds	\$435,753	0.0	\$0	0.0		\$0	0.0		\$0	0.0	\$0	0.0
Federal Funds	\$32,313	0.0	\$41,989	0.0		\$48,874	0.0		\$48,874	0.0	\$48,874	0.0

POTS Expenditures / Allocation

Total Funds	\$0	#REF!	N/A	(\$1,566,185)	N/A
General Fund	\$0	\$0	N/A	(\$388,433)	N/A
General Fund Exempt	\$0	\$0	N/A	\$0	N/A
Cash Funds	\$0	#REF!	N/A	(\$1,128,878)	N/A
Cash Funds Exempt /					
Reappropriated Funds	\$0	\$0	N/A	\$0	N/A
Federal Funds	\$0	#REF!	N/A	(\$48,874)	N/A

Request Year Base and Other Adjustments (see Reconciliation for details)

			-								
Total Funds	N/A	N/A		N/A	N/A	N/A	N/A	N/A	N/A	(\$133,281)	0.0
General Fund	N/A			N/A		N/A		N/A		(\$197,431)	
General Fund Exempt	N/A			N/A		N/A		N/A		\$0	
Cash Funds	N/A			N/A		N/A		N/A		\$34,616	
Cash Funds Exempt /											
Reappropriated Funds	N/A			N/A		N/A		N/A		\$0	
Federal Funds	N/A			N/A		N/A		N/A		\$29,534	

Total Spending Authority / Request

Total Funds	\$1,233,295	0.0	#REF!	0.0	\$1,609,102	0.0	\$0	0.0	\$1,475,821	0.0
General Fund	\$334,709		\$370,583		\$431,350	0.0	\$0	0.0	\$233,919	0.0
General Fund Exempt	\$0		\$0		\$0	0.0	\$0	0.0	\$0	0.0
Cash Funds	\$430,520		#REF!		\$1,128,878	0.0	\$0	0.0	\$1,163,494	0.0
Cash Funds Exempt /										
Reappropriated Funds	\$435,753		\$0		\$0	0.0	\$0	0.0	\$0	0.0
Federal Funds	\$32,313		#REF!		\$48,874	0.0	\$0	0.0	\$78,408	0.0

(1) Commissioner's Office and Administrative Services; Health, Life, and Dental

	FY 2007-08	3	FY 2008-09	9	FY 2009-10)		FY 2009-10			FY 2010-11	
-	Actuals	FTE	Actuals	FTE	Appropriated	FTE	_	Estimate	FTE		Request	FTE
Expenditures												
Total Funds	\$649,500	0.0	#REF!	0.0	N/A	N/A		N/A	N/A	\	N/A	N/A
General Fund	\$225,000		#REF!		N/A			N/A			N/A	
General Fund Exempt	\$0		\$0		N/A			N/A			N/A	
Cash Funds	\$349,500		#REF!		N/A			N/A			N/A	
Cash Funds Exempt /												
Reappropriated Funds	\$75,000		#REF!		N/A			N/A			N/A	
Federal Funds	\$0		#REF!		N/A			N/A			N/A	
Under/(Over) Expenditures												
Total Funds	\$583,795	0.0	#REF!	0.0	N/A	N/A		N/A	N/A		N/A	N/A
General Fund	\$109,709		#REF!		N/A			N/A			N/A	
	A -		A -			1			1	1		1

General Fund	\$109,709	#REF!		N/A	N/A	N/A
General Fund Exempt	\$0	\$0		N/A	N/A	N/A
Cash Funds	\$81,020	#REF!		N/A	N/A	N/A
Cash Funds Exempt /						
Reappropriated Funds	\$360,753	#REF!		N/A	N/A	N/A
Federal Funds	\$32,313	#REF!		N/A	N/A	N/A

(1) Commissioner's Office and Administrative Services; Short-term Disability

	FY 2007-0	8	FY 2008-0	9	FY 2009-1	0	FY 2009-10		FY 2010-11	
	Actuals	FTE	Actuals	FTE	Appropriated	FTE	Estimate	FTE	Request	FTE
B 09-259, SB 07-239, HB 08-13	375 Prior Year Apr	ropriation) (Long Bill)							
Total Funds	\$18,244		\$19,891	0.0	\$20,847	0.0	\$20,847	0.0	\$20,847	0.0
General Fund	\$6,861		\$5,738		\$5,988		\$5,988		\$5,988	
General Fund Exempt	\$0		\$0		\$0		\$0		\$0	
Cash Funds	\$6,150		\$13,585		\$14,277		\$14,277		\$14,277	
Cash Funds Exempt /										1
Reappropriated Funds	\$4,725		\$0		\$0		\$0		\$0	
Federal Funds	\$508		\$568		\$582		\$582		\$582	
		0.0				0.0	(\$725)			
S Refinance of Department Pro		Cash								
Total Funds	\$0	0.0	\$0	0.0	\$0	0.0	(\$725)	0.0	N/A	N/
General Fund	\$0		\$0		\$0		(\$725)		N/A	
General Fund Exempt	\$0		\$0		\$0		\$0		N/A	
Cash Funds	\$0		\$0		\$0		\$0		N/A	
Cash Funds Exempt /										
Reappropriated Funds	\$0		\$0		\$0		\$0		N/A	
Federal Funds	\$0		\$0		\$0		\$0		N/A	
B 07-1198(ICS Cash Fund/GF)										
Total Funds	\$0	0.0	\$0		\$0	0.0	\$0	0.0	N/A	N/
General Fund	(\$2,363)		\$0		\$0		\$0		N/A	
General Fund Exempt	\$0		\$0		\$0		\$0		N/A	
Cash Funds	\$0		\$0		\$0		\$0		N/A	
Cash Funds Exempt /		Ι Τ								
Reappropriated Funds	\$2,363		\$0		\$0		\$0		N/A	
Federal Funds	\$0		\$0		\$0		\$0		N/A	

Total Appropriation

Total Funds	\$18,244	0.0	\$19,891	0.0	\$20,847	0.0	\$20,122	0.0	\$20,847	0.0
General Fund	\$4,498	0.0	\$5,738	0.0	\$5,988	0.0	\$5,263	0.0	\$5,988	0.0
General Fund Exempt	\$0	0.0	\$0	0.0	\$0	0.0	\$0	0.0	\$0	0.0

(1) Commissioner's Office and Administrative Services; Short-term Disability

	FY 2007-08	3	FY 2008-09	9	_	FY 2009-10)	FY 2009-10		FY 2010-11	
	Actuals	FTE	Actuals	FTE		Appropriated	FTE	Estimate	FTE	Request	FTE
Cash Funds	\$6,150	0.0	\$13,585	0.0		\$14,277	0.0	\$14,277	0.0	\$14,277	0.0
Cash Funds Exempt /											
Reappropriated Funds	\$7,088	0.0	\$0	0.0		\$0	0.0	\$0	0.0	\$0	0.0
Federal Funds	\$508	0.0	\$568	0.0		\$582	0.0	\$582	0.0	\$582	0.0

POTS Expenditures / Allocation

Total Funds	\$0	#REF!	N/A	(\$20,122)	N/A
General Fund	\$0	\$0	N/A	(\$5,263)	N/A
General Fund Exempt	\$0	\$0	N/A	\$0	N/A
Cash Funds	\$0	#REF!	N/A	(\$14,277)	N/A
Cash Funds Exempt /					
Reappropriated Funds	\$0	\$0	N/A	\$0	N/A
Federal Funds	\$0	#REF!	N/A	(\$582)	N/A

Request Year Base and Other Adjustments (see Reconciliation for details)

Total Funds	N/A	\$1,805	0.0							
General Fund	N/A		N/A		N/A		N/A		(\$786)	
General Fund Exempt	N/A		N/A		N/A		N/A		\$0	
Cash Funds	N/A		N/A		N/A		N/A		\$1,504	
Cash Funds Exempt /										
Reappropriated Funds	N/A		N/A		N/A		N/A		\$0	
Federal Funds	N/A		N/A		N/A		N/A		\$1,087	

Total Spending Authority / Request

Total Funds	\$18,244	0.0	#REF!	0.0	\$20,847	0.0	\$0	0.0	\$22,652	0.0
General Fund	\$4,498		\$5,738		\$5,988	0.0	\$0	0.0	\$5,202	0.0
General Fund Exempt	\$0		\$0		\$0	0.0	\$0	0.0	\$0	0.0
Cash Funds	\$6,150		#REF!		\$14,277	0.0	\$0	0.0	\$15,781	0.0
Cash Funds Exempt /										
Reappropriated Funds	\$7,088		\$0		\$0	0.0	\$0	0.0	\$0	0.0
Federal Funds	\$508		#REF!		\$582	0.0	\$0	0.0	\$1,669	0.0

Expenditures

(1) Commissioner's Office and Administrative Services; Short-term Disability

	FY 2007-08	3	FY 2008-09	9	FY 2009-10)	FY 2009-10		FY 2010-11	
	Actuals	FTE	Actuals	FTE	Appropriated	FTE	Estimate	FTE	Request	FTE
Total Funds	\$0	0.0	\$13,585	0.0	N/A	N/A	N/A	N/A	N/A	N/A
General Fund	\$0		\$0		N/A		N/A		N/A	
General Fund Exempt	\$0		\$0		N/A		N/A		N/A	
Cash Funds	\$0		\$13,585		N/A		N/A		N/A	
Cash Funds Exempt /										
Reappropriated Funds	\$0		\$0		N/A		N/A		N/A	
Federal Funds	\$0		\$0		N/A		N/A		N/A	

Total Funds	\$18,244	0.0	#REF!	0.0	N/A	N/A	N/A	N/A	N/A	N/A
General Fund	\$4,498		\$5,738		N/A		N/A		N/A	
General Fund Exempt	\$0		\$0		N/A		N/A		N/A	
Cash Funds	\$6,150		#REF!		N/A		N/A		N/A	
Cash Funds Exempt /										ľ
Reappropriated Funds	\$7,088		\$0		N/A		N/A		N/A	
Federal Funds	\$508		#REF!		N/A		N/A		N/A	

(1) Commissioner's Office and Administrative Services; SB 04-257 Amortization Equalization Disbursement

	FY 2007-0	8	FY 2008-09	9	FY 2009-10)	FY 2009-10		FY 2010-11	ł
	Actuals	FTE	Actuals	FTE	Appropriated	FTE	Estimate	FTE	Request	FTE
SB 09-259, SB 07-239, HB 08-1	375, Prior Year Ap	propriation	(Long Bill)							
Total Funds	\$166,650	0.0	\$243,351	0.0	\$281,829	0.0	\$281,829	0.0	\$281,829	0.0
General Fund	\$61,570		\$69,152		\$81,502		\$81,502		\$81,502	
General Fund Exempt	\$0		\$0		\$0		\$0		\$0	
Cash Funds	\$56,778		\$167,205		\$192,163		\$192,163		\$192,163	
Cash Funds Exempt /										
Reappropriated Funds	\$43,611		\$0		\$0		\$0		\$0	
Federal Funds	\$4,691		\$6,994		\$8,164		\$8,164		\$8,164	

ES Refinance of Department Programs with Ag Mgt Cash

Total Funds	\$0	0.0	\$0	0.0	\$0	0.0	(\$9,360)	0.0	N/A N/
General Fund	\$0		\$0		\$0		(\$9,360)		N/A
General Fund Exempt	\$0		\$0		\$0		\$0		N/A
Cash Funds	\$0		\$0		\$0		\$0		N/A
Cash Funds Exempt /									
Reappropriated Funds	\$0		\$0		\$0		\$0		N/A
Federal Funds	\$0		\$0		\$0		\$0		N/A

HB 07-1198(ICS Cash Fund/GF)

Total Funds	\$0	0.0	\$0	0.0	\$0	0.0	\$0 0.0	N/A N/A
General Fund	(\$21,814)		\$0		\$0		\$0	N/A
General Fund Exempt	\$0		\$0		\$0		\$0	N/A
Cash Funds	\$0		\$0		\$0		\$0	N/A
Cash Funds Exempt /								
Reappropriated Funds	\$21,814		\$0		\$0		\$0	N/A
Federal Funds	\$0		\$0		\$0		\$0	N/A

Total Appropriation

Total Funds	\$166,650	0.0	\$243,351	0.0	\$281,829	0.0	\$272,469	0.0	\$281,829	0.0
General Fund	\$39,756	0.0	\$69,152	0.0	\$81,502	0.0	\$72,142	0.0	\$81,502	2 0.0
General Fund Exempt	\$0	0.0	\$0	0.0	\$0	0.0	\$0	0.0	\$0	0.0
Cash Funds	\$56,778	0.0	\$167,205	0.0	\$192,163	0.0	\$192,163	0.0	\$192,163	6 0.0

(1) Commissioner's Office and Administrative Services; SB 04-257 Amortization Equalization Disbursement

	FY 2007-08	3		FY 2008-09	9		FY 2009-1	C	FY 2009-10		FY 2010-11	
	Actuals	FTE	_	Actuals	FTE	•	Appropriated	FTE	Estimate	FTE	Request	FTE
Cash Funds Exempt /												
Reappropriated Funds	\$65,425	0.0		\$0	0.0		\$0	0.0	\$0	0.0	\$0	0.0
Federal Funds	\$4,691	0.0		\$6,994	0.0		\$8,164	0.0	\$8,164	0.0	\$8,164	0.0

POTS Expenditures / Allocation

Total Funds	\$0	#REF!	N/A	(\$272,469)	N/A
General Fund	\$0	\$0	N/A	(\$72,142)	N/A
General Fund Exempt	\$0	\$0	N/A	\$0	N/A
Cash Funds	\$0	#REF!	N/A	(\$192,163)	N/A
Cash Funds Exempt /					
Reappropriated Funds	\$0	\$0	N/A	\$0	N/A
Federal Funds	\$0	#REF!	N/A	(\$8,164)	N/A

Request Year Base and Other Adjustments (see Reconciliation for details)

Total Funds	N/A	\$68,909	0.0							
General Fund	N/A		N/A		N/A		N/A		(\$940)	
General Fund Exempt	N/A		N/A		N/A		N/A		\$0	
Cash Funds	N/A		N/A		N/A		N/A		\$52,180	
Cash Funds Exempt /										
Reappropriated Funds	N/A		N/A		N/A		N/A		\$0	
Federal Funds	N/A		N/A		N/A		N/A		\$17,669	

Total Spending Authority / Request

Total Funds	\$166,650	0.0	#REF!	0.0	\$281,829	0.0	\$0	0.0	\$350,738	0.0
General Fund	\$39,756		\$69,152		\$81,502	0.0	\$0	0.0	\$80,562	0.0
General Fund Exempt	\$0		\$0		\$0	0.0	\$0	0.0	\$0	0.0
Cash Funds	\$56,778		#REF!		\$192,163	0.0	\$0	0.0	\$244,343	0.0
Cash Funds Exempt /										
Reappropriated Funds	\$65,425		\$0		\$0	0.0	\$0	0.0	\$0	0.0
Federal Funds	\$4,691		#REF!		\$8,164	0.0	\$0	0.0	\$25,833	0.0

Expenditures

Total Funds	\$50,000	0.0	\$210,205	0.0	N/A	N/A	N/A N/A	N/A N/A
General Fund	\$25,000		\$43,000		N/A		N/A	N/A

(1) Commissioner's Office and Administrative Services; SB 04-257 Amortization Equalization Disbursement

	FY 2007-08	3	FY 2008-0	9	FY 2009-10)	FY 2009-10		FY 2010-11	
	Actuals	FTE	Actuals	FTE	Appropriated	FTE	Estimate	FTE	Request	FTE
General Fund Exempt	\$0		\$0		N/A		N/A		N/A	
Cash Funds	\$25,000		\$167,205		N/A		N/A		N/A	
Cash Funds Exempt /										
Reappropriated Funds	\$0		\$0		N/A		N/A		N/A	
Federal Funds	\$0		\$0		N/A		N/A		N/A	

Total Funds	\$116,650	0.0	#REF!	0.0	N/A	N/A	N/A	N/A	N/A	N/A
General Fund	\$14,756		\$26,152		N/A		N/A		N/A	
General Fund Exempt	\$0		\$0		N/A		N/A		N/A	
Cash Funds	\$31,778		#REF!		N/A		N/A		N/A	
Cash Funds Exempt /										
Reappropriated Funds	\$65,425		\$0		N/A		N/A		N/A	
Federal Funds	\$4,691		#REF!		N/A		N/A		N/A	L L

(1) Commissioner's Office and Administrative Services; SB 06-235 Supplemental Amortization Equalization Disbursement

	FY 2007-0	8	FY 2008-09		FY 2009-10		FY 2009-10		FY 2010-11	
	Actuals	FTE	Actuals	FTE	Appropriated	FTE	Estimate	FTE	Request	F
09-259, SB 07-239, HB 08-1	375, Prior Year App	propriation (I	Long Bill)							
Total Funds	\$33,853	0.0	\$112,921	0.0	\$175,279	0.0	\$175,279	0.0	\$175,279	C
General Fund	\$6,162		\$31,266		\$50,076		\$50,076		\$50,076	
General Fund Exempt	\$0		\$0		\$0		\$0		\$0	
Cash Funds	\$17,628		\$78,377		\$120,101		\$120,101		\$120,101	
Cash Funds Exempt /										
Reappropriated Funds	\$9,086		\$0		\$0		\$0		\$0	
Federal Funds	\$977		\$3,278		\$5,102		\$5,102		\$5,102	
		_								
Refinance of Department Pr	<u> </u>		.				(1			τ.
Total Funds	\$0	0.0	\$0	0.0	\$0	0.0	(\$5,850)		N/A	
General Fund	\$0		\$0		\$0		(\$5,850)		N/A	
General Fund Exempt	\$0		\$0		\$0		\$0		N/A	
Cash Funds	\$0		\$0		\$0		\$0		N/A	۱.
Cash Funds Exempt /										
Reappropriated Funds	\$0		\$0		\$0		\$0		N/A	
Federal Funds	\$0		\$0		\$0		\$0		N/A	1
Total Funds	\$0	0.0	\$0	0.0	\$0	0.0	\$0	0.0	N/A	
General Fund	\$0	0.0	\$0	0.0	\$0	0.0	\$0	0.0	N/A	
General Fund Exempt	\$0		\$0		\$0		\$0		N/A	
Cash Funds	\$0		\$0		\$0		\$0		N/A	
Cash Funds Exempt /					+ -					
Reappropriated Funds	\$0		\$0		\$0		\$0		N/A	
Federal Funds	\$0		\$0		\$0		\$0		N/A	
	•	•				•				
otal Appropriation					1					_
Total Funds	\$33,853	0.0	\$112,921	0.0	\$175,279		\$169,429	0.0	\$175,279	
General Fund	\$6,162	0.0	\$31,266	0.0	\$50,076		\$44,226	0.0	\$50,076	_
General Fund Exempt	\$0	0.0	\$0	0.0	\$0		\$0	0.0	\$0	(
Cash Funds	\$17,628	0.0	\$78,377	0.0	\$120,101	0.0	\$120,101	0.0	\$120,101	(
Cash Funds Exempt /										
Reappropriated Funds	\$9,086	0.0	\$0	0.0	\$0	0.0	\$0	0.0	\$0	0

(1) Commissioner's Office and Administrative Services; SB 06-235 Supplemental Amortization Equalization Disbursement

	FY 2007-08	8	FY 2008-09			FY 2009-10		FY 2009-10		FY 20	010-11		
	Actuals	FTE	Actuals	FTE	_	Appropriated	FTE	Estimate	FTE	Reque	est	FTE	
Federal Funds	\$977	0.0	\$3,278	0.0		\$5,102	0.0	\$5,102	0.0	4	5,102	0.0	

POTS Expenditures / Allocation

Total Funds	\$0	#REF!	N/A	(\$169,429)	N/A
General Fund	\$0	\$0	N/A	(\$44,226)	N/A
General Fund Exempt	\$0	\$0	N/A	\$0	N/A
Cash Funds	\$0	#REF!	N/A	(\$120,101)	N/A
Cash Funds Exempt /					
Reappropriated Funds	\$0	\$0	N/A	\$0	N/A
Federal Funds	\$0	#REF!	N/A	(\$5,102)	N/A

Request Year Base and Other Adjustments (see Reconciliation for details)

Total Funds	N/A	\$80,472	0.0							
General Fund	N/A		N/A		N/A		N/A		\$8,667	
General Fund Exempt	N/A		N/A		N/A		N/A		\$0	
Cash Funds	N/A		N/A		N/A		N/A		\$58,070	
Cash Funds Exempt /										
Reappropriated Funds	N/A		N/A		N/A		N/A		\$0	
Federal Funds	N/A		N/A		N/A		N/A		\$13,735	

Total Spending Authority / Request

Total Funds	\$33,853	0.0	#REF!	0.0	\$175,279	0.0	\$0	0.0	\$255,751	0.0
General Fund	\$6,162		\$31,266		\$50,076	0.0	\$0	0.0	\$58,743	0.0
General Fund Exempt	\$0		\$0		\$0	0.0	\$0	0.0	\$0	0.0
Cash Funds	\$17,628		#REF!		\$120,101	0.0	\$0	0.0	\$178,171	0.0
Cash Funds Exempt /										
Reappropriated Funds	\$9,086		\$0		\$0	0.0	\$0	0.0	\$0	0.0
Federal Funds	\$977		#REF!		\$5,102	0.0	\$0	0.0	\$18,837	0.0

Expenditures

Total Funds	\$0	0.0	\$78,377	0.0	N/A	N/A	N/A N//	٨	N/A	N/A
General Fund	\$0		\$0		N/A		N/A		N/A	
General Fund Exempt	\$0		\$0		N/A		N/A		N/A	

(1) Commissioner's Office and Administrative Services; SB 06-235 Supplemental Amortization Equalization Disbursement

	FY 2007-08	3	FY 2008-09		FY 2009-10		FY 2009-10			FY 2010-11		
	Actuals	FTE	 Actuals	FTE		Appropriated	FTE		Estimate	FTE	 Request	FTE
Cash Funds	\$0		\$78,377			N/A			N/A		N/A	
Cash Funds Exempt /												
Reappropriated Funds	\$0		\$0			N/A			N/A		N/A	
Federal Funds	\$0		\$0			N/A			N/A		N/A	

Total Funds	\$33,853	0.0	#REF!	0.0	N/A	N/A	N/A	N/A	N/A	N/A
General Fund	\$6,162		\$31,266		N/A		N/A		N/A	
General Fund Exempt	\$0		\$0		N/A		N/A		N/A	
Cash Funds	\$17,628		#REF!		N/A		N/A		N/A	
Cash Funds Exempt /										
Reappropriated Funds	\$9,086		\$0		N/A		N/A		N/A	
Federal Funds	\$977		#REF!		N/A		N/A		N/A	

(1) Commissioner's Office and Administrative Services; Salary Survey and Senior Executive Services

\$0

#REF!

	FY 2007-08	3	FY 2008-09)	FY 2009-10		FY 2009-10		FY 2010-11	
	Actuals	FTE	Actuals	FTE	Appropriated	FTE	Estimate	FTE	Request	F
3 09-259, SB 07-239, HB 08-13 Total Funds	\$537,244	0.0	\$608,483	0.0	\$0	0.0	\$0	0.0	\$0	(
General Fund	\$271,809	0.0	\$221,863	0.0	\$0	0.0	\$0 \$0	0.0	\$0 \$0	
General Fund Exempt	\$0		\$0		\$0		<u>\$0</u> \$0		\$0	
Cash Funds	\$149,403		\$358,046		\$0		\$0		\$0	
Cash Funds Exempt /	¢,		<i> </i>		* *		ψ υ		¢.	T
Reappropriated Funds	\$98,811		\$0		\$0		\$0		\$0	
Federal Funds	\$17,221		\$28,574		\$0		\$0		\$0	
					-					
8 07-1198(ICS Cash Fund/GF)					1	· · · · · ·		1		_
Total Funds	\$0	0.0	\$0	0.0	\$0	0.0	\$0	0.0	N/A	
General Fund	(\$72,507)		\$0		\$0		\$0		N/A	
General Fund Exempt	\$0		\$0		\$0		\$0		N/A	-
Cash Funds	\$72,507		\$0		\$0		\$0		N/A	١
Cash Funds Exempt /										
Reappropriated Funds	\$0		\$0		\$0		\$0		N/A	
Federal Funds	\$0		\$0		\$0		\$0		N/A	1
tal Appropriation Fotal Funds	\$537,244	0.0	\$608,483	0.0	\$0	0.0	\$0	0.0	¢0	т
General Fund	\$199,302	0.0		0.0	\$0	0.0	<u>\$0</u> \$0	0.0	\$0 \$0	
	\$199,302	0.0	\$221,863 \$0	0.0	\$0 \$0	0.0		0.0	\$0	
General Fund Exempt Cash Funds	1 -		÷ -	0.0	\$0 \$0	0.0	<u>\$0</u> \$0	0.0	\$0 \$0	
Cash Funds Exempt /	\$221,910	0.0	\$358,046	0.0	<u>۵</u> ۵	0.0	\$ 0	0.0	<u>۵</u> ۵	
	¢00.044		¢0		¢o		¢o		¢0.	
Reappropriated Funds Federal Funds	\$98,811 \$17,221	0.0	\$0 \$28,574	0.0	\$0 \$0	0.0	\$0 \$0	0.0	\$0 \$0	
	217.221	0.0	JZ0.3/4	0.0	<u>۵</u> ۵	0.0	20 20	0.0	20	

N/A

Cash Funds

N/A

\$0

(1) Commissioner's Office and Administrative Services; Salary Survey and Senior Executive Services

	FY 2007-08	3		FY 2008-09)		FY 2009-10		FY 2009-10		FY 2010-11	
	Actuals	FTE	_	Actuals	FTE	-	Appropriated	FTE	Estimate	FTE	Request	FTE
Cash Funds Exempt /												
Reappropriated Funds	\$0			\$0			N/A		\$0		N/A	
Federal Funds	\$0			#REF!			N/A		\$0		N/A	

Request Year Base and Other Adjustments (see Reconciliation for details)

Total Funds	N/A N	/A	\$0 0.0						
General Fund	N/A		N/A		N/A		N/A		\$0
General Fund Exempt	N/A		N/A		N/A		N/A		\$0
Cash Funds	N/A		N/A		N/A		N/A		\$0
Cash Funds Exempt /									
Reappropriated Funds	N/A		N/A		N/A		N/A		\$0
Federal Funds	N/A		N/A		N/A		N/A		\$0

Total Spending Authority / Request

Total Funds	\$537,244	0.0	#REF!	0.0	\$0	0.0	\$0	0.0	\$0	0.0
General Fund	\$199,302		\$221,863		\$0	0.0	\$0	0.0	\$0	0.0
General Fund Exempt	\$0		\$0		\$0	0.0	\$0	0.0	\$0	0.0
Cash Funds	\$221,910		#REF!		\$0	0.0	\$0	0.0	\$0	0.0
Cash Funds Exempt /										
Reappropriated Funds	\$98,811		\$0		\$0	0.0	\$0	0.0	\$0	0.0
Federal Funds	\$17,221		#REF!		\$0	0.0	\$0	0.0	\$0	0.0

Expenditures

Total Funds	\$342,987	0.0	\$535,546	0.0	N/A	N/A	N/A	N/A	N/A	N/A
General Fund	\$127,987		\$177,500		N/A		N/A		N/A	
General Fund Exempt	\$0		\$0		N/A		N/A		N/A	
Cash Funds	\$215,000		\$358,046		N/A		N/A		N/A	
Cash Funds Exempt /										
Reappropriated Funds	\$0		\$0		N/A		N/A		N/A	
Federal Funds	\$0		\$0		N/A		N/A		N/A	

Total Funds	\$194,257	0.0	#REF!	0.0	N/A	N/A	N/A	N/A	N/A	N/A
General Fund	\$71,315		\$44,363		N/A		N/A		N/A	

(1) Commissioner's Office and Administrative Services; Salary Survey and Senior Executive Services

	FY 2007-08	3	FY 2008-0	9	FY 2009-10		FY 2009-10	FY 2010-11
	Actuals	FTE	Actuals	FTE	Appropriated	FTE	Estimate FTE	Request FTE
General Fund Exempt	\$0		\$0		N/A		N/A	N/A
Cash Funds	\$6,910		#REF!		N/A		N/A	N/A
Cash Funds Exempt /								
Reappropriated Funds	\$98,811		\$0		N/A		N/A	N/A
Federal Funds	\$17,221		#REF!		N/A		N/A	N/A

(1) Commissioner's Office and Administrative Services; Performance-based Pay Awards

Actuals B 09-259, SB 07-239, HB 08-1375, Prior Year Total Funds \$220,0			Actuals	FTE	Appropriated	FTE	Estimate	FTE	Request	FTE
		ation ((Long Bill)							
Total Funds \$220 (
φ220,	542 0	.0	\$231,107	0.0	\$0	0.0	\$0	0.0	\$0	0.0
General Fund \$106,2	272		\$114,884		\$0		\$0		\$0	
General Fund Exempt	\$0		\$0		\$0		\$0		\$0	
Cash Funds \$65,	589		\$105,921		\$0		\$0		\$0	
Cash Funds Exempt /										
Reappropriated Funds \$42,2	213		\$0		\$0		\$0		\$0	
Federal Funds \$6,	568		\$10,302		\$0		\$0		\$0	

General Fund Exempt	\$0	0.0	\$0	0.0	\$0	0.0	\$0	0.0	\$0	0.0
Cash Funds	\$65,589	0.0	\$105,921	0.0	\$0	0.0	\$0	0.0	\$0	0.0
Cash Funds Exempt /										
Reappropriated Funds	\$42,213	0.0	\$0	0.0	\$0	0.0	\$0	0.0	\$0	0.0
Federal Funds	\$6,568	0.0	\$10,302	0.0	\$0	0.0	\$0	0.0	\$0	0.0

POTS Expenditures / Allocation

Total Funds	\$0	#REF!	N/A	\$0	N/A
General Fund	\$0	\$0	N/A	\$0	N/A
General Fund Exempt	\$0	\$0	N/A	\$0	N/A
Cash Funds	\$0	#REF!	N/A	\$0	N/A
Cash Funds Exempt /					
Reappropriated Funds	\$0	\$0	N/A	\$0	N/A
Federal Funds	\$0	#REF!	N/A	\$0	N/A

Request Year Base and Other Adjustments (see Reconciliation for details)

Total Funds	N/A N/A	\$0	0.0						
General Fund	N/A		N/A		N/A		N/A	\$0	
General Fund Exempt	N/A		N/A		N/A		N/A	\$0	
Cash Funds	N/A		N/A		N/A		N/A	\$0	

(1) Commissioner's Office and Administrative Services; Performance-based Pay Awards

\$6,568

	FY 2007-08	3	FY 2008-09		FY 2009-10		FY 2009-10		FY 2010-11	
	Actuals	FTE	Actuals	FTE	Appropriated	FTE	Estimate	FTE	Request	FTE
Cash Funds Exempt /										
Reappropriated Funds	N/A		N/A		N/A		N/A		\$0	
Federal Funds	N/A		N/A		N/A		N/A		\$0	
Fotal Spending Authority / Red										
Total Funds	\$220,642	0.0	#REF!	0.0	\$0	0.0	\$0	0.0	\$0	0.0
General Fund	\$106,272		\$114,884		\$0	0.0	\$0	0.0	\$0	0.0
General Fund Exempt	\$0		\$0		\$0	0.0	\$0	0.0	\$0	0.0
Cash Funds	\$65,589		#REF!		\$0	0.0	\$0	0.0	\$0	0.0
Cash Funds Exempt /										
Reappropriated Funds	\$42,213		\$0		\$0	0.0	\$0	0.0	\$0	0.0
Federal Funds	\$6,568		#REF!		\$0	0.0	\$0	0.0	\$0	0.0
Expenditures Total Funds	\$171,000	0.0	\$220,805	0.0	N/A	N/A	N/A	N/A	N/A	N/A
	,	0.0	. ,	0.0	N/A N/A	N/A	N/A	N/A		N/A
General Fund General Fund Exempt	\$106,000 \$0		<u>\$114,884</u> \$0		N/A N/A		N/A N/A		N/A N/A	
Cash Funds					N/A N/A		N/A N/A		N/A N/A	
Cash Funds Exempt /	\$65,000		\$105,921		IN/A		IN/A		IN/A	
Reappropriated Funds	\$0		\$0		N/A		N/A		N/A	
Federal Funds	\$0		\$0		N/A		N/A		N/A	
			· · · · · · · · · · · · · · · · · · ·							<u>.</u>
Jnder/(Over) Expenditures										
Total Funds	\$49,642	0.0	#REF!	0.0	N/A	N/A	N/A	N/A	N/A	N/A
General Fund	\$272		\$0		N/A		N/A		N/A	
General Fund Exempt	\$0		\$0		N/A		N/A		N/A	
Cash Funds	\$589		#REF!		N/A		N/A		N/A	
Cash Funds Exempt /										
Reappropriated Funds	\$42,213		\$0		N/A		N/A		N/A	

N/A

N/A

#REF!

Federal Funds

N/A

(1) Commissioner's Office and Administrative Services; Worker's Compensation

	FY 2007-08		FY 2008-09		FY 2009-10		FY 2009-10		FY 2010-11	
	Actuals	FTE	Actuals	FTE	Appropriated	FTE	Estimate	FTE	Request	FT
B 09-259, SB 07-239, HB 08-1	1375 Prior Vear App	conriation (I	ong Bill)							
Total Funds	\$307,195	0.0	\$229,157	0.0	\$185,949	0.0	\$185,949	0.0	\$175,559	0.0
General Fund	\$112,670		\$66,541		\$53,995		\$53,995		\$50,978	-
General Fund Exempt	\$0		\$0		\$0		\$0		\$0	
Cash Funds	\$124,963		\$160,586		\$130,307		\$130,307		\$123,026	
Cash Funds Exempt /			· ·				. ,		. ,	
Reappropriated Funds	\$66,842		\$0		\$0		\$0		\$0	
Federal Funds	\$2,720		\$2,030		\$1,647		\$1,647		\$1,555	
B 08-1281, SB 09-183 (Agenc	y Supplemental Bill)									
Total Funds	(\$127,517)	0.0	\$0	0.0		N/A	N/A	N/A	N/A	
General Fund	(\$37,028)		\$0		N/A		N/A		N/A	
General Fund Exempt	\$0		\$0		N/A		N/A		N/A	
Cash Funds	(\$61,614)		\$0		N/A		N/A		N/A	
Cash Funds Exempt /										
Deserver al stade de Courde	(*		\$0	ı	\$0		\$0		N/A	
Reappropriated Funds	(\$27,746)									-
Federal Funds	(\$27,746) (\$1,129)		\$0 \$0		N/A		50 N/A		N/A	_
Federal Funds	(\$1,129)		\$0		N/A		N/A		N/A	
	(\$1,129)	0.0	\$0 \$0	0.0	N/A	0.0	N/A (\$10,390)	0.0	N/A N/A	N/.
Federal Funds Total Funds General Fund	\$0 \$0	0.0	\$0 \$0 \$0	0.0	N/A \$0 \$0	0.0	N/A (\$10,390) (\$3,017)	0.0	N/A N/A N/A	. N/
Federal Funds Total Funds General Fund	\$0 \$0 \$0 \$0	0.0	\$0 \$0 \$0 \$0	0.0	N/A \$0 \$0 \$0	0.0	N/A (\$10,390) (\$3,017) \$0	0.0	N/A N/A N/A N/A	. N/
Federal Funds Total Funds General Fund General Fund Exempt Cash Funds	\$0 \$0	0.0	\$0 \$0 \$0	0.0	N/A \$0 \$0	0.0	N/A (\$10,390) (\$3,017)	0.0	N/A N/A N/A	. N/
Federal Funds Total Funds General Fund General Fund Exempt Cash Funds Cash Funds Exempt /	\$0 \$0 \$0 \$0 \$0 \$0	0.0	\$0 \$0 \$0 \$0 \$0 \$0	0.0	N/A \$0 \$0 \$0 \$0	0.0	N/A (\$10,390) (\$3,017) \$0 (\$7,281)	0.0	N/A N/A N/A N/A N/A	× N/.
Federal Funds Total Funds General Fund General Fund Exempt Cash Funds	\$0 \$0 \$0 \$0	0.0	\$0 \$0 \$0 \$0	0.0	N/A \$0 \$0 \$0	0.0	N/A (\$10,390) (\$3,017) \$0	0.0	N/A N/A N/A N/A	<u>N/</u>

Total Funds	\$0	0.0	\$0	0.0	\$0	0.0	\$0	0.0	N/A N	A/٨
General Fund	(\$23,468)		\$0		\$0		\$0		N/A	
General Fund Exempt	\$0		\$0		\$0		\$0		N/A	
Cash Funds	\$23,468		\$0		\$0		\$0		N/A	

(1) Commissioner's Office and Administrative Services; Worker's Compensation

	FY 2007-08	3	FY 2008-09		FY 2009-10		FY 2009-10		FY 2010-11	
	Actuals	FTE	Actuals	FTE	Appropriated	FTE	Estimate	FTE	Request	FTE
Cash Funds Exempt /										
Reappropriated Funds	\$0		\$0		\$0		\$0		N/A	
Federal Funds	\$0		\$0		\$0		\$0		N/A	

Total Appropriation

Total Funds	\$179,678	0.0	\$229,157	0.0	\$185,9	19 0.0	\$175,559	0.0	\$175,559	0.0
General Fund	\$52,174	0.0	\$66,541	0.0	\$53,9	95 0.0	\$50,978	0.0	\$50,978	0.0
General Fund Exempt	\$0	0.0	\$0	0.0		60 0.0	\$0	0.0	\$0	0.0
Cash Funds	\$86,817	0.0	\$160,586	0.0	\$130,3	0.0	\$123,026	0.0	\$123,026	0.0
Cash Funds Exempt /										
Reappropriated Funds	\$39,096	0.0	\$0	0.0		60 0.0	\$0	0.0	\$0	0.0
Federal Funds	\$1,591	0.0	\$2,030	0.0	\$1,6	17 0.0	\$1,555	0.0	\$1,555	0.0

Request Year Base and Other Adjustments (see Reconciliation for details)

Total Funds	N/A	N/A	N/A	N/A	N/A	N/A	N/	A N/A	\$18,560	0.0
General Fund	N/A		N/A		N/A		N/	A	(\$4,448)	
General Fund Exempt	N/A		N/A		N/A		N/	A	\$0	
Cash Funds	N/A		N/A		N/A		N/	A	\$22,842	
Cash Funds Exempt /										
Reappropriated Funds	N/A		N/A		N/A		N/	A	\$0	
Federal Funds	N/A		N/A		N/A		N/	A	\$166	

Total Spending Authority / Request

Total Funds	\$179,678	0.0	#REF!	0.0	\$185,949	0.0	\$175,559	0.0	\$194,119	0.0
General Fund	\$52,174		\$66,541		\$53,995	0.0	\$50,978	0.0	\$46,530	0.0
General Fund Exempt	\$0		\$0		\$0	0.0	\$0	0.0	\$0	0.0
Cash Funds	\$86,817		#REF!		\$130,307	0.0	\$123,026	0.0	\$145,868	0.0
Cash Funds Exempt /										
Reappropriated Funds	\$39,096		\$0		\$0	0.0	\$0	0.0	\$0	0.0
Federal Funds	\$1,591		#REF!		\$1,647	0.0	\$1,555	0.0	\$1,721	0.0

Expenditures

Total Funds \$179,678 0.0 \$229,157 0.0 N/A N/A	N/A N/A	N/A N/A
---	---------	---------

(1) Commissioner's Office and Administrative Services; Worker's Compensation

	FY 2007-08	6	FY 2008-09		FY 2009-10		FY 2009-10		FY 2010-11	
	Actuals	FTE	Actuals	FTE	Appropriated	FTE	Estimate	FTE	Request	FTE
General Fund	\$52,174		\$66,541		N/A		N/A		N/A	
General Fund Exempt	\$0		\$0		N/A		N/A		N/A	
Cash Funds	\$86,817		\$160,586		N/A		N/A		N/A	
Cash Funds Exempt /										
Reappropriated Funds	\$39,096		\$0		N/A		N/A		N/A	
Federal Funds	\$1,591		\$2,030		N/A		N/A		N/A	

Total Funds	\$0	0.0	#REF!	0.0	N/A	N/A	N/A	N/A	N/A	N/A
General Fund	\$0		\$0		N/A		N/A		N/A	
General Fund Exempt	\$0		\$0		N/A		N/A		N/A	
Cash Funds	\$0		#REF!		N/A		N/A		N/A	
Cash Funds Exempt /										
Reappropriated Funds	\$0		\$0		N/A		N/A		N/A	
Federal Funds	\$0		#REF!		N/A		N/A		N/A	

(1) Commissioner's Office and Administrative Services Operating Expenses

	FY 2007-08	3	FY 2008-09	9	FY 2009-10		FY 2009-10		FY 2010-11	
	Actuals	FTE	Actuals	FTE	Appropriated	FTE	Estimate	FTE	Request	FTE
B 09-259, SB 07-239, HB 08-1	375, Prior Year App	propriation	(Long Bill)							
Total Funds	\$103,552	0.0	\$117,137	0.0	\$117,348	0.0	\$117,348	0.0	\$117,348	0.0
General Fund	\$103,552	0.0	\$117,137	0.0	\$117,348		\$117,348		\$117,348	
General Fund Exempt	\$0		\$0		\$0		\$0		\$0	
Cash Funds	\$0	0.0	\$0	0.0	\$0		\$0		\$0	
Cash Funds Exempt /										
Reappropriated Funds	\$0		\$0		\$0		\$0		\$0	
Federal Funds	\$0	0.0	\$0	0.0	\$0		\$0		\$0	

To

Total Funds	\$103,552	0.0	\$117,137	0.0	\$117,348	0.0	\$117,348	0.0	\$117,	348	0.0
General Fund	\$103,552		\$117,137		\$117,348		\$117,348		\$117,	348	
General Fund Exempt	\$0		\$0		\$0		\$0			\$0	
Cash Funds	\$0		\$0		\$0		\$0			\$0	
Cash Funds Exempt /											
Reappropriated Funds	\$0		\$0		\$0		\$0			\$0	
Federal Funds	\$0		\$0		\$0		\$0			\$0	

Request Year Base and Other Adjustments (see Reconciliation for details)

Total Funds	N/A N/A	\$1,555,222	0.0						
General Fund	N/A		N/A		N/A		N/A	\$296,407	
General Fund Exempt	N/A		N/A		N/A		N/A	\$0	
Cash Funds	N/A		N/A		N/A		N/A	\$1,199,514	
Cash Funds Exempt /									
Reappropriated Funds	N/A		N/A		N/A		N/A	\$0	
Federal Funds	N/A		N/A		N/A		N/A	\$59,301	

Total Spending Authority / Request

Total Funds	\$103,552	0.0	\$117,137	0.0	\$117,348	0.0	\$117,348	0.0	\$1,672,570	0.0
General Fund	\$103,552		\$117,137		\$117,348		\$117,348		\$413,755	
General Fund Exempt	\$0		\$0		\$0		\$0		\$0	
Cash Funds	\$0		\$0		\$0		\$0		\$1,199,514	

(1) Commissioner's Office and Administrative Services Operating Expenses

	FY 2007-08		FY 2008-09)	FY 2009-10		FY 2009-10		FY 2010-11	
	Actuals	FTE	Actuals	FTE	Appropriated	FTE	Estimate	FTE	Request	FTE
Cash Funds Exempt /										
Reappropriated Funds	\$0		\$0		\$0		\$0		\$0	
Federal Funds	\$0		\$0		\$0		\$0		\$59,301	
Expenditures										
Total Funds	\$103,552	0.0	\$115,713	0.0	N/A	N/A	N/A	N/A	N/A	N/A
General Fund	\$103,552		\$115,713		N/A		N/A		N/A	
General Fund Exempt	\$0		\$0		N/A		N/A		N/A	
Cash Funds	\$0		\$0		N/A		N/A		N/A	
Cash Funds Exempt /										
Reappropriated Funds	\$0		\$0		N/A		N/A		N/A	
Federal Funds	\$0		\$0		N/A		N/A		N/A	
Under/(Over) Expenditures										
Total Funds	\$0	0.0	\$1,424	0.0	N/A	N/A	N/A	N/A	N/A	N/A
General Fund	\$0		\$1,424		N/A		N/A		N/A	
General Fund Exempt	\$0		\$0		N/A		N/A		N/A	
Cash Funds	\$0		\$0		N/A		N/A		N/A	
Cash Funds Exempt /										
Reappropriated Funds	\$0		\$0		N/A		N/A		N/A	
Federal Funds	\$0		\$0		N/A		N/A		N/A	

(1) Commissioner's Office and Administrative Services; Legal Services for 4,468 hours

	FY 2007-08	3	FY 2008-09		FY 2009-10		FY 2009-10		FY 2010-11		
	Actuals	FTE	Actuals	FTE	Appropriated	FTE	Estimate	FTE	Request	FTE	
SB 09-259, SB 07-239, HB 08-13	375. Prior Year App	ropriation	(Lona Bill)								
Total Funds	\$306,127	0.0	\$349,064	0.0	\$350,366	0.0	\$350,366	0.0	\$350,366	0.0	
General Fund	\$66,350		\$90,124		\$90,460		\$90,460		\$90,460		
General Fund Exempt	\$0		\$0		\$0		\$0		\$0		
Cash Funds	\$224,443		\$246,529		\$247,449		\$247,449		\$247,449		
Cash Funds Exempt /											
Reappropriated Funds	\$3,431		\$0		\$0		\$0		\$0		
Federal Funds	\$11,903		\$12,411		\$12,457		\$12,457		\$12,457		
HB 08-1281, SB 09-183 (Agency								T			
Total Funds	\$54,323	0.0	\$0	0.0	N/A	N/A	N/A	N/A	N/A	N/A	
General Fund	\$54,323		\$0		N/A		N/A		N/A		
General Fund Exempt	\$0		\$0		N/A		N/A		N/A		
Cash Funds	\$0		\$0		N/A		N/A		N/A		
Cash Funds Exempt /											
Reappropriated Funds	\$0		\$0		\$0		\$0		N/A		
Federal Funds	\$0		\$0		N/A		N/A		N/A		
HB 07-1198(ICS Cash Fund/GF)											
Total Funds	\$0	0.0	\$0	0.0	\$0	0.0	\$0	0.0	N/A	N/A	
General Fund	(\$8,566)	0.0	\$0	0.0	\$0	0.0	\$0	0.0	N/A		
General Fund Exempt	(\$8,300) \$0		\$0		\$0		\$0		N/A		
Cash Funds	\$8,566		\$0		\$0		\$0		N/A		
Cash Funds Exempt /	φ0,000		ψυ		ψυ		ψυ				
Reappropriated Funds	\$0		\$0		\$0		\$0		N/A		
Federal Funds	\$0 \$0		\$0		\$0		\$0		N/A		
	ΨŬ		ψ0	I	ψ0		ψ0	1	14/74		
Total Appropriation											
Total Funds	\$360,450	0.0	\$349,064	0.0	\$350,366	0.0	\$350,366	0.0	\$350,366	0.0	
General Fund	\$112,107	0.0	\$90,124	0.0	\$90,460	0.0	\$90,460	0.0	\$90,460	0.0	
General Fund Exempt	\$0	0.0	\$0	0.0	\$0	0.0	\$0	0.0	\$0	0.0	
Cash Funds	\$233,009	0.0	\$246,529	0.0	\$247,449	0.0	\$247,449	0.0	\$247,449	0.0	
Cash Funds Exempt /											
Reappropriated Funds	\$3,431	0.0	\$0	0.0	\$0	0.0	\$0	0.0	\$0	0.0	

(1) Commissioner's Office and Administrative Services; Legal Services for 4,468 hours

	FY 2007-08	3	FY 2008-09		FY 2009-10		FY 2009-10		FY 2010-11	
	Actuals	FTE	Actuals	FTE	Appropriated	FTE	Estimate	FTE	Request	FTE
Federal Funds	\$11,903	0.0	\$12,411	0.0	\$12,457	0.0	\$12,457	0.0	\$12,457	0.0
Year-End Transfers										
Total Funds	\$2,962		\$0		N/A		N/A		N/A	
General Fund	\$0		\$0		N/A		N/A		N/A	
General Fund Exempt	\$0		\$0		N/A		N/A		N/A	
Cash Funds	\$0		\$0		N/A		N/A		N/A	
Cash Funds Exempt /										
Reappropriated Funds	\$2,962		\$0		N/A		N/A		N/A	
Federal Funds	\$0		\$0		N/A		N/A		N/A	

Request Year Base and Other Adjustments (see Reconciliation for details)

Total Funds	N/A	\$0	0.0							
General Fund	N/A		N/A		N/A		N/A		(\$6,852)	
General Fund Exempt	N/A		N/A		N/A		N/A		\$0	
Cash Funds	N/A		N/A		N/A		N/A		\$6,852	
Cash Funds Exempt /										
Reappropriated Funds	N/A		N/A		N/A		N/A		\$0	
Federal Funds	N/A		N/A		N/A		N/A		\$0	

Total Spending Authority / Request

Total Funds	\$363,412	0.0	#REF!	0.0	\$350,366	0.0	\$350,366	0.0	\$350,366	0.0
General Fund	\$112,107		\$90,124		\$90,460	0.0	\$90,460	0.0	\$83,608	0.0
General Fund Exempt	\$0		\$0		\$0	0.0	\$0	0.0	\$0	0.0
Cash Funds	\$233,009		#REF!		\$247,449	0.0	\$247,449	0.0	\$254,301	0.0
Cash Funds Exempt /										
Reappropriated Funds	\$6,393		\$0		\$0	0.0	\$0	0.0	\$0	0.0
Federal Funds	\$11,903		#REF!		\$12,457	0.0	\$12,457	0.0	\$12,457	0.0

Expenditures

Total Funds	\$285,799	0.0	\$320,863	0.0	N/A	N/A	N/A	N/A	N/A	N/A
General Fund	\$106,583		\$75,091		N/A		N/A		N/A	
General Fund Exempt	\$0		\$0		N/A		N/A		N/A	
Cash Funds	\$157,291		\$228,772		N/A		N/A		N/A	

(1) Commissioner's Office and Administrative Services; Legal Services for 4,468 hours

	FY 2007-08	5	FY 2008-09		FY 2009-10		FY 2009-10		FY 2010-11	
	Actuals	FTE	Actuals	FTE	Appropriated	FTE	Estimate	FTE	Request	FTE
Cash Funds Exempt /										
Reappropriated Funds	\$6,392		\$0		N/A		N/A		N/A	
Federal Funds	\$15,533		\$17,000		N/A		N/A		N/A	

Total Funds	\$77,613	0.0	#REF!	0.0	N/A	N/A	N/A	N/A	N/A	N/A
General Fund	\$5,524		\$15,033		N/A		N/A		N/A	
General Fund Exempt	\$0		\$0		N/A		N/A		N/A	
Cash Funds	\$75,718		#REF!		N/A		N/A		N/A	
Cash Funds Exempt /										
Reappropriated Funds	\$1		\$0		N/A		N/A		N/A	
Federal Funds	(\$3,630)		#REF!		N/A		N/A		N/A	

(1) Commissioner's Office and Administrative Services; Multiuse Network Payments

	FY 2007-08		FY 2008-09		FY 2009-10		FY 2009-10		FY 2010-11	
	Actuals	FTE	Actuals	FTE	Appropriated	FTE	Estimate	FTE	Request	FTE
SB 09-259, SB 07-239, HB 08-1	375, Prior Year App	oropriatio	on (Long Bill)							
Total Funds	\$16,042		\$0	0.0	\$0	0.0	\$0	0.0	\$0	0.0
General Fund	\$16,042		\$0		\$0		\$0		\$0	
General Fund Exempt	\$0		\$0		\$0		\$0		\$0	
Cash Funds	\$0		\$0		\$0		\$0		\$0	
Cash Funds Exempt /										
Reappropriated Funds	\$0		\$0		\$0		\$0		\$0	
Federal Funds	\$0		\$0		\$0		\$0		\$0	
	. Our relation and all Dilli									
HB 08-1281, SB 09-183 (Agenc Total Funds			<u></u>	0.0	N/A	N/A	N/A	N/A	N/A	N/A
General Fund	(\$16,042) (\$16,042)	0.0	\$0 \$0	0.0	N/A N/A	IN/A	N/A	IN/A	N/A N/A	
	(\$16,042)		\$0		N/A N/A		N/A	-	N/A N/A	
General Fund Exempt Cash Funds	\$0		\$0		N/A N/A		N/A		N/A N/A	
Cash Funds Exempt /	ወ				IN/A		IN/A		IN/A	
Reappropriated Funds	\$0		\$0		\$0		\$0		N/A	
Federal Funds	\$0		\$0						N/A N/A	
Federal Fullus	φυ		φυ		IN/A		IN/A		IN/A	
otal Appropriation										
Total Funds	\$0	0.0	\$0	0.0	\$0	0.0	\$0	0.0	\$0	0.0
General Fund	\$0	0.0	\$0	0.0	\$0	0.0	\$0	0.0	\$0	0.0
General Fund Exempt	\$0	0.0	\$0	0.0	\$0	0.0	\$0	0.0	\$0	0.0
Cash Funds	\$0	0.0	\$0	0.0	\$0	0.0	\$0	0.0	\$0	0.0
Cash Funds Exempt /										
Reappropriated Funds	\$0	0.0	\$0	0.0	\$0	0.0	\$0	0.0	\$0	0.0
Federal Funds	\$0	0.0	\$0	0.0	\$0	0.0	\$0	0.0	\$0	0.0
			('							
Request Year Base and Other A					N1/A	N1/A	N1/A		¢404.070	
Total Funds	N/A	N/A		N/A	N/A		N/A	N/A	\$131,370	0.0
General Fund	N/A		N/A		N/A		N/A	$\left \right $	\$51,540	
General Fund Exempt	N/A		N/A		N/A		N/A	$\left \right $	\$0 \$70 820	
Cash Funds	N/A		N/A		N/A		N/A	+ +	\$79,830	
Cash Funds Exempt /	51/A		N1/A				N 1 / A		* ~	
Reappropriated Funds	N/A		N/A		N/A		N/A		\$0	

(1) Commissioner's Office and Administrative Services; Multiuse Network Payments

	FY 2007-08		FY 2008-0	9		FY 2009-10		FY 2009-10			FY 2010-11	
	Actuals	FTE	Actuals	FTE	-	Appropriated	FTE	Estimate	FTE		Request	FTE
Federal Funds	N/A		N/	Ά	\Box	N/A		N/A			\$0	
Total Spending Authority / Rec			"DEE!		. 						<u> </u>	
Total Funds	\$0	0.0	#REF!	0.0	┿──	\$0	0.0	\$0	0.0		\$131,370	0.0
General Fund	\$0		\$		—	\$0	0.0	\$0	0.0		\$51,540	0.0
General Fund Exempt	\$0		\$	0	–	\$0	0.0	\$0	0.0		\$0	0.0
Cash Funds	\$0		#REF!		┢	\$0	0.0	\$0	0.0		\$79,830	0.0
Cash Funds Exempt /				-								
Reappropriated Funds	\$0		\$	0	┢	\$0	0.0	\$0	0.0		\$0	0.0
Federal Funds	\$0		#REF!			\$0	0.0	\$0	0.0		\$0	0.0
Expenditures Total Funds	\$0	0.0	\$		F	N/A	N/A	N/A	N/A		N/A	
General Fund	\$0	0.0	\$		1	N/A	,	N/A	, / .		N/A	
General Fund Exempt	\$0		\$			N/A		N/A			N/A	
Cash Funds	\$0		\$	0		N/A		N/A			N/A	1
Cash Funds Exempt /												1
Reappropriated Funds	\$0		\$	0		N/A		N/A			N/A	
Federal Funds	\$0		\$	0		N/A		N/A			N/A	
Under/(Over) Expenditures	^				-					 		
Total Funds	\$0	0.0	#REF!	0.0	ــــ	N/A	N/A	N/A	N/A		N/A	
General Fund	\$0		\$		┶	N/A		N/A			N/A	
General Fund Exempt	\$0		\$	0	┢	N/A		N/A			N/A	
Cash Funds	\$0		#REF!	_	\vdash	N/A		N/A			N/A	
Cash Funds Exempt /											-	
Reappropriated Funds	\$0		\$	0	\bot	N/A		N/A			N/A	
Federal Funds	\$0		#REF!			N/A		N/A			N/A	

(1) Commissioner's Office and Administrative Services; Purchase of Services from Computer Center

FY 2007-08		FY 2008-09		FY 2009-10		FY 2009-10		FY 2010-11	
Actuals	FTE	Actuals	FTE	Appropriated	FTE	Estimate	FTE	Request	FTE
75 Prior Vear Ann	ropriation	(Long Bill)							
			0.0	\$24,086	0.0	\$24.086	0.0	\$24,086	0.0
	0.0	. ,	0.0	. ,	0.0	. ,	0.0	. ,	
						. ,			
+ -									
\$0		\$0		\$0		\$0		\$0	
\$0		\$0		\$0		\$0		\$0	
		1					· · ·	-	
	0.0		0.0				N/A		N/
\$0		\$0		N/A		N/A		N/A	
\$0		\$0						N/A	
\$0		\$0		N/A		N/A		N/A	
AA ((<u> </u>		.	_
-									0.
-									0.
\$0	0.0	\$0	0.0	\$0	0.0	\$0	0.0	\$0	0.
									0.
\$0	0.0	\$0	0.0	\$0	0.0	\$0	0.0	\$0	0.
iustmente (see De	oonoiliotio	n for dotaila)							
			NI/A	Ν/Λ	NI/A	NI/A	Ν/Λ	\$365 242	0.
N/A		N/A				N/A		\$263,051	0.
IN/A		N/A		N/A		N/A		\$0	<u> </u>
NI/A									
N/A N/A									
N/A N/A		N/A N/A		N/A		N/A		\$102,191	
	Actuals 75, Prior Year App \$941 \$941 \$0 \$0 \$0 \$0 \$0 \$0 \$0 \$0 \$0 \$0 \$0 \$0 \$0	75, Prior Year Appropriation \$941 \$0	Actuals FTE Actuals 75, Prior Year Appropriation (Long Bill) \$941 0.0 \$24,086 \$941 0.0 \$24,086 \$0 \$941 \$24,086 \$0 \$0 \$0 \$0 \$0 \$0 \$0 \$0 \$0 \$0 \$0 \$0 \$0 \$0 \$0 \$0 \$0 \$0 \$0 \$0 \$0 \$0 \$0 \$0 \$0 \$0 \$0 \$0 \$0 \$0 \$0 \$0 \$0 \$0 \$0 \$0 \$0 \$0 \$0 \$0 \$0 \$0 \$0 \$0 \$0 \$0 \$0 \$0 \$0 \$0 \$0 \$0 \$0 \$0 \$0 \$0 \$0 \$0 \$0 \$0 \$0 \$0 \$0 \$0 \$0 \$0	Actuals FTE Actuals FTE 75, Prior Year Appropriation (Long Bill) \$941 0.0 \$24,086 0.0 \$941 0.0 \$24,086 0.0 \$0 <	Actuals FTE Actuals FTE Appropriated 75, Prior Year Appropriation (Long Bill) \$24,086 0.0 \$24,086 \$941 0.0 \$24,086 0.0 \$24,086 \$941 \$24,086 \$24,086 \$24,086 \$0 \$0 \$0 \$0 \$0 \$0 \$0 \$0 \$0 \$0 \$0 \$0 \$0 \$0 \$0 \$0 \$0 \$0 \$0 \$0 \$0 \$0 \$0 \$0 \$0 \$0 \$0 \$0 \$0 \$0 \$0 \$0 \$0 \$0 \$0 \$0 \$0 \$0 \$0 \$0 \$0 \$0 \$0 \$0 \$0 \$0 \$0 \$0 \$0 \$0 \$0 \$0 \$0 \$0 \$0 \$0 \$0 \$0 \$0 \$0 \$0 \$0 \$0 <	Actuals FTE Actuals FTE Appropriated FTE 75, Prior Year Appropriation (Long Bill) \$941 0.0 \$24,086 0.0 \$24,086 0.0 \$941 \$24,086 0.0 \$24,086 0.0 \$24,086 0.0 \$0 \$0 \$0 \$0 \$0 \$0 \$0 \$0 \$0 \$0 \$0 \$0 \$0 \$0 \$0 \$0 \$0 \$0 \$0 \$0 \$0 \$0 \$0 \$0 \$0 \$0 \$0 \$0 \$0 \$0 \$0 \$0 \$0 \$0 \$0 \$0 \$0 \$0 \$0 \$0 \$0 \$0 \$0 \$0 \$0 \$0 \$0 \$0 \$0 \$0 \$0 \$0 \$0 \$0 \$0 \$0 \$0 \$0 \$0 \$0 \$0 \$0 \$0 \$0 \$0 \$0	Actuals FTE Actuals FTE Appropriated FTE Estimate 75, Prior Year Appropriation (Long Bill) \$24,086 0.0 \$24,086 0.0 \$24,086 \$24,086 \$24,086 \$24,086 \$24,086 \$24,086 \$24,086 \$24,086 \$24,086 \$24,086 \$24,086 \$24,086 \$24,086 \$24,086 \$24,086 \$24,086 \$24,086 \$0	Actuals FTE Actuals FTE Appropriated FTE Estimate FTE 75, Prior Year Appropriation (Long Bill) \$941 0.0 \$24,086 0.0 \$24,086 0.0 \$941 \$24,086 0.0 \$24,086 \$24,086 \$24,086 0.0 \$0 \$0 \$0 \$0 \$0 \$0 \$0 \$0 \$0 \$0 \$0 \$0 \$0 \$0 \$0 \$0 \$0 \$0 \$0 \$0 \$0 \$0 \$0 \$0 \$0 \$0 \$0 \$0 \$0 \$0 \$0 \$0 \$0 \$0 \$0 \$0 \$0 \$0 \$0 \$0 \$0 \$0 \$0 \$0 \$0 \$0 \$0 \$0 \$0 \$0 \$0 \$0 \$0 \$0 \$0 \$0 \$0 \$0 \$0 \$0 \$0 \$0 \$0 \$0	Actuals FTE Actuals FTE Appropriated FTE Estimate FTE Request 75, Prior Year Appropriation (Long Bill) \$941 0.0 \$24,086 0.0 \$24,086 0.0 \$24,086 0.0 \$24,086 \$30

(1) Commissioner's Office and Administrative Services; Purchase of Services from Computer Center

	FY 2007-08		FY 2008-09		FY 2009-10		FY 2009-10		FY 2010-11	
	Actuals	FTE	Actuals	FTE	Appropriated	FTE	Estimate	FTE	Request	FTE
Federal Funds	N/A		N/A		N/A		N/A		\$0	
Total Spending Authority / Rec				· · · · ·	1 .					
Total Funds	\$644	0.0	#REF!	0.0	\$24,086	0.0	\$24,086	0.0	\$389,328	0.0
General Fund	\$644		\$24,086		\$24,086	0.0	\$24,086	0.0	\$287,137	0.0
General Fund Exempt	\$0		\$0		\$0	0.0	\$0	0.0	\$0	0.0
Cash Funds	\$0		#REF!		\$0	0.0	\$0	0.0	\$102,191	0.0
Cash Funds Exempt /										
Reappropriated Funds	\$0		\$0		\$0	0.0	\$0	0.0	\$0	0.0
Federal Funds	\$0		#REF!		\$0	0.0	\$0	0.0	\$0	0.0
General Fund General Fund Exempt Cash Funds Cash Funds Exempt / Reappropriated Funds	\$644 \$0 \$0 \$0		\$24,086 \$0 \$0 \$0		N/A N/A N/A		N/A N/A N/A N/A		N/A N/A N/A N/A	
Federal Funds	\$0		\$0		N/A		N/A		N/A	
Under/(Over) Expenditures	(\$0)	0.0	#REF!	0.0	N/A	N/A	N/A	N/A	N/A	N/A
General Fund	(\$0)		\$0		N/A		N/A		N/A	
General Fund Exempt	\$0		\$0		N/A		N/A		N/A	
Cash Funds	\$0		#REF!		N/A		N/A		N/A	
Cash Funds Exempt /										
Reappropriated Funds	\$0		\$0		N/A		N/A		N/A	
Federal Funds	\$0		#REF!		N/A		N/A		N/A	

(1) Commissioner's Office and Administrative Services; Management and Administration of OIT

	FY 2007-08	3	FY 2008-09		FY 2009-10		FY 2009-10	FY 2009-10	
	Actuals	FTE	Actuals	FTE	Appropriated	FTE	Estimate	FTE	Request
SB 09-259, SB 07-239, HB 08-13	75, Prior Year App	ropriation (Long Bill)						
Total Funds	\$941	0.0	\$0	0.0	\$11,657	0.0	\$11,657	0.0	\$11,657
General Fund	\$0		\$0		\$11,657		\$11,657		\$11,657
General Fund Exempt	\$0		\$0		\$0		\$0		\$0
Cash Funds	\$0		\$0		\$0		\$0		\$0
Cash Funds Exempt /									
Reappropriated Funds	\$0		\$0		\$0		\$0		\$0
Federal Funds	\$0		\$0		\$0		\$0		\$0
HB 08-1281, SB 09-183 (Agency					-				
Total Funds	\$0	0.0	\$11,107	0.0	N/A	N/A	N/A	N/A	N/A
General Fund	\$0		\$11,107		N/A		N/A		N/A
General Fund Exempt	\$0		\$0		N/A		N/A		N/A
Cash Funds	\$0		\$0		N/A		N/A		N/A
Cash Funds Exempt /									
Reappropriated Funds	\$0		\$0		\$0		\$0		N/A
Federal Funds	\$0		\$0		N/A		N/A		N/A
ES Budget Reductions									
Total Funds	\$0	0.0	\$0	0.0	\$0	0.0	(\$1,652)	0.0	N/A
General Fund	\$0		\$0		\$0		(\$1,652)		N/A
General Fund Exempt	\$0		\$0		\$0		\$0		N/A
Cash Funds	\$0		\$0		\$0		\$0		N/A
Cash Funds Exempt /									
Reappropriated Funds	\$0		\$0		\$0		\$0		N/A
Federal Funds	\$0		\$0		\$0		\$0		N/A
Total Appropriation	^		• • • • • • • • •		A 44.057		* 40.005		* 4 4 0 5 T
Total Funds	\$0	0.0	\$11,107	0.0	\$11,657	0.0	\$10,005	0.0	\$11,657
General Fund	\$0	0.0	\$11,107	0.0	\$11,657	0.0	\$10,005	0.0	\$11,657
General Fund Exempt	\$0	0.0	\$0	0.0	\$0	0.0	\$0	0.0	\$0
Cash Funds	\$0	0.0	\$0	0.0	\$0	0.0	\$0	0.0	\$0
Cash Funds Exempt /									
Reappropriated Funds	\$0	0.0	\$0	0.0	\$0	0.0	\$0	0.0	\$0
Federal Funds	\$0	0.0	\$0	0.0	\$0	0.0	\$0	0.0	\$0

1331 Supplemental #1 (Short Title)

Total Funds	N/A	N/A	N/A	N/A	N/A	N/A	\$0	0.0	N/A
General Fund	N/A		N/A		N/A		\$0		N/A
General Fund Exempt	N/A		N/A		N/A		\$0		N/A
Cash Funds	N/A		N/A		N/A		\$0		N/A
Cash Funds Exempt /									
Reappropriated Funds	N/A		N/A		N/A		\$0		N/A
Federal Funds	N/A		N/A		N/A		\$0		N/A

Request Year Base and Other Adjustments (see Reconciliation for details)

Total Funds	N/A		\$123,081							
									-	
General Fund	N/A		N/A		N/A		N/A			\$92,940
General Fund Exempt	N/A		N/A		N/A		N/A			\$0
Cash Funds	N/A		N/A		N/A		N/A			\$30,141
Cash Funds Exempt /										
Reappropriated Funds	N/A		N/A		N/A		N/A			\$0
Federal Funds	N/A		N/A		N/A		N/A			\$0

Total Spending Authority / Request

Total Funds	\$0	0.0	#REF!	0.0	\$11,657	0.0	\$10,005	0.0	\$134,73
General Fund	\$0		\$11,107		\$11,657	0.0	\$10,005	0.0	\$104,59
General Fund Exempt	\$0		\$0		\$0	0.0	\$0	0.0	\$
Cash Funds	\$0		#REF!		\$0	0.0	\$0	0.0	\$30,14
Cash Funds Exempt /									
Reappropriated Funds	\$0		\$0		\$0	0.0	\$0	0.0	\$
Federal Funds	\$0		#REF!		\$0	0.0	\$0	0.0	\$

Expenditures


Total Funds	\$0	0.0	\$11,107	0.0	N/A	N/A	N/A	N/A	N/A
General Fund	\$0		\$11,107		N/A		N/A		N/A
General Fund Exempt	\$0		\$0		N/A		N/A		N/A
Cash Funds	\$0		\$0		N/A		N/A		N/A
Cash Funds Exempt /									
Reappropriated Funds	\$0		\$0		N/A		N/A		N/A
Federal Funds	\$0		\$0		N/A		N/A		N/A

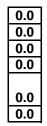
Total Funds	(\$0)	0.0	#REF!	0.0	N/A	N/A	N/A	N/A	N/A
General Fund	(\$0)		\$0		N/A		N/A		N/A
General Fund Exempt	\$0		\$0		N/A		N/A		N/A
Cash Funds	\$0		#REF!		N/A		N/A		N/A
Cash Funds Exempt /									
Reappropriated Funds	\$0		\$0		N/A		N/A		N/A
Federal Funds	\$0		#REF!		N/A		N/A		N/A



FTE



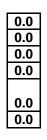




Section 13 Page3











Section 13 Page4

(1) Commissioner's Office and Administrative Services; Payment to Risk Management and Property Funds

	FY 2007-08	FY 2007-08		FY 2008-09			FY 2009-10		FY 2010-11	
	Actuals	FTE	Actuals	FTE	Appropriated	FTE	Estimate	FTE	Request	FTE
SB 09-259, SB 07-239, HB 08-1	1375, Prior Year App	ropriation	(Long Bill)							
Total Funds	\$201,706	0.0	\$187,542	0.0	\$167,913	0.0	\$167,913	0.0	\$167,913	0.0
General Fund	\$89,591		\$71,313		\$63,849		\$63,849		\$63,849	
General Fund Exempt	\$0		\$0		\$0		\$0		\$0	
Cash Funds	\$61,618		\$114,768		\$102,756		\$102,756		\$102,756	
Cash Funds Exempt /										1
Reappropriated Funds	\$48,927		\$0		\$0		\$0		\$0	
Federal Funds	\$1,570		\$1,461		\$1,308		\$1,308		\$1,308	1

HB 08-1281, SB 09-183 (Agency Supplemental Bill)

Total Funds	(\$71,246)	0.0	\$0	0.0	N/A	N/A	N/A	N/A	N/A N//
General Fund	(\$27,091)		\$0		N/A		N/A		N/A
General Fund Exempt	\$0		\$0		N/A		N/A		N/A
Cash Funds	(\$26,318)		\$0		N/A		N/A		N/A
Cash Funds Exempt /									
Reappropriated Funds	(\$17,282)		\$0		\$0		\$0		N/A
Federal Funds	(\$555)		\$0		N/A		N/A		N/A

HB 07-1198(ICS Cash Fund/GF)/ES Budget Reductions

Total Funds	\$0	0.0	\$0	0.0	\$0 0	0.0	(\$11,769)	0.0	N/A	N/A
General Fund	(\$12,892)		\$0		\$0		(\$4,475)		N/A	
General Fund Exempt	\$0		\$0		\$0		\$0		N/A	
Cash Funds	\$12,892		\$0		\$0		(\$7,202)		N/A	
Cash Funds Exempt /										
Reappropriated Funds	\$0		\$0		\$0		\$0		N/A	
Federal Funds	\$0		\$0		\$0		(\$92)		N/A	

Total Appropriation

Total Funds	\$130,460	0.0	\$187,542	0.0	\$167,913	0.0	\$156,144	0.0	\$167,913	0.0
General Fund	\$49,608	0.0	\$71,313	0.0	\$63,849	0.0	\$59,374	0.0	\$63,849	0.0
General Fund Exempt	\$0	0.0	\$0	0.0	\$0	0.0	\$0	0.0	\$0	0.0
Cash Funds	\$48,192	0.0	\$114,768	0.0	\$102,756	0.0	\$95,554	0.0	\$102,756	0.0

(1) Commissioner's Office and Administrative Services; Payment to Risk Management and Property Funds

	FY 2007-08	FY 2007-08		FY 2008-09		FY 2009-10		FY 2009-10		FY 2010-11		
	Actuals	FTE	Actuals	FTE		Appropriated	FTE		Estimate	FTE	Request	FTE
Cash Funds Exempt /												
Reappropriated Funds	\$31,645	0.0	\$0	0.0		\$0	0.0		\$0	0.0	\$0	0.0
Federal Funds	\$1,015	0.0	\$1,461	0.0		\$1,308	0.0		\$1,216	0.0	\$1,308	8 0.0
-	- <u>-</u>		• · · · · · · · · · · · · · · · · · · ·								•	

Request Year Base and Other Adjustments (see Reconciliation for details)

Total Funds	N/A	(\$130,379)	0.0							
General Fund	N/A		N/A		N/A		N/A		(\$52,067)	
General Fund Exempt	N/A		N/A		N/A		N/A		\$0	
Cash Funds	N/A		N/A		N/A		N/A		(\$77,297)	
Cash Funds Exempt /										
Reappropriated Funds	N/A		N/A		N/A		N/A		\$0	
Federal Funds	N/A		N/A		N/A		N/A		(\$1,015)	

Total Spending Authority / Request

Total Funds	#REF!	0.0	#REF!	0.0	\$167,913	0.0	\$156,144	0.0	\$37,534	0.0
General Fund	\$49,608		\$71,313		\$63,849	0.0	\$59,374	0.0	\$11,782	0.0
General Fund Exempt	\$0		\$0		\$0	0.0	\$0	0.0	\$0	0.0
Cash Funds	\$48,192		#REF!		\$102,756	0.0	\$95,554	0.0	\$25,459	0.0
Cash Funds Exempt /										
Reappropriated Funds	\$31,645		\$0		\$0	0.0	\$0	0.0	\$0	0.0
Federal Funds	#REF!		#REF!		\$1,308	0.0	\$1,216	0.0	\$293	0.0

Expenditures

Total Funds	\$130,460	0.0	\$187,542	0.0	N/A	N/A	N/A	N/A	N/A	N/A
General Fund	\$49,608		\$71,313		N/A		N/A		N/A	
General Fund Exempt	\$0		\$0		N/A		N/A		N/A	
Cash Funds	\$48,192		\$114,768		N/A		N/A		N/A	
Cash Funds Exempt /										
Reappropriated Funds	\$31,645		\$0		N/A		N/A		N/A	
Federal Funds	\$1,015		\$1,461		N/A		N/A		N/A	

Total Funds	#REF!	0.0	#REF!	0.0	N/A	N/A	N/A	N/A	N/A	N/A
General Fund	\$0		\$0		N/A		N/A		N/A	
General Fund Exempt	\$0		\$0		N/A		N/A		N/A	

(1) Commissioner's Office and Administrative Services; Payment to Risk Management and Property Funds

	FY 2007-08	3	FY 2008-09	FY 2008-09			FY 2009-10		FY 2010-11	
	Actuals	FTE	Actuals	FTE	Appropriated	FTE	Estimate	FTE	Request	FTE
Cash Funds	\$0		#REF!		N/A		N/A		N/A	A l
Cash Funds Exempt /										
Reappropriated Funds	\$0		\$0		N/A		N/A		N/A	A
Federal Funds	#REF!		#REF!		N/A		N/A		N/A	A

(1) Commissioner's Office and Administrative Services; Vehicle Lease Payments

	FY 2007-08	}	FY 2008-09		FY 2009-10		FY 2009-10		FY 2010-11	
	Actuals	FTE	Actuals	FTE	Appropriated	FTE	Estimate	FTE	Request	FTE
B 09-259, SB 07-239, HB 08-	1375 Drior Vear App	ropriation (I	ong Bill)							
Total Funds	\$182,681	0.0	\$195,168	0.0	\$226,932	0.0	\$226,932	0.0	\$229,406	0.0
General Fund	\$98,083		\$81,219		\$94,437		\$94,437		\$94,437	
General Fund Exempt	\$0		\$0		\$0		\$0		\$0	
Cash Funds	\$80,814		\$109,920		\$127,810		\$127,810		\$130,284	
Cash Funds Exempt /			. ,							
Reappropriated Funds	\$0		\$0		\$0		\$0		\$0	
Federal Funds	\$3,784		\$4,029		\$4,685		\$4,685		\$4,685	
B 08-1281, SB 09-183 (Agend										
Total Funds	(\$23,191)	0.0	\$0	0.0	N/A	N/A	N/A	N/A	N/A	N//
General Fund	(\$9,604)		\$0		N/A		N/A		N/A	
General Fund Exempt	\$0		\$0		N/A		N/A		N/A	
Cash Funds	(\$13,107)		\$0		N/A		N/A		N/A	
Cash Funds Exempt /										
Reappropriated Funds	\$0		\$0		\$0		\$0		N/A	
Federal Funds	(\$480)		\$0		N/A		N/A		N/A	
B 07-239, HB 08-1375 (Long										
Total Funds	\$0	0.0	\$0	0.0	N/A	N/A	N/A	N/A	N/A	N/A
General Fund	(\$22,426)		\$0		N/A		N/A		N/A	
General Fund Exempt	\$0		\$0		N/A		N/A		N/A	
Cash Funds	\$22,426		\$0		N/A		N/A		N/A	
Cash Funds Exempt /										
Reappropriated Funds	\$0		\$0		\$0		\$0		N/A	
Federal Funds	\$0		\$0		N/A		N/A		N/A	
B 09-118										
Total Funds	\$0	0.0	\$0	0.0	\$2,474	0.0	\$2,474	0.0	N/A	N//
General Fund	\$0		\$0		\$0		\$0		N/A	
General Fund Exempt	\$0		\$0		\$0		\$0		N/A	
Cash Funds	\$0		\$0		\$2,474		\$2,474		N/A	
Cash Funds Exempt /										
Reappropriated Funds	\$0		\$0		\$0		\$0		N/A	

(1) Commissioner's Office and Administrative Services; Vehicle Lease Payments

	FY 2007-08	3	FY 2008-09		FY 2009-10		FY 2009-10		FY 2010-11	
	Actuals	FTE	Actuals	FTE	Appropriated	FTE	Estimate	FTE	Request	FTE
Federal Funds	\$0		\$0		\$0		\$0		N/A	
HB 07-1198(ICS Cash Fund/GF)/	¥		¢0	0.0	\$0	0.0	(\$9,281)		N1/A	
Total Funds General Fund	\$0 (\$8,566)	0.0	\$0 \$0	0.0	\$0 \$0	0.0	(\$9,261)		N/A N/A	
General Fund Exempt	(\$8,500) \$0		\$0		\$0		\$0		N/A	
Cash Funds	\$8,566		\$0		\$0		(\$5,227)		N/A N/A	
Cash Funds Exempt /	ΦΟ,Ο Ο		φυ		م 0		(\$3,227)		IN/A	
Reappropriated Funds	\$0		\$0		\$0		\$0		N/A	
Federal Funds	\$0 \$0		\$0		\$0		(\$192)		N/A N/A	
Federal Fullus	φυ		φυ		φυ		(\$192)		IN/A	
Total Appropriation										
Total Funds	\$159,490	0.0	\$195,168	0.0	\$229,406	0.0	\$220,125	0.0	\$229,406	0.0
General Fund	\$57,487	0.0	\$81,219		\$94,437	0.0	\$90,575	0.0	\$94,437	0.0
General Fund Exempt	\$0	0.0	\$0	0.0	\$0	0.0	\$0	0.0	\$0	0.0
Cash Funds	\$98,699	0.0	\$109,920		\$130,284	0.0	\$125,057	0.0	\$130,284	0.0
Cash Funds Exempt /	+,		<i> </i>				<i> </i>			
Reappropriated Funds	\$0	0.0	\$0	0.0	\$0	0.0	\$0	0.0	\$0	0.0
Federal Funds	\$3,304	0.0	\$4,029	0.0	\$4,685	0.0	\$4,493	0.0	\$4,685	
	, , , , , , , , , , , , , , , , , , ,		+)		+ ,		÷,		+ ,	
Request Year Base and Other Ac	djustments (see Re	conciliatio	on for details)							
Total Funds	N/A	N/A	N/A	N/A	N/A	N/A	N/A	N/A	\$2,093	0.0
General Fund	N/A		N/A		N/A		N/A		(\$21,225)	
General Fund Exempt	N/A		N/A		N/A		N/A		\$0	
Cash Funds	N/A		N/A		N/A		N/A		\$23,318	
Cash Funds Exempt /										
Reappropriated Funds	N/A		N/A		N/A		N/A		\$0	
Federal Funds	N/A		N/A		N/A		N/A		\$0	
Total Spending Authority / Req										
Total Funds	\$159,490	0.0	#REF!	0.0	\$229,406	0.0	\$220,125		\$231,499	
Conoral Fund	¢57.497		¢91 210		¢04 427	00	¢00 575	0.0	\$72,010	00

Total Funds	\$159,490	0.0	#REF!	0.0	\$229,406	0.0	\$220,125	0.0	\$231,499	0.0
General Fund	\$57,487		\$81,219		\$94,437	0.0	\$90,575	0.0	\$73,212	0.0
General Fund Exempt	\$0		\$0		\$0	0.0	\$0	0.0	\$0	0.0
Cash Funds	\$98,699		#REF!		\$130,284	0.0	\$125,057	0.0	\$153,602	0.0

(1) Commissioner's Office and Administrative Services; Vehicle Lease Payments

	FY 2007-08	6	FY 2008-09		FY 2009-10		FY 2009-10		FY 2010-11	
	Actuals	FTE	Actuals	FTE	Appropriated	FTE	Estimate	FTE	Request	FTE
Cash Funds Exempt /										
Reappropriated Funds	\$0		\$0		\$0	0.0	\$0	0.0	\$0	0.0
Federal Funds	\$3,304		#REF!		\$4,685	0.0	\$4,493	0.0	\$4,685	0.0
Expenditures				-	-		-			
Total Funds	\$134,770	0.0	\$168,436	0.0	N/A	N/A	N/A	N/A	N/A	N/A
General Fund	\$42,270		\$50,043		N/A		N/A		N/A	
General Fund Exempt	\$0		\$0		N/A		N/A		N/A	
Cash Funds	\$69,005		\$92,980		N/A		N/A		N/A	
Cash Funds Exempt /										
Reappropriated Funds	\$0		\$0		N/A		N/A		N/A	
Federal Funds	\$23,495		\$25,413		N/A		N/A		N/A	

Total Funds	\$24,720	0.0	#REF!	0.0	N/A	N/A	N/A	N/A	N/A	N/A
General Fund	\$15,217		\$31,176		N/A		N/A		N/A	
General Fund Exempt	\$0		\$0		N/A		N/A		N/A	
Cash Funds	\$29,694		#REF!		N/A		N/A		N/A	
Cash Funds Exempt /										
Reappropriated Funds	\$0		\$0		N/A		N/A		N/A	
Federal Funds	(\$20,191)		#REF!		N/A		N/A		N/A	

(1) Commissioner's Office and Administrative Services; Information Technology Asset Maintenance

	FY 2007-08		FY 2008-09			FY 2009-10		FY 2009-10		FY 2010-11	
	Actuals	FTE	Actuals	FTE	-	Appropriated	FTE	Estimate	FTE	Request	FTE
SB 09-259, SB 07-239, HB 08-13					1	* (=0 0 0 (* (= 0, 0, 0, 1)			
Total Funds	\$111,405	0.0	\$153,031	0.0		\$153,031	0.0	 \$153,031	0.0	 \$153,031	0.0
General Fund	\$45,239		\$42,041			\$42,041		 \$42,041		 \$42,041	
General Fund Exempt	\$0		\$0			\$0		\$0		 \$0	
Cash Funds	\$60,540		\$110,990			\$110,990		\$110,990		\$110,990	
Cash Funds Exempt /											l
Reappropriated Funds	\$5,626		\$0			\$0		\$0		\$0	
Federal Funds	\$0		\$0			\$0		\$0		\$0	
Total Appropriation			A - - - - - - - - - -		<u> </u>	* • • • • • • •		 A - = = = = = :		 A 1 - - - - -	
Total Funds	\$111,405	0.0	\$153,031	0.0		\$153,031	0.0	\$153,031	0.0	 \$153,031	0.0
General Fund	\$35,881	0.0	\$42,041	0.0		\$42,041	0.0	\$42,041	0.0	\$42,041	0.0
General Fund Exempt	\$0	0.0	\$0	0.0		\$0	0.0	\$0	0.0	\$0	0.0
Cash Funds	\$69,898	0.0	\$110,990	0.0		\$110,990	0.0	\$110,990	0.0	\$110,990	0.0
Cash Funds Exempt /											
Reappropriated Funds	\$5,626	0.0	\$0	0.0		\$0		\$0	0.0	\$0	0.0
Federal Funds	\$0	0.0	\$0	0.0		\$0	0.0	\$0	0.0	\$0	0.0
Request Year Base and Other Ac				•							
Total Funds	N/A	N/A	N/A	N/A			N/A	N/A	N/A	\$0	0.0
General Fund	N/A		N/A			N/A		N/A		(\$7,336)	
General Fund Exempt	N/A		N/A			N/A		N/A		\$0	
Cash Funds	N/A		N/A			N/A		N/A		\$7,336	
Cash Funds Exempt /											
Reappropriated Funds	N/A		N/A			N/A		N/A		\$0	l
Federal Funds	N/A		N/A			N/A		N/A		\$0	
Total Spending Authority / Req	uest										
Total Funds	\$111,405	0.0	#REF!	0.0		\$153,031	0.0	\$153,031	0.0	\$153,031	0.0
General Fund	\$35,881		\$42,041			\$42,041	0.0	\$42,041	0.0	\$34,705	0.0
General Fund Exempt	\$0		\$0			\$0	0.0	\$0	0.0	\$0	0.0
Cash Funds	\$69,898		#REF!			\$110,990		\$110,990	0.0	\$118,326	0.0
Cash Funds Exempt /					1			· ·		· ·	1
Reappropriated Funds	\$5,626		\$0			\$0	0.0	\$0	0.0	\$0	0.0

(1) Commissioner's Office and Administrative Services; Information Technology Asset Maintenance

	FY 2007-08	3	FY 2008-09		FY 2009-10		FY 2009-10		FY 2010-11
	Actuals	FTE	Actuals	FTE	Appropriated	FTE	Estimate	FTE	Request FT
Federal Funds	\$0		#REF!		\$0	0.0	\$0	0.0	\$0 0.
Expenditures									
Total Funds	\$107,562	0.0	\$153,031	0.0	N/A	N/A	N/A	N/A	N/A N
General Fund	\$35,881		\$42,041		N/A		N/A		N/A
General Fund Exempt	\$0		\$0		N/A		N/A		N/A
Cash Funds	\$66,055		\$110,990		N/A		N/A		N/A
Cash Funds Exempt / Reappropriated Funds	\$5,626		\$0		N/A		N/A		N/A
Federal Funds	\$0		\$0		N/A		N/A		N/A
Under/(Over) Expanditures									
Under/(Over) Expenditures Total Funds	\$3,843	0.0	#REF!	0.0	N/A	N/A	N/A	N/A	N/A N

Total Funds	\$3,843	0.0	#REF!	0.0	N/	A N/A	N/A	N/A	N/A	N/A
General Fund	\$0		\$0		N/	Α	N/A		N/A	
General Fund Exempt	\$0		\$0		N/	Α	N/A		N/A	
Cash Funds	\$3,843		#REF!		N/	Α	N/A		N/A	
Cash Funds Exempt /										
Reappropriated Funds	\$0		\$0		N/	Α	N/A		N/A	
Federal Funds	\$0		#REF!		N/	Α	N/A		N/A	

(1) Commissioner's Office and Administrative Services; Leased Space

	FY 2007-08	3	FY 2008-09		FY 2009-10		FY 2009-10		FY 2010-11	
	Actuals	FTE	Actuals	FTE	Appropriated	FTE	Estimate	FTE	Request	F
3 09-259, SB 07-239, HB 08-1	1375. Prior Year App	ropriatio	n (Lona Bill)							
Total Funds	\$122,183	0.0	\$127,264	0.0	\$116,689	0.0	\$116,689	0.0	\$116,689	(
General Fund	\$54,824		\$57,295		\$48,440		\$48,440		\$48,440	T
General Fund Exempt	\$0		\$0		\$0		\$0		\$0	T
Cash Funds	\$23,006		\$69,969		\$68,249		\$68,249		\$68,249	Τ
Cash Funds Exempt /										Т
Reappropriated Funds	\$44,353		\$0		\$0		\$0		\$0	
Federal Funds	\$0		\$0		\$0		\$0		\$0	Ι
tal Appropriation Fotal Funds	\$122,183	0.0	\$127,264	0.0	\$116,689	0.0	\$116,689	0.0	\$116,689	
General Fund	\$122,183	0.0	\$127,284		\$48,440		\$110,009		\$48,440	_
General Fund Exempt	\$54,824	0.0	\$37,295	0.0	\$40,440	0.0	\$40,440	0.0	\$40,440	+
Cash Funds	\$23,006	0.0	\$69,969	0.0	\$68,249	0.0	\$68,249	0.0	\$68,249	_
Cash Funds Exempt /	<i>\\</i>	010	400,000	0.0	<i>\\</i>	0.0	<i>\\</i>	0.0	<i>\\</i>	t
•	¢44.050	0.0	\$0	0.0	\$0	0.0	\$0	0.0	\$0	
Reappropriated Funds	\$44,353	0.01	30							

Request Year Base and Other Adjustments (see Reconciliation for details)

Total Funds	N/A	\$3,121	0.0							
General Fund	N/A		N/A		N/A		N/A		(\$298)	
General Fund Exempt	N/A		N/A		N/A		N/A		\$0	
Cash Funds	N/A		N/A		N/A		N/A		\$3,419	
Cash Funds Exempt /										
Reappropriated Funds	N/A		N/A		N/A		N/A		\$0	
Federal Funds	N/A		N/A		N/A		N/A		\$0	

Total Spending Authority / Request

Total Funds	\$122,183	0.0	#REF!	0.0	\$116,689	0.0	\$116,689	0.0	\$119,810	0.0
General Fund	\$54,824		\$57,295		\$48,440	0.0	\$48,440	0.0	\$48,142	0.0
General Fund Exempt	\$0		\$0		\$0	0.0	\$0	0.0	\$0	0.0
Cash Funds	\$23,006		#REF!		\$68,249	0.0	\$68,249	0.0	\$71,668	0.0

(1) Commissioner's Office and Administrative Services; Leased Space

	FY 2007-08	3	FY 2008-09		FY 2009-10		F	Y 2009-10)	_	FY 2010-11	
	Actuals	FTE	Actuals	FTE	Appropriated	FTE	Es	timate	FTE	-	Request	FTE
Cash Funds Exempt /												
Reappropriated Funds	\$44,353		\$0		\$0	0.0		\$0	0.0		\$0	0.0
Federal Funds	\$0		#REF!		\$0	0.0		\$0	0.0		\$0	0.0

Expenditures

Total Funds	\$102,457	0.0	\$104,171	0.0	N/A	N/A	N/A	N/A	N/A	N/A
General Fund	\$51,004		\$49,779		N/A		N/A		N/A	
General Fund Exempt	\$0		\$0		N/A		N/A		N/A	
Cash Funds	\$8,000		\$54,392		N/A		N/A		N/A	
Cash Funds Exempt /										
Reappropriated Funds	\$43,453		\$0		N/A		N/A		N/A	
Federal Funds	\$0		\$0		N/A		N/A		N/A	

Total Funds	\$19,726	0.0	#REF!	0.0	N/A	N/A	N/A	N/A	N/A N/A
General Fund	\$3,820		\$7,516		N/A		N/A		N/A
General Fund Exempt	\$0		\$0		N/A		N/A		N/A
Cash Funds	\$15,006		#REF!		N/A		N/A		N/A
Cash Funds Exempt /									
Reappropriated Funds	\$900		\$0		N/A		N/A		N/A
Federal Funds	\$0		#REF!		N/A		N/A		N/A

(1) Commissioner's Office and Administrative Services; Capitol Complex Leased Space

	FY 2007-08	3	FY 2008-09		FY 2009-10		FY 2009-10		FY 2010-11	
	Actuals	FTE	Actuals	FTE	Appropriated	FTE	Estimate	FTE	Request	FT
B 09-259, SB 07-239, HB 08-1	375, Prior Year App	ropriation (Long Bill)							
Total Funds	\$168,199	0.0	\$169,975	0.0	\$172,409	0.0	\$172,409	0.0	\$170,089	0.
General Fund	\$137,205		\$138,654		\$140,639		\$140,639		\$138,747	1
General Fund Exempt	\$0		\$0		\$0		\$0		\$0	
Cash Funds	\$30,994		\$31,321		\$31,770		\$31,770		\$31,342	
Cash Funds Exempt /										
Reappropriated Funds	\$0		\$0		\$0		\$0		\$0	
Federal Funds	\$0		\$0		\$0		\$0		\$0	
B 08-1281, SB 09-183 (Agency										
Total Funds	\$2,649	0.0	\$0	0.0	N/A		N/A	N/A	N/A	
General Fund	\$2,161		\$0		N/A		N/A		N/A	
General Fund Exempt	\$0		\$0		N/A		N/A		N/A	
Cash Funds	\$488		\$0		N/A		N/A		N/A	1
Cash Funds Exempt /										
Reappropriated Funds	\$0		\$0		\$0		\$0		N/A	
Federal Funds	\$0		\$0		N/A		N/A		N/A	
S Budget Reductions	-									
Total Funds	\$0	0.0	\$0	0.0		0.0	(\$2,320)	0.0	N/A	
General Fund	\$0		\$0		\$0		(\$1,892)		N/A	
General Fund Exempt	\$0		\$0		\$0		\$0		N/A	
Cash Funds	\$0		\$0		\$0		(\$428)		N/A	
Cash Funds Exempt /										
Reappropriated Funds	\$0		\$0		\$0		\$0		N/A	
Federal Funds	\$0		\$0		\$0		\$0		N/A	
otal Appropriation								I		T -
Total Funds	\$170,848	0.0	\$169,975		\$172,409	0.0	\$170,089	0.0	\$170,089	
General Fund	\$139,366	0.0	\$138,654			0.0	\$138,747	0.0	\$138,747	_
General Fund Exempt	\$0	0.0	\$0	0.0	\$0	0.0	\$0	0.0	\$0	
Cash Funds	\$31,482	0.0	\$31,321	0.0	\$31,770	0.0	\$31,342	0.0	\$31,342	0.
Cash Funds Exempt /										
Reappropriated Funds	\$0	0.0	\$0	0.0	\$0	0.0	\$0	0.0	\$0	0.

(1) Commissioner's Office and Administrative Services; Capitol Complex Leased Space

	FY 2007-08	3	FY 2008-09		FY 2009-10	FY 2009-10	FY 2010-11
	Actuals	FTE	Actuals	FTE	Appropriated FTE	Estimate FTE	Request FTE
Federal Funds	\$0	0.0	\$0	0.0	\$0 0.0	\$0 0.0	\$0 0.0

Request Year Base and Other Adjustments (see Reconciliation for details)

Total Funds	N/A	(\$3,116)	0.0							
General Fund	N/A		N/A		N/A		N/A		(\$2,542)	
General Fund Exempt	N/A		N/A		N/A		N/A		\$0	
Cash Funds	N/A		N/A		N/A		N/A		(\$574)	
Cash Funds Exempt /										
Reappropriated Funds	N/A		N/A		N/A		N/A		\$0	
Federal Funds	N/A		N/A		N/A		N/A		\$0	

Total Spending Authority / Request

Total Funds	\$170,848	0.0	#REF!	0.0	\$172,409	0.0	\$170,089	0.0	\$166,973	0.0
General Fund	\$139,366		\$138,654		\$140,639	0.0	\$138,747	0.0	\$136,205	0.0
General Fund Exempt	\$0		\$0		\$0	0.0	\$0	0.0	\$0	0.0
Cash Funds	\$31,482		#REF!		\$31,770	0.0	\$31,342	0.0	\$30,768	0.0
Cash Funds Exempt /										
Reappropriated Funds	\$0		\$0		\$0	0.0	\$0	0.0	\$0	0.0
Federal Funds	\$0		#REF!		\$0	0.0	\$0	0.0	\$0	0.0

Expenditures

Total Funds	\$170,848	0.0	\$169,975	0.0	N/A	N/A	N/A	N/A	N/A N/
General Fund	\$139,366		\$138,654		N/A		N/A		N/A
General Fund Exempt	\$0		\$0		N/A		N/A		N/A
Cash Funds	\$31,482		\$31,321		N/A		N/A		N/A
Cash Funds Exempt /									
Reappropriated Funds	\$0		\$0		N/A		N/A		N/A
Federal Funds	\$0		\$0		N/A		N/A		N/A

Total Funds	\$0	0.0	#REF!	0.0	N/A	N/A	N/A N/A	N/A	N/A
General Fund	\$0		\$0		N/A		N/A	N/A	
General Fund Exempt	\$0		\$0		N/A		N/A	N/A	
Cash Funds	\$0		#REF!		N/A		N/A	N/A	

(1) Commissioner's Office and Administrative Services; Capitol Complex Leased Space

	FY 2007-08	}	FY 2008-09		FY 2009-10		FY 2009-10		FY 2010-11	
	Actuals	FTE	Actuals	FTE	Appropriated	FTE	Estimate	FTE	Request	FTE
Cash Funds Exempt /										
Reappropriated Funds	\$0		\$0		N/A		N/A		N/A	
Federal Funds	\$0		#REF!		N/A		N/A		N/A	4

(1) Commissioner's Office and Administrative Services; Communication Services Payments

	FY 2007-08	3	FY 2008-09		FY 2009-10		FY 2009-10		FY 2010-11	
	Actuals	FTE	Actuals	FTE	Appropriated	FTE	Estimate	FTE	Request	FTE
SB 09-259, SB 07-239, HB 08-1	375, Prior Year App	ropriation (I	Long Bill)							
Total Funds	\$14,358	0.0	\$14,781	0.0	\$14,781	0.0	\$14,781	0.0	\$14,781	0.0
General Fund	\$9,202		\$9,473		\$9,473		\$9,473		\$9,473	
General Fund Exempt	\$0		\$0		\$0		\$0		\$0	
Cash Funds	\$0		\$5,308		\$5,308		\$5,308		\$5,308	
Cash Funds Exempt /										
Reappropriated Funds	\$5,156		\$0		\$0		\$0		\$0	
Federal Funds	\$0		\$0		\$0		\$0		\$0	
										-
IB 08-1281, SB 09-183 (Agenc	y Supplemental Bill)									
Total Funds	(\$207)	0.0	\$0	0.0	N/A	N/A	N/A	N/A	N/A	N/A
General Fund	(\$133)		\$0		N/A		N/A		N/A	
General Fund Exempt	\$0		\$0		N/A		N/A		N/A	
Cash Funds	\$0		\$0		N/A		N/A		N/A	
Cash Funds Exempt /										
Reappropriated Funds	(\$74)		\$0		\$0		\$0		N/A	
Federal Funds	\$0		\$0		N/A		N/A		N/A	
otal Appropriation										
Total Funds	\$14,151	0.0	\$14,781	0.0	\$14,781	0.0	\$14,781	0.0	\$14,781	0.0
General Fund	\$9,069	0.0	\$9,473	0.0	\$9,473	0.0	\$9,473	0.0	\$9,473	0.0
General Fund Exempt	\$0	0.0	\$0	0.0	\$0	0.0	\$0	0.0	\$0	0.0
Cash Funds	\$0	0.0	\$5,308	0.0	\$5,308	0.0	\$5,308	0.0	\$5,308	0.0
Cash Funds Exempt /										
Reappropriated Funds	\$5,082	0.0	\$0	0.0	\$0	0.0	\$0	0.0	\$0	0.0
Federal Funds	\$0	0.0	\$0	0.0	\$0	0.0	\$0	0.0	\$0	0.0
Request Year Base and Other A	djustments (see Re	conciliation	for details)							
Total Funds	N/A	N/A	N/A	N/A	N/A	N/A	N/A	N/A	(\$1,049)	0.0
General Fund	N/A		N/A		N/A		N/A		(\$672)	r.
General Fund Exempt	N/A		N/A		N/A		N/A		\$0	
Cash Funds	N/A		N/A		N/A		N/A		(\$377)	
Cash Funds Exempt /									· · · · ·	
Reappropriated Funds	N/A		N/A	I I	N/A		N/A		\$0	1

(1) Commissioner's Office and Administrative Services; Communication Services Payments

	FY 2007-08	3	FY 2008-09		FY 2009-10		FY 2009-10		FY 2010-11	
	Actuals	FTE	Actuals	FTE	Appropriated	FTE	Estimate	FTE	Request	FTE
Federal Funds	N/A		N/A		N/A		N/A		\$0	
Total Spending Authority / Rec	quest									
Total Funds	\$14,151	0.0	#REF!	0.0	\$14,781	0.0	\$14,781	0.0	\$13,732	0.0
General Fund	\$9,069		\$9,473		\$9,473	0.0	\$9,473	0.0	\$8,801	0.0
General Fund Exempt	\$0		\$0		\$0	0.0	\$0	0.0	\$0	0.0
Cash Funds	\$0		#REF!		\$5,308	0.0	\$5,308	0.0	\$4,931	0.0
Cash Funds Exempt /										
Reappropriated Funds	\$5,082		\$0		\$0	0.0	\$0	0.0	\$0	0.0
Federal Funds	\$0		#REF!		\$0	0.0	\$0	0.0	\$0	0.0
Expenditures Total Funds General Fund General Fund Exempt Cash Funds	\$14,151 \$9,069 \$0 \$0	0.0	\$14,781 \$9,473 \$0 \$5,308	0.0	N/A N/A N/A N/A	N/A	N/A N/A N/A N/A	N/A	N/A N/A N/A N/A	
Cash Funds Exempt / Reappropriated Funds Federal Funds	\$5,082 \$0		\$0 \$0		N/A N/A		N/A N/A		N/A N/A	
Jnder/(Over) Expenditures	\$0	0.0	#REF!	0.0	N/A	N/A	N/A	N/A	N/A	
General Fund	\$0		\$0		N/A		N/A		N/A	
General Fund Exempt	\$0		\$0		N/A		N/A		N/A	
Cash Funds	\$0		#REF!		N/A		N/A		N/A	
Cash Funds Exempt / Reappropriated Funds	\$0		\$0		N/A		N/A		N/A	
Federal Funds	\$0		#REF!		N/A		N/A		N/A	1

(1) Commissioner's Office and Administrative Services; Utilities

	FY 2007-08	3	FY 2008-09		FY 2009-10		FY 2009-10		FY 2010-11	
	Actuals	FTE	Actuals	FTE	Appropriated	FTE	Estimate	FTE	Request	F
3 09-259, SB 07-239, HB 08-1	375 Prior Year App	ropriation ((Long Bill)							
Total Funds	\$146,318	0.0	\$146,318	0.0	\$146,318	0.0	\$146,318	0.0	\$146,318	0
General Fund	\$137,639		\$91,051		\$91,051		\$91,051		\$91,051	
General Fund Exempt	\$0		\$0		\$0		\$0		\$0	
Cash Funds	\$6,366		\$55,267		\$55,267		\$55,267		\$55,267	
Cash Funds Exempt /							· · ·			
Reappropriated Funds	\$2,313		\$0		\$0		\$0		\$0	
Federal Funds	\$0		\$0		\$0		\$0		\$0	
			-							
otal Appropriation										
Total Funds	\$146,318	0.0	\$146,318	0.0	\$146,318	0.0	\$146,318	0.0	\$146,318	(
General Fund	\$91,051	0.0	\$91,051	0.0	\$91,051	0.0	\$91,051	0.0	\$91,051	(
General Fund Exempt	\$0	0.0	\$0	0.0	\$0	0.0	\$0	0.0	\$0	(
Cash Funds	\$52,954	0.0	\$55,267	0.0	\$55,267	0.0	\$55,267	0.0	\$55,267	(
Cash Funds Exempt /										
Reappropriated Funds	\$2,313	0.0	\$0	0.0	\$0	0.0	\$0	0.0	\$0	(
Federal Funds	\$0	0.0	\$0	0.0	\$0	0.0	\$0	0.0	\$0	(
equest Year Base and Other A	djustments (see Re	conciliatior	n for details)							
Total Funds	N/A	N/A	N/A	N/A	N/A	N/A	N/A	N/A	\$0	(
General Fund	N/A		N/A		N/A		N/A		(\$24,112)	
General Fund Exempt	N/A		N/A		N/A		N/A		\$0	
Cash Funds	N/A		N/A		N/A		N/A		\$24,112	
Cash Funds Exempt /										
Reappropriated Funds	N/A		N/A		N/A		N/A		\$0	
Federal Funds	N/A		N/A		N/A		N/A		\$0	1
									•	
otal Spending Authority / Red	quest									
	quest \$146,318	0.0	#REF!	0.0	\$146,318	0.0	\$146,318	0.0	\$146,318	
Total Funds		0.0	#REF! \$91,051	0.0	\$146,318 \$91,051	0.0	\$146,318 \$91,051	0.0	\$146,318 \$66,939	_
Total Funds General Fund	\$146,318	0.0		0.0						(
otal Spending Authority / Red Total Funds General Fund General Fund Exempt Cash Funds	\$146,318 \$91,051	0.0	\$91,051	0.0	\$91,051	0.0	\$91,051	0.0	\$66,939	
Total Funds General Fund General Fund Exempt	\$146,318 \$91,051 \$0	0.0	\$91,051 \$0	0.0	\$91,051 \$0	0.0	\$91,051 \$0	0.0	\$66,939 \$0	(

(1) Commissioner's Office and Administrative Services; Utilities

	FY 2007-08		FY 2008-09			FY 2009-10		FY 200	9-10		FY 2010-11	
	Actuals	FTE	Actuals	FTE	-	Appropriated	FTE	Estimate		FTE	Request	FTE
Federal Funds	\$0		#REF!			\$0	0.0		\$0	0.0	\$0	0.0
Expenditures												
Total Funds	\$136,413	0.0	\$136,094	0.0		N/A	N/A		N/A	N/A	N/A	A N/A
General Fund	\$82,046		\$85,141			N/A			N/A		N/A	A
General Fund Exempt	\$0		\$0			N/A			N/A		N//	٨
Cash Funds	\$52,240		\$50,953			N/A			N/A		N//	A
Cash Funds Exempt /												
Reappropriated Funds	\$2,127		\$0			N/A			N/A		N/A	4
Federal Funds	\$0		\$0			N/A			N/A		N//	A
Under/(Over) Expenditures												
Total Funds	\$9,905	0.0	#REF!	0.0		N/A	N/A		N/A	N/A	N//	N/A
General Fund	\$9,005		\$5,910			N/A			N/A		N//	A
General Fund Exempt	\$0		\$0			N/A			N/A		N//	A

General Fund Exempt	\$0	\$0		N/A	N/A	N/A	
Cash Funds	\$714	#REF!		N/A	N/A	N/A	
Cash Funds Exempt /							
Reappropriated Funds	\$186	\$0		N/A	N/A	N/A	
Federal Funds	\$0	#REF!		N/A	N/A	N/A	

(1) Commissioner's Office and Administrative Services; Agricultural Statistics

	FY 2007-08	3	FY 2008-09	9	FY 2009-10	C	FY 2009-10		FY 2010-11	
	Actuals	FTE	Actuals	FTE	Appropriated	FTE	Estimate	FTE	Request	FTE
SB 09-259, SB 07-239, HB 08-13	75, Prior Year App	ropriatio	n (Long Bill)							
Total Funds	\$75,000	0.0	\$75,000	0.0	\$15,000	0.0	\$15,000	0.0	\$15,000	0.0
General Fund	\$60,000		\$60,000		\$0		\$0		\$0	
General Fund Exempt	\$0		\$0		\$0		\$0		\$0	
Cash Funds	\$15,000		\$15,000		\$15,000		\$15,000		\$15,000	
Cash Funds Exempt /	· · · ·								· · ·	
Reappropriated Funds	\$0		\$0		\$0		\$0		\$0	
Federal Funds	\$0		\$0		\$0		\$0		\$0	
								<u> </u>		
Total Appropriation										
Total Funds	\$75,000	0.0	\$75,000	0.0	\$15,000	0.0	\$15,000	0.0	\$15,000	0.0
General Fund	\$60,000	0.0	\$60,000	0.0	\$0	0.0	\$0	0.0	\$0	0.0
General Fund Exempt	\$0	0.0	\$0	0.0	\$0	0.0	\$0	0.0	\$0	0.0
Cash Funds	\$15,000	0.0	\$15,000	0.0	\$15,000	0.0	\$15,000	0.0	\$15,000	0.0
Cash Funds Exempt /										
Reappropriated Funds	\$0	0.0	\$0	0.0	\$0	0.0	\$0	0.0	\$0	0.0
Federal Funds	\$0	0.0	\$0	0.0	\$0	0.0	\$0	0.0	\$0	0.0
Total Spending Authority / Req	uest									
Total Funds	\$75,000	0.0	#REF!	0.0	\$15,000	0.0	\$15,000	0.0	\$15,000	0.0
General Fund	\$60,000		\$60,000		\$0	0.0	\$0	0.0	\$0	0.0
General Fund Exempt	\$0		\$0		\$0	0.0	\$0	0.0	\$0	0.0
Cash Funds	\$15,000		#REF!		\$15,000	0.0	\$15,000	0.0	\$15,000	0.0
Cash Funds Exempt /										
Reappropriated Funds	\$0		\$0		\$0	0.0	\$0	0.0	\$0	0.0
Federal Funds	\$0		#REF!		\$0	0.0	\$0	0.0	\$0	0.0
Expenditures										
Total Funds	\$75,000	0.0	\$73,527	0.0	N/A	N/A	N/A	N/A	N/A	N/A
General Fund	\$60,000		\$60,000		N/A		N/A		N/A	
General Fund Exempt	\$0		\$0		N/A		N/A		N/A	
Cash Funds	\$15,000		\$13,527		N/A		N/A		N/A	
Cash Funds Exempt /										
Reappropriated Funds	\$0		\$0		N/A		N/A	1	N/A	1

(1) Commissioner's Office and Administrative Services; Agricultural Statistics

	FY 2007-0	8	FY 2008	-09		FY 2009-10)		FY 2009-10		FY 2010-11	
	Actuals	FTE	Actuals	FTE	-	Appropriated	FTE	_	Estimate	FTE	Request	FTE
Federal Funds	\$0		9	\$0		N/A			N/A		N/A	
Under/(Over) Expenditures												
Total Funds	\$0	0.0	#REF!	0.0		N/A	N/A		N/A	N/A	N/A	N/A
General Fund	\$0		9	50		N/A			N/A		N/A	
General Fund Exempt	\$0		\$	50		N/A			N/A		N/A	
Cash Funds	\$0		#REF!			N/A			N/A		N/A	
Cash Funds Exempt /												
Reappropriated Funds	\$0		\$	50		N/A			N/A		N/A	
Federal Funds	\$0		#REF!			N/A			N/A		N/A	

(1) Commissioner's Office and Administrative Services; Grants

	FY 2007-08	}	FY 2008-09	9	FY 2009-10)	FY 2009-10)	FY 2010-11	1
	Actuals	FTE	Actuals	FTE	Appropriated	FTE	Estimate	FTE	Request	F٦
3 09-259, SB 07-239, HB 08-1 Total Funds	\$2,707,089	8.0	<u>ong Bili)</u> \$2,707,089	8.0	\$2,707,674	13.0	\$2,707,674	13.0	\$2,707,674	13
General Fund	\$0	0.0	<u>\$0</u>	0.0	\$0	10.0	<u>\$0</u>	10.0	\$0	
General Fund Exempt	\$0		\$0 \$0		\$0		\$0 \$0		\$0 \$0	
Cash Funds	\$0		\$0 \$0		\$0		\$0 \$0		\$0 \$0	
Cash Funds Exempt /	ψ0		ψυ		ψυ		φυ		ψυ	-
Reappropriated Funds	\$0		\$0		\$0		\$0		\$0	
Federal Funds	\$2,707,089	8.0	\$2,707,089	8.0	\$2,707,674	13.0	\$2,707,674	13.0	\$2,707,674	
	\$0	0.0	\$625,483	0.0	\$0	0.0	\$0	0.0	N/A	
Additional Spending Auth FF	02	00	\$625 483	0.0	02		<u>٩</u> ٩	0.0	NI/A	
General Fund	\$0		\$0		\$0		\$0		N/A	
General Fund Exempt	\$0		\$0		\$0		\$0		N/A	
Cash Funds	\$0		\$0		\$0		\$0		N/A	1
Cash Funds Exempt /			· · · ·							T
Reappropriated Funds	\$0		\$0		\$0		\$0		N/A	١.
Federal Funds	\$0		\$625,483		\$0		\$0		N/A	1
				•		<u> </u>		• • •		_
otal Appropriation			· _	1 1		· · · · ·				
Total Funds	\$2,707,089	8.0	\$3,332,572	8.0	\$2,707,674	13.0	\$2,707,674	13.0	\$2,707,674	
General Fund	\$0	0.0	\$0	0.0	\$0	0.0	\$0	0.0	\$0	
General Fund Exempt	\$0	0.0	\$0	0.0	\$0	0.0	\$0	0.0	\$0	
Cash Funds	\$0	0.0	\$0	0.0	\$0	0.0	\$0	0.0	\$0	(
Cash Funds Exempt /										
Deennenensieteel Ermele	\$0	0.0	\$0	0.0	\$0	0.0	\$0 \$2,707,674	0.0	\$0	
Reappropriated Funds Federal Funds	\$2,707,089	8.0	\$3,332,572	8.0	\$2,707,674	13.0		13.0	\$2,707,674	13

Request Year Base and Other Adjustments (see Reconciliation for details)

Total Funds	N/A	(\$585)	0.0							
General Fund	N/A		N/A		N/A		N/A		\$0	
General Fund Exempt	N/A		N/A		N/A		N/A		\$0	

(1) Commissioner's Office and Administrative Services; Grants

	FY 2007-08	3	FY 2008-09	9	FY 2009-10		FY 2009-10)	FY 2010-11	
	Actuals	FTE	Actuals	FTE	 Appropriated	FTE	Estimate	FTE	Request	FTE
Cash Funds	N/A		N/A		N/A		N/A		\$0	
Cash Funds Exempt /										
Reappropriated Funds	N/A		N/A		N/A		N/A		\$0	
Federal Funds	N/A		N/A		N/A		N/A		(\$585)	1

Total Spending Authority / Request

Total Funds	\$2,707,089	8.0	#REF!	8.0	\$2,707,674	13.0	#REF!	13.0	\$2,707,089	13.0
General Fund	\$0		\$0		\$0	0.0	\$0	0.0	\$0	0.0
General Fund Exempt	\$0		\$0		\$0	0.0	\$0	0.0	\$0	0.0
Cash Funds	\$0		#REF!		\$0	0.0	#REF!	0.0	\$0	0.0
Cash Funds Exempt /										
Reappropriated Funds	\$0		\$0		\$0	0.0	\$0	0.0	\$0	0.0
Federal Funds	\$2,707,089	8.0	#REF!	8.0	\$2,707,674	13.0	#REF!	13.0	\$2,707,089	13.0

Expenditures

Total Funds	\$3,760,084	15.0	\$3,332,572	16.8	N/A	N/A	N/A	N/A	N/A	N/A
General Fund	\$0		\$0		N/A		N/A		N/A	
General Fund Exempt	\$0		\$0		N/A		N/A		N/A	
Cash Funds	\$0		\$0		N/A		N/A		N/A	
Cash Funds Exempt /										
Reappropriated Funds	\$0		\$0		N/A		N/A		N/A	
Federal Funds	\$3,760,084	15.0	\$3,332,572	16.8	N/A		N/A		N/A	

Total Funds	(\$1,052,995)	(7.0)	#REF!	(8.8)	N/A	N/A	N/A	N/A	N/A	N/A
General Fund	\$0		\$0		N/A		N/A		N/A	
General Fund Exempt	\$0		\$0		N/A		N/A		N/A	
Cash Funds	\$0		#REF!		N/A		N/A		N/A	
Cash Funds Exempt /										
Reappropriated Funds	\$0		\$0		N/A		N/A		N/A	
Federal Funds	(\$1,052,995)	(7.0)	#REF!	(8.8)	N/A		N/A		N/A	

(1) Commissioner's Office and Administrative Services; Indirect Cost Assessment

	FY 2007-08	3	FY 2008-09		FY 2009-10		FY 2009-10		FY 2010-11	
	Actuals	FTE	Actuals	FTE	Appropriated	FTE	Estimate	FTE	Request	FT
3 09-259, SB 07-239, HB 08- [.]	1375. Prior Year App	ropriatio	n (Long Bill)							
Total Funds	\$67,717	0.0	\$101,075	0.0	\$100,386	0.0	\$100,386	0.0	\$100,386	0.
General Fund	\$0		\$0		\$0		\$0		\$0	1
General Fund Exempt	\$0		\$0		\$0		\$0		\$0	1
Cash Funds	\$0		\$0		\$0		\$0		\$0	1
Cash Funds Exempt /										
Reappropriated Funds	\$0		\$0		\$0		\$0		\$0	l
Federal Funds	\$67,717	0.0	\$101,075	0.0	\$100,386	0.0	\$100,386	0.0	\$100,386	0.
B 08-1281, SB 09-183 (Agend					-					
Total Funds	\$0	0.0	(\$26,516)	0.0	N/A	N/A	N/A	N/A	N/A	N
General Fund	\$0		\$0		N/A		N/A		N/A	I
General Fund Exempt	\$0		\$0		N/A		N/A		N/A	<u> </u>
Cash Funds	\$0		\$0		N/A		N/A		N/A	<u> </u>
Cash Funds Exempt /										l
Reappropriated Funds	\$0		\$0		\$0		\$0		N/A	I
Federal Funds	\$0		(\$26,516)		N/A		N/A		N/A	ł
ditional Spending Auth FF										
Total Funds	\$0	0.0	\$100,136	0.0	\$0	0.0	\$0	0.0	N/A	N
General Fund	\$0	0.0	\$100,150	0.0	\$0	0.0	\$0 \$0	0.0	N/A N/A	
General Fund Exempt	\$0		\$0		\$0		\$0 \$0		N/A	
Cash Funds	\$0		\$0		\$0		\$0 \$0		N/A N/A	
Cash Funds Exempt /			φυ		φU		φU		IN/A	
Reappropriated Funds	\$0		\$0		\$0		\$0		N/A	ł
Federal Funds	\$0		\$100,136		\$0		\$0 \$0		N/A	
	φυ		φ100,100	1	ψυ		ψυ	<u> </u>		
otal Appropriation										
Total Funds	\$67,717	0.0	\$174,695		\$100,386	0.0	\$100,386	0.0	\$100,386	0.
O an anal Europi	* 0	0.0	^		^		* •	<u> </u>	* 0	•

Total Funds	\$67,717	0.0	\$174,695	0.0	\$100,386	0.0	\$100,386	0.0	\$100,386	0.0
General Fund	\$0	0.0	\$0	0.0	\$0	0.0	\$0	0.0	\$0	0.0
General Fund Exempt	\$0	0.0	\$0	0.0	\$0	0.0	\$0	0.0	\$0	0.0
Cash Funds	\$0	0.0	\$0	0.0	\$0	0.0	\$0	0.0	\$0	0.0

(1) Commissioner's Office and Administrative Services; Indirect Cost Assessment

	FY 2007-08	3	FY 2008-09		_	FY 2009-10		FY 2009-10			FY 2010-11	
	Actuals	FTE	Actuals	FTE		Appropriated	FTE	Estimate	FTE	-	Request	FTE
Cash Funds Exempt /												
Reappropriated Funds	\$0	0.0	\$0	0.0		\$0	0.0	\$0	0.0		\$0	0.0
Federal Funds	\$67,717	0.0	\$174,695	0.0		\$100,386	0.0	\$100,386	0.0		\$100,386	0.0

Request Year Base and Other Adjustments (see Reconciliation for details)

Total Funds	N/A	(\$16,580)	0.0							
General Fund	N/A		N/A		N/A		N/A		\$0	
General Fund Exempt	N/A		N/A		N/A		N/A		\$0	
Cash Funds	N/A		N/A		N/A		N/A		\$0	
Cash Funds Exempt /										
Reappropriated Funds	N/A		N/A		N/A		N/A		\$0	
Federal Funds	N/A		N/A		N/A		N/A		(\$16,580)	

Total Spending Authority / Request

Total Funds	\$67,717	0.0	#REF!	0.0	\$100,386	0.0	\$100,386	0.0	\$83,806	0.0
General Fund	\$0		\$0		\$0	0.0	\$0	0.0	\$0	0.0
General Fund Exempt	\$0		\$0		\$0	0.0	\$0	0.0	\$0	0.0
Cash Funds	\$0		#REF!		\$0	0.0	\$0	0.0	\$0	0.0
Cash Funds Exempt /										
Reappropriated Funds	\$0		\$0		\$0	0.0	\$0	0.0	\$0	0.0
Federal Funds	\$67,717	0.0	#REF!	0.0	\$100,386	0.0	\$100,386	0.0	\$83,806	0.0

Expenditures

Total Funds	\$154,827	0.0	\$174,695	0.0	N/A	N/A	N/A	N/A	N/A	N/A
General Fund	\$0		\$0		N/A		N/A		N/A	
General Fund Exempt	\$0		\$0		N/A		N/A		N/A	
Cash Funds	\$0		\$0		N/A		N/A		N/A	
Cash Funds Exempt /										
Reappropriated Funds	\$0		\$0		N/A		N/A		N/A	
Federal Funds	\$154,827		\$174,695		N/A		N/A		N/A	

Total Funds (\$87,110) 0.0 #REF! 0.0 N/A N/A N/A N/A
--

(1) Commissioner's Office and Administrative Services; Indirect Cost Assessment

	FY 2007-08	3	FY 2008-09		FY 2009-10		FY 2009-10		FY 2010-11	
	Actuals	FTE	Actuals	FTE	Appropriated	FTE	Estimate	FTE	Request	FTE
General Fund	\$0		\$0		N/A		N/A		N/A	
General Fund Exempt	\$0		\$0		N/A		N/A		N/A	
Cash Funds	\$0		#REF!		N/A		N/A		N/A	
Cash Funds Exempt /										
Reappropriated Funds	\$0		\$0		N/A		N/A		N/A	
Federal Funds	(\$87,110)	0.0	#REF!	0.0	N/A		N/A		N/A	

(1) Commissioner's Office and Administrative Services; Total

	FY 2007-08	5	FY 2008-0	9	FY 2009-10		FY 2009-	10	FY 2010-11		
	Actuals	FTE	Actuals	FTE	Appropriated F	TE	Estimate	FTE		Request	FTE
SB 09-259, SB 07-239, HB 08-13	375 Prior Vear Ann	ronriatio	o (Long Bill)								
Total Funds	\$8,297,370	27.7	\$8,823,969	26.7	\$8,313,462 31	1.7	\$8,313,462	31.7		\$8,303,226	31.7
General Fund	\$2,790,160	19.7	\$2,422,197	18.7	. , ,	3.7	\$1,996,652	18.7		\$1,991,743	18.7
General Fund Exempt	\$0	0.0	\$0	0.0		0.0	\$0	0.0		\$0	0.0
Cash Funds	\$1,488,333	0.0	\$2,612,637	0.0		0.0	\$2,350,325	0.0		\$2,345,090	0.0
Cash Funds Exempt /	. , ,		. , ,		. , ,		. , ,			. , ,	
Reappropriated Funds	\$1,161,816	0.0	\$869,335	0.0	\$1,075,606	0.0	\$1,075,606	0.0		\$1,075,606	0.0
Federal Funds	\$2,857,061	8.0	\$2,919,800	8.0	\$2,890,879 13	3.0	\$2,890,879	13.0		\$2,890,787	13.0
HB 08-1281, SB 09-183 (Agency	/ Supplemental Bill)										
Total Funds	(\$165,486)	0.0	(\$103,923)	0.0		N/A	N/A	N/A		N/A	N/A
General Fund	(\$17,669)	0.0	(\$228,378)	0.0	N/A		N/A			N/A	
General Fund Exempt	\$0	0.0	\$0	0.0	N/A		N/A			N/A	
Cash Funds	(\$100,551)	0.0	\$0	0.0	N/A		N/A			N/A	
Cash Funds Exempt /											
Reappropriated Funds	(\$45,102)	0.0	\$150,971	0.0	\$0		\$0			N/A	
Federal Funds	(\$2,164)	0.0	(\$26,516)	0.0	N/A		N/A			N/A	
SB 08-118 PACFA Sunset											
Total Funds	\$0	0.0	\$0	0.0	. ,	0.0	\$2,474	0.0		N/A	N/A
General Fund	(\$457,162)	0.0	\$0	0.0	\$0		\$0			N/A	
General Fund Exempt	\$0	0.0	\$0	0.0	\$0		\$0			N/A	
Cash Funds	\$204,371	0.0	\$0	0.0	\$2,474		\$2,474			N/A	
Cash Funds Exempt /											
Reappropriated Funds	\$252,791	0.0	\$0	0.0	\$0		\$0			N/A	
Federal Funds	\$0	0.0	\$0	0.0	\$0		\$0			N/A	
HB 07-1198(ICS Cash Fund/GF)											
Total Funds	\$0	0.0	\$0	0.0		0.0	(\$94,264)	0.0		N/A	N/A
General Fund	(\$457,162)	0.0	\$0	0.0	\$0		(\$73,750)			N/A	
General Fund Exempt	\$0	0.0	\$0	0.0	 \$0		\$0			N/A	
Cash Funds	\$204,371	0.0	\$0	0.0	\$0		(\$20,138)			N/A	
Cash Funds Exempt /	# 050 764		**		* ~		A -2			N 1/A	
Reappropriated Funds	\$252,791	0.0	\$0	0.0	\$0		\$0			N/A	
Federal Funds	\$0	0.0	\$0	0.0	\$0		(\$376)			N/A	

(1) Commissioner's Office and Administrative Services; Total

	FY 2007-08	3	FY 2008-09		FY 2009-1	0	FY 2009-	10	FY 2010-1	1
	Actuals	FTE	Actuals	FTE	Appropriated	FTE	Estimate	FTE	Request	FTE
Total Appropriation										
Total Funds	\$8,131,884	27.7	\$8,720,046	26.7	\$8,315,936	31.7	\$8,211,667	31.7	\$8,303,226	31.7
General Fund	\$1,858,167	19.7	\$2,193,819	18.7	\$1,996,652	18.7	\$1,912,897	18.7	\$1,991,743	18.7
General Fund Exempt	\$0	0.0	\$0	0.0	\$0	0.0	\$0	0.0	\$0	0.0
Cash Funds	\$1,796,524	0.0	\$2,612,637	0.0	\$2,352,799	0.0	\$2,332,661	0.0	\$2,345,090	0.0
Cash Funds Exempt /										
Reappropriated Funds	\$1,622,296	0.0	\$1,020,306	0.0	\$1,075,606	0.0	\$1,075,606	0.0	\$1,075,606	0.0
Federal Funds	\$2,854,897	8.0	\$2,893,284	8.0	\$2,890,879	13.0	\$2,890,503	13.0	\$2,890,787	13.0
Year-End Transfers										
Total Funds	\$2,962	0.0	\$0	0.0	N/A		N/A		N/A	
General Fund	\$0	0.0	\$0	0.0	N/A		N/A		N/A	
General Fund Exempt	\$0	0.0	\$0	0.0	N/A		N/A		N/A	
Cash Funds	\$0	0.0	\$0	0.0	N/A		N/A		N/A	
Cash Funds Exempt /										
Reappropriated Funds	\$2,962	0.0	\$0	0.0	N/A		N/A		N/A	
Federal Funds	\$0	0.0	\$0	0.0	N/A		N/A		N/A	
	•		•		•	•		· · ·	•	
POTS Expenditures / Allocation										
Total Funds	\$144,000	0.0	#REF!	0.0	N/A		#REF!	0.0	N/A	
General Fund	\$144,000	0.0	#REF!	0.0	N/A		#REF!	0.0	N/A	
General Fund Exempt	\$0	0.0	\$0	0.0	N/A		\$0	0.0	N/A	
Cash Funds	\$0	0.0	#REF!	0.0	N/A		#REF!	0.0	N/A	
Cash Funds Exempt /										
Reappropriated Funds	\$0	0.0	\$0	0.0	N/A		\$0	0.0	N/A	
Federal Funds	\$0	0.0	#REF!	0.0	N/A		#REF!	0.0	N/A	
Request Year Base and Other A										
Total Funds	N/A	N/A	N/A	N/A	N/A	N/A	N/A	N/A	\$12,875,842	156.2
General Fund	N/A		N/A		N/A		N/A		\$3,385,030	37.0
General Fund Exempt	N/A		N/A		N/A		N/A		\$0	0.0
Cash Funds	N/A		N/A		N/A		N/A		\$8,854,704	116.2
Cash Funds Exempt /										
Reappropriated Funds	N/A		N/A		N/A		N/A		\$6,391	0.0
Federal Funds	N/A		N/A		N/A		N/A		\$629,717	3.0

(1) Commissioner's Office and Administrative Services; Total

	FY 2007-08	3	FY 2008-09)	FY 2009-1	0	FY 2009-	10	FY 2010-11	1
	Actuals	FTE	Actuals	FTE	Appropriated	FTE	Estimate	FTE	Request	FTE
Total Spending Authority / Red	quest									
Total Funds	\$8,278,846	27.7	#REF!	26.7	\$8,315,936	31.7	#REF!	31.7	\$21,179,068	187.9
General Fund	\$2,002,167	19.7	#REF!	19.7	\$1,996,652	18.7	#REF!	18.7	\$5,376,773	55.7
General Fund Exempt	\$0	0.0	\$0	0.0	\$0	0.0	\$0	0.0	\$0	0.0
Cash Funds	\$1,796,524	0.0	#REF!	0.0	\$2,352,799	0.0	#REF!	0.0	\$11,199,794	116.2
Cash Funds Exempt /										
Reappropriated Funds	\$1,625,258	0.0	\$1,020,306	0.0	\$1,075,606	0.0	\$1,075,606	0.0	\$1,081,997	0.0
Federal Funds	\$2,854,897	8.0	#REF!	8.0	\$2,890,879	13.0	#REF!	13.0	\$3,520,504	16.0
Expenditures Total Funds	\$7,072,571	34.2	\$6,974,460	33.7	N/A	N/A	N/A	N/A	N/A	N/A
General Fund		19.2		16.9	N/A N/A	IN/A	N/A N/A	IN/A	N/A N/A	
General Fund Exempt	\$1,610,877 \$0	0.0	\$1,404,672 \$0	0.0	N/A N/A		N/A		N/A N/A	
Cash Funds	\$668,603	0.0	\$863,598	0.0	N/A		N/A		N/A	
Cash Funds Exempt /	ψ000,003	0.0	φ003,390	0.0	IN/7		11/7		IN/A	
Reappropriated Funds	\$836,546	0.0	\$1,153,019	0.0	N/A		N/A		N/A	
Federal Funds	\$3,956,545	15.0	\$3,553,171	16.8	N/A		N/A		N/A	
	\$0,000,010	10.0	\$0,000,171	10.0						
Under/(Over) Expenditures										
Total Funds	\$1,206,275	0.0	#REF!	0.0	N/A	N/A	N/A	N/A	N/A	N/A
General Fund	\$391,290		#REF!		N/A		N/A		N/A	
General Fund Exempt	\$0		0		N/A		N/A		N/A	
Cash Funds	\$1,127,921		#REF!		N/A		N/A		N/A	
Cash Funds Exempt /										
Reappropriated Funds	\$788,712		#REF!		N/A		N/A		N/A	
Federal Funds	(\$1,101,648)		#REF!		N/A		N/A		N/A	

(2) Agricultural Services Division; Personal Services

	FY 2007-0	8	FY 2008-09	9	FY 2009-10)	FY 2009-10	C	FY 2010-1 ⁻
	Actuals	FTE	Actuals	FTE	Appropriated	FTE	Estimate	FTE	Request
B 09-259, SB 07-239, HB 08-	1375 Prior Year Apr	propriation	(Long Bill)						
Total Funds	\$9,715,577	151.4	\$10,105,072	152.4	\$10,311,267	151.3	\$10,311,267	151.3	\$10,351,242
General Fund	\$5,152,871	77.5	\$3,413,075	45.6	\$3,390,189	43.9	\$3,390,189	43.9	\$3,390,189
General Fund Exempt	\$0		\$0		\$0		\$0	0.0	\$0
Cash Funds	\$4,090,647	70.9	\$6,202,408	103.8	\$6,404,240	104.4	\$6,404,240	104.4	\$6,444,215
Cash Funds Exempt /									
Reappropriated Funds	\$0				\$0		\$0	0.0	\$0
Federal Funds	\$472,059	3.0	\$489,589	3.0	\$516,838	3.0	\$516,838	3.0	\$516,838
							-		
B 08-1281, SB 09-183 (Agen	cy Supplemental Bill)								
Total Funds	(\$54,323)	0.0	(\$80,888)	(0.1)	N/A	N/A	N/A	N/A	N/A
General Fund	(\$54,323)		(\$44,366)	(0.7)	N/A		N/A		N/A
Conorol Fund Exampt	¢0.	I	¢0		NI/A		N1/A		NI/A

General Fund	(\$54,323)	(\$44,366)	(0.7)	N/A	N/A	N/A
General Fund Exempt	\$0	\$0		N/A	N/A	N/A
Cash Funds	\$0	(\$36,522)	0.6	N/A	N/A	N/A
Cash Funds Exempt /						
Reappropriated Funds	\$0	\$0		\$0	\$0	N/A
Federal Funds	\$0	\$0		N/A	N/A	N/A

SB 09-118 PACFA Sunset

Total Funds	\$0	0.0	\$0	0.0	\$39,975	1.0	\$39,975	1.0	N/A
General Fund	\$0		\$0		\$0		\$0		N/A
General Fund Exempt	\$0		\$0		\$0		\$0		N/A
Cash Funds	\$0		\$0		\$39,975	1.0	\$39,975	1.0	N/A
Cash Funds Exempt /									
Reappropriated Funds	\$0		\$0		\$0		\$0		N/A
Federal Funds	\$0		\$0		\$0		\$0		N/A

HB 07-1198(ICS Cash Fund/GF)/ ES Refinance of Department Programs with Ag Mgt Fund

Total Funds	\$0	0.0	\$0	0.0	\$0	0.0	(\$521,015)	0.0	N/A
General Fund	(\$1,917,571)	(32.9)	\$0	0.0	\$0		(\$521,015)		N/A
General Fund Exempt	\$0		\$0		\$0		\$0		N/A
Cash Funds	\$1,917,571	32.9	\$0	0.0	\$0		\$0		N/A

(2) Agricultural Services Division; Personal Services

	FY 2007-0	8	FY 2008-09	9	FY 2009-10)	FY 2009-10	C	FY 2010-1
	Actuals	FTE	Actuals	FTE	Appropriated	FTE	Estimate	FTE	Request
Cash Funds Exempt /									
Reappropriated Funds	\$0		\$0		\$0		\$0		N/A
Federal Funds	\$0		\$0		\$0		\$0		N/A
otal Appropriation									
Total Funds	\$9,661,254	151.4	\$10,024,184	152.3	\$10,351,242	152.3	\$9,830,227	152.3	\$10,351,242
General Fund	\$3,180,977	44.6	\$3,368,709	44.9	\$3,390,189	43.9	\$2,869,174	43.9	\$3,390,189
General Fund Exempt	\$0	0.0	\$0	0.0	\$0	0.0	\$0	0.0	\$0
Cash Funds	\$6,008,218	103.8	\$6,165,886	104.4	\$6,444,215	105.4	\$6,444,215	105.4	\$6,444,215
Cash Funds Exempt /									
Reappropriated Funds	\$0	0.0	\$0	0.0	\$0	0.0	\$0	0.0	\$0
Federal Funds	\$472,059	3.0	\$489,589	3.0	\$516,838	3.0	\$516,838	3.0	\$516,838
POTS Expenditures / Allocation									
Total Funds	\$961,387		#REF!		N/A		#REF!		N/A
General Fund	\$306,887		#REF!		N/A		#REF!		N/A
Conoral Eurod Exampt	<u>م</u>		0.2		NI/A	1	0.2		NI/A

General Fund Exempt	\$0	\$0	N/A	\$0	N/A
Cash Funds	\$654,500	#REF!	N/A	#REF!	N/A
Cash Funds Exempt /					
Reappropriated Funds	\$0	\$0	N/A	\$0	N/A
Federal Funds	\$0	#REF!	N/A	#REF!	N/A

Request Year Base and Other Adjustments (see Reconciliation for details)

Total Funds	N/A	(\$10,351,242)							
General Fund	N/A		N/A		N/A		N/A		(\$3,390,189)
General Fund Exempt	N/A		N/A		N/A		N/A		\$0
Cash Funds	N/A		N/A		N/A		N/A		(\$6,444,215)
Cash Funds Exempt /									
Reappropriated Funds	N/A		N/A		N/A		N/A		\$0
Federal Funds	N/A		N/A		N/A		N/A		(\$516,838)

Total Spending Authority / Request

Total Funds	\$10,622,641	151.4	#REF!	152.3	\$10,351,242	152.3	#REF!	152.3	\$0
General Fund	\$3,487,864	44.6	#REF!	44.9	\$3,390,189	43.9	#REF!	43.9	\$0

(2) Agricultural Services Division; Personal Services

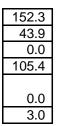
FY 2007-08	FY 2007-08 FY 2)9	FY 2009-10	FY 2009-10		C	FY 2010-1		
Actuals	FTE	Actuals	FTE	Appropriated	FTE	Estimate	FTE	Request		
\$0	0.0	\$0	0.0	\$0	0.0	\$0	0.0	\$0		
\$6,662,718	103.8	#REF!	104.4	\$6,444,215	105.4	#REF!	105.4	\$0		
\$0	0.0	\$0	0.0	\$0	0.0	\$0	0.0	\$0		
\$472,059	3.0	#REF!	3.0	\$516,838	3.0	#REF!	3.0	\$0		
	Actuals \$0 \$6,662,718 \$0	Actuals FTE \$0 0.0 \$6,662,718 103.8 \$0 0.0	Actuals FTE Actuals \$0 0.0 \$0 \$6,662,718 103.8 #REF! \$0 0.0 \$0	Actuals FTE Actuals FTE \$0 0.0 \$0 0.0 \$6,662,718 103.8 #REF! 104.4 \$0 0.0 \$0 0.0	Actuals FTE Actuals FTE Appropriated \$0 0.0 \$0 0.0 \$0 \$6,662,718 103.8 #REF! 104.4 \$6,444,215 \$0 0.0 \$0 \$0 \$0	Actuals FTE Actuals FTE Appropriated FTE \$0 0.0 \$0 \$0 0.0 \$0 \$0 \$0 \$0 \$0 \$0 \$0 \$0 \$0 \$0 \$0 \$0 \$0	Actuals FTE Actuals FTE Appropriated FTE Estimate \$0 0.0 \$0 0.0 \$0	Actuals FTE Actuals FTE Appropriated FTE Estimate FTE \$0 0.0 \$0		

Expenditures

Total Funds	\$10,416,608	143.2	\$11,040,227	141.6	N/A	N/A	N/A	N/A	N/A
General Fund	\$3,455,577	44.1	\$3,545,268	42.0	N/A		N/A		N/A
General Fund Exempt	\$0		\$0		N/A		N/A		N/A
Cash Funds	\$6,626,006	96.1	\$7,174,287	96.6	N/A		N/A		N/A
Cash Funds Exempt /									
Reappropriated Funds	\$0		\$0		N/A		N/A		N/A
Federal Funds	\$335,025	3.0	\$320,672	3.0	N/A		N/A		N/A

Total Funds	\$206,033	8.2	#REF!	10.7	N/A	N/A	N/A	N/A	N/A
General Fund	\$32,287	0.5	#REF!	2.9	N/A		N/A		N/A
General Fund Exempt	\$0	0.0	\$0	0.0	N/A		N/A		N/A
Cash Funds	\$36,712	7.7	#REF!	7.8	N/A		N/A		N/A
Cash Funds Exempt /									
Reappropriated Funds	\$0	0.0	\$0	0.0	N/A		N/A		N/A
Federal Funds	\$137,034	0.0	#REF!	0.0	N/A		N/A		N/A














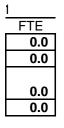
152.3 43.9 0.0 105.4

> 0.0 3.0





Section 13 Page 5



N/A

1	N/A

(2) Agricultural Services Division; Operating Expenses

	FY 2007-08		FY 2008-09	Э	FY 2009-10)	FY 2009-10		FY 2010-11		
	Actuals	FTE	Actuals	FTE	Appropriated	FTE	Estimate	FTE	Request	FTE	
B 09-259, SB 07-239, HB 08-1	375. Prior Year Apr	propriation	ı (Lona Bill)								
Total Funds	\$1,361,121	0.0	\$1,405,552	0.0	\$1,516,271	0.0	\$1,516,271	0.0	\$1,523,475	0.0	
General Fund	\$612,750	0.0	\$346,972	0.0	\$352,830		\$352,830		\$352,830		
General Fund Exempt	\$0		\$0		\$0		\$0		\$0		
Cash Funds	\$692,653	0.0	\$999,279	0.0	\$1,104,140		\$1,104,140		\$1,111,344		
Cash Funds Exempt /											
Reappropriated Funds	\$0		\$0		\$0		\$0		\$0		
Federal Funds	\$55,718	0.0	\$59,301	0.0	\$59,301		\$59,301		\$59,301		
SB 07-206 Biological Pest Cont											
Total Funds	\$23,011	0.0	\$0	0.0	\$7,204		\$7,204	0.0	N/A	N/A	
General Fund	\$0		\$0		\$0		\$0		N/A		
General Fund Exempt	\$0		\$0		\$0		\$0		N/A		
Cash Funds	\$23,011		\$0		\$7,204		\$7,204		N/A		
Cash Funds Exempt /											
Reappropriated Funds	\$0		\$0		\$0		\$0		N/A		
Federal Funds	\$0		\$0		\$0		\$0		N/A		
B 07-1198(ICS Cash Fund/GF)/ ES Refinance of	Departme	nt Programs with Ag	Mgt Fund							
Total Funds	\$0	0.0	\$0	0.0	\$0		(\$100,000)	0.0	N/A	N/A	
General Fund	(\$194,236)		\$0		\$0		(\$100,000)		N/A		
General Fund Exempt	\$0		\$0		\$0		\$0		N/A		
Cash Funds	\$194,236		\$0		\$0		\$0		N/A		
Cash Funds Exempt /											
Reappropriated Funds	\$0		\$0		\$0		\$0		N/A		
Federal Funds	\$0		\$0		\$0		\$0		N/A		
otal Appropriation				 							
Total Funds	\$1,384,132	0.0	\$1,405,552	0.0	\$1,523,475	0.0	\$1,423,475	0.0	\$1,523,475	0.0	
General Fund	\$418,514		\$346,972		\$352,830		\$252,830		\$352,830		
General Fund Exempt	\$0		\$0		\$0		\$0		\$0		
Cash Funds	\$909,900		\$999,279		\$1,111,344		\$1,111,344		\$1,111,344		
Oaah Eusala Eusamut /		I T		1 1							
Cash Funds Exempt /	\$0		\$0		\$0		\$0		\$0		

(2) Agricultural Services Division; Operating Expenses

	FY 2007-	08	FY 2008-09	9		FY 2009-10		FY 2009-1	0	F	Y 2010-11	1	
	Actuals	FTE	 Actuals	FTE	-	Appropriated	FTE	Estimate	FTE	Rec	quest	FTE	
Federal Funds	\$55,71	3	\$59,301			\$59,301		\$59,301			\$59,301		

Request Year Base and Other Adjustments (see Reconciliation for details)

Total Funds	N/A	(\$1,523,475)	0.0							
General Fund	N/A		N/A		N/A		N/A		(\$352,830)	
General Fund Exempt	N/A		N/A		N/A		N/A		\$0	
Cash Funds	N/A		N/A		N/A		N/A		(\$1,111,344)	
Cash Funds Exempt /										
Reappropriated Funds	N/A		N/A		N/A		N/A		\$0	
Federal Funds	N/A		N/A		N/A		N/A		(\$59,301)	

Total Spending Authority / Request

Total Funds	\$1,384,132	0.0	\$1,405,552	0.0	\$1,523,475	0.0	\$1,423,475	0.0	\$0	0.0
General Fund	\$418,514		\$346,972		\$352,830		\$252,830		\$0	
General Fund Exempt	\$0		\$0		\$0		\$0		\$0	
Cash Funds	\$909,900		\$999,279		\$1,111,344		\$1,111,344		\$0	
Cash Funds Exempt /										
Reappropriated Funds	\$0		\$0		\$0		\$0		\$0	
Federal Funds	\$55,718		\$59,301		\$59,301		\$59,301		\$0	

Expenditures

Total Funds	\$1,354,218	0.0	\$1,314,402	0.0	N/A	N/A	N/A	N/A	N/A	N/A
General Fund	\$403,990		\$333,780		N/A		N/A		N/A	
General Fund Exempt			\$0		N/A		N/A		N/A	
Cash Funds	\$862,449		\$937,870		N/A		N/A		N/A	
Cash Funds Exempt /										
Reappropriated Funds	\$0		\$0		N/A		N/A		N/A	
Federal Funds	\$87,779		\$42,752		N/A		N/A		N/A	

Total Funds	\$29,914	0.0	\$91,150	0.0	N/A	N/A	N/A	N/A	N/A	N/A
General Fund	\$14,524		\$13,192		N/A		N/A		N/A	
General Fund Exempt	\$0		\$0		N/A		N/A		N/A	
Cash Funds	\$47,451		\$61,409		N/A		N/A		N/A	

(2) Agricultural Services Division; Operating Expenses

	FY 2007-08	FY 2007-08		FY 2008-09		FY 2009-10		FY 2009-10		FY 2010-1	1
	Actuals	FTE		Actuals	FTE	Appropriated	FTE	Estimate	FTE	Request	FTE
Cash Funds Exempt /											
Reappropriated Funds	\$0			\$0		N/A		N/A		N/A	
Federal Funds	(\$32,061)			\$16,549		N/A		N/A		N/A	

(2) Agricultural Services Division; Noxious Weed Management Grant Program

	FY 2007-08	3	FY 2008-09	9	FY 2009-10	0	FY 2009-10)	FY 2010-11	1
	Actuals	FTE	Actuals	FTE	Appropriated	FTE	Estimate	FTE	Request	FTE
SB 09-259, SB 07-239, HB 08-13	375, Prior Year App	ropriation	(Long Bill)							
Total Funds	\$15,000	0.0	\$15,000	0.0	\$15,000	0.0	\$15,000	0.0	\$15,000	0.0
General Fund	\$0	0.0	\$0	0.0	\$0		\$0		\$0	
General Fund Exempt	\$0		\$0		\$0		\$0		\$0	
Cash Funds	\$0	0.0	\$0	0.0	\$15,000		\$15,000		\$15,000	
Cash Funds Exempt /										
Reappropriated Funds	\$15,000		\$15,000		\$0		\$0		\$0	
Federal Funds	\$0	0.0	\$0	0.0	\$0		\$0		\$0	

Total Appropriation

Total Funds	\$15,000	0.0	\$15,000	0.0	\$15,000	0.0	\$15,000	0.0	\$15,000	0.0
General Fund	\$0		\$0		\$0		\$0		\$0	
General Fund Exempt	\$0		\$0		\$0		\$0		\$0	
Cash Funds	\$0		\$0		\$15,000		\$15,000		\$15,000	
Cash Funds Exempt /										
Reappropriated Funds	\$15,000		\$15,000		\$0		\$0		\$0	
Federal Funds	\$0		\$0		\$0		\$0		\$0	

Request Year Base and Other Adjustments (see Reconciliation for details)

Total Funds	N/A	\$0	0.0							
General Fund	N/A		N/A		N/A		N/A		\$0	
General Fund Exempt	N/A		N/A		N/A		N/A		\$0	
Cash Funds	N/A		N/A		N/A		N/A		\$0	
Cash Funds Exempt /										
Reappropriated Funds	N/A		N/A		N/A		N/A		\$0	
Federal Funds	N/A		N/A		N/A		N/A		\$0	

Total Spending Authority / Request

Total Funds	\$15,000	0.0	\$15,000	0.0	\$15,000	0.0	\$15,000	0.0	\$15,000	0.0
General Fund	\$0		\$0		\$0		\$0		\$0	
General Fund Exempt	\$0		\$0		\$0		\$0		\$0	
Cash Funds	\$0		\$0		\$15,000		\$15,000		\$15,000	

(2) Agricultural Services Division; Noxious Weed Management Grant Program

	FY 2007-08	1	FY 2008-09)	FY 2009-10		FY 2009-10)	FY 2010-11	
	Actuals	FTE	Actuals	FTE	Appropriated	FTE	Estimate	FTE	Request	FTE
Cash Funds Exempt /										
Reappropriated Funds	\$15,000		\$15,000		\$0		\$0		\$0	
Federal Funds	\$0		\$0		\$0		\$0		\$0	
Expenditures	* 4 * *		* ~			N.1 / A				
Total Funds	\$187	0.0	\$0	0.0	N/A	N/A	N/A	N/A	N/A	N/A
General Fund	\$0		\$0		N/A		N/A		N/A	
General Fund Exempt	\$0		\$0		N/A		N/A		N/A	
Cash Funds	\$0		\$0		N/A		N/A		N/A	
Cash Funds Exempt /										
Reappropriated Funds	\$187		\$0		N/A		N/A		N/A	
Federal Funds	\$0		\$0		N/A		N/A		N/A	
Under/(Over) Expenditures										
Total Funds	\$14,813	0.0	\$15,000	0.0	N/A	N/A	N/A	N/A	N/A	N/A
General Fund	\$0		\$0		N/A		N/A		N/A	
General Fund Exempt	\$0		\$0		N/A		N/A		N/A	
Cash Funds	\$0		\$0		N/A		N/A		N/A	
Cash Funds Exempt /										
Reappropriated Funds	\$14,813		\$15,000		N/A		N/A		N/A	
Federal Funds	\$0		\$0		N/A		N/A		N/A	

(2) Agricultural Services Division; Diseased Livestock Fund

	FY 2007-08	5	FY 2008-09	1	FY 2009-10)	FY 2009-10)	FY 2010-11	
	Actuals	FTE	Actuals	FTE	Appropriated	FTE	Estimate	FTE	Request	FTE
B 09-259, SB 07-239, HB 08-1	375, Prior Year App	ropriation	(Long Bill)							
Total Funds	\$25,000	0.0	\$25,000	0.0	\$25,000	0.0	\$25,000	0.0	\$25,000	0.
General Fund	\$0	0.0	\$0	0.0	\$0		\$0		\$0	
General Fund Exempt	\$0		\$0		\$0		\$0		\$0	
Cash Funds	\$0	0.0	\$25,000	0.0	\$25,000		\$25,000		\$25,000	
Cash Funds Exempt /										
Reappropriated Funds	\$25,000		\$0		\$0		\$0		\$0	
Federal Funds	\$0	0.0	\$0	0.0	\$0		\$0		\$0	
otal Appropriation Total Funds	\$45,300	0.0	\$25,000	0.0	\$25,000	0.0	\$25,000	0.0	\$25,000	0
General Fund	\$0		\$0		\$0		\$0		\$0	
General Fund Exempt	\$0		\$0		\$0		\$0		\$0	
General Fund Exempt Cash Funds	\$0 \$0		\$0 \$25,000		\$0 \$25,000		\$0 \$25,000		\$0 \$25,000	

Request Year Base and Other Adjustments (see Reconciliation for details)

\$0

Total Funds	N/A	\$0	0.0							
General Fund	N/A		N/A		N/A		N/A		\$0	
General Fund Exempt	N/A		N/A		N/A		N/A		\$0	
Cash Funds	N/A		N/A		N/A		N/A		\$0	
Cash Funds Exempt /										
Reappropriated Funds	N/A		N/A		N/A		N/A		\$0	
Federal Funds	N/A		N/A		N/A		N/A		\$0	

\$0

\$0

\$0

Total Spending Authority / Request

Total Funds	\$45,300	0.0	\$25,000	0.0	\$25,000	0.0	\$25,000	0.0	\$25,000	0.0
General Fund	\$0		\$0		\$0		\$0		\$0	
General Fund Exempt	\$0		\$0		\$0		\$0		\$0	
Cash Funds	\$0		\$25,000		\$25,000		\$25,000		\$25,000	

Federal Funds

\$0

(2) Agricultural Services Division; Diseased Livestock Fund

	FY 2007-08	1	FY 2008-09)	FY 2009-10		FY 2009-10	C	FY 2010-11	
	Actuals	FTE	Actuals	FTE	Appropriated	FTE	Estimate	FTE	Request	FTE
Cash Funds Exempt /										
Reappropriated Funds	\$45,300		\$0		\$0		\$0		\$0	
Federal Funds	\$0		\$0		\$0		\$0		\$0	
Expenditures										
Total Funds	\$45,300	0.0	\$10,000	0.0	N/A	N/A	N/A	N/A	N/A	N/A
General Fund	\$0		\$0		N/A		N/A		N/A	
General Fund Exempt	\$0		\$0		N/A		N/A		N/A	
Cash Funds	\$0		\$10,000		N/A		N/A		N/A	
Cash Funds Exempt /										
Reappropriated Funds	\$45,300		\$0		N/A		N/A		N/A	
Federal Funds	\$0		\$0		N/A		N/A		N/A	
Jnder/(Over) Expenditures										
Total Funds	\$0	0.0	\$15,000	0.0	N/A	N/A	N/A	N/A	N/A	N/A
General Fund	\$0		\$0		N/A		N/A		N/A	
General Fund Exempt	\$0		\$0		N/A		N/A		N/A	
Cash Funds	\$0		\$15,000		N/A		N/A		N/A	
Cash Funds Exempt /										
Reappropriated Funds	\$0		\$0		N/A		N/A		N/A	
Federal Funds	\$0		\$0		N/A		N/A		N/A	

(2) Agricultural Services Division; Cervidae Disease Revolving Fund

	FY 2007-08	}	FY 2008-09	9	FY 2009-10)	FY 2009-10	C	FY 2010-11	
	Actuals	FTE	Actuals	FTE	Appropriated	FTE	Estimate	FTE	Request	FTE
3 09-259, SB 07-239, HB 08-1	375, Prior Year App	ropriation	(Long Bill)							
Total Funds	\$25,000	0.0	\$25,000	0.0	\$25,000	0.0	\$25,000	0.0	\$25,000	0.
General Fund	\$0	0.0	\$0	0.0	\$0		\$0		\$0	
General Fund Exempt	\$0		\$0		\$0		\$0		\$0	
Cash Funds	\$25,000	0.0	\$25,000	0.0	\$25,000		\$25,000		\$25,000	
Cash Funds Exempt /										
Reappropriated Funds	\$0		\$0		\$0		\$0		\$0	
i to appropriato a l'unus	ΨΟ		Ψ							
	\$0 \$0	0.0	\$0	0.0	\$0		\$0		\$0	
Federal Funds Detal Appropriation Total Funds		0.0	\$0	0.0		0.0		0.0	\$0 \$25,000	0
Federal Funds	\$0				\$0	0.0	\$0	0.0	· · · · · · · · · · · · · · · · · · ·	0.
Federal Funds otal Appropriation Total Funds	\$0 \$25,000		\$0 \$25,000		\$0 \$25,000	0.0	\$0 \$25,000	0.0	\$25,000	0.
Federal Funds otal Appropriation Total Funds General Fund	\$0 \$25,000 \$0		\$0 \$25,000 \$0		\$0 \$25,000 \$0	0.0	\$0 \$25,000 \$0	0.0	\$25,000 \$0	0.
Federal Funds otal Appropriation Total Funds General Fund General Fund Exempt	\$0 \$25,000 \$0 \$0		\$0 \$25,000 \$0 \$0		\$0 \$25,000 \$0 \$0	0.0	\$0 \$25,000 \$0 \$0	0.0	\$25,000 \$0 \$0	0
Federal Funds otal Appropriation Total Funds General Fund General Fund Exempt Cash Funds	\$0 \$25,000 \$0 \$0		\$0 \$25,000 \$0 \$0		\$0 \$25,000 \$0 \$0	0.0	\$0 \$25,000 \$0 \$0	0.0	\$25,000 \$0 \$0	0

Request Year Base and Other Adjustments (see Reconciliation for details)

Total Funds	N/A	\$0	0.0							
General Fund	N/A		N/A		N/A		N/A		\$0	
General Fund Exempt	N/A		N/A		N/A		N/A		\$0	
Cash Funds	N/A		N/A		N/A		N/A		\$0	
Cash Funds Exempt /										
Reappropriated Funds	N/A		N/A		N/A		N/A		\$0	
Federal Funds	N/A		N/A		N/A		N/A		\$0	

Total Spending Authority / Request

Total Funds	\$25,000	0.0	\$25,000	0.0	\$25,000	0.0	\$25,000	0.0	\$25,000	0.0
General Fund	\$0		\$0		\$0		\$0		\$0	
General Fund Exempt	\$0		\$0		\$0		\$0		\$0	

(2) Agricultural Services Division; Cervidae Disease Revolving Fund

	FY 2007-08		FY 2008-09	1	FY 2009-10		FY 2009-10)	FY 2010-11	
	Actuals	FTE	Actuals	FTE	Appropriated	FTE	Estimate	FTE	Request	FTE
Cash Funds	\$25,000		\$25,000		\$25,000		\$25,000		\$25,000	
Cash Funds Exempt /			,							
Reappropriated Funds	\$0		\$0		\$0		\$0		\$0	
Federal Funds	\$0		\$0		\$0		\$0		\$0	-
Expenditures										
Total Funds	\$18	0.0	\$660	0.0	N/A	N/A	N/A	N/A	N/A	N/A
General Fund	\$0		\$0		N/A		N/A		N/A	
General Fund Exempt	\$0		\$0		N/A		N/A		N/A	
Cash Funds	\$18		\$660		N/A		N/A		N/A	
Cash Funds Exempt /										
Reappropriated Funds	\$0		\$0		N/A		N/A		N/A	
Federal Funds	\$0		\$0		N/A		N/A		N/A	
Under/(Over) Expenditures					1					
Total Funds	\$24,982	0.0	\$24,340	0.0	N/A	N/A	N/A	N/A	N/A	N/A
General Fund	\$0		\$0		N/A		N/A		N/A	
General Fund Exempt	\$0		\$0		N/A		N/A		N/A	
Cash Funds	\$24,982		\$24,340		N/A		N/A		N/A	
Cash Funds Exempt /										
Reappropriated Funds	\$0		\$0		N/A		N/A		N/A	
Federal Funds	\$0		\$0	Í	N/A		N/A		N/A	

(2) Agricultural Services Division; Operating Expenses for Aquaculture

	FY 2007-08	3	FY 2008-09	9	FY 2009-10		FY 2009-10		FY 2010-11	
	Actuals	FTE	Actuals	FTE	Appropriated	FTE	Estimate	FTE	Request	FTE
			(Lana Dill)							
SB 09-259, SB 07-239, HB 08-13				0.0	¢ 40, 407		¢ 40, 407		¢ 40, 407	0.0
Total Funds	\$25,000	0.0	\$43,437	0.0	\$43,437	0.0	\$43,437	0.0	\$43,437	0.0
General Fund	\$0	0.0	\$0	0.0	\$0		\$0		\$0	
General Fund Exempt	\$0		\$0		\$0		\$0		\$0	
Cash Funds	\$25,000	0.0	\$43,437	0.0	\$43,437		\$43,437		\$43,437	
Cash Funds Exempt /										
Reappropriated Funds	\$0		\$0		\$0		\$0		\$0	
Federal Funds	\$0	0.0	\$0	0.0	\$0		\$0		\$0	
SB 07-159, HB 08-1281(Agency					-					
Total Funds	\$4,609	0.0	\$0	0.0	N/A	N/A	N/A	N/A	N/A	N/A
General Fund	\$0		\$0		N/A		N/A		N/A	
General Fund Exempt	\$0		\$0		N/A		N/A		N/A	
Cash Funds	\$4,609		\$0		N/A		N/A		N/A	
Cash Funds Exempt /										
Reappropriated Funds	\$0		\$0		\$0		\$0		N/A	
Federal Funds	\$0		\$0		N/A		N/A		N/A	
	•					• •			•	
Total Appropriation										
Total Funds	\$29,609	0.0	\$43,437	0.0	\$43,437	0.0	\$43,437	0.0	\$43,437	0.0
General Fund	\$0		\$0		\$0		\$0		\$0	
General Fund Exempt	\$0		\$0		\$0		\$0		\$0	
Cash Funds	\$29,609		\$43,437		\$43,437		\$43,437		\$43,437	
Cash Funds Exempt /	. ,		. , -				. , -			
Reappropriated Funds	\$0		\$0		\$0		\$0		\$0	
Federal Funds	\$0		\$0		\$0		\$0		\$0	

Request Year Base and Other Adjustments (see Reconciliation for details)

Total Funds	N/A	\$0	0.0							
General Fund	N/A		N/A		N/A		N/A		\$0	
General Fund Exempt	N/A		N/A		N/A		N/A		\$0	

(2) Agricultural Services Division; Operating Expenses for Aquaculture

	FY 2007-08	3	FY 2008-0	9	FY 2009-10		FY 2009-10		FY 2010-11	
	Actuals	FTE	Actuals	FTE	Appropriated	FTE	Estimate	FTE	Request	FTE
Cash Funds	N/A		N/A		N/A		N/A		\$0	
Cash Funds Exempt /										
Reappropriated Funds	N/A		N/A		N/A		N/A		\$0	
Federal Funds	N/A		N/A		N/A		N/A		\$0	

Total Spending Authority / Request

Total Funds	\$29,609	0.0	\$43,437	0.0	\$43,437	0.0	\$43,437	0.0	\$43,437	0.0
General Fund	\$0		\$0		\$0		\$0		\$0	
General Fund Exempt	\$0		\$0		\$0		\$0		\$0	
Cash Funds	\$29,609		\$43,437		\$43,437		\$43,437		\$43,437	
Cash Funds Exempt /										
Reappropriated Funds	\$0		\$0		\$0		\$0		\$0	
Federal Funds	\$0		\$0		\$0		\$0		\$0	

Expenditures

Total Funds	\$21,727	0.0	\$33,291	0.0	N/A	N/A	N/A	N/A	N/A	N/A
General Fund	\$0		\$0		N/A		N/A		N/A	
General Fund Exempt	\$0		\$0		N/A		N/A		N/A	
Cash Funds	\$21,727		\$33,291		N/A		N/A		N/A	
Cash Funds Exempt /										
Reappropriated Funds	\$0		\$0		N/A		N/A		N/A	
Federal Funds	\$0		\$0		N/A		N/A		N/A	

Total Funds	\$7,882	0.0	\$10,146	0.0	N/A	N/A	N/A	N/A	N/A	N/A
General Fund	\$0		\$0		N/A		N/A		N/A	
General Fund Exempt	\$0		\$0		N/A		N/A		N/A	
Cash Funds	\$7,882		\$10,146		N/A		N/A		N/A	
Cash Funds Exempt /										
Reappropriated Funds	\$0		\$0		N/A		N/A		N/A	
Federal Funds	\$0		\$0		N/A		N/A		N/A	

(2) Agricultural Services Division; Lease Purchase Lab Equipment

	FY 2007-08	3	FY 2008-09	1	FY 2009-10		FY 2009-10		FY 2010-11	1
	Actuals	FTE	Actuals	FTE	Appropriated	FTE	Estimate	FTE	Request	FTE
3 09-259, SB 07-239, HB 08-1	375. Prior Year App	ropriation (Lona Bill)							
Total Funds	\$85,992	0.0	\$85,992	0.0	\$85,992	0.0	\$85,992	0.0	\$85,992	0.
General Fund	\$39,672	0.0	\$39,672	0.0	\$39,672		\$39,672		\$39,672	
General Fund Exempt	\$0		\$0		\$0		\$0		\$0	
Cash Funds	\$46,320	0.0	\$46,320	0.0	\$46,320		\$46,320		\$46,320	
Cash Funds Exempt /										
Reappropriated Funds	\$0		\$0		\$0		\$0		\$0	
Federal Funds	\$0	0.0	\$0	0.0	\$0		\$0		\$0	
otal Appropriation	-				•	<u> </u>				-
Total Funds	\$85,992	0.0	\$85,992	0.0	\$85,992	0.0	\$85,992	0.0	\$85,992	0.
General Fund	\$39,672		\$39,672		\$39,672		\$39,672		\$39,672	
General Fund Exempt	\$0		\$0		\$0		\$0		\$0	
Cash Funds	\$46,320		\$46,320		\$46,320		\$46,320		\$46,320	
Cash Funds Exempt /										
Reappropriated Funds	\$0		\$0		\$0		\$0		\$0	
Federal Funds	\$0		\$0	1	\$0		\$0		\$0	

Request Year Base and Other Adjustments (see Reconciliation for details)

Total Funds	N/A	\$0	0.0							
General Fund	N/A		N/A		N/A		N/A		(\$39,672)	
General Fund Exempt	N/A		N/A		N/A		N/A		\$0	
Cash Funds	N/A		N/A		N/A		N/A		\$39,672	
Cash Funds Exempt /										
Reappropriated Funds	N/A		N/A		N/A		N/A		\$0	
Federal Funds	N/A		N/A		N/A		N/A		\$0	

Total Spending Authority / Request

Total Funds	\$85,992	0.0	\$85,992	0.0	\$85,992	0.0	\$85,992	0.0	\$85,992	0.0
General Fund	\$39,672		\$39,672		\$39,672		\$39,672		\$0	
General Fund Exempt	\$0		\$0		\$0		\$0		\$0	

(2) Agricultural Services Division; Lease Purchase Lab Equipment

	FY 2007-08	3	FY 2008-09	9	FY 2009-10		FY 2009-10		FY 2010-11	1
	Actuals	FTE	Actuals	FTE	Appropriated	FTE	Estimate	FTE	Request	FTE
Cash Funds	\$46,320		\$46,320		\$46,320		\$46,320		\$85,992	
Cash Funds Exempt /										
Reappropriated Funds	\$0		\$0		\$0		\$0		\$0	
Federal Funds	\$0		\$0		\$0		\$0		\$0	

Expenditures

Total Funds	\$85,992	0.0	\$66,099	0.0	N/A	N/A	N/A	N/A	N/A	N/A
General Fund	\$39,672		\$22,033		N/A		N/A		N/A	
General Fund Exempt	\$0		\$0		N/A		N/A		N/A	
Cash Funds	\$46,320		\$44,066		N/A		N/A		N/A	
Cash Funds Exempt /										
Reappropriated Funds	\$0		\$0		N/A		N/A		N/A	
Federal Funds	\$0		\$0		N/A		N/A		N/A	

Total Funds	\$0	0.0	\$19,	393 0.0)	N/A	N/A	N/A	N/A	N/A	N/A
General Fund	\$0		\$17,	639		N/A		N/A		N/A	
General Fund Exempt	\$0			\$0		N/A		N/A		N/A	
Cash Funds	\$0		\$2,	254		N/A		N/A		N/A	
Cash Funds Exempt /											
Reappropriated Funds	\$0			\$0		N/A		N/A		N/A	
Federal Funds	\$0			\$0		N/A		N/A		N/A	

(2) Agricultural Services Division; Indirect Cost Assessment

	FY 2007-08	3	FY 2008-09)	FY 2009-10		FY 2009-10		FY 2010-11	
	Actuals	FTE	Actuals	FTE	Appropriated	FTE	Estimate	FTE	Request	FTE
09-259, SB 07-239, HB 08-1	1375. Prior Year App	ropriation ((Lona Bill)							
Fotal Funds	\$384,131	0.0	\$615,468	0.0	\$662,428	0.0	\$662,428	0.0	\$662,428	0.
General Fund	\$0	0.0	\$0	0.0	\$0		\$0		\$0	
General Fund Exempt	\$0		\$0		\$0		\$0		\$0	
Cash Funds	\$358,814	0.0	\$592,143	0.0	\$639,262		\$639,262		\$639,262	
Cash Funds Exempt /										
Reappropriated Funds	\$0		\$0		\$0		\$0		\$0	
Federal Funds	\$25,317	0.0	\$23,325	0.0	\$23,166		\$23,166		\$23,166	
3 08-1281, SB 09-183 (Agend				1				1		
Total Funds	\$0	0.0	\$22,897	0.0	N/A	N/A	N/A	N/A	N/A	N/.
General Fund	\$0		\$0		N/A		N/A		N/A	
General Fund Exempt	\$0		\$0		N/A		N/A		N/A	
Cash Funds	\$0		\$22,427		N/A		N/A		N/A	
Cash Funds Exempt /										
Reappropriated Funds	\$0		\$0		\$0		\$0		N/A	
Federal Funds	\$0		\$470		N/A		N/A		N/A	
07 4400/100 Ocak Fund/05	-\									
<u>B 07-1198(ICS Cash Fund/GF</u> Total Funds	\$119,352	0.0	\$0	0.0	\$0	0.0	\$0	0.0	N/A	N//
General Fund	\$0	0.0	\$0 \$0	0.0	\$0	0.0	\$0 \$0	0.0	N/A	1 1/1
General Fund Exempt	\$0		\$0		\$0		\$0 \$0		N/A	
Cash Funds	\$119,352		\$0		\$0		\$0		N/A	
Cash Funds Exempt /	ψ110,00Z		ΨΟ		ψυ		ψυ		1.0/7 (
Reappropriated Funds	\$0		\$0		\$0		\$0		N/A	
Federal Funds	\$0		\$0		\$0		<u>\$0</u> \$0		N/A	
	ψu		ψu		ψ0		4 0			
otal Appropriation										
Total Funds	\$503,483	0.0	\$638,365	0.0	\$662,428	0.0	\$662,428	0.0	\$662,428	0.0
General Fund	\$0		\$0		\$0		\$0		\$0	
Osusanal Frank Franket	¢0		* 0	1	*^		<u>^</u>		*0	

Total Funds	\$503,483	0.0	\$638,365	0.0	\$662,428	0.0	\$662,4	28 (0.0	\$662,428	0.0
General Fund	\$0		\$0		\$0			\$0		\$0	
General Fund Exempt	\$0		\$0		\$0			\$0		\$0	
Cash Funds	\$478,166		\$614,570		\$639,262		\$639,2	62		\$639,262	

(2) Agricultural Services Division; Indirect Cost Assessment

	FY 2007-08	3	FY 2008-09)	FY 2009-10		FY 2009-10		FY 2010-11	1
	Actuals	FTE	 Actuals	FTE	Appropriated	FTE	Estimate	FTE	 Request	FTE
Cash Funds Exempt /										
Reappropriated Funds	\$0		\$0		\$0		\$0		\$0	
Federal Funds	\$25,317		\$23,795		\$23,166		\$23,166		\$23,166	

Request Year Base and Other Adjustments (see Reconciliation for details)

Total Funds	N/A	\$12,803	0.0							
General Fund	N/A		N/A		N/A		N/A		\$0	
General Fund Exempt	N/A		N/A		N/A		N/A		\$0	
Cash Funds	N/A		N/A		N/A		N/A		\$17,206	
Cash Funds Exempt /										
Reappropriated Funds	N/A		N/A		N/A		N/A		\$0	
Federal Funds	N/A		N/A		N/A		N/A		(\$4,403)	

Total Spending Authority / Request

Total Funds	\$503,483	0.0	\$638,365	0.0	\$662,428	0.0	\$662,428	0.0	\$675,231	0.0
General Fund	\$0		\$0		\$0		\$0		\$0	
General Fund Exempt	\$0		\$0		\$0		\$0		\$0	
Cash Funds	\$478,166		\$614,570		\$639,262		\$639,262		\$656,468	
Cash Funds Exempt /										
Reappropriated Funds	\$0		\$0		\$0		\$0		\$0	
Federal Funds	\$25,317		\$23,795		\$23,166		\$23,166		\$18,763	

Expenditures

Total Funds	\$539,710	0.0	\$670,942	0.0	N/A	N/A	N/A	N/A	N/A	N/A
General Fund	\$0		\$0		N/A		N/A		N/A	
General Fund Exempt	\$0		\$0		N/A		N/A		N/A	
Cash Funds	\$478,166		\$614,570		N/A		N/A		N/A	
Cash Funds Exempt /										
Reappropriated Funds	\$0		\$0		N/A		N/A		N/A	
Federal Funds	\$61,544		\$56,372		N/A		N/A		N/A	

Total Funds (\$36,227) 0.0 (\$32,577) 0.0 N/A N/A N/A	N/A N/A]
---	---------	---

(2) Agricultural Services Division; Indirect Cost Assessment

	FY 2007-08	6	FY 2008-09	9	FY 2009-10		FY 2009-10		FY 2010-11	1
	Actuals	FTE	Actuals	FTE	Appropriated	FTE	Estimate	FTE	Request	FTE
General Fund	\$0		\$0		N/A		N/A		N/A	
General Fund Exempt	\$0		\$0		N/A		N/A		N/A	
Cash Funds	\$0		\$0		N/A		N/A		N/A	
Cash Funds Exempt /										
Reappropriated Funds	\$0		\$0		N/A		N/A		N/A	
Federal Funds	(\$36,227)		(\$32,577)		N/A		N/A		N/A	

(2) Agricultural Services Division; Total

	FY 2007-	-08		FY 2008-	09	FY 2009-	10	FY 2009-	10		FY 2010-11	
	Actuals	FTE	•	Actuals	FTE	Appropriated	FTE	Estimate	FTE		Request	FTE
		•										
SB 09-259, SB 07-239, HB 08-13			iati		450.4	\$40,004,005	454.0	<u> </u>	454.0	-	\$40 704 574	450.0
Total Funds	\$11,636,821			\$12,320,521	152.4	\$12,684,395	151.3	\$12,684,395	151.3		\$12,731,574	152.3
General Fund	\$5,805,293	77.5		\$3,799,719	45.6	\$3,782,691	43.9	\$3,782,691	43.9		\$3,782,691	43.9
General Fund Exempt	\$0	0.0		\$0	0.0	\$0	0.0	\$0	0.0		\$0	0.0
Cash Funds	\$5,238,434	70.9		\$7,933,587	103.8	\$8,302,399	104.4	\$8,302,399	104.4		\$8,349,578	105.4
Cash Funds Exempt /	.			<i>Ф</i>(5 000)		\$ 0		\$ 0			\$ 0	
Reappropriated Funds	\$40,000	0.0		\$15,000	0.0	\$0	0.0	\$0	0.0		\$0	0.0
Federal Funds	\$553,094	3.0		\$572,215	3.0	\$599,305	3.0	\$599,305	3.0		\$599,305	3.0
HB 08-1281, SB 09-183 (Agency	Supplemental	D:II)										
Total Funds	(\$49,714)			(\$57,991)	(0.1)	N/A	N/A	N/A	N/A		N/A	N/A
General Fund	(\$43,714)	0.0		(\$44,366)	(0.7)	N/A		N/A			N/A	
General Fund Exempt	(\$54,323) \$0	0.0		(\$44,300) \$0	0.0	N/A		N/A			N/A	
Cash Funds	\$0 \$4,609	0.0		پ و (\$14,095)	0.0	N/A		N/A			N/A N/A	
Cash Funds Exempt /	\$4,609	0.0		(\$14,095)	0.0	IN/A		IN/A			IN/A	
•		0.0		¢o	0.0	¢o		¢0			N/A	
Reappropriated Funds	\$0 \$0	0.0		\$0	0.0	\$0 N/A		\$0				
Federal Funds	\$0	0.0		\$470	0.0	N/A		N/A			N/A	
Special Bills/ES Refinance of Dep	partment Progr	ams with	h A	a Mat Fund								
Total Funds	\$43,311	0.0		\$0	0.0	\$0	0.0	(\$621,015)	0.0		N/A	N/A
General Fund	\$0	0.0		\$0	0.0	\$0	0.0	(\$621,015)	0.0		N/A	
General Fund Exempt	\$0	0.0		\$0	0.0	\$0		\$0			N/A	
Cash Funds	\$23,011	0.0		\$0	0.0	\$0		\$0			N/A	
Cash Funds Exempt /	φ20,011	0.0		ψ0	0.0	\$ 5					14/7	
Reappropriated Funds	\$20,300	0.0		\$0	0.0	\$0		\$0			N/A	
Federal Funds	\$0	0.0		\$0 \$0	0.0	\$0 \$0		\$0			N/A	
	ψυ	0.0		ΨΟ	0.0	Ψ		ψυ			11/7	
HB 07-1198(ICS Cash Fund/GF)												
Total Funds	\$119,352	0.0		\$0	0.0	\$0	0.0	\$0	0.0		N/A	N/A
General Fund	(\$2,111,807)	(32.9)		\$0	0.0	\$0		\$0			N/A	
General Fund Exempt	\$0	0.0		\$0	0.0	\$0		\$0			N/A	
Cash Funds	\$2,231,159	32.9		\$0	0.0	\$0		\$0			N/A	
Cash Funds Exempt /				<u> </u>	5.0	<u> </u>						
Reappropriated Funds	\$0	0.0		\$0	0.0	\$0		\$0			N/A	
Federal Funds	\$0	0.0		\$0	0.0	\$0		\$0			N/A	
		0.0			0.0			\$	I			

(2) Agricultural Services Division; Total

	FY 2007-	-08	FY 2008-	-09	FY 2009-	10	FY 2009-	·10	FY 2010-1	1
	Actuals	FTE	Actuals	FTE	Appropriated	FTE	Estimate	FTE	Request	FTE
otal Appropriation									•	
Total Funds	\$11,749,770	151.4	\$12,262,530	152.3	\$12,731,574	152.3	\$12,110,559	152.3	\$12,731,574	152.
General Fund	\$3,639,163	44.6	\$3,755,353	44.9	\$3,782,691	43.9	\$3,161,676	43.9	\$3,782,691	43.
General Fund Exempt	\$0	0.0	\$0	0.0	\$0	0.0	\$0	0.0	\$0	0.
Cash Funds	\$7,497,213	103.8	\$7,919,492	104.4	\$8,349,578	105.4	\$8,349,578	105.4	\$8,349,578	105.
Cash Funds Exempt /										
Reappropriated Funds	\$60,300	0.0	\$15,000	0.0	\$0	0.0	\$0	0.0	\$0	0.
Federal Funds	\$553,094	3.0	\$572,685	3.0	\$599,305	3.0	\$599,305	3.0	\$599,305	3
OTS Expenditures / Allocation	1									
Total Funds	\$961,387	0.0	#REF!	0.0	N/A		#REF!		N/A	
General Fund	\$306,887	0.0	#REF!	0.0	N/A		#REF!		N/A	
General Fund Exempt	\$0	0.0	\$0	0.0	N/A		\$0		N/A	
Cash Funds	\$654,500	0.0	#REF!	0.0	N/A		#REF!		N/A	
Cash Funds Exempt /										
Reappropriated Funds	\$0	0.0	\$0	0.0	N/A		\$0		N/A	
Federal Funds	\$0	0.0	#REF!	0.0	N/A		#REF!		N/A	
equest Year Base and Other A Total Funds	Adjustments (see N/A		iliation for details	<u></u>	N/A	N/A	N/A	N/A	(\$11,861,914)	(152
General Fund	N/A		N/A		N/A	1.07.1	N/A		(\$3,782,691)	(43
					,					(
	N/A		N/A		N/A		N/A		,	0
General Fund Exempt Cash Funds	N/A N/A		N/A		N/A N/A		N/A N/A		\$0	
Cash Funds	N/A N/A		N/A N/A		N/A N/A		N/A N/A		,	
Cash Funds Cash Funds Exempt /	N/A		N/A		N/A		N/A		\$0 (\$7,498,681)	(105
Cash Funds									\$0	(105 0
Cash Funds Cash Funds Exempt / Reappropriated Funds Federal Funds	N/A N/A N/A		N/A N/A		N/A N/A		N/A N/A		\$0 (\$7,498,681) \$0	(105 0
Cash Funds Cash Funds Exempt / Reappropriated Funds Federal Funds otal Spending Authority / Re	N/A N/A N/A quest		N/A N/A N/A		N/A N/A N/A	152.3	N/A N/A N/A	152.3	\$0 (\$7,498,681) \$0 (\$580,542)	0 (3
Cash Funds Cash Funds Exempt / Reappropriated Funds Federal Funds otal Spending Authority / Re Total Funds	N/A N/A N/A quest \$12,711,157	151.4	N/A N/A N/A #REF!	152.3	N/A N/A N/A \$12,731,574	152.3 43.9	N/A N/A N/A #REF!	152.3 43.9	\$0 (\$7,498,681) \$0 (\$580,542) \$869,660	(105 0 (3
Cash Funds Cash Funds Exempt / Reappropriated Funds Federal Funds otal Spending Authority / Re Total Funds General Fund	N/A N/A N/A quest \$12,711,157 \$3,946,050	151.4 44.6	N/A N/A N/A #REF! #REF!	152.3 44.9	N/A N/A N/A \$12,731,574 \$3,782,691	43.9	N/A N/A N/A #REF! #REF!	43.9	\$0 (\$7,498,681) \$0 (\$580,542) \$869,660 \$0	(105 0 (3 0 0
Cash Funds Cash Funds Exempt / Reappropriated Funds Federal Funds otal Spending Authority / Re Total Funds General Fund General Fund Exempt	N/A N/A N/A quest \$12,711,157 \$3,946,050 \$0	151.4 44.6 0.0	N/A N/A N/A #REF! #REF! \$0	152.3 44.9 0.0	N/A N/A \$12,731,574 \$3,782,691 \$0	43.9 0.0	N/A N/A N/A #REF! #REF! \$0	43.9 0.0	\$0 (\$7,498,681) \$0 (\$580,542) \$869,660 \$0 \$0 \$0	(105 0 (3 0 0 0 0
Cash Funds Cash Funds Exempt / Reappropriated Funds Federal Funds otal Spending Authority / Re Total Funds General Fund	N/A N/A N/A quest \$12,711,157 \$3,946,050	151.4 44.6	N/A N/A N/A #REF! #REF!	152.3 44.9	N/A N/A N/A \$12,731,574 \$3,782,691	43.9	N/A N/A N/A #REF! #REF!	43.9	\$0 (\$7,498,681) \$0 (\$580,542) \$869,660 \$0	(105 0 (3 0 0 0 0
Cash Funds Cash Funds Exempt / Reappropriated Funds Federal Funds Otal Spending Authority / Re Total Funds General Fund General Fund Exempt Cash Funds Cash Funds Exempt /	N/A N/A N/A \$12,711,157 \$3,946,050 \$0 \$8,151,713	151.4 44.6 0.0 103.8	N/A N/A N/A #REF! #REF! \$0 #REF!	152.3 44.9 0.0 104.4	N/A N/A N/A \$12,731,574 \$3,782,691 \$0 \$8,349,578	43.9 0.0 105.4	N/A N/A N/A #REF! #REF! \$0 #REF!	43.9 0.0 105.4	\$0 (\$7,498,681) \$0 (\$580,542) \$869,660 \$0 \$0 \$0 \$850,897	(105 0 (3 0 0 0 0
Cash Funds Cash Funds Exempt / Reappropriated Funds Federal Funds otal Spending Authority / Re Total Funds General Fund General Fund Exempt Cash Funds	N/A N/A N/A quest \$12,711,157 \$3,946,050 \$0	151.4 44.6 0.0	N/A N/A N/A #REF! #REF! \$0	152.3 44.9 0.0	N/A N/A \$12,731,574 \$3,782,691 \$0	43.9 0.0	N/A N/A N/A #REF! #REF! \$0	43.9 0.0	\$0 (\$7,498,681) \$0 (\$580,542) \$869,660 \$0 \$0 \$0	(105 0

(2) Agricultural Services Division; Total

	FY 2007-	08	FY 2008	-09	FY 2009-	10	FY 2009-	10		FY 2010-11	
	Actuals	FTE	Actuals	FTE	Appropriated	FTE	 Estimate	FTE	-	Request	FTE
Total Funds	\$12,463,759	143.2	\$13,135,622	141.6	N/A	0.0	N/A	0.0		N/A	0.0
General Fund	\$3,899,239	44.1	\$3,901,081	42.0	N/A	0.0	N/A	0.0		N/A	0.0
General Fund Exempt	\$0	0.0	\$0	0.0	N/A	0.0	N/A	0.0		N/A	0.0
Cash Funds	\$8,034,685	96.1	\$8,814,745	96.6	N/A	0.0	N/A	0.0		N/A	0.0
Cash Funds Exempt /											
Reappropriated Funds	\$45,487	0.0	\$0	0.0	N/A	0.0	N/A	0.0		N/A	0.0
Federal Funds	\$484,348	3.0	\$419,796	3.0	N/A	0.0	N/A	0.0		N/A	0.0
		-			<u>.</u>				-		

Total Funds	\$247,398	8.2	#REF!	10.7	N/A	N/A	N/A	N/A	N/A	N/A
General Fund	\$46,811	0.5	#REF!	2.9	N/A		N/A		N/A	
General Fund Exempt	\$0	0.0	\$0	0.0	N/A		N/A		N/A	
Cash Funds	\$117,028	7.7	#REF!	7.8	N/A		N/A		N/A	
Cash Funds Exempt /										
Reappropriated Funds	\$14,813	0.0	\$15,000	0.0	N/A		N/A		N/A	
Federal Funds	\$68,746	0.0	#REF!	0.0	N/A		N/A		N/A	

(3) Agricultural Market's Division; Personal Services

	FY 2007-08	3	FY 2008-09)	FY 2009-10		FY 2009-10		FY 2010-11	
	Actuals	FTE	Actuals	FTE	Appropriated	FTE	Estimate	FTE	Request	FT
8 09-259, SB 07-239, HB 08-1	375. Prior Year App	ropriation	(Lona Bill)							
Fotal Funds	\$379,759	4.7	\$393,351	4.7	\$414,804	4.7	\$414,804	4.7	\$414,804	4
General Fund	\$379,759	4.7	\$393,351	4.7	\$414,804	4.7	\$414,804	4.7	\$414,804	
General Fund Exempt	\$0		\$0		\$0		\$0		\$0	
Cash Funds	\$0	0.0	\$0	0.0	\$0		\$0		\$0	
Cash Funds Exempt /										
Reappropriated Funds	\$0		\$0		\$0		\$0		\$0	
Federal Funds	\$0	0.0	\$0	0.0	\$0		\$0		\$0	
tal Appropriation	· · · · ·									
tal Appropriation	· · · · ·									
tal Appropriation Total Funds	\$379,759	4.7	\$393,351	4.7	\$414,804	4.7	\$414,804	4.7	\$414,804	
tal Appropriation Fotal Funds General Fund	\$379,759 \$379,759		\$393,351 \$393,351		\$414,804 \$414,804	4.7	\$414,804 \$414,804	4.7	\$414,804 \$414,804	
tal Appropriation Fotal Funds General Fund General Fund Exempt	\$379,759 \$379,759 \$0		\$393,351 \$393,351 \$0		\$414,804 \$414,804 \$0	4.7	\$414,804 \$414,804 \$0	4.7	\$414,804 \$414,804 \$0	
tal Appropriation Fotal Funds General Fund General Fund Exempt Cash Funds	\$379,759 \$379,759		\$393,351 \$393,351		\$414,804 \$414,804	4.7	\$414,804 \$414,804	4.7	\$414,804 \$414,804	2
tal Appropriation Fotal Funds General Fund General Fund Exempt	\$379,759 \$379,759 \$0		\$393,351 \$393,351 \$0		\$414,804 \$414,804 \$0	4.7	\$414,804 \$414,804 \$0	4.7	\$414,804 \$414,804 \$0	
tal Appropriation Fotal Funds General Fund General Fund Exempt Cash Funds	\$379,759 \$379,759 \$0		\$393,351 \$393,351 \$0		\$414,804 \$414,804 \$0	4.7	\$414,804 \$414,804 \$0	4.7	\$414,804 \$414,804 \$0	

Total Funds	\$9,100	#REF!	IN/A	#KEF!	IN/A
General Fund	\$9,100	#REF!	N/A	#REF!	N/A
General Fund Exempt	\$0	\$0	N/A	\$0	N/A
Cash Funds	\$0	#REF!	N/A	#REF!	N/A
Cash Funds Exempt /					
Reappropriated Funds	\$0	\$0	N/A	\$0	N/A
Federal Funds	\$0	#REF!	N/A	#REF!	N/A

Request Year Base and Other Adjustments (see Reconciliation for details)

Tota		N/A N/A	(\$414,804)	(4.7)						
Gen	eral Fund	N/A		N/A		N/A		N/A	(\$414,804)	(4.7)

(3) Agricultural Market's Division; Personal Services

	FY 2007-08		FY 2008-09)	FY 2009-10		FY 2009-10		FY 2010-11	
	Actuals	FTE	Actuals	FTE	Appropriated	FTE	Estimate	FTE	Request	FTE
General Fund Exempt	N/A		N/A		N/A		N/A		\$0	
Cash Funds	N/A		N/A		N/A		N/A		\$0	
Cash Funds Exempt /										
Reappropriated Funds	N/A		N/A		N/A		N/A		\$0	
Federal Funds	N/A		N/A		N/A		N/A		\$0	
otol Cronding Authority / Do										
otal Spending Authority / Red Total Funds	\$388,859	4.7	#REF!	4.7	\$414,804	4.7	#REF!	4.7	\$0	0.0
General Fund	\$388,859	4.7	#REF!	4.7	\$414,804	4.7	#REF!		\$0	0.0
General Fund Exempt	\$0		\$0		\$0		\$0		\$0	
Cash Funds	\$0		#REF!		\$0		#REF!		\$0	
Cash Funds Exempt /	· · · · ·									
Reappropriated Funds	\$0		\$0		\$0		\$0		\$0	
Federal Funds	\$0		#REF!		\$0		#REF!		\$0	
xpenditures Total Funds	\$379,476	4.4	\$431,662	4.7	N/A		N/A	N/A	N/A	N/.
Total Funds	\$379,476	4.4	\$431,662	4.7	N/A	N/A	N/A	N/A	N/A	N/A
General Fund	\$379,476	4.4	\$431,662	4.7	N/A		N/A		N/A	
General Fund Exempt	\$0		\$0		N/A		N/A		N/A	
Cash Funds	\$0		\$0		N/A		N/A		N/A	
Cash Funds Exempt /										
Reappropriated Funds	\$0		\$0		N/A		N/A		N/A	
Federal Funds	\$0		\$0		N/A		N/A		N/A	
nder/(Over) Expenditures										
Total Funds	\$9,383	0.3	#REF!	0.0	N/A	N/A	N/A	N/A	N/A	N//
General Fund	\$9,383	0.3	#REF!	0.0	N/A		N/A		N/A	
General Fund Exempt	\$0		\$0		N/A		N/A		N/A	
Cash Funds	\$0		#REF!		N/A		N/A		N/A	
Cash Funds Exempt /										
Reappropriated Funds	\$0		\$0		N/A		N/A		N/A	
Federal Funds	\$0		#REF!		N/A		N/A		N/A	

(3) Agricultural Market's Division; Operating Expenses

	FY 2007-08	3	FY 2008-09)	FY 2009-10		FY 2009-10		FY 2010-11	
	Actuals	FTE	Actuals	FTE	Appropriated	FTE	Estimate	FTE	Request	FTE
B 09-259, SB 07-239, HB 08-1	375 Prior Year Apr	ropriatio	n (Long Bill)							
Total Funds	\$80,198	0.0	\$82,577	0.0	\$82,577	0.0	\$82,577	0.0	\$82,577	0.0
General Fund	\$29,861	0.0	\$32,123	0.0	\$32,123		\$32,123		\$32,123	
General Fund Exempt	\$0		\$0		\$0		\$0		\$0	
Cash Funds	\$50,337	0.0	\$50,454	0.0	\$50,454		\$50,454		\$50,454	
Cash Funds Exempt /										
Reappropriated Funds	\$0		\$0		\$0		\$0		\$0	
Federal Funds	\$0	0.0	\$0	0.0	\$0		\$0		\$0	
otal Appropriation Total Funds	\$80,198	0.0	\$82,577	0.0	\$82,577	0.0	\$82,577	0.0	\$82,577	0.0
General Fund	\$29,861	0.0	\$32,123	0.0	\$32,123	0.0	\$32,123	0.0	\$32,123	
General Fund Exempt	\$0		\$0		\$0		\$0		\$0	
Cash Funds	\$50,337		\$50,454		\$50,454		\$50,454		\$50,454	
Cash Funds Exempt /			. ,							
Reappropriated Funds	\$0		\$0		\$0		\$0		\$0	
Federal Funds	\$0		\$0		\$0		\$0		\$0	

Request Year Base and Other Adjustments (see Reconciliation for details)

Total Funds	N/A	(\$82,577)	0.0							
General Fund	N/A		N/A		N/A		N/A		(\$32,123)	
General Fund Exempt	N/A		N/A		N/A		N/A		\$0	
Cash Funds	N/A		N/A		N/A		N/A		(\$50,454)	
Cash Funds Exempt /										
Reappropriated Funds	N/A		N/A		N/A		N/A		\$0	
Federal Funds	N/A		N/A		N/A		N/A		\$0	

Total Spending Authority / Request

Total Funds	\$80,198	0.0	\$82,577	0.0	\$82,577	0.0	\$82,577	0.0	\$0	0.0
General Fund	\$29,861		\$32,123		\$32,123		\$32,123		\$0	
General Fund Exempt	\$0		\$0		\$0		\$0		\$0	
Cash Funds	\$50,337		\$50,454		\$50,454		\$50,454		\$0	

(3) Agricultural Market's Division; Operating Expenses

	FY 2007-08	}	FY 2008-09)	FY 2009-10			FY 2009-10		FY 2010-11	
-	Actuals	FTE	 Actuals	FTE	Appropriated	FTE		Estimate	FTE	 Request	FTE
Cash Funds Exempt /										·	
Reappropriated Funds	\$0		\$0		\$0			\$0		\$0	
Federal Funds	\$0		\$0		\$0			\$0		\$0	
Expenditures											
Total Funds	\$64,196	0.0	\$68,297	0.0	N/A	N/A	1	N/A	N/A	N/A	N/A
General Fund	\$29,861		\$32,123		N/A			N/A		N/A	
General Fund Exempt	\$0		\$0		N/A			N/A		N/A	
Cash Funds	\$34,335		\$36,174		N/A			N/A		N/A	
Cash Funds Exempt /											
Reappropriated Funds	\$0		\$0		N/A			N/A		N/A	
Federal Funds	\$0		\$0		N/A			N/A		N/A	
Jnder/(Over) Expenditures Total Funds	\$16,002	0.0	 \$14,280	0.0	N/A	N/A		N/A	N/A	N/A	N/A
General Fund	\$0		\$0		N/A			N/A		N/A	
General Fund Exempt	\$0		\$0		N/A			N/A		N/A	
Cash Funds	\$16,002		\$14,280		N/A			N/A		N/A	
Cash Funds Exempt /	· · ·										
Reappropriated Funds	\$0		\$0		N/A			N/A		N/A	
Federal Funds	\$0		\$0		N/A			N/A		N/A	

(3) Agricultural Market's Division; Economic Development Grants

	FY 2007-08	3	FY 2008-09	9	FY 2009-10		FY 2009-10		FY 2010-11	ł
	Actuals	FTE	Actuals	FTE	Appropriated	FTE	Estimate	FTE	Request	FTE
		. ,.								
SB 09-259, SB 07-239, HB 08-13				0.0	¢ 45 000		# 45.000		# 45 000	0.0
Total Funds	\$45,000	0.0	\$45,000	0.0	\$45,000	0.0	\$45,000	0.0	\$45,000	0.0
General Fund	\$0	0.0	\$0	0.0	\$0		\$0		\$0 \$0	
General Fund Exempt	\$0		\$0		\$0		\$0		\$0	
Cash Funds	\$0	0.0	\$0	0.0	\$0		\$0		\$0	
Cash Funds Exempt /										l
Reappropriated Funds	\$45,000		\$45,000		\$45,000		\$45,000		\$45,000	Ļ
Federal Funds	\$0	0.0	\$0	0.0	\$0		\$0		\$0	<u> </u>
Additional Gifts, Grants, Donation			¢400.054		¢o		\$ 0		N1/A	
Total Funds	\$79,797	0.0	\$132,354	0.0	\$0	0.0	\$0	0.0	N/A	N//
General Fund	\$0		\$0		\$0		\$0		N/A	
General Fund Exempt	\$0		\$0		\$0		\$0		N/A	
Cash Funds	\$0		\$0		\$0		\$0		N/A	
Cash Funds Exempt /										
Reappropriated Funds	\$79,797		\$132,354		\$0		\$0		N/A	1
Federal Funds	\$0		\$0		\$0		\$0		N/A	
	<u>.</u> ·		· ·	1						
Total Appropriation										
Total Funds	\$124,797	0.0	\$177,354	0.0	\$45,000	0.0	\$45,000	0.0	\$45,000	0.0
General Fund	\$0		\$0		\$0		\$0		\$0	
General Fund Exempt	\$0		\$0		\$0		\$0		\$0	
Cash Funds	\$0		\$0		\$0		\$0		\$0	
Cash Funds Exempt /									T -	
Reappropriated Funds	\$124,797		\$177,354		\$45,000		\$45,000		\$45,000	
Federal Funds	\$0		\$0	1	\$0		\$0		\$0	

Request Year Base and Other Adjustments (see Reconciliation for details)

Total Funds	N/A	\$0	0.0							
General Fund	N/A		N/A		N/A		N/A		\$0	
General Fund Exempt	N/A		N/A		N/A		N/A		\$0	

Section 13 Page 1

(3) Agricultural Market's Division; Economic Development Grants

	FY 2007-08	3	FY 2008-09	9	FY 2009-10		FY 2009-10		FY 2010-11	1
	Actuals	FTE	Actuals	FTE	Appropriated	FTE	Estimate	FTE	Request	FTE
Cash Funds	N/A		N/A		N/A		N/A		\$0	
Cash Funds Exempt /										
Reappropriated Funds	N/A		N/A		N/A		N/A		\$0	
Federal Funds	N/A		N/A		N/A		N/A		\$0	

Total Spending Authority / Request

Total Funds	\$124,797	0.0	\$177,354	0.0	\$45,000	0.0	\$45,000	0.0	\$45,000	0.0
General Fund	\$0		\$0		\$0		\$0		\$0	
General Fund Exempt	\$0		\$0		\$0		\$0		\$0	
Cash Funds	\$0		\$0		\$0		\$0		\$0	
Cash Funds Exempt /										
Reappropriated Funds	\$124,797		\$177,354		\$45,000		\$45,000		\$45,000	
Federal Funds	\$0		\$0		\$0		\$0		\$0	

Expenditures

Total Funds	\$124,797	0.0	\$177,354	0.0	N/A	N/A	N/A	N/A	N/A	N/A
General Fund	\$0		\$0		N/A		N/A		N/A	
General Fund Exempt	\$0		\$0		N/A		N/A		N/A	
Cash Funds	\$0		\$0		N/A		N/A		N/A	
Cash Funds Exempt /										
Reappropriated Funds	\$124,797		\$177,354		N/A		N/A		N/A	
Federal Funds	\$0		\$0		N/A		N/A		N/A	

Total Funds	(\$0)	0.0	\$0	0.0	N/A	N/A	N/A	N/A	N/A	N/A
General Fund	\$0		\$0		N/A		N/A		N/A	
General Fund Exempt	\$0		\$0		N/A		N/A		N/A	
Cash Funds	\$0		\$0		N/A		N/A		N/A	
Cash Funds Exempt /										
Reappropriated Funds	(\$0)		\$0		N/A		N/A		N/A	
Federal Funds	\$0		\$0		N/A		N/A		N/A	

(3) Agricultural Market's Division; Agricultural Development Board

	FY 2007-08	3	FY 2008-09		FY 2009-10		FY 2009-10		FY 2010-11	Ì
	Actuals	FTE	Actuals	FTE	Appropriated	FTE	Estimate	FTE	Request	FTI
B 09-259, SB 07-239, HB 08-1	375 Prior Year Ann	ropriation (l ong Bill)							
Total Funds	\$574,837	0.5	\$574,837	0.0	\$574,837	0.5	\$574,837	0.5	\$574,837	0
General Fund	\$0	0.0	\$0	0.0	\$0		\$0		\$0	
General Fund Exempt	\$0		\$0		\$0		\$0		\$0	
Cash Funds	\$0	0.0	\$574,837	0.5	\$574,837	0.5	\$574,837		\$574,837	
Cash Funds Exempt /							,			
Reappropriated Funds	\$574,837	0.5	\$0	0.0	\$0		\$0		\$0	
Federal Funds	\$0	0.0	\$0	0.0	\$0		\$0		\$0	
pecial Bills Total Funds	\$0	0.0	\$0	0.0	\$0	0.0	\$0	0.0	N/A	
General Fund	\$0	0.0	\$0	0.0	\$0	0.0	\$0	0.0	N/A	· · ·
General Fund Exempt	\$0		\$0		\$0		\$0		N/A	
Cash Funds	\$0		\$0		\$0		\$0		N/A	
Cash Funds Exempt /										
Reappropriated Funds	\$0		\$0		\$0		\$0		N/A	I
Federal Funds	\$0		\$0		\$0		\$0		N/A	
tel Annuenzietien	•		•	•	•		•			
otal Appropriation Total Funds	\$574,837	0.5	\$574,837	0.0	\$574,837	0.5	\$574,837	0.5	\$574,837	0
General Fund	\$0		\$0		\$0		\$0		\$0	
General Fund Exempt	\$0		\$0		\$0		\$0		\$0	
Cash Funds	\$0		\$574,837		\$574,837		\$574,837		\$574,837	
Cash Funds Exempt /										
Reappropriated Funds	\$574,837	0.5	\$0	0.0	\$0	0.5	\$0	0.5	\$0	0
Federal Funds	\$0		\$0		\$0		\$0		\$0	

Request Year Base and Other Adjustments (see Reconciliation for details)

Total Funds	N/A	\$0	0.0							
General Fund	N/A		N/A		N/A		N/A		\$0	
General Fund Exempt	N/A		N/A		N/A		N/A		\$0	

(3) Agricultural Market's Division; Agricultural Development Board

	FY 2007-08	3	FY 2008-09		FY 2009-10		FY 2009-10		FY 2010-11	
	Actuals	FTE	 Actuals	FTE	Appropriated	FTE	Estimate	FTE	Request	FTE
Cash Funds	N/A		N/A		N/A		N/A		\$0	
Cash Funds Exempt /										
Reappropriated Funds	N/A		N/A		N/A		N/A		\$0	
Federal Funds	N/A		N/A		N/A		N/A		\$0	

Total Spending Authority / Request

Total Funds	\$574,837	0.5	\$574,837	0.5	\$574,837	0.5	\$574,837	0.5	\$574,837	0.5
General Fund	\$0		\$0		\$0		\$0		\$0	
General Fund Exempt	\$0		\$0		\$0		\$0		\$0	
Cash Funds	\$0		\$574,837		\$574,837	0.5	\$574,837	0.5	\$574,837	0.5
Cash Funds Exempt /										
Reappropriated Funds	\$574,837	0.5	\$0	0.5	\$0	0.0	\$0	0.0	\$0	0.0
Federal Funds	\$0		\$0		\$0		\$0		\$0	

Expenditures

Total Funds	\$348,204	0.5	\$385,454	0.5	N/A	N/A	N/A	N/A	N/A	N/A
General Fund	\$0		\$0		N/A		N/A		N/A	
General Fund Exempt	\$0		\$0		N/A		N/A		N/A	
Cash Funds	\$0		\$385,454	0.5	N/A		N/A		N/A	
Cash Funds Exempt /										
Reappropriated Funds	\$348,204	0.5	\$0	0.0	N/A		N/A		N/A	
Federal Funds	\$0		\$0		N/A		N/A		N/A	

Total Funds	\$226,633	0.0	\$189,383	0.0	N/A	N/A	N/A	N/A	N/A	N/A
General Fund	\$0		\$0		N/A		N/A		N/A	
General Fund Exempt	\$0		\$0		N/A		N/A		N/A	
Cash Funds	\$0		\$189,383		N/A		N/A		N/A	
Cash Funds Exempt /										
Reappropriated Funds	\$226,633		\$0		N/A		N/A		N/A	
Federal Funds	\$0		\$0		N/A		N/A		N/A	

(3) Agricultural Market's Division; Indirect Cost Assessment

	FY 2007-08		FY 2008-09)	FY 2009-10		FY 2009-10		FY 2010-11	
	Actuals	FTE	Actuals	FTE	Appropriated	FTE	Estimate	FTE	Request	FT
3 09-259, SB 07-239, HB 08-1	375. Prior Year App	ropriatio	n (Lona Bill)							
Total Funds	\$0	0.0	\$3,888	0.0	\$3,861	0.0	\$3,861	0.0	\$3,861	0
General Fund	\$0	0.0	\$0	0.0	\$0		\$0		\$0	
General Fund Exempt	\$0		\$0		\$0		\$0		\$0	
Cash Funds	\$0	0.0	\$3,888	0.0	\$3,861		\$3,861		\$3,861	
Cash Funds Exempt /										
Reappropriated Funds	\$0		\$0		\$0		\$0		\$0	
Federal Funds	\$0	0.0	\$0	0.0	\$0		\$0		\$0	
Total Funds	\$0	0.0	\$78	0.0	N/A		N/A		N/A	
3 08-1281, SB 09-183 (Agenc	v Supplemental Bill)									
General Fund	\$0		\$0		N/A		N/A		N/A	
General Fund Exempt	\$0		\$0		N/A		N/A		N/A	
Cash Funds	\$0		\$78		N/A		N/A		N/A	
Cash Funds Exempt /										
Reappropriated Funds	\$0		\$0		\$0		\$0		N/A	
Federal Funds	\$0		\$0		N/A		N/A		N/A	
otal Appropriation										
Total Funds	\$0	0.0	\$3,966	0.0	\$3,861	0.0	\$3,861	0.0	\$3,861	(
General Fund	\$0		\$0		\$0		\$0		\$0	
General Fund Exempt	\$0		\$0		\$0		\$0		\$0	
	\$0		\$3,966		\$3,861		\$3,861		\$3,861	
	ΨΟ		+-,							
Cash Funds Cash Funds Exempt /										
	\$0 \$0		\$0		\$0 \$0		\$0 \$0		\$0 \$0	

Request Year Base and Other Adjustments (see Reconciliation for details)

Total Funds	N/A	(\$734)	0.0							
General Fund	N/A		N/A		N/A		N/A		\$0	
General Fund Exempt	N/A		N/A		N/A		N/A		\$0	
Cash Funds	N/A		N/A		N/A		N/A		(\$734)	

(3) Agricultural Market's Division; Indirect Cost Assessment

	FY 2007-08	3	FY 2008-09	Э	FY 2009-10		FY 2009-10		FY 201	D-11	
	Actuals	FTE	Actuals	FTE	Appropriated	FTE	Estimate	FTE	Request		FTE
Cash Funds Exempt /											
Reappropriated Funds	N/A		N/A		N/A		N/A			\$0	
Federal Funds	N/A		N/A		N/A		N/A			\$0	
Total Spending Authority / Req	uest										
Total Funds	\$0	0.0	\$3,966	0.0	\$3,861	0.0	\$3,861	0.0	\$3,1	27	0.0
General Fund	\$0		\$0		\$0		\$0			\$0	
General Fund Exempt	\$0		\$0		\$0		\$0			\$0	
Cash Funds	\$0		\$3,966		\$3,861		\$3,861		\$3,1	27	
Cash Funds Exempt /											
Reappropriated Funds	\$0		\$0		\$0		\$0			\$0	
Federal Funds	\$0		\$0		\$0		\$0			\$0	
Expenditures											
Total Funds	\$0	0.0	\$3,966	0.0	N/A	N/A	N/A	N/A		N/A	N/A
General Fund	\$0		\$0		N/A		N/A			N/A	
General Fund Exempt	\$0		\$0		N/A		N/A			J/A	
Cash Funds	\$0		\$3,966		N/A		N/A			N/A	
Cash Funds Exempt /											
Reappropriated Funds	\$0		\$0		N/A		N/A			N/A	
Federal Funds	\$0		\$0		N/A		N/A			N/A	
Under/(Over) Expenditures											
Total Funds	\$0	0.0	\$0	0.0	N/A	N/A	N/A	N/A		J/A	N/A
General Fund	\$0		\$0		N/A		N/A			J/A	
General Fund Exempt	\$0		\$0		N/A		N/A			J/A	
Cash Funds	\$0		\$0		N/A		N/A			J/A	
Cash Funds Exempt /											
Reappropriated Funds	\$0		\$0		N/A		N/A			J/A	
Federal Funds	\$0		\$0		N/A		N/A			A/A	

(3) Agricultural Market's Division; Total

	FY 2007-	-08	FY 2008	-09	FY 2009-1	0	FY 2009-	10	FY 2010-11	
	Actuals	FTE	Actuals	FTE	Appropriated	FTE	Estimate	FTE	Request	FTE
S <mark>B 09-259, SB 07-239, HB 08-1</mark>					1.				- -	
Total Funds	\$1,079,794	5.2	\$1,099,653	4.7	\$1,121,079	5.2	\$1,121,079	5.2	\$1,121,079	5.2
General Fund	\$409,620	4.7	\$425,474	4.7	\$446,927	4.7	\$446,927	4.7	\$446,927	4.7
General Fund Exempt	\$0	0.0	\$0	0.0	\$0	0.0	\$0	0.0	\$0	0.0
Cash Funds	\$50,337	0.0	\$629,179	0.5	\$629,152	0.5	\$629,152	0.5	\$629,152	0.5
Cash Funds Exempt /										
Reappropriated Funds	\$619,837	0.5	\$45,000	0.0	\$45,000	0.0	\$45,000	0.0	\$45,000	0.0
Federal Funds	\$0	0.0	\$0	0.0	\$0	0.0	\$0	0.0	\$0	0.0
H <u>B 08-1281, SB 09-183 (Agency</u>							-			
Total Funds	\$0	0.0	\$78	0.0	N/A	N/A	N/A	N/A	N/A	N/A
General Fund	\$0	0.0	\$0	0.0	N/A		N/A		N/A	
General Fund Exempt	\$0	0.0	\$0	0.0	N/A		N/A		N/A	
Cash Funds	\$0	0.0	\$78	0.0	N/A		N/A		N/A	
Cash Funds Exempt /										
Reappropriated Funds	\$0	0.0	\$0	0.0	\$0		\$0		N/A	
Federal Funds	\$0	0.0	\$0	0.0	N/A		N/A		N/A	
		-	-		-		-			-
A <u>dditional Gifts, Grants, Donatio</u>	ns per CRS 35	-1-104(dd								
Total Funds	\$79,797	0.0	\$132,354	0.0	\$0	0.0	\$0	0.0	N/A	N/A
General Fund	\$0	0.0	\$0	0.0	\$0		\$0		N/A	
General Fund Exempt	\$0	0.0	\$0	0.0	\$0		\$0		N/A	
Cash Funds	\$0	0.0	\$0	0.0	\$0		\$0		N/A	
Cash Funds Exempt /										
Reappropriated Funds	\$79,797	0.0	\$132,354	0.0	\$0		\$0		N/A	
Federal Funds	\$0	0.0	\$0	0.0	\$0		\$0		N/A	
Total Appropriation										
Total Funds	\$1,159,591	5.2	\$1,232,085	4.7	\$1,121,079	5.2	\$1,121,079	5.2	\$1,121,079	5.2
General Fund	\$409,620		\$425,474		\$446,927		\$446,927		\$446,927	4.7
General Fund Exempt	\$0		\$0		\$0		\$0		\$0	0.0
Cash Funds	\$50,337		\$629,257		\$629,152		\$629,152		\$629,152	0.5
Cash Funds Exempt /										
Reappropriated Funds	\$699,634		\$177,354		\$45,000		\$45,000		\$45,000	0.0
Federal Funds	\$0		\$0		\$0		\$0		\$0	0.0
	֥	I	֥	<u> </u>		<u> </u>		· · · · ·	40	•1

(3) Agricultural Market's Division; Total

	FY 2007-	08	FY 2008-	09	_	FY 2009-1		FY 2009-7	10	 FY 2010-11	
	Actuals	FTE	Actuals	FTE	_	Appropriated	FTE	Estimate	FTE	 Request	FTE
Year-End Transfers											
Total Funds	\$0		\$0			N/A		N/A		N/A	
General Fund	\$0		\$0			N/A		N/A		N/A	
General Fund Exempt	\$0		\$0			N/A		N/A		N/A	
Cash Funds	\$0		\$0			N/A		N/A		N/A	
Cash Funds Exempt /											
Reappropriated Funds	\$0		\$0			N/A		N/A		N/A	
Federal Funds	\$0		\$0			N/A		N/A		N/A	
POTS Expenditures / Allocation											
Total Funds	\$9,100		\$40,500			N/A		\$32,309		N/A	
General Fund	\$9,100		\$40,500			N/A		\$32,309		N/A	
General Fund Exempt	\$0		\$0			N/A		\$0		N/A	
Cash Funds	\$0		\$0			N/A		\$0		N/A	
Cash Funds Exempt /											
Reappropriated Funds	\$0		\$0			N/A		\$0		N/A	
Federal Funds	\$0		\$0			N/A		\$0		N/A	
Request Year Base and Other A	diustmonte (co	- Poconci	liation for datai	le)							
Total Funds	N/A	N/A	N/A	N/A		N/A	N/A	N/A	N/A	(\$498,115)	(4.7)
General Fund	N/A	1 1/7 (N/A	1 1/7 1		N/A	1 1/7 1	N/A	1 1/7 1	(\$446,927)	(4.7)
General Fund Exempt	N/A		N/A			N/A		N/A		(_++0,327) \$0	0.0
Cash Funds	N/A		N/A			N/A		N/A		(\$51,188)	0.0
Cash Funds Exempt /	14/7							10/7		(\$01,100)	0.0
Reappropriated Funds	N/A		N/A			N/A		N/A		\$0	0.0
Federal Funds	N/A		N/A			N/A		N/A		\$0 \$0	0.0
	1										
Total Spending Authority / Rec											
Total Funds	\$1,168,691	5.2	\$1,272,585	5.2		\$1,121,079	5.2	\$1,153,388	5.2	\$622,964	0.5
General Fund	\$418,720	4.7	\$465,974	4.7		\$446,927	4.7	\$479,236	4.7	\$0	0.0
General Fund Exempt	\$0	0.0	\$0	0.0		\$0	0.0	\$0	0.0	\$0	0.0
Cash Funds	\$50,337	0.0	\$629,257	0.0		\$629,152	0.5	\$629,152	0.5	\$577,964	0.5
Cash Funds Exempt /											
Reappropriated Funds	\$699,634	0.5	\$177,354	0.5		\$45,000	0.0	\$45,000	0.0	\$45,000	0.0
Federal Funds	\$0	0.0	\$0	0.0		\$0	0.0	\$0	0.0	\$0	0.0

Expenditures

(3) Agricultural Market's Division; Total

	FY 2007	-08	FY 2008-	-09	FY 2009-1	0	FY 2009-1	10	FY 2010-11	
	Actuals	FTE	Actuals	FTE	Appropriated	FTE	Estimate	FTE	Request	FTE
Total Funds	\$916,673	4.9	\$1,066,733	5.2	N/A	N/A	N/A	N/A	N/A	N/A
General Fund	\$409,337	4.4	\$463,785	4.7	N/A		N/A		N/A	
General Fund Exempt	\$0		\$0		N/A		N/A		N/A	
Cash Funds	\$34,335		\$425,594	0.5	N/A		N/A		N/A	
Cash Funds Exempt /										
Reappropriated Funds	\$473,001	0.5	\$177,354	0.0	N/A		N/A		N/A	
Federal Funds	\$0		\$0		N/A		N/A		N/A	

Total Funds	\$252,018	0.3	\$205,852	0.0	N/A	N/A	N/A	N/A	N/A	N/A
General Fund	\$9,383	0.3	\$2,189	0.0	N/A		N/A		N/A	
General Fund Exempt	\$0		\$0		N/A		N/A		N/A	
Cash Funds	\$16,002		\$203,663		N/A		N/A		N/A	
Cash Funds Exempt /										
Reappropriated Funds	\$226,633		\$0		N/A		N/A		N/A	
Federal Funds	\$0		\$0		N/A		N/A		N/A	

(4) Brand Board; Brand Inspection

	FY 2007-08	3	FY 2008-09)	FY 2009-10	1	FY 2009-10)	FY 2010-11	
-	Actuals	FTE	Actuals	FTE	Appropriated	FTE	Estimate	FTE	Request	FTE
SB 09-259, SB 07-239, HB 08-133	75 Drior Voor App	ropriation	(Long Bill)							
Total Funds	\$3,641,057	66.3	\$3,688,929	66.3	\$3,798,341	66.3	\$3,798,341	66.3	\$3,798,341	66.3
General Fund	\$0	0.0	\$0	0.0	\$0	0.0	\$0	0.0	\$0	00.0
General Fund Exempt	\$0 \$0	0.0	\$0 \$0	0.0	\$0	0.0	\$0 \$0	0.0	\$0 \$0	
Cash Funds	\$0 \$0	0.0	\$3,688,929	66.3	\$3,798,341	66.3	\$3,798,341	66.3	\$3,798,341	66.3
Cash Funds Exempt /	ΨŬ	0.0	\$0,000,020	00.0	\$0,100,011	00.0	\$0,100,011	00.0	<i>\\</i> 0,100,011	00.0
Reappropriated Funds	\$3,641,057	66.3	\$0	0.0	\$0		\$0		\$0	
Federal Funds	\$0	0.0	\$0	0.0	\$0		\$0		\$0	
·			•				•		•	
Total Appropriation										
Total Funds	\$3,641,057	66.3	\$3,688,929	66.3	\$3,798,341	66.3	\$3,798,341	66.3	\$3,798,341	66.3
General Fund	\$0		\$0		\$0		\$0		\$0	
General Fund Exempt	\$0		\$0		\$0		\$0		\$0	
Cash Funds	\$0		\$3,688,929		\$3,798,341		\$3,798,341		\$3,798,341	
Cash Funds Exempt /										
Reappropriated Funds	\$3,641,057		\$0		\$0		\$0		\$0	
Federal Funds	\$0		\$0		\$0		\$0		\$0	
									-	
Year-End Transfers										
Total Funds	(\$2,962)		\$0		N/A		N/A		N/A	
General Fund	\$0		\$0		N/A		N/A		N/A	
General Fund Exempt	\$0		\$0		N/A		N/A		N/A	
Cash Funds	\$0		\$0		N/A		N/A		N/A	
Cash Funds Exempt /										
Reappropriated Funds	(\$2,962)		\$0		N/A		N/A		N/A	
Federal Funds	\$0		\$0		N/A		N/A		N/A	
POTS Expenditures / Allocation										
Total Funds	\$75,000		\$220,000		N/A		\$476,641		N/A	

Total Funds	\$75,000	\$220,000	N/A	\$476,641	N/A	
General Fund	\$0	\$0	N/A	\$0	N/A	
General Fund Exempt	\$0	\$0	N/A	\$0	N/A	
Cash Funds	\$0	\$220,000	N/A	\$476,641	N/A	

(4) Brand Board; Brand Inspection

	FY 2007-08		FY 2008-09	9	FY 2009-10		FY 2009-10		FY 2010-11	FY 2010-11		
	Actuals	FTE	Actuals	FTE	Appropriated	FTE	Estimate	FTE	Request	FTE		
Cash Funds Exempt /												
Reappropriated Funds	\$75,000		\$0		N/A		\$0		N/A			
Federal Funds	\$0		\$0		N/A		\$0		N/A			
Request Year Base and Other A	diustments (see Re	conciliati	on for details)									
Total Funds	N/A	N/A	N/A	N/A	N/A	N/A	N/A	N/A	\$60,969	0.0		
General Fund	N/A		N/A		N/A		N/A		\$0			
General Fund Exempt	N/A		N/A		N/A		N/A		\$0			
Cash Funds	N/A		N/A		N/A		N/A		\$60,969			
Cash Funds Exempt /												
Reappropriated Funds	N/A		N/A		N/A		N/A		\$0			
Federal Funds	N/A		N/A		N/A		N/A		\$0			
Total Funds General Fund	\$3,713,095 \$0	66.3 0.0	\$3,908,929	66.3 0.0	.,,,	66.3	\$4,274,982 \$0	66.3	\$3,859,310 \$0	66.3		
otal Spending Authority / Rec					-			· · · · ·				
General Fund	\$0	0.0	\$0	0.0	\$0		\$0		\$0			
General Fund Exempt	\$0		\$0		\$0		\$0		\$0			
Cash Funds	\$0		\$3,908,929		\$3,798,341		\$4,274,982	66.3	\$3,859,310	66.3		
Cash Funds Exempt /												
Reappropriated Funds	\$3,713,095	66.3	\$0	66.3	\$0		\$0		\$0			
Federal Funds	\$0		\$0		\$0		\$0		\$0			
xpenditures												
Total Funds	\$3,694,609	57.4	\$3,821,804	56.9	N/A	N/A	N/A	N/A	N/A	N/.		
General Fund	\$0		\$0		N/A		N/A		N/A	1		
General Fund Exempt	\$0		\$0		N/A		N/A		N/A	1		
Cash Funds	\$0		\$3,821,804	56.9	N/A		N/A		N/A			
Cash Funds Exempt /												
Reappropriated Funds	\$3,694,609	57.4	\$0	0.0	N/A		N/A		N/A	<u> </u>		
Federal Funds	\$0		\$0		N/A		N/A		N/A			
Inder/(Over) Expenditures												
Total Funds	\$18.486	8 9	\$87 126	9.4	N/A	N/A	N/A	N/A	N/A	N/		

Total Funds	\$18,486	8.9	\$87,126	9.4	N/A	N/A	N/A	N/A	N/A	N/A
General Fund	\$0		\$0		N/A		N/A		N/A	
General Fund Exempt	\$0		\$0		N/A		N/A		N/A	

(4) Brand Board; Brand Inspection

	FY 2007-08	3	 FY 2008-09	9 FY 2009-10			FY 2009-10		FY 2010-11	1	
	Actuals	FTE	 Actuals	FTE		Appropriated	FTE	Estimate	FTE	Request	FTE
Cash Funds	\$0		\$87,126	9.4		N/A		N/A		N/A	
Cash Funds Exempt /											
Reappropriated Funds	\$18,486	8.9	\$0	0.0		N/A		N/A		N/A	
Federal Funds	\$0		\$0			N/A		N/A		N/A	

(4) Brand Board; Alternative Livestock

	FY 2007-08		FY 2008-09	FY 2008-09		FY 2009-10			FY 2009-10		FY 2010-11		
	Actuals	FTE	Actuals	FTE		Appropriated	FTE		Estimate	FTE	Request	FTE	
B 09-259, SB 07-239, HB 08-13	375, Prior Year App	ropriatio	n (Long Bill)										
Total Funds	\$95,662	0.0	\$95,662	0.0		\$95,662	0.0		\$95,662	0.0	\$95,662	0.0	
General Fund	\$0	0.0	\$0	0.0		\$0	0.0		\$0	0.0	\$0		
General Fund Exempt	\$0		\$0			\$0			\$0		\$0		
Cash Funds	\$0	0.0	\$95,662	0.0		\$95,662	0.0		\$95,662	0.0	\$95,662	0.0	
Cash Funds Exempt /													
Reappropriated Funds	\$95,662	0.0	\$0	0.0		\$0			\$0		\$0		
Federal Funds	\$0	0.0	\$0	0.0		\$0			\$0		\$0		

Total Appropriation

Total Funds	\$95,662	0.0	\$95,662	0.0	\$95,662	0.0	\$95,662	0.0	\$95,662	0.0
General Fund	\$0		\$0		\$0		\$0		\$0	
General Fund Exempt	\$0		\$0		\$0		\$0		\$0	
Cash Funds	\$0		\$95,662		\$95,662		\$95,662		\$95,662	
Cash Funds Exempt /										
Reappropriated Funds	\$95,662		\$0		\$0		\$0		\$0	
Federal Funds	\$0		\$0		\$0		\$0		\$0	

POTS Expenditures / Allocation

Total Funds	\$0	\$0	N/A	\$0	N/A
General Fund	\$0	\$0	N/A	\$0	N/A
General Fund Exempt	\$0	\$0	N/A	\$0	N/A
Cash Funds	\$0	\$0	N/A	\$0	N/A
Cash Funds Exempt /					
Reappropriated Funds	\$0	\$0	N/A	\$0	N/A
Federal Funds	\$0	\$0	N/A	\$0	N/A

Request Year Base and Other Adjustments (see Reconciliation for details)

Total Funds	N/A	\$0	0.0							
General Fund	N/A		N/A		N/A		N/A		\$0	
General Fund Exempt	N/A		N/A		N/A		N/A		\$0	

(4) Brand Board; Alternative Livestock

	FY 2007-08		FY 2008-09		FY 2009-10		FY 2009-10		FY 2010-11	
	Actuals	FTE	Actuals	FTE	Appropriated	FTE	Estimate	FTE	Request	FTE
Cash Funds	N/A		N/A		N/A		N/A		\$0	
Cash Funds Exempt /										
Reappropriated Funds	N/A		N/A		N/A		N/A		\$0	
Federal Funds	N/A		N/A		N/A		N/A		\$0	
otal Spending Authority / Re	auest									
Total Funds	\$95,662	0.0	\$95,662	0.0	\$95,662	0.0	\$95,662	0.0	\$95,662	0.0
General Fund	\$0	0.0	\$0	0.0	\$0		\$0		\$0	
General Fund Exempt	\$0		\$0		\$0		\$0		\$0	
Cash Funds	\$0		\$95,662		\$95,662		\$95,662	0.0	\$95,662	0.0
Cash Funds Exempt /										
Reappropriated Funds	\$95,662	0.0	\$0	0.0	\$0		\$0		\$0	
Federal Funds	\$0		\$0		\$0		\$0		\$0	
xpenditures Total Funds	\$14,555	0.0	\$13,448	0.0	N/A	N/A	N/A	N/A	N/A	N/A
	. ,	0.0	. ,	0.0		N/A		N/A		N/A
General Fund	\$0 \$0		\$0 \$0		N/A		N/A N/A		N/A	
General Fund Exempt Cash Funds	\$0		Ŧ -		N/A		N/A N/A		N/A N/A	
Cash Funds Exempt /	Ф О		\$13,448		IN/A		IN/A		IN/A	
Reappropriated Funds	\$14,555		\$0		N/A		N/A		N/A	
Federal Funds	\$0		\$0		N/A		N/A		N/A N/A	
	ΨΟ		ΨΟ		11/74		IN/73		11/7	
nder/(Over) Expenditures										
Total Funds	\$81,107	0.0	\$82,214	0.0	N/A	N/A	N/A	N/A	N/A	N/A
General Fund	\$0		\$0		N/A		N/A		N/A	
General Fund Exempt	\$0		\$0		N/A		N/A		N/A	
Cash Funds	\$0		\$82,214		N/A		N/A		N/A	
Cash Funds Exempt /		T								
Reappropriated Funds	\$81,107		\$0		N/A		N/A		N/A	
Federal Funds	\$0		\$0		N/A		N/A		N/A	

(4) Brand Board; Indirect Cost Assessment

	FY 2007-08	3	FY 2008-09)	FY 2009-10		FY 2009-10		FY 2010-11	1
	Actuals	FTE	Actuals	FTE	Appropriated	FTE	Estimate	FTE	Request	FTE
B 09-259, SB 07-239, HB 08-1	375, Prior Year App	oropriatior	(Long Bill)							
Total Funds	\$134,522	0.0	\$137,241	0.0	\$142,379	0.0	\$142,379	0.0	\$142,379	0.0
General Fund	\$0	0.0	\$0	0.0	\$0	0.0	\$0	0.0	\$0	
General Fund Exempt	\$0		\$0		\$0		\$0		\$0	
Cash Funds	\$0	0.0	\$137,241	0.0	\$142,379	0.0	\$142,379	0.0	\$142,379	0.0
Cash Funds Exempt /										
Reappropriated Funds	\$134,522	0.0	\$0	0.0	\$0		\$0		\$0	
Federal Funds	\$0	0.0	\$0	0.0	\$0		\$0		\$0	

Total Appropriation

Total Funds	\$134,522	0.0	\$137,241	0.0	\$142,379	0.0	\$142,379	0.0	\$142,379	0.0
General Fund	\$0		\$0		\$0		\$0		\$0	
General Fund Exempt	\$0		\$0		\$0		\$0		\$0	
Cash Funds	\$0		\$137,241		\$142,379		\$142,379		\$142,379	
Cash Funds Exempt /										
Reappropriated Funds	\$134,522		\$0		\$0		\$0		\$0	
Federal Funds	\$0		\$0		\$0		\$0		\$0	

POTS Expenditures / Allocation

Total Funds	\$0	\$0	N/A	\$0	N/A
General Fund	\$0	\$0	N/A	\$0	N/A
General Fund Exempt	\$0	\$0	N/A	\$0	N/A
Cash Funds	\$0	\$0	N/A	\$0	N/A
Cash Funds Exempt /					
Reappropriated Funds	\$0	\$0	N/A	\$0	N/A
Federal Funds	\$0	\$0	N/A	\$0	N/A

Request Year Base and Other Adjustments (see Reconciliation for details)

Total Funds	N/A	\$0	0.0							
General Fund	N/A		N/A		N/A		N/A		\$0	
General Fund Exempt	N/A		N/A		N/A		N/A		\$0	

(4) Brand Board; Indirect Cost Assessment

	FY 2007-08		FY 2008-09	9	FY 2009-10		FY 2009-10		FY 2010-11	
	Actuals	FTE	Actuals	FTE	Appropriated	FTE	Estimate	FTE	Request	FTE
Cash Funds	N/A		N/A		N/A		N/A		\$0	
Cash Funds Exempt /										
Reappropriated Funds	N/A		N/A		N/A		N/A		\$0	
Federal Funds	N/A		N/A		N/A		N/A		\$0	
otal Spending Authority / Rec	uest									
Total Funds	\$134,522	0.0	\$137,241	0.0	\$142,379	0.0	\$142,379	0.0	\$142,379	0.0
General Fund	\$0	0.0	\$0	0.0	\$0		\$0		\$0	
General Fund Exempt	\$0		\$0		\$0		\$0		\$0	
Cash Funds	\$0		\$137,241		\$142,379		\$142,379	0.0	\$142,379	0.0
Cash Funds Exempt /										
Reappropriated Funds	\$134,522	0.0	\$0	0.0	\$0		\$0		\$0	
Federal Funds	\$0		\$0		\$0		\$0		\$0	
xpenditures Total Funds	\$134,522	0.0	\$137,241	0.0	N/A		N/A		N/A	N/A
		0.0		0.0						N/A
General Fund General Fund Exempt	\$0 \$0		\$0 \$0		N/A N/A		N/A N/A		N/A N/A	
Cash Funds	\$0		\$137,241		N/A		N/A N/A		N/A N/A	
Cash Funds Exempt /	φU		φ137,241		IN/A		IN/A		IN/A	
Reappropriated Funds	\$134,522		\$0		N/A		N/A		N/A	
Federal Funds	\$134,322		\$0 \$0		N/A		N/A		N/A	
	ψυ		ψυ						IN/A	
nder/(Over) Expenditures										
Total Funds	\$0	0.0	\$0	0.0	N/A	N/A	N/A	N/A	N/A	N/A
General Fund	\$0		\$0		N/A		N/A		N/A	
General Fund Exempt	\$0		\$0		N/A		N/A		N/A	
Cash Funds	\$0		\$0		N/A		N/A		N/A	
Cash Funds Exempt /										
Reappropriated Funds	\$0		\$0		N/A		N/A		N/A	
Federal Funds	\$0		\$0		N/A		N/A		N/A	

(4) Brand Board; Total

	FY 2007-08	3	FY 2008	-09	FY 2009-10		FY 2009-	10	FY 2010-	-11
	Actuals	FTE	Actuals	FTE	Appropriated	FTE	Estimate	FTE	Request	FTE
B 09-259, SB 07-239, HB 08-1	375, Prior Year App	ropriatior	n (Long Bill)							
Total Funds	\$3,871,241	66.3	\$3,921,832	66.3	\$4,036,382	66.3	\$4,036,382	66.3	\$4,036,382	66.3
General Fund	\$0	0.0	\$0	0.0	\$0	0.0	\$0	0.0	\$0	0.0
General Fund Exempt	\$0	0.0	\$0	0.0	\$0	0.0	\$0	0.0	\$0	0.0
Cash Funds	\$0	0.0	\$3,921,832	66.3	\$4,036,382	66.3	\$4,036,382	66.3	\$4,036,382	66.
Cash Funds Exempt /										
Reappropriated Funds	\$3,871,241	66.3	\$0	0.0	\$0	0.0	\$0	0.0	\$0	0.
Federal Funds	\$0	0.0	\$0	0.0	\$0	0.0	\$0	0.0	\$0	0.
B 08-1281, SB 09-183 (Agenc	v Supplemental Bill)									
Total Funds	\$0	0.0	\$0	0.0	N/A	N/A	N/A	N/A	N/A	N
General Fund	\$0	0.0	\$0	0.0	N/A	14/7	N/A	1,1,7,1	N/A	
General Fund Exempt	\$0	0.0	\$0	0.0	N/A		N/A		N/A	
Cash Funds	\$0	0.0	\$0	0.0	N/A		N/A		N/A	
Cash Funds Exempt /	֥	0.0	÷*	0.0						
Reappropriated Funds	\$0	0.0	\$0	0.0	\$0		\$0		N/A	
Federal Funds	\$0	0.0	\$0	0.0	N/A		N/A		N/A	
	•	_	•	4	-		•	<u> </u>		
B 07-239, HB 08-1375 (Long E	Bill Add-ons)									
Total Funds	\$0	0.0	\$0	0.0	N/A	N/A	N/A	N/A	N/A	N
General Fund	\$0	0.0	\$0	0.0	N/A		N/A		N/A	
General Fund Exempt	\$0	0.0	\$0	0.0	N/A		N/A		N/A	
Cash Funds	\$0	0.0	\$0	0.0	N/A		N/A		N/A	
Cash Funds Exempt /										
Reappropriated Funds	\$0	0.0	\$0	0.0	\$0		\$0		N/A	
Federal Funds	\$0	0.0	\$0	0.0	N/A		N/A		N/A	
(Special Bill Short Title)	-									
Total Funds	\$0	0.0	\$0	0.0	\$0	0.0	\$0	0.0	N/A	N
General Fund	\$0	0.0	\$0	0.0	\$0		\$0		N/A	
General Fund Exempt	\$0	0.0	\$0	0.0	\$0		\$0		N/A	
Cash Funds	\$0	0.0	\$0	0.0	\$0		\$0		N/A	
Cash Funds Exempt /										
Reappropriated Funds	\$0	0.0	\$0	0.0	\$0		\$0		N/A	
Federal Funds	\$0	0.0	\$0	0.0	\$0		\$0		N/A	

(4) Brand Board; Total

	FY 2007-08	5	FY 2008-	-09	FY 2009-10		FY 2009-	10	FY 2010-	·11
-	Actuals	FTE	Actuals	FTE	Appropriated	FTE	Estimate	FTE	Request	FTE
(Special Bill Short Title)										
Total Funds	\$0	0.0	\$0	0.0	\$0	0.0	\$0	0.0	N/A	N/A
General Fund	\$0	0.0	\$0	0.0	\$0		\$0		N/A	
General Fund Exempt	\$0	0.0	\$0	0.0	\$0		\$0		N/A	
Cash Funds	\$0	0.0	\$0	0.0	\$0		\$0		N/A	
Cash Funds Exempt /										
Reappropriated Funds	\$0	0.0	\$0	0.0	\$0		\$0		N/A	
Federal Funds	\$0	0.0	\$0	0.0	\$0		\$0		N/A	
Total Appropriation										
Total Funds	\$3,871,241	66.3	\$3,921,832	66.3	\$4,036,382	66.3	\$4,036,382	66.3	\$4,036,382	66.3
General Fund	\$0	0.0	\$0	0.0	\$0	0.0	\$0	0.0	\$0	0.0
General Fund Exempt	\$0	0.0	\$0	0.0	\$0	0.0	\$0	0.0	\$0	0.0
Cash Funds	\$0	0.0	\$3,921,832	0.0	\$4,036,382	0.0	\$4,036,382	0.0	\$4,036,382	0.0
Cash Funds Exempt /										
Reappropriated Funds	\$3,871,241	0.0	\$0	0.0	\$0	0.0	\$0	0.0	\$0	0.0
Federal Funds	\$0	0.0	\$0	0.0	\$0	0.0	\$0	0.0	\$0	0.0
Year-End Transfers										
Total Funds	(\$2,962)	0.0	\$0	0.0	N/A		N/A		N/A	
General Fund	\$0	0.0	\$0	0.0	N/A		N/A		N/A	
General Fund Exempt	\$0	0.0	\$0	0.0	N/A		N/A		N/A	
Cash Funds	\$0	0.0	\$0	0.0	N/A		N/A		N/A	
Cash Funds Exempt /										
Reappropriated Funds	(\$2,962)	0.0	\$0	0.0	N/A		N/A		N/A	
Federal Funds	\$0	0.0	\$0	0.0	N/A		N/A		N/A	
POTS Expenditures / Allocation										
Total Funds	\$75,000	0.0	\$220,000	0.0	N/A		\$476,641		N/A	
General Fund	\$0	0.0	\$0	0.0	N/A		\$0		N/A	
General Fund Exempt	\$0	0.0	\$0	0.0	N/A		\$0		N/A	
Cash Funds	\$0	0.0	\$220,000	0.0	N/A		\$476,641		N/A	
Cash Funds Exempt /										
Reappropriated Funds	\$75,000	0.0	\$0	0.0	N/A		\$0		N/A	
Federal Funds	\$0	0.0	\$0	0.0	N/A		\$0		N/A	

Request Year Base and Other Adjustments (see Reconciliation for details)

(4) Brand Board; Total

	FY 2007-08	3	FY 2008-	09	FY 2009-10		FY 2009-	·10	FY 2010-	-11
	Actuals	FTE	Actuals	FTE	Appropriated	FTE	Estimate	FTE	Request	FTE
Total Funds	N/A	N/A	N/A	N/A	N/A	N/A	N/A	N/A	\$60,969	0.0
General Fund	N/A		N/A		N/A		N/A		\$0	
General Fund Exempt	N/A		N/A		N/A		N/A		\$0	
Cash Funds	N/A		N/A		N/A		N/A		\$60,969	
Cash Funds Exempt /										
Reappropriated Funds	N/A		N/A		N/A		N/A		\$0	
Federal Funds	N/A		N/A		N/A		N/A		\$0	
otal Spending Authority / Re	quest			-						
Total Funds	\$3,943,279	66.3	\$4,141,832	66.3	\$4,036,382	66.3	\$4,513,023	66.3	\$4,097,351	66.3
General Fund	\$0	0.0	\$0	0.0	\$0		\$0		\$0	
General Fund Exempt	\$0		\$0		\$0		\$0		\$0	
Cash Funds	\$0		\$4,141,832	66.3	\$4,036,382		\$4,513,023	66.3	\$4,097,351	66.3
Cash Funds Exempt /										
Reappropriated Funds	\$3,943,279	66.3	\$0	0.0	\$0		\$0		\$0	
Federal Funds	\$0		\$0		\$0		\$0		\$0	
xpenditures										
Total Funds	\$3,843,686	57.4	\$3,972,493	56.9	N/A	N/A	N/A	N/A	N/A	N/A
General Fund	\$0	0.0	\$0	0.0	N/A		N/A		N/A	
General Fund Exempt	\$0	0.0	\$0	0.0	N/A		N/A		N/A	
Cash Funds	\$0	0.0	\$3,972,493	56.9	N/A		N/A		N/A	
Cash Funds Exempt /										
Reappropriated Funds	\$3,843,686	57.4	\$0	0.0	N/A		N/A		N/A	
Federal Funds	\$0	0.0	\$0	0.0	N/A		N/A		N/A	
nder/(Over) Expenditures										
Total Funds	\$99,593	8.9	\$169,339	9.4	N/A	N/A	N/A		N/A	N/A
General Fund	\$0		\$0		N/A		N/A		N/A	
General Fund Exempt	\$0		\$0		N/A		N/A		N/A	
Cash Funds	\$0		\$169,339	9.4	N/A		N/A		N/A	
Cash Funds Exempt /		Т								
Reappropriated Funds	\$99,593	8.9	\$0		N/A		N/A		N/A	
Federal Funds	\$0		\$0	0.0	N/A		N/A		N/A	

(5) Special Purpose; Agriculture Management Fund

	FY 2007-08	3	FY 2008-09)	FY 2009-10		FY 2009-10		FY 2010-11	l
	Actuals	FTE	Actuals	FTE	Appropriated	FTE	Estimate	FTE	Request	FTE
SB 09-259, SB 07-239, HB 08-1	375. Prior Year App	propriation (Lona Bill)							
Total Funds	\$0	0.0	\$0	0.0	\$2,098,540	3.0	\$2,098,540	3.0	\$2,098,540	3.0
General Fund	\$0	0.0	\$0	0.0	\$0		\$0		\$0	
General Fund Exempt	\$0		\$0		\$0		\$0		\$0	
Cash Funds	\$0	0.0	\$0	0.0	\$2,098,540	3.0	\$2,098,540	3.0	\$2,098,540	3.0
Cash Funds Exempt /										
Reappropriated Funds	\$0		\$0		\$0		\$0		\$0	
Federal Funds	\$0	0.0	\$0	0.0	\$0		\$0		\$0	
HB 08-1399 (Unclaimed Propert										
Total Funds	\$0	0.0	\$1,348,763	0.0	\$0	0.0	\$0	0.0	N/A	N/A
General Fund	\$0		\$0		\$0		\$0		N/A	
General Fund Exempt	\$0		\$0		\$0		\$0		N/A	
Cash Funds	\$0		\$1,348,763	6.0	\$0	0.0	\$0	0.0	N/A	
Cash Funds Exempt /										
Reappropriated Funds	\$0		\$0		\$0		\$0		N/A	
Federal Funds	\$0		\$0		\$0		\$0		N/A	
Creation Dillo										
Special Bills Total Funds	\$0	0.0	\$0	0.0	\$0	0.0	\$0	0.0	N/A	N/A
General Fund	\$0	0.0	\$0 \$0	0.0	\$0	0.0	\$0 \$0	0.0	N/A N/A	IN/F
General Fund Exempt	\$0		\$0 \$0		\$0		\$0 \$0		N/A N/A	
Cash Funds	\$0		\$0 \$0		\$0		\$0 \$0		N/A N/A	
Cash Funds Exempt /	<u></u>		Ф О		<u>۵</u> ۵		φυ		IN/A	
Reappropriated Funds	\$0		\$0		\$0		\$0		N/A	
Federal Funds	\$0		\$0 \$0		\$0		\$0		N/A N/A	
Federal Fullus	φυ		φU		φΟ		φυ		IN/A	
Total Appropriation										
Total Funds	\$0	0.0	\$1,348,763	0.0	\$2,098,540	3.0	\$2,098,540	3.0	\$2,098,540	3.0
General Fund	\$0		\$0		\$0		\$0		\$0	
General Fund Exempt	\$0		\$0		\$0		\$0		\$0	
Cash Funds	\$0		\$1,348,763		\$2,098,540		\$2,098,540		\$2,098,540	
Cash Funds Exempt /	· ·									
Reappropriated Funds	\$0		\$0		\$0		\$0		\$0	

(5) Special Purpose; Agriculture Management Fund

	FY 2007-0	3	FY 2008-09	9	FY 2009-10		FY 2009-10		FY 2010-11	I
	Actuals	FTE	Actuals	FTE	Appropriated	FTE	Estimate	FTE	Request	FTE
Federal Funds	\$0		\$0		\$0		\$0		\$0	
POTS Expenditures / Allocation										
Total Funds	\$0		\$0		N/A		\$0		N/A	
General Fund	\$0		\$0		N/A		\$0		N/A	
General Fund Exempt	\$0		\$0		N/A		\$0		N/A	
Cash Funds	\$0		\$0		N/A		\$0		N/A	
Cash Funds Exempt /										
Reappropriated Funds	\$0		\$0		N/A		\$0		N/A	
Federal Funds	\$0		\$0		N/A		\$0		N/A	
Request Year Base and Other A Total Funds	djustments (see Re		n for details) N/A	N/A	N/A	N/A	N/A	N/A	\$0	0.0
General Fund	N/A		N/A		N/A		N/A		\$0	0.0
General Fund Exempt	N/A		N/A		N/A		N/A		\$0	ł
Cash Funds	N/A		N/A		N/A		N/A		\$0	
Cash Funds Exempt /									֥	
Reappropriated Funds	N/A		N/A		N/A		N/A		\$0	
Federal Funds	N/A		N/A		N/A		N/A		\$0	
	-									
Total Spending Authority / Rec			-		- I					
Total Funds	\$0	0.0	\$1,348,763	0.0	\$2,098,540	3.0	\$2,098,540	3.0	\$2,098,540	3.0
General Fund	\$0		\$0		\$0		\$0		\$0	
General Fund Exempt	\$0		\$0		\$0		\$0		\$0	
Cash Funds	\$0		\$1,348,763		\$2,098,540	3.0	\$2,098,540	3.0	\$2,098,540	3.0
Cash Funds Exempt /										
Reappropriated Funds	\$0		\$0		\$0		\$0		\$0	

Expenditures

Federal Funds

Total Funds	\$0	0.0	\$732,605	0.0	N/#	A N/A	N/A	N/A	N/A	N/A
General Fund	\$0		\$0		N//	A l	N/A		N/A	
General Fund Exempt	\$0		\$0		N//	A l	N/A		N/A	
Cash Funds	\$0		732,60	5	N/#	A l	N/A		N/A	

\$0

\$0

\$0

\$0

\$0

(5) Special Purpose; Agriculture Management Fund

	FY 2007-08	3	FY 2008-09	9	FY 2009-10		FY 2009-10		FY 2010-11	
	Actuals	FTE	Actuals	FTE	Appropriated	FTE	Estimate	FTE	Request	FTE
Cash Funds Exempt /										
Reappropriated Funds	\$0		\$0		N/A		N/A		N/A	
Federal Funds	\$0		\$0		N/A		N/A		N/A	
Total Funds	\$0	0.0	\$616,158	0.0	N/A	N/A	N/A	N/A	N/A	N/A
Under/(Over) Expenditures										
General Fund	\$0		\$0		N/A		N/A		N/A	
General Fund Exempt	\$0		\$0		N/A		N/A		N/A	
Cash Funds	\$0		\$616,158		N/A		N/A		N/A	
Cash Funds Exempt /										
Reappropriated Funds	\$0		\$0		N/A		N/A		N/A	
Federal Funds	\$0		\$0		N/A		N/A		N/A	

(5) Special Purpose; Wine Promotion Board

	FY 2007-08	}	FY 2008-09)	FY 2009-10		FY 2009-10		FY 2010-11	
	Actuals	FTE	Actuals	FTE	Appropriated	FTE	Estimate	FTE	Request	FTE
SB 09-259, SB 07-239, HB 08-13	75 Prior Year App	ropriation ((Long Bill)							
Total Funds	\$447,345	0.5	\$467,326	1.5	\$472,317	1.5	\$472,317	1.5	\$472,317	1.5
General Fund	\$0	0.0	\$0	0.0	\$0	0.0	\$0	0.0	\$0	
General Fund Exempt	\$0	0.0	\$0	0.0	\$0	0.0	\$0		\$0	
Cash Funds	\$447,345	0.5	\$467,326	1.5	\$472,317	1.5	\$472,317	1.5	\$472,317	1.5
Cash Funds Exempt /										
Reappropriated Funds	\$0	0.0	\$0	0.0	\$0	0.0	\$0		\$0	
Federal Funds	\$0	0.0	\$0	0.0	\$0	0.0	\$0		\$0	
Continuously Appropriated: Additi										
Total Funds	\$127,936	0.0	\$117,448	0.0	\$0	0.0	\$0	0.0	N/A	N/A
General Fund	\$0		\$0		\$0		\$0		N/A	
General Fund Exempt	\$0		\$0		\$0		\$0		N/A	
Cash Funds	\$127,936		\$117,448		\$0		\$0		N/A	
Cash Funds Exempt /										
Reappropriated Funds	\$0		\$0		\$0		\$0		N/A	
Federal Funds	\$0		\$0		\$0		\$0		N/A	
Total Appropriation										
Total Funds	\$575,281	0.5	\$584,774	1.5	\$472,317	1.5	\$472,317	1.5	\$472,317	1.5
General Fund	\$0		\$0		\$0		\$0		\$0	
General Fund Exempt	\$0		\$0		\$0		\$0		\$0	
Cash Funds	\$575,281		\$584,774		\$472,317		\$472,317		\$472,317	
Cash Funds Exempt /										
Reappropriated Funds	\$0		\$0		\$0		\$0		\$0	
Federal Funds	\$0		\$0		\$0		\$0		\$0	
POTS Expenditures / Allocation										
Total Funds	\$0		\$0		N/A		\$14,190		N/A	
General Fund	\$0		\$0		N/A		\$0		N/A	
General Fund Exempt	\$0		\$0		N/A		\$0		N/A	
Cash Funds	\$0		\$0		N/A		\$14,190		N/A	
Cash Funds Exempt /										
Reappropriated Funds	\$0		\$0		N/A		\$0		N/A	
									· · · · · · · · · · · · · · · · · · ·	

(5) Special Purpose; Wine Promotion Board

	FY 2007-08	3	FY 2008-09	9	FY 2009-10		FY 2009-10		FY 2010-11	
	Actuals	FTE	Actuals	FTE	Appropriated	FTE	Estimate	FTE	Request	FTE
Federal Funds	\$0		\$0		N/A		\$0		N/A	
Request Year Base and Other Ad	djustments (see Re									
Total Funds	N/A	N/A	N/A	N/A	N/A	N/A	N/A	N/A	\$99,941	0.0
General Fund	N/A		N/A		N/A		N/A		\$0	
General Fund Exempt	N/A		N/A		N/A		N/A		\$0	
Cash Funds	N/A		N/A		N/A		N/A		\$99,941	
Cash Funds Exempt /										
Reappropriated Funds	N/A		N/A		N/A		N/A		\$0	
Federal Funds	N/A		N/A		N/A		N/A		\$0	
Total Spending Authority / Req										
Total Funds	\$575,281	0.5	\$584,774	1.5	\$472,317	1.5	\$486,507	1.5	\$572,258	1.5
General Fund	\$0		\$0		\$0		\$0		\$0	
General Fund Exempt	\$0		\$0		\$0		\$0		\$0	
Cash Funds	\$575,281	0.5	\$584,774	1.5	\$472,317	1.5	\$486,507	1.5	\$572,258	1.5
Cash Funds Exempt /										
Reappropriated Funds	\$0		\$0		\$0		\$0		\$0	
Federal Funds	\$0		\$0		\$0		\$0		\$0	
Expenditures										
Total Funds	\$575,281	1.0	\$584,774	1.0	N/A	N/A	N/A	N/A	N/A	N/A
General Fund	\$0		\$0		N/A		N/A		N/A	
General Fund Exempt	\$0		\$0		N/A		N/A		N/A	
Cash Funds	\$575,281	1.0	\$584,774	1.0	N/A		N/A		N/A	
Cash Funds Exempt /										
Reappropriated Funds	\$0		\$0		N/A		N/A		N/A	
Federal Funds	\$0		\$0		N/A		N/A		N/A	
Under/(Over) Expenditures										
Total Funds	\$0	0.0	\$0	0.0	N/A	N/A	N/A	N/A	N/A	N/A
General Fund	\$0		\$0		N/A		N/A		N/A	
General Fund Exempt	\$0		\$0		N/A		N/A		N/A	
Cash Funds	\$0		\$0		N/A		N/A		N/A	

(5) Special Purpose; Wine Promotion Board

	FY 2007-08		FY 2008-09)	FY 2009-10		FY 2009-10		FY 2010-1	1	
	Actuals	FTE	_	Actuals	FTE	Appropriated	FTE	Estimate	FTE	Request	FTE
Cash Funds Exempt /											
Reappropriated Funds	\$0			\$0		N/A		N/A		N/A	
Federal Funds	\$0			\$0		N/A		N/A		N/A	

(5) Special Purpose; Vaccine and Service Fund

	FY 2007-08	3	FY 2008-09	9	FY 2009-10		FY 2009-10		FY 2010-11	
	Actuals	FTE	Actuals	FTE	Appropriated	FTE	Estimate	FTE	Request	FTE
3 09-259, SB 07-239, HB 08-1	375 Prior Year Apr	propriation	(Long Bill)							
Total Funds	\$162,631	0.0	\$162,631	0.0	\$162,713	0.0	\$162,713	0.0	\$162,713	0.9
General Fund	\$0	0.0	\$0	0.0	\$0	0.0	\$0	0.0	\$0	
General Fund Exempt	\$0	0.0	\$0	0.0	\$0	0.0	\$0		\$0	
Cash Funds	\$162,631	0.0	\$162,631	0.0	\$162,713	0.0	\$162,713	0.0	\$162,713	0.
Cash Funds Exempt /			. ,							
Reappropriated Funds	\$0	0.0	\$0	0.0	\$0	0.0	\$0		\$0	
Federal Funds	\$0	0.0	\$0	0.0	\$0	0.0	\$0		\$0	
SB 09-154 Livestock Health A										
Total Funds	\$0	0.0	\$0	0.0	\$0	0.9	\$0	0.9	N/A	N
General Fund	\$0		\$0		\$0		\$0		N/A	
General Fund Exempt	\$0		\$0		\$0		\$0		N/A	
Cash Funds	\$0		\$0		\$0	0.9	\$0	0.9	N/A	
Cash Funds Exempt /										
Reappropriated Funds	\$0		\$0		\$0		\$0		N/A	
Federal Funds	\$0		\$0		\$0		\$0		N/A	
ontinuously Appropriated: Addi			· ·		1 .		1 .			
Total Funds	\$138,969	0.0	\$109,981	0.0	\$0	0.0	\$0	0.0	N/A	N
General Fund	\$0		\$0		\$0		\$0		N/A	
General Fund Exempt	\$0		\$0		\$0		\$0		N/A	
Cash Funds	\$138,969		\$109,981		\$0		\$0		N/A	
Cash Funds Exempt /										
Reappropriated Funds	\$0		\$0		\$0		\$0		N/A	
Federal Funds	\$0		\$0		\$0		\$0		N/A	
tal Appropriation					.		<u> </u>			
Total Funds	\$301,600	0.0	\$272,612	0.0	\$162,713	0.9	\$162,713	0.9	\$162,713	0.
General Fund	\$0		\$0		\$0		\$0		\$0	
General Fund Exempt	\$0		\$0		\$0		\$0		\$0	
Cash Funds	\$301,600		\$272,612		\$162,713		\$162,713		\$162,713	
Cash Funds Exempt /										
Reappropriated Funds	\$0		\$0		\$0		\$0		\$0	

(5) Special Purpose; Vaccine and Service Fund

	FY 2007-08			FY 2008-09		_	FY 2009-10			FY 2009-10		FY 2010-11	
	Actuals	FTE		Actuals	FTE		Appropriated	FTE		Estimate	FTE	Request	FTE
Federal Funds	\$0			\$0			\$0			\$0		\$0	
Request Year Base and Other									-			A A A A	
Total Funds	N/A	N/A		N/A	N/A		N/A	N/A		N/A	N/A	\$115,107	0.1
General Fund	N/A			N/A			N/A			N/A		\$0	
General Fund Exempt	N/A			N/A			N/A			N/A		\$0	
Cash Funds	N/A			N/A			N/A			N/A		\$115,107	0.1
Cash Funds Exempt /													
Reappropriated Funds	N/A			N/A			N/A			N/A		\$0	
Federal Funds	N/A			N/A			N/A			N/A		\$0	
Total Spending Authority / Re			<u> </u>	*070 040	0.0		* 400 7 40		1	\$400 7 40		*077 000	1.0
Total Funds	\$301,600	0.0		\$272,612	0.0		\$162,713	0.9		\$162,713	0.9	\$277,820	1.0
General Fund	\$0			\$0			\$0			\$0		\$0	
General Fund Exempt	\$0			\$0			\$0			\$0		\$0	
Cash Funds	\$301,600	0.0		\$272,612	0.0		\$162,713	0.9		\$162,713	0.9	\$277,820	1.0
Cash Funds Exempt /													
Reappropriated Funds	\$0			\$0			\$0			\$0		\$0	
Federal Funds	\$0			\$0			\$0			\$0		\$0	
Expenditures			, , , , , , , , , , , , , , , , , , , 	•									
Total Funds	\$301,600	0.0		\$272,612	0.0		N/A	N/A		N/A	N/A	N/A	N/A
General Fund	\$0			\$0			N/A			N/A		N/A	
General Fund Exempt	\$0			\$0			N/A			N/A		N/A	
Cash Funds	\$301,600			\$272,612			N/A			N/A		N/A	
Cash Funds Exempt /													
Reappropriated Funds	\$0			\$0			N/A			N/A		N/A	
Federal Funds	\$0			\$0			N/A			N/A		N/A	
Jnder/(Over) Expenditures													
Total Funds	\$0	0.0		\$0	0.0		N/A	N/A		N/A	N/A	N/A	N//
General Fund	\$0			\$0			N/A			N/A		N/A	
General Fund Exempt	\$0			\$0			N/A			N/A		N/A	
Cash Funds	\$0			\$0			N/A			N/A		N/A	

(5) Special Purpose; Vaccine and Service Fund

	FY 2007-08	FY 2007-08			9	FY 2009-10		FY 2009-10		FY 2010-1	1
	Actuals	FTE		Actuals	FTE	Appropriated	FTE	Estimate	FTE	Request	FTE
Cash Funds Exempt /											
Reappropriated Funds	\$0			\$0		N/A		N/A		N/A	
Federal Funds	\$0			\$0		N/A		N/A		N/A	

(5) Special Purpose; Brand Estray Fund

	FY 2007-08	3	FY 2008-09	9	FY 2009-10		FY 2009-10		FY 2010-11	1
	Actuals	FTE	Actuals	FTE	Appropriated	FTE	Estimate	FTE	Request	FTE
SB 09-259, SB 07-239, HB 08-13	375. Prior Year Apr	propriation (L	ona Bill)							
Total Funds	\$94,050	0.0	\$94,050	0.0	\$94,050	0.0	\$94,050	0.0	\$94,050	0.0
General Fund	\$0	0.0	\$0	0.0	\$0	0.0	\$0	0.0	\$0	
General Fund Exempt	\$0	0.0	\$0	0.0	\$0	0.0	\$0		\$0	
Cash Funds	\$0	0.0	\$94,050	0.0	\$94,050	0.0	\$94,050	1.5	\$94,050	0.
Cash Funds Exempt /										
Reappropriated Funds	\$94,050	0.0	\$0	0.0	\$0	0.0	\$0		\$0	
Federal Funds	\$0	0.0	\$0	0.0	\$0	0.0	\$0		\$0	
Total Appropriation	* 04.050		* 04.050	0.0	* 04.050		\$04050		\$04050	
Total Funds	\$94,050	0.0	\$94,050	0.0	\$94,050	0.0	\$94,050	0.0	\$94,050	0.
General Fund	\$0		\$0		\$0		\$0		\$0	
General Fund Exempt	\$0		\$0		\$0		\$0		\$0	
Cash Funds	\$0		\$94,050		\$94,050		\$94,050		\$94,050	
Cash Funds Exempt /										
Reappropriated Funds	\$94,050		\$0		\$0		\$0		\$0	
Federal Funds	\$0		\$0		\$0		\$0		\$0	
ear-End Transfers										
Total Funds	\$0		\$0		N/A		N/A		N/A	
General Fund	\$0		\$0 \$0		N/A		N/A		N/A	
General Fund Exempt	\$0		\$0		N/A		N/A		N/A	
Cash Funds	\$0		\$0		N/A		N/A		N/A	
Cash Funds Exempt /	ψυ		ψυ		14/74		14/7		14/7	
Reappropriated Funds	\$0		\$0		N/A		N/A		N/A	
Federal Funds	\$0		\$0		N/A		N/A		N/A	
	•		· ·	L L		• •				
OTS Expenditures / Allocation	•				•					
Total Funds	\$0		\$0		N/A		\$0		N/A	
General Fund	\$0		\$0		N/A		\$0		N/A	
General Fund Exempt	\$0		\$0		N/A		\$0		N/A	
Cash Funds	\$0		\$0		N/A		\$0		N/A	
Cash Funds Exempt /										
Reappropriated Funds	\$0		\$0		N/A		\$0		N/A	

(5) Special Purpose; Brand Estray Fund

	FY 2007-08		FY 2008-09)	FY 2009-10		FY 2009-10		FY 2010-11	
-	Actuals	FTE	Actuals	FTE	Appropriated	FTE	Estimate	FTE	Request	FTE
Federal Funds	\$0		\$0		N/A		\$0		N/A	
Roll-Forward										
Total Funds	\$0		\$0		N/A		N/A		N/A	
General Fund	\$0		\$0		N/A		N/A		N/A	
General Fund Exempt	\$0		\$0		N/A		N/A		N/A	
Cash Funds	\$0		\$0		N/A		N/A		N/A	
Cash Funds Exempt /										
Reappropriated Funds	\$0		\$0		N/A		N/A		N/A	
Federal Funds	\$0		\$0		N/A		N/A		N/A	
General Fund General Fund Exempt Cash Funds	N/A N/A N/A		N/A N/A		N/A N/A		N/A N/A		\$0 \$0 \$0	
Cash Funds	N/A		N/A		N/A		N/A		\$0	
Cash Funds Exempt / Reappropriated Funds	N/A		N/A		N/A		N/A		\$0	
Federal Funds	N/A		N/A		N/A		N/A		\$0	
Total Spending Authority / Requ										
Total Funds	\$94,050	0.0	\$94,050	0.0	\$94,050	0.0	\$94,050	0.0	\$94,050	0.0
General Fund	\$0		\$0		\$0		\$0		\$0	
General Fund Exempt	\$0		\$0		\$0		\$0		\$0	
Cash Funds	\$0	0.0	\$94,050	0.0	\$94,050		\$94,050	0.0	\$94,050	0.0
Cash Funds Exempt /										
Reappropriated Funds	\$94,050		\$0		\$0		\$0		\$0	
Federal Funds	\$0		\$0		\$0		\$0		\$0	

Expenditures

Total Funds	\$63,963	0.0	\$53,145	0.0	N/A	N/A	N/A	N/A	N/A	N/A
General Fund	\$0		\$0		N/A		N/A		N/A	
General Fund Exempt	\$0		\$0		N/A		N/A		N/A	
Cash Funds	\$0		\$53,145		N/A		N/A		N/A	

(5) Special Purpose; Brand Estray Fund

Reappropriated Funds Federal Funds

\$30,087

\$0

	FY 2007-08			FY 2008-09	9	FY 20	009-10		FY 2009-10)	FY 2010-11	
	Actuals	FTE	A	ctuals	FTE	Appropria	ated	FTE	Estimate	FTE	 Request	FTE
Cash Funds Exempt /												
Reappropriated Funds	\$63,963			\$0			N/A		N//	\	N/A	
Federal Funds	\$0			\$0			N/A		N//	1	N/A	
	· · · · ·											
nder/(Over) Expenditures				_								
nder/(Over) Expenditures Total Funds	\$30,087	0.0		\$40,905	0.0			N/A	N//	-	N/A	N/A
nder/(Over) Expenditures Total Funds General Fund	\$0	0.0		\$40,905 \$0	0.0		N/A N/A	N/A	N//	-	N/A N/A	N/A
nder/(Over) Expenditures Total Funds		0.0			0.0			N/A				N/A
nder/(Over) Expenditures Total Funds General Fund	\$0	0.0		\$0			N/A	N/A	N//		N/A	

\$0

\$0

N/A

N/A

N/A

N/A

N/A

N/A

(5) Special Purpose; Indirect Cost Assessment

	FY 2007-08	3	FY 2008-09	9	FY 2009-10		FY 2009-10		FY 2010-11	
	Actuals	FTE	Actuals	FTE	Appropriated	FTE	Estimate	FTE	Request	FTE
B 09-259, SB 07-239, HB 08-13	375. Prior Year App	ropriation	(Long Bill)							
Total Funds	\$8,588	0.0	\$11,663	0.0	\$34,749	0.0	\$34,749	0.0	\$34,749	0.0
General Fund	\$0	0.0	\$0	0.0	\$0	0.0	\$0	0.0	\$0	
General Fund Exempt	\$0	0.0	\$0	0.0	\$0	0.0	\$0		\$0	
Cash Funds	\$8,588	0.0	\$11,663	0.0	\$34,749	0.0	\$34,749	0.0	\$34,749	0.0
Cash Funds Exempt /										
Reappropriated Funds	\$0	0.0	\$0	0.0	\$0	0.0	\$0		\$0	
Federal Funds	\$0	0.0	\$0	0.0	\$0	0.0	\$0		\$0	
otal Appropriation			-		-				· · · · ·	
Total Funds	\$8,588	0.0	\$59,490	0.0	\$34,749	0.0	\$34,749	0.0	\$34,749	0.0
General Fund	\$0		\$0		\$0		\$0		\$0	
General Fund Exempt	\$0		\$0		\$0		\$0		\$0	
Cash Funds	\$8,588		\$59,490		\$34,749		\$34,749		\$34,749	
Cash Funds Exempt /										
Reappropriated Funds	\$0		\$0		\$0		\$0		\$0	
Federal Funds	\$0		\$0		\$0		\$0		\$0	
Request Year Base and Other A										
Total Funds	N/A	N/A	N/A	N/A	N/A	N/A	N/A	N/A	(\$351)	0.0
General Fund	N/A		N/A		N/A		N/A		\$0	
General Fund Exempt	N/A		N/A		N/A		N/A		\$0	
Cash Funds	N/A		N/A		N/A		N/A		(\$351)	
Cash Funds Exempt /										
Reappropriated Funds	N/A		N/A		N/A		N/A		\$0	
Federal Funds	N/A		N/A		N/A		N/A		\$0	
otal Spending Authority / Rec					Aa (- (-		Aa (- (a)		<u> </u>	
Total Funds	\$8,588	0.0	\$59,490	0.0	\$34,749	0.0	\$34,749	0.0	\$34,398	0.0
General Fund	\$0		\$0		\$0		\$0		\$0	
General Fund Exempt	\$0		\$0		\$0		\$0		\$0	
Cash Funds	\$8,588	0.0	\$59,490	0.0	\$34,749		\$34,749	0.0	\$34,398	0.0
						1 1		I I		
Cash Funds Exempt / Reappropriated Funds	\$0		\$0		\$0		\$0		\$0	

(5) Special Purpose; Indirect Cost Assessment

	FY 2007-08	3	FY 2008-09	9	FY 2009-10		FY 2009-10		FY 2010-1	1
	Actuals	FTE	Actuals	FTE	Appropriated	FTE	Estimate	FTE	Request	FTE
Federal Funds	\$0		\$0		\$0		\$0		\$0	
Expenditures										
Total Funds	\$8,588	0.0	\$59,490	0.0	N/A	N/A	N/A	N/A	N/A	N/A
General Fund	\$0		\$0		N/A		N/A		N/A	
General Fund Exempt	\$0		\$0		N/A		N/A		N/A	
Cash Funds	\$8,588		\$59,490		N/A		N/A		N/A	
Cash Funds Exempt / Reappropriated Funds	\$0		\$0		N/A		N/A		N/A	
Federal Funds	\$0 \$0		\$0 \$0		N/A		N/A		N/A	
Under/(Over) Expenditures							- -			
Total Funds	\$0	0.0	\$0	0.0	N/A		N/A	N/A	N/A	
General Fund	\$0		\$0		N/A		N/A		N/A	
General Fund Exempt	\$0		\$0		N/A		N/A		N/A	
Cash Funds	\$0		\$0		N/A		N/A		N/A	
Cash Funds Exempt /										
Reappropriated Funds	\$0		\$0		N/A		N/A		N/A	
Federal Funds	\$0		\$0		N/A		N/A		N/A	

(5) Special Purpose; Total

	FY 2007	-08	FY 2008-0	9	FY 2009-1	0	FY 2009-10)	FY 2010-1	1
	Actuals	FTE	Actuals	FTE	Appropriated	FTE	Estimate	FTE	Request	FTE
B 09-259, SB 07-239, HB 08-	1275 Drior Voo	Approprie	ation (Long Dill)							
Total Funds	\$712,614	0.5	\$735,670	1.5	\$2,862,369	4.5	\$2,862,369	4.5	\$2,862,369	5.4
General Fund	\$0	0.0	\$0	0.0	\$0	0.0	\$0	0.0	\$0	0.0
General Fund Exempt	\$0	0.0	\$0	0.0	\$0	0.0	\$0	0.0	\$0 \$0	0.0
Cash Funds	\$618,564	0.5	\$735,670	1.5	\$2,862,369	4.5	\$2,862,369	6.0	\$2,862,369	5.4
Cash Funds Exempt /	<i>\\</i> 010,001	0.0	\$100,010		\$2,002,000		\$2,002,000	0.0	\$2,002,000	0.1
Reappropriated Funds	\$94,050	0.0	\$0	0.0	\$0	0.0	\$0	0.0	\$0	0.0
Federal Funds	\$0	0.0	\$0	0.0	\$0	0.0	\$0	0.0	\$0	0.0
	· · · · ·		•		ł		•			
IB 08-1281, SB 09-183 (Agen	cy Supplementa	l Bill)								
Total Funds	\$0	0.0	\$47,827	0.0	N/A	N/A	N/A	N/A	N/A	N//
General Fund	\$0	0.0	\$0	0.0	N/A		N/A		N/A	
General Fund Exempt	\$0	0.0	\$0	0.0	N/A		N/A		N/A	
Cash Funds	\$0	0.0	\$47,827	0.0	N/A		N/A		N/A	
Cash Funds Exempt /										
Reappropriated Funds	\$0	0.0	\$0	0.0	\$0		\$0		N/A	
Federal Funds	\$0	0.0	\$0	0.0	N/A		N/A		N/A	
		-		-	-					-
B 08-1399 UnClaimed Bill										
Total Funds	\$0	0.0	\$1,348,763	0.0	\$0	0.9	\$0	0.9	N/A	N//
General Fund	\$0	0.0	\$0	0.0	\$0	0.0	\$0	0.0	N/A	
General Fund Exempt	\$0	0.0	\$0	0.0	\$0	0.0	\$0	0.0	N/A	
Cash Funds	\$0	0.0	\$1,348,763	6.0	\$0	0.9	\$0	0.9	N/A	
Cash Funds Exempt /										
Reappropriated Funds	\$0	0.0	\$0	0.0	\$0	0.0	\$0	0.0	N/A	
Federal Funds	\$0	0.0	\$0	0.0	\$0	0.0	\$0	0.0	N/A	
Continuously Appropriated: Ad									-	
Total Funds	\$266,905	0.0	\$227,429	0.0	\$0	0.0	\$0	0.0	N/A	N/.
General Fund	\$0	0.0	\$0	0.0	\$0		\$0		N/A	
General Fund Exempt	\$0	0.0	\$0	0.0	\$0		\$0		N/A	
Cash Funds	\$266,905	0.0	\$227,429	0.0	\$0		\$0		N/A	
Cash Funds Exempt /										
Reappropriated Funds	\$0	0.0	\$0	0.0	\$0		\$0		N/A	
Federal Funds	\$0	0.0	\$0	0.0	\$0		\$0		N/A	

(5) Special Purpose; Total

	FY 2007	-08	FY 2008-0	9	FY 2009-1	0	FY 2009-10)	FY 2010-1	1
	Actuals	FTE	Actuals	FTE	Appropriated	FTE	Estimate	FTE	Request	FTE
Total Appropriation									·	
Total Funds	\$979,519	0.5	\$2,359,689	1.5	\$2,862,369	5.4	\$2,862,369	5.4	\$2,862,369	5.4
General Fund	\$0		\$0		\$0		\$0		\$0	
General Fund Exempt	\$0		\$0		\$0		\$0		\$0	
Cash Funds	\$885,469		\$2,359,689		\$2,862,369		\$2,862,369		\$2,862,369	
Cash Funds Exempt /										
Reappropriated Funds	\$94,050		\$0		\$0		\$0		\$0	
Federal Funds	\$0		\$0		\$0		\$0		\$0	
POTS Expenditures / Allocation										
Total Funds	\$0	0.0	\$0	0.0	N/A		\$14,190		N/A	
General Fund	\$0	0.0	\$0 \$0	0.0	N/A		\$0		N/A	
General Fund Exempt	\$0	0.0	\$0	0.0	N/A		\$0		N/A	
Cash Funds	\$0	0.0	\$0	0.0	N/A		\$14,190		N/A	
Cash Funds Exempt /	¢0	0.0	ΨŬ	0.0			<i>\\</i> ,,,,,,,,,,,,,,,,,,,,,,,,,,,,,,,,,,,			
Reappropriated Funds	\$0	0.0	\$0	0.0	N/A		\$0		N/A	
Federal Funds	\$0	0.0	\$0	0.0	N/A		\$0		N/A	
	T -		, , , , , , , , , , , , , , , , , , ,			I		I I	· · ·	
Request Year Base and Other A	Adjustments (se	e Reconcil	liation for details)							
Total Funds	Ń/A	N/A	N/A	N/A	N/A	N/A	N/A	N/A	\$214,697	0.1
General Fund	N/A		N/A		N/A		N/A		\$0	
General Fund Exempt	N/A		N/A		N/A		N/A		\$0	
Cash Funds	N/A		N/A		N/A		N/A		\$214,697	0.1
Cash Funds Exempt /										
Reappropriated Funds	N/A		N/A		N/A		N/A		\$0	
Federal Funds	N/A		N/A		N/A		N/A		\$0	
Total Spanding Authority / Da	auact									
Total Spending Authority / Re Total Funds	quest \$979,519	0.5	\$2,359,689	1.5	\$2,862,369	5.4	\$2,876,559	5.4	\$3,077,066	5.5
General Fund	\$0		\$0		\$0		\$0		\$0	
General Fund Exempt	\$0		\$0		\$0		\$0		\$0	
Cash Funds	\$885,469	0.5	\$2,359,689	1.5	\$2,862,369	5.4	\$2,876,559	5.4	\$3,077,066	5.5
Cash Funds Exempt /	. ,		. , , ,				. , ,		. , ,	_
Reappropriated Funds	\$94,050		\$0		\$0		\$0		\$0	
Federal Funds	\$0		\$0		\$0		\$0		\$0	

Expenditures

(5) Special Purpose; Total

FY 2007	FY 2007-08		FY 2008-09		·10	FY 2009-10)	FY 2010-11	
Actuals	FTE	Actuals	FTE	Appropriated	1 FTE	Estimate	FTE	Request	FTE
\$949,432	1.0	\$1,702,627	1.0	N//	A N/A	N/A	N/A	N/A	N/A
\$0	0.0	\$0	0.0	N//	4	N/A		N/A	
\$0	0.0	\$0	0.0	N//	۹	N/A		N/A	
\$885,469	1.0	\$1,702,627	1.0	N//	۹	N/A		N/A	
\$63,963	0.0	\$0	0.0	N//	4	N/A		N/A	
\$0	0.0	\$0	0.0	N//	4	N/A		N/A	
	Actuals \$949,432 \$0 \$0 \$885,469 \$63,963	Actuals FTE \$949,432 1.0 \$0 0.0 \$0 0.0 \$0 0.0 \$\$0 0.0 \$\$0 0.0 \$\$0 0.0 \$\$0 0.0 \$\$0 0.0 \$\$0 0.0 \$\$885,469 1.0 \$\$63,963 0.0	Actuals FTE Actuals \$949,432 1.0 \$1,702,627 \$0 0.0 \$0 \$0 0.0 \$0 \$\$0 0.0 \$0 \$\$0 0.0 \$0 \$\$0 0.0 \$0 \$\$885,469 1.0 \$1,702,627 \$\$63,963 0.0 \$0	Actuals FTE Actuals FTE \$949,432 1.0 \$1,702,627 1.0 \$0 0.0 \$0 0.0 \$0 0.0 \$0 0.0 \$0 0.0 \$0 0.0 \$885,469 1.0 \$1,702,627 1.0 \$63,963 0.0 \$0 0.0	Actuals FTE Actuals FTE Appropriated \$949,432 1.0 \$1,702,627 1.0 N/A \$0 0.0 \$0 0.0 N/A \$0 0.0 \$0 0.0 N/A \$885,469 1.0 \$1,702,627 1.0 N/A \$63,963 0.0 \$0 0.0 N/A	Actuals FTE Actuals FTE Appropriated FTE \$949,432 1.0 \$1,702,627 1.0 N/A N/A \$0 0.0 \$0 0.0 N/A N/A \$0 0.0 \$0 0.0 N/A Improvementation \$0 0.0 \$0 0.0 N/A Improvementation \$0 0.0 \$0 0.0 N/A Improvementation \$885,469 1.0 \$1,702,627 1.0 N/A Improvementation \$63,963 0.0 \$0 0.0 N/A Improvementation	Actuals FTE Actuals FTE Appropriated FTE Estimate \$949,432 1.0 \$1,702,627 1.0 N/A N/A \$0 0.0 \$0 0.0 N/A N/A \$885,469 1.0 \$1,702,627 1.0 N/A N/A \$63,963 0.0 \$0.0 N/A N/A N/A	Actuals FTE Actuals FTE Appropriated FTE Estimate FTE \$949,432 1.0 \$1,702,627 1.0 N/A N/A N/A N/A \$0 0.0 \$0 0.0 N/A N/A N/A N/A \$0 0.0 \$0 0.0 N/A N/A N/A \$0 0.0 \$0 0.0 N/A N/A N/A \$0 0.0 \$0.0 N/A N/A N/A N/A \$885,469 1.0 \$1,702,627 1.0 N/A N/A N/A \$63,963 0.0 \$0.0 N/A N/A N/A N/A	Actuals FTE Actuals FTE Appropriated FTE Estimate FTE Request \$949,432 1.0 \$1,702,627 1.0 N/A N/A N/A N/A \$0 0.0 \$0 0.0 N/A N/A N/A N/A \$0 0.0 \$0 0.0 N/A N/A N/A N/A \$0 0.0 \$0.0 N/A N/A N/A N/A \$0 0.0 \$0.0 N/A N/A N/A N/A \$885,469 1.0 \$1,702,627 1.0 N/A N/A N/A \$885,469 1.0 \$1,702,627 1.0 N/A N/A N/A \$63,963 0.0 \$0.0 N/A N/A N/A N/A

Under/(Over) Expenditures

Total Funds	\$30,087	0.0	\$657,063	0.0	N/A	N/A	N/A	N/A	N/A	N/A
General Fund	\$0		\$0		N/A		N/A		N/A	
General Fund Exempt	\$0		\$0		N/A		N/A		N/A	
Cash Funds	\$0		\$657,063		N/A		N/A		N/A	
Cash Funds Exempt /										
Reappropriated Funds	\$30,087		\$0		N/A		N/A		N/A	
Federal Funds	\$0		\$0		N/A		N/A		N/A	

(6) Colorado State Fair; Program Costs

	FY 2007-08	3	FY 2008-09)	FY 2009-10)	FY 2009-10)	FY 2010-11	
	Actuals	FTE	Actuals	FTE	Appropriated	FTE	Estimate	FTE	Request	FTE
SB 09-259, SB 07-239, HB 08-13	75. Prior Year App	ropriatior	n (Long Bill)							
Total Funds	\$9,365,516	26.9	\$9,009,242	26.9	\$8,329,073	26.9	\$8,329,073	26.9	\$8,329,073	26.9
General Fund	\$0	0.0	\$0	0.0	\$0	0.0	\$0	0.0	\$0	
General Fund Exempt	\$0	0.0	\$0	0.0	\$0	0.0	\$0		\$0	
Cash Funds	\$9,365,516	26.9	\$9,009,242	26.9	\$8,329,073	26.9	\$8,329,073	26.9	\$8,329,073	26.9
Cash Funds Exempt /										
Reappropriated Funds	\$0	0.0	\$0	0.0	\$0	0.0	\$0		\$0	
Federal Funds	\$0	0.0	\$0	0.0	\$0	0.0	\$0		\$0	
Special Bills										
Total Funds	\$0	0.0	\$0	0.0	\$0	0.0	\$0	0.0	N/A	N/A
General Fund	\$0		\$0		\$0		\$0		N/A	
General Fund Exempt	\$0		\$0		\$0		\$0		N/A	
Cash Funds	\$0		\$0		\$0		\$0		N/A	
Cash Funds Exempt /										
Reappropriated Funds	\$0		\$0		\$0		\$0		N/A	
Federal Funds	\$0		\$0		\$0		\$0		N/A	
Total Appropriation										
Total Funds	\$9,365,516	26.9	\$9,009,242	26.9	\$8,329,073	26.9	\$8,329,073	26.9	\$8,329,073	26.9
General Fund	\$0		\$0		\$0		\$0		\$0	
General Fund Exempt	\$0		\$0		\$0		\$0		\$0	
Cash Funds	\$9,365,516	26.9	\$9,009,242	26.9	\$8,329,073		\$8,329,073		\$8,329,073	
Cash Funds Exempt /	<i>,,,,,,,,,,,,,,,,,,,,,,,,,,,,,,,,,,,,,</i>		<i></i>		<i> </i>		<i> </i>		<i>,,,,,,,,,,,,,,,,,,,,,,,,,,,,,,,,,,,,,</i>	
Reappropriated Funds	\$0		\$0		\$0		\$0		\$0	
Federal Funds	\$0		\$0		\$0		\$0		\$0	
	.		T -	1 1			•		.	
POTS Expenditures / Allocation										
Total Funds	\$0		\$0		N/A		\$142,832		N/A	
General Fund	\$0		\$0		N/A		\$0		N/A	
General Fund Exempt	\$0		\$0		N/A		\$0		N/A	
Cash Funds	\$0		\$0		N/A		\$142,832		N/A	

(6) Colorado State Fair; Program Costs

	FY 2007-08	3	FY 2008-09)	FY 2009-10		FY 2009-10		FY 2010-11	1
	Actuals	FTE	Actuals	FTE	Appropriated	FTE	Estimate	FTE	Request	FTE
Cash Funds Exempt /										
Reappropriated Funds	\$0		\$0		N/A		\$0		N/A	
Federal Funds	\$0		\$0		N/A		\$0		N/A	
Request Year Base and Other Ac	divetmente (acc De	oonoilioti	n for dotaila)							
Total Funds	N/A	N/A	N/A	N/A	N/A	N/A	N/A	N/A	\$70,927	0.0
General Fund	N/A		N/A		N/A		N/A		\$0	0.
General Fund Exempt	N/A		N/A		N/A		N/A		\$0 \$0	
Cash Funds	N/A		N/A		N/A		N/A		\$70,927	
Cash Funds Exempt /	IN/73				11/7		11/74		ψ10,521	
Reappropriated Funds	N/A		N/A		N/A		N/A		\$0	
Federal Funds	N/A		N/A		N/A		N/A		\$0 \$0	
otal Spending Authority / Req	uest									
Total Funds	\$9,365,516	26.9	\$9,009,242	26.9	\$8,329,073	26.9	\$8,471,905	26.9	\$8,400,000	26.
General Fund	\$0		\$0		\$0		\$0		\$0	
General Fund Exempt	\$0		\$0		\$0		\$0		\$0	
Cash Funds	\$9,365,516	26.9	\$9,009,242	26.9	\$8,329,073	26.9	\$8,471,905	26.9	\$8,400,000	26.
Cash Funds Exempt /										
Reappropriated Funds	\$0		\$0		\$0		\$0		\$0	
Federal Funds	\$0		\$0		\$0		\$0		\$0	
xpenditures										1
Total Funds	\$8,171,749	21.8	\$8,192,273	24.3	N/A	N/A	N/A	N/A	N/A	N
General Fund	\$0		\$0		N/A		N/A		N/A	
General Fund Exempt	\$0		\$0		N/A		N/A		N/A	
Cash Funds	\$8,171,749	21.8	\$8,192,273	24.3	N/A		N/A		N/A	
Cash Funds Exempt /										
Reappropriated Funds	\$0		\$0		N/A		N/A		N/A	
Federal Funds	\$0		\$0		N/A		N/A		N/A	

Under/(Over) Expenditures

Total Funds	\$1,193,767	0.0	\$816,969	2.6	N/A	N/A	N/A	N/A	N/A	N/A
General Fund	\$0		\$0		N/A		N/A		N/A	
General Fund Exempt	\$0		\$0		N/A		N/A		N/A	

(6) Colorado State Fair; Program Costs

	FY 2007-08	3	FY 2008	-09	FY 2009-10)	FY 2009-10)	FY 2010-11	1
	Actuals	FTE	Actuals	FTE	Appropriated	FTE	Estimate	FTE	Request	FTE
Cash Funds	\$1,193,767	5.1	\$816,9	69 2.6	N/A	\	N/A		N/A	
Cash Funds Exempt /										
Reappropriated Funds	\$0			\$0	N/A	N	N/A		N/A	
Federal Funds	\$0			\$0	N/A	\	N/A		N/A	

(6) Colorado State Fair; Indirect Cost Assessment

	FY 2007-08	3	FY 2008-09		FY 2009-10		FY 2009-10		FY 2010-11
	Actuals	FTE	Actuals	FTE	Appropriated	FTE	Estimate	FTE	Request
SB 09-259, SB 07-239, HB 08-	1375 Prior Year A	nnronriatio	n (Long Bill)						
Total Funds	\$0	0.0	\$0	0.0	\$131,803	0.0	\$131,803	0.0	\$131,803
General Fund	\$0	0.0	\$0	0.0	\$0	0.0	\$0	0.0	\$0
General Fund Exempt	\$0	0.0	\$0	0.0	\$0	0.0	\$0		\$0
Cash Funds	\$0	0.0	\$0	0.0	\$131,803	0.0	\$131,803	1.5	\$131,803
Cash Funds Exempt /							· ·		. ,
Reappropriated Funds	\$0	0.0	\$0	0.0	\$0	0.0	\$0		\$0
Federal Funds	\$0	0.0	\$0	0.0	\$0	0.0	\$0		\$0
HB 08-1281, SB 09-183 (Agen			A (a a a a						
Total Funds	\$0	0.0	\$106,685	0.0	N/A	N/A	N/A	N/A	N/A
General Fund	\$0		\$0		N/A		N/A		N/A
General Fund Exempt	\$0		\$0		N/A		N/A		N/A
Cash Funds	\$0		\$106,685		N/A		N/A		N/A
Cash Funds Exempt /									
Reappropriated Funds	\$0		\$0		\$0		\$0		N/A
Federal Funds	\$0		\$0		N/A		N/A		N/A
Special Bills									
Total Funds	\$0	0.0	\$0	0.0	\$0	0.0	\$0	0.0	N/A
General Fund	\$0	0.0	\$0	0.0	\$0	0.0	\$0	0.0	N/A
General Fund Exempt	\$0		\$0		\$0		<u>\$0</u> \$0		N/A
Cash Funds	\$0		\$0		\$0		\$0		N/A
Cash Funds Exempt /	ψυ		ψυ		ψ0		ψυ		14/7
Reappropriated Funds	\$0		\$0		\$0		\$0		N/A
Federal Funds	\$0		\$0		\$0		\$0		N/A
	¢0		¢°	1 1	ψ υ				,, .
Total Appropriation									
Total Funds	\$0	0.0	\$106,685	0.0	\$131,803	0.0	\$131,803	0.0	\$131,803
General Fund	\$0		\$0		\$0		\$0		\$0
General Fund Exempt	\$0		\$0		\$0		\$0		\$0
Cash Funds	\$0	0.0	\$106,685	0.0	\$131,803		\$131,803		\$131,803
Cash Funds Exempt /									
Reappropriated Funds	\$0		\$0		\$0		\$0		\$0
Federal Funds	\$0		\$0		\$0		\$0		\$0

Request Year Base and Other Adjustments (see Reconciliation for details)

Total Funds	N/A	\$11,252							
General Fund	N/A		N/A		N/A		N/A		\$0
General Fund Exempt	N/A		N/A		N/A		N/A		\$0
Cash Funds	N/A		N/A		N/A		N/A		\$11,252
Cash Funds Exempt /									
Reappropriated Funds	N/A		N/A		N/A		N/A		\$0
Federal Funds	N/A		N/A		N/A		N/A		\$0

Total Spending Authority / Request

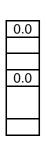
Total Funds	\$9,365,516	26.9	\$106,685	0.0	\$131,803	0.0	\$131,803	0.0	\$143,055
General Fund	\$0		\$0		\$0		\$0		\$0
General Fund Exempt	\$0		\$0		\$0		\$0		\$0
Cash Funds	\$9,365,516	26.9	\$106,685	0.0	\$131,803	0.0	\$131,803	0.0	\$143,055
Cash Funds Exempt /									
Reappropriated Funds	\$0		\$0		\$0		\$0		\$0
Federal Funds	\$0		\$0		\$0		\$0		\$0

Expenditures


Total Funds	\$8,171,749	21.8	\$106,685	0.0	N/A	N/A	N/A	N/A	N/A
General Fund	\$0		\$0		N/A		N/A		N/A
General Fund Exempt	\$0		\$0		N/A		N/A		N/A
Cash Funds	\$8,171,749	21.8	\$106,685	0.0	N/A		N/A		N/A
Cash Funds Exempt /									
Reappropriated Funds	\$0		\$0		N/A		N/A		N/A
Federal Funds	\$0		\$0		N/A		N/A		N/A

Under/(Over) Expenditures

Total Funds	\$1,193,767	0.0	\$0	0.0	N/A	N/A	N/A	N/A	N/A
General Fund	\$0		\$0		N/A		N/A		N/A
General Fund Exempt	\$0		\$0		N/A		N/A		N/A
Cash Funds	\$1,193,767	5.1	\$0	0.0	N/A		N/A		N/A
Cash Funds Exempt /									
Reappropriated Funds	\$0		\$0		N/A		N/A		N/A
Federal Funds	\$0		\$0		N/A		N/A		N/A



FTE




N/A





Section 13 Page 3









(6) Colorado State Fair; Total

	FY 2007-08	3	FY 2008-09		FY	2009-	10	FY 200	9-10	FY 2010-11	1
	Actuals	FTE	Actuals	FTE	Approp	oriated	FTE	Estimate	FTE	Request	FTE
SB 09-259, SB 07-239, HB 08-13	75 Prior Year App	ropriation	(Long Bill)								
Total Funds	\$9,365,516	26.9	\$9,009,242	26.9	\$8.46	0,876	26.9	\$8,460,876	3 26.9	\$8,460,876	26.9
General Fund	\$0	0.0	\$0	0.0	<i>\</i> \\\\\\\\\\\\\	\$0	0.0	\$0,100,01		\$0	
General Fund Exempt	\$0	0.0	\$0	0.0		\$0	0.0	\$0		\$0	
Cash Funds	\$9,365,516	26.9	\$9,009,242	26.9	\$8,46	0,876		\$8,460,876		\$8,460,876	26.9
Cash Funds Exempt /	. , ,		. , ,		. ,	,		. , ,			
Reappropriated Funds	\$0	0.0	\$0	0.0		\$0	0.0	\$0)	\$0	
Federal Funds	\$0	0.0	\$0	0.0		\$0	0.0	\$(\$0	
			•					•			
HB 08-1281, SB 09-183 (Agency	Supplemental Bill)										
Total Funds	\$0	0.0	\$106,685	0.0		N/A	N/A	N/	A N/A	N/A	N/A
General Fund	\$0		\$0			N/A		N/	A	N/A	
General Fund Exempt	\$0		\$0			N/A		N/	A	N/A	
Cash Funds	\$0		\$106,685	0.0		N/A		N/	A	N/A	
Cash Funds Exempt /											
Reappropriated Funds	\$0		\$0			\$0		\$0)	N/A	
Federal Funds	\$0		\$0			N/A		N/	A	N/A	
	-		-		-			-			-
Special Bills											
Total Funds	\$0	0.0	\$0	0.0		\$0	0.0	\$0		N/A	N/A
General Fund	\$0		\$0			\$0		\$0)	N/A	
General Fund Exempt	\$0		\$0			\$0		\$0)	N/A	
Cash Funds	\$0		\$0			\$0		\$0)	N/A	
Cash Funds Exempt /											
Reappropriated Funds	\$0		\$0			\$0		\$0		N/A	
Federal Funds	\$0		\$0			\$0		\$0)	N/A	
Total Appropriation											
Total Funds	\$9,365,516	26.9	\$9,115,927	26.9	\$8,46	0,876	26.9	\$8,460,870	5 26.9	\$8,460,876	26.9
General Fund	\$0		\$0			\$0		\$0)	\$0	
General Fund Exempt	\$0		\$0			\$0		\$0)	\$0	
Cash Funds	\$9,365,516	26.9	\$9,115,927	26.9	\$8,46	0,876		\$8,460,870	6	\$8,460,876	
Cash Funds Exempt /											
Reappropriated Funds	\$0		\$0			\$0		\$0		\$0	
Federal Funds	\$0		\$0			\$0		\$(\$0	

(6) Colorado State Fair; Total

	FY 2007-08	3	FY 2008-09	1	FY 2009-2	10	FY 2009-	10	FY 2010-11	1
-	Actuals	FTE	Actuals	FTE	Appropriated	FTE	Estimate	FTE	Request	FTE
POTS Expenditures / Allocation										
Total Funds	\$0		\$0		N/A		\$142,832		N/A	
General Fund	\$0		\$0		N/A		\$0		N/A	
General Fund Exempt	\$0		\$0		N/A		\$0		N/A	
Cash Funds	\$0		\$0		N/A		\$142,832		N/A	
Cash Funds Exempt /										
Reappropriated Funds	\$0		\$0		N/A		\$0		N/A	
Federal Funds	\$0		\$0		N/A		\$0		N/A	
Request Year Base and Other Ad	iustments (see Re	conciliatio	n for details)							
Total Funds	N/A	N/A	N/A	N/A	N/A	N/A	N/A	N/A	\$82,179	0.0
General Fund	N/A		N/A		N/A		N/A		\$0	
General Fund Exempt	N/A		N/A		N/A		N/A		\$0	
Cash Funds	N/A		N/A		N/A		N/A		\$82,179	
Cash Funds Exempt /									. ,	
Reappropriated Funds	N/A		N/A		N/A		N/A		\$0	
Federal Funds	N/A		N/A		N/A		N/A		\$0	
Total Spending Authority / Requ	lest									
Total Funds	\$9,365,516	26.9	\$9,115,927	26.9	\$8,460,876	26.9	\$8,603,708	26.9	\$8,543,055	26.9
General Fund	\$0		\$0		\$0		\$0		\$0	
General Fund Exempt	\$0		\$0		\$0		\$0		\$0	
Cash Funds	\$9,365,516	26.9	\$9,115,927	26.9	\$8,460,876	26.9	\$8,603,708	26.9	\$8,543,055	26.9
Cash Funds Exempt /										
Reappropriated Funds	\$0		\$0		\$0		\$0		\$0	
Federal Funds	\$0		\$0		\$0		\$0		\$0	
Expenditures										
Total Funds	\$8,171,749	21.8	\$8,298,958	24.3	N/A	N/A	N/A	N/A	N/A	N/A
General Fund	<u>\$0</u>		\$0		N/A		N/A		N/A	,/
General Fund Exempt	\$0		\$0		N/A		N/A		N/A	
Cash Funds	\$8,171,749	21.8	\$8,298,958	24.3	N/A		N/A		N/A	
	<i>,</i> ,,,,,,,,,,,,,,,,,,,,,,,,,,,,,,,,		<i><i><i>x</i>,<i>z</i>,<i>z</i>,<i>y</i>,<i>y</i>,<i>y</i>,<i>y</i>,<i>y</i>,<i>y</i>,<i>y</i>,<i>y</i>,<i>y</i>,<i>y</i></i></i>	•					14/7	
Cash Funds Exempt /										
Cash Funds Exempt / Reappropriated Funds	\$0		\$0		N/A		N/A		N/A	

Under/(Over) Expenditures

(6) Colorado State Fair; Total

	FY 2007-08	3	FY 2008-09)	FY 2009-	10	FY 2009-	10	FY 2010-11	l
	Actuals	FTE	Actuals	FTE	Appropriated	FTE	Estimate	FTE	Request	FTE
Total Funds	\$1,193,767	5.1	\$816,969	2.6	N/A	N/A	N/A	N/A	N/A	N/A
General Fund	\$0		\$0		N/A		N/A		N/A	
General Fund Exempt	\$0		\$0		N/A		N/A		N/A	
Cash Funds	\$1,193,767	5.1	\$816,969	2.6	N/A		N/A		N/A	
Cash Funds Exempt /										
Reappropriated Funds	\$0		\$0		N/A		N/A		N/A	
Federal Funds	\$0		\$0		N/A		N/A		N/A	

(7) Conservation Board; Personal Services

	FY 2007-08	8	FY 2008-09	9	FY 2009-10		FY 2009-10		FY 2010-11	
	Actuals	FTE	Actuals	FTE	 Appropriated	FTE	Estimate	FTE	 Request	FTE
B 09-259, SB 07-239, HB 08-13	75, Prior Year App	propriation	(Long Bill)							
Total Funds	\$351,896	5.5	\$367,699	5.5	\$378,862	5.2	\$378,862	5.2	\$378,862	5.2
General Fund	\$351,896	5.5	\$367,699	5.5	\$378,862	5.2	\$378,862	5.2	\$378,862	5.2
General Fund Exempt	\$0	0.0	\$0	0.0	\$0	0.0	\$0		\$0	
Cash Funds	\$0	0.0	\$0	0.0	\$0	0.0	\$0	0.0	\$0	0.0
Cash Funds Exempt /										
Reappropriated Funds	\$0	0.0	\$0	0.0	\$0	0.0	\$0		\$0	
Federal Funds	\$0	0.0	\$0	0.0	\$0	0.0	\$0		\$0	

Total Appropriation

Total Funds	\$351,896	5.5	\$367,699	5.5	\$378,862	5.2	\$378,862	5.2	\$378,862	5.2
General Fund	\$351,896		\$367,699		\$378,862		\$378,862		\$378,862	5.2
General Fund Exempt	\$0		\$0		\$0		\$0		\$0	
Cash Funds	\$0		\$0		\$0		\$0		\$0	
Cash Funds Exempt /										
Reappropriated Funds	\$0		\$0		\$0		\$0		\$0	
Federal Funds	\$0		\$0		\$0		\$0		\$0	

POTS Expenditures / Allocation

Total Funds	\$24,000	\$34,500	N/A	\$27,410	N/A
General Fund	\$24,000	\$34,500	N/A	\$27,410	N/A
General Fund Exempt	\$0	\$0	N/A	\$0	N/A
Cash Funds	\$0	\$0	N/A	\$0	N/A
Cash Funds Exempt /					
Reappropriated Funds	\$0	\$0	N/A	\$0	N/A
Federal Funds	\$0	\$0	N/A	\$0	N/A

Request Year Base and Other Adjustments (see Reconciliation for details)

Total Funds	N/A N/A	٩	(\$378,862)	(5.2)						
General Fund	N/A		N/A		N/A		N/A		(\$378,862)	(5.2)
General Fund Exempt	N/A		N/A		N/A		N/A		\$0	

(7) Conservation Board; Personal Services

	FY 2007-08	8	FY 2008-09)	FY 2009-10		FY 2009-10			FY 2010-11	
	Actuals	FTE	 Actuals	FTE	Appropriated	FTE	Estimate	FTE	•	Request	FTE
Cash Funds	N/A		N/A		N/A		N/A			\$0	
Cash Funds Exempt /											
Reappropriated Funds	N/A		N/A		N/A		N/A			\$0	
Federal Funds	N/A		N/A		N/A		N/A			\$0	
otal Spending Authority / Re Total Funds	equest \$375,896	5.5	\$402,199	5.5	\$378,862	5.2	 \$406,272	5.2		\$0	0.0
General Fund	\$375,896		\$402,199	5.5	\$378,862	-	\$406,272			\$0	0.0
General Fund Exempt	\$0		\$0		\$0		\$0			\$0	
Cash Funds	\$0		\$0		\$0		\$0			\$0	

General Fund Exempt	\$0		\$0		\$0		\$0		\$0	
Cash Funds	\$0		\$0		\$0		\$0		\$0	
Cash Funds Exempt /										
Reappropriated Funds	\$0		\$0		\$0		\$0		\$0	
Federal Funds	\$0		\$0		\$0		\$0		\$0	

Expenditures

Total Funds	\$370,901	5.1	\$401,463	5.5	N/A	N/A	N/A	N/A	N/A	N/A
General Fund	\$370,901	5.1	\$401,463	5.5	N/A		N/A		N/A	
General Fund Exempt	\$0		\$0		N/A		N/A		N/A	
Cash Funds	\$0		\$0		N/A		N/A		N/A	
Cash Funds Exempt /										
Reappropriated Funds	\$0		\$0		N/A		N/A		N/A	
Federal Funds	\$0		\$0		N/A		N/A		N/A	

Under/(Over) Expenditures

Total Funds	\$4,995	0.4	\$736	0.0	N/A	N/A	N/A	N/A	N/A	N/A
General Fund	\$4,995	0.4	\$736	0.0	N/A		N/A		N/A	
General Fund Exempt	\$0		\$0		N/A		N/A		N/A	
Cash Funds	\$0		\$0		N/A		N/A		N/A	
Cash Funds Exempt /										
Reappropriated Funds	\$0		\$0		N/A		N/A		N/A	
Federal Funds	\$0		\$0		N/A		N/A		N/A	

ment of Agriculture Budget Cycle edule 3

() Conservation Board; Operating Expenses

	FY 2007-08		FY 2008-09		FY 2009-10		FY 2009-10		FY 2010-11	
	Actuals	FTE	Actuals	FTE	Appropriated	FTE	Estimate	FTE	Request	FTE
B 09-259, SB 07-239, HB 08-	1375, Prior Year App	oropriatio	n (Long Bill)							
Total Funds	\$59,223	0.0	\$64,109	0.0	\$64,109	0.0	\$64,109	0.0	\$64,109	0.0
General Fund	\$59,223	0.0	\$64,109	0.0	\$64,109		\$64,109		\$64,109	
General Fund Exempt	\$0		\$0		\$0		\$0		\$0	
Cash Funds	\$0	0.0	\$0	0.0	\$0		\$0		\$0	
Cash Funds Exempt /										
Reappropriated Funds	\$0		\$0		\$0		\$0		\$0	1
Federal Funds	\$0	0.0	\$0	0.0	\$0		\$0		\$0	Í

Total Appropriation

Total Funds	\$59,223	0.0	\$64,109	0.0	\$64,109	0.0	\$64,109	0.0	\$64,109	0.0
General Fund	\$59,223		\$64,109		\$64,109		\$64,109		\$64,109	
General Fund Exempt	\$0		\$0		\$0		\$0		\$0	
Cash Funds	\$0		\$0		\$0		\$0		\$0	
Cash Funds Exempt /										
Reappropriated Funds	\$0		\$0		\$0		\$0		\$0	
Federal Funds	\$0		\$0		\$0		\$0		\$0	

Request Year Base and Other Adjustments (see Reconciliation for details)

Total Funds	N/A	(\$64,109)	0.0							
General Fund	N/A		N/A		N/A		N/A		(\$64,109)	
General Fund Exempt	N/A		N/A		N/A		N/A		\$0	
Cash Funds	N/A		N/A		N/A		N/A		\$0	
Cash Funds Exempt /										
Reappropriated Funds	N/A		N/A		N/A		N/A		\$0	
Federal Funds	N/A		N/A		N/A		N/A		\$0	

Total Spending Authority / Request

Total Funds	\$59,223	0.0	\$64,109	0.0	\$64,109	0.0	\$64,109	0.0	\$0	0.0
General Fund	\$59,223		\$64,109		\$64,109		\$64,109		\$0	
General Fund Exempt	\$0		\$0		\$0		\$0		\$0	
Cash Funds	\$0		\$0		\$0		\$0		\$0	

ment of Agriculture Budget Cycle edule 3

() Conservation Board; Operating Expenses

	FY 2007-08		FY 2008-09		FY 2009-10		FY 2009-10		FY 2010-11	
	Actuals	FTE	Actuals	FTE	Appropriated	FTE	 Estimate	FTE	 Request	FTE
Cash Funds Exempt /										
Reappropriated Funds	\$0		\$0		\$0		\$0		\$0	
Federal Funds	\$0		\$0		\$0		\$0		\$0	
Expenditures										
Total Funds	\$59,223	0.0	\$62,415	0.0	N/A	N/A	N/A	N/A	N/A	N/A
General Fund	\$59,223		\$62,415		N/A		N/A		N/A	
General Fund Exempt	\$0		\$0		N/A		N/A		N/A	
Cash Funds	\$0		\$0		N/A		N/A		N/A	
Cash Funds Exempt /										
Reappropriated Funds	\$0		\$0		N/A		N/A		N/A	
Federal Funds	\$0		\$0		N/A		N/A		N/A	
Under/(Over) Expenditures				1		I				
Total Funds	\$0	0.0	\$1,694	0.0	N/A			N/A	N/A	N/A
General Fund	\$0		\$1,694		N/A		N/A		N/A	
General Fund Exempt	\$0		\$0		N/A		N/A		N/A	
Cash Funds	\$0		\$0		N/A		N/A		N/A	
Cash Funds Exempt /										
Reappropriated Funds	\$0		\$0		N/A		N/A		N/A	
Federal Funds	\$0		\$0		N/A		N/A		N/A	

(7) Conservation Board; Matching Grants to Districts

	FY 2007-08	3	FY 2008-09		FY 2009-10		FY 2009-10		FY 2010-11	
	Actuals	FTE	Actuals	FTE	Appropriated	FTE	Estimate	FTE	Request	FTE
		ronviotion	(Long Dill)							
SB 09-259, SB 07-239, HB 08-13 Total Funds	\$150,000 \$150,000	0.0	(Long Bill) \$675,000	0.0	\$450,000	0.0	\$450,000	0.0	\$450,000	0.0
General Fund	\$150,000	0.0	\$225,000	0.0	\$430,000	0.0	\$450,000	0.0	\$0	0.0
General Fund Exempt	\$130,000	0.0	\$0	0.0	\$0		\$0		\$0	
Cash Funds	\$0	0.0	\$450,000	0.0	\$450,000		\$450,000		\$450,000	
Cash Funds Exempt /	ψυ	0.0	φ+00,000	0.0	φ+30,000		φ+00,000		ψ+00,000	
Reappropriated Funds	\$0		\$0		\$0		\$0		\$0	
Federal Funds	\$0	0.0	\$0	0.0	\$0		\$0		\$0	
	+-						Ţ	1 1	Ţ,	
HB 08-1281, SB 09-183 (Agency	/ Supplemental Bill)									
Total Funds	\$0	0.0	(\$200,000)	0.0	N/A	N/A	N/A	N/A	N/A	N/A
General Fund	\$0		(\$200,000)		N/A		N/A		N/A	
General Fund Exempt	\$0		\$0		N/A		N/A		N/A	
Cash Funds	\$0		\$0		N/A		N/A		N/A	
Cash Funds Exempt /										
Reappropriated Funds	\$0		\$0		\$0		\$0		N/A	
Federal Funds	\$0		\$0		N/A		N/A		N/A	
			-							
HB 06-1393 (Severence Tax for	Matching Grants)									
Total Funds	\$450,000	0.0	\$0	0.0	\$0	0.0	\$0	0.0	N/A	N/A
General Fund	\$0		\$0		\$0		\$0		N/A	
General Fund Exempt	\$0		\$0		\$0		\$0		N/A	
Cash Funds	\$0		\$0		\$0		\$0		N/A	
Cash Funds Exempt /										
Reappropriated Funds	\$450,000		\$0		\$0		\$0		N/A	
Federal Funds	\$0		\$0		\$0		\$0		N/A	
Total Appropriation										
Total Funds	\$600,000	0.0	\$475,000	0.0	\$450,000	0.0	\$450,000	0.0	\$450,000	0.0
General Fund	\$150,000		\$25,000		\$0		\$0		\$0	
General Fund Exempt	\$0		\$0		\$0		\$0		\$0	
Cash Funds	\$0		\$450,000		\$450,000		\$450,000		\$450,000	
Cash Funds Exempt /										
Reappropriated Funds	\$450,000		\$0		\$0		\$0		\$0	

(7) Conservation Board; Matching Grants to Districts

	FY 2007-0	8	FY 2008-0	9	FY 2009-10)	FY 2009-1	0	FY 2010-1	1
	Actuals	FTE	Actuals	FTE	Appropriated	FTE	Estimate	FTE	Request	FTE
Federal Funds	\$0		\$0)	\$0		\$	0	\$0	

Request Year Base and Other Adjustments (see Reconciliation for details)

Total Funds	N/A	\$0	0.0							
General Fund	N/A		N/A		N/A		N/A		\$0	
General Fund Exempt	N/A		N/A		N/A		N/A		\$0	
Cash Funds	N/A		N/A		N/A		N/A		\$0	
Cash Funds Exempt /										
Reappropriated Funds	N/A		N/A		N/A		N/A		\$0	
Federal Funds	N/A		N/A		N/A		N/A		\$0	

Total Spending Authority / Request

Total Funds	\$600,000	0.0	\$475,000	0.0	\$450,000	0.0	\$450,000	0.0	\$450,000	0.0
General Fund	\$150,000		\$25,000		\$0		\$0		\$0	
General Fund Exempt	\$0		\$0		\$0		\$0		\$0	
Cash Funds	\$0		\$450,000		\$450,000		\$450,000		\$450,000	
Cash Funds Exempt /										
Reappropriated Funds	\$450,000		\$0		\$0		\$0		\$0	
Federal Funds	\$0		\$0		\$0		\$0		\$0	

Expenditures

Total Funds	\$622,065	0.0	\$25,135	0.0	N/A	N/A	N/A	N/A	N/A	N/A
General Fund	\$150,000		\$25,000		N/A		N/A		N/A	
General Fund Exempt	\$0		\$0		N/A		N/A		N/A	
Cash Funds	\$0		\$135		N/A		N/A		N/A	
Cash Funds Exempt /										
Reappropriated Funds	\$472,065		\$0		N/A		N/A		N/A	
Federal Funds	\$0		\$0		N/A		N/A		N/A	

Under/(Over) Expenditures

Total Funds	(\$22,065)	0.0	\$449,865	0.0	N/A	N/A	N/A	N/A	N/A	N/A
General Fund	\$0		\$0		N/A		N/A		N/A	
General Fund Exempt	\$0		\$0		N/A		N/A		N/A	
Cash Funds	\$0		\$449,865		N/A		N/A		N/A	

(7) Conservation Board; Matching Grants to Districts

	FY 2007-08	FY 2007-08		FY 2008-09	FY 2008-09		FY 2009-10		FY 2009-10		FY 2010-11	l
	Actuals	FTE		Actuals	FTE		Appropriated	FTE	Estimate	FTE	Request	FTE
Cash Funds Exempt /												
Reappropriated Funds	(\$22,065)			\$0			N/A		N/A		N/A	
Federal Funds	\$0			\$0			N/A		N/A		N/A	

(7) Conservation Board; Salinity Control Grants

	FY 2007-08	3	FY 2008-09		FY 2009-10)	FY 2009-10		FY 2010-11	1
	Actuals	FTE	Actuals	FTE	Appropriated	FTE	Estimate	FTE	Request	FTE
B 09-259, SB 07-239, HB 08-1	375, Prior Year App	ropriation	(Long Bill)							
Total Funds	\$500,000	0.0	\$500,000	0.0	\$500,000	0.0	\$500,000	0.0	\$500,000	0.0
General Fund	\$0	0.0	\$0	0.0	\$0		\$0		\$0	
General Fund Exempt	\$0		\$0		\$0		\$0		\$0	
Cash Funds	\$0	0.0	\$0	0.0	\$0		\$0		\$0	
Cash Funds Exempt /										
Reappropriated Funds	\$0		\$0		\$0		\$0		\$0	
Federal Funds	\$500,000	0.0	\$500,000	0.0	\$500,000		\$500,000		\$500,000	

Additional Spending Authority Federal Grants

Total Funds	\$2,238,557	0.0	\$2,469,999	0.0	\$0	0.0	\$0	0.0	N/A	N/A
General Fund	\$0		\$0		\$0		\$0		N/A	
General Fund Exempt	\$0		\$0		\$0		\$0		N/A	
Cash Funds	\$0		\$0		\$0		\$0		N/A	
Cash Funds Exempt /										
Reappropriated Funds	\$0		\$0		\$0		\$0		N/A	
Federal Funds	\$2,238,557		\$2,469,999		\$0		\$0		N/A	

Total Appropriation

Total Funds	\$2,738,557	0.0	\$2,969,99	9 0.0	\$500,000	0.0	\$500,000	0.0	\$500,000	0.0
General Fund	\$0		9	0	\$0		\$0		\$0	
General Fund Exempt	\$0		9	0	\$0		\$0		\$0	
Cash Funds	\$0		9	0	\$0		\$0		\$0	
Cash Funds Exempt /										
Reappropriated Funds	\$0		9	0	\$0		\$0		\$0	
Federal Funds	\$2,738,557		\$2,969,99	9	\$500,000		\$500,000		\$500,000	

Request Year Base and Other Adjustments (see Reconciliation for details)

Total Funds	N/A	\$0	0.0							
General Fund	N/A		N/A		N/A		N/A		\$0	
General Fund Exempt	N/A		N/A		N/A		N/A		\$0	
Cash Funds	N/A		N/A		N/A		N/A		\$0	

(7) Conservation Board; Salinity Control Grants

	FY 2007-08	}	FY 2008-09		FY 2009-10		FY 2009-10		FY 2010-11	
	Actuals	FTE	Actuals	FTE	Appropriated	FTE	Estimate	FTE	Request	FTE
Cash Funds Exempt /										
Reappropriated Funds	N/A		N/A		N/A		N/A		\$0	
Federal Funds	N/A		N/A		N/A		N/A		\$0	
otal Spending Authority / Red										
Total Funds	\$2,738,557	0.0	\$2,969,999	0.0	\$500,000	0.0	\$500,000	0.0	\$500,000	0.0
General Fund	\$0		\$0		\$0		\$0		\$0	
General Fund Exempt	\$0		\$0		\$0		\$0		\$0	
Cash Funds	\$0		\$0		\$0		\$0		\$0	
Cash Funds Exempt /										
Reappropriated Funds	\$0		\$0		\$0		\$0		\$0	
Federal Funds	\$2,738,557		\$2,969,999		\$500,000		\$500,000		\$500,000	
xpenditures Total Funds	\$2,738,557	0.7	\$2,969,999	0.9	N/A	N/A	N/A	N/A	N/A	N/A
	\$2,738,557	0.7	\$2,969,999	0.9		N/A	N/A	N/A	N/A	N/A
General Fund	\$0		\$0		N/A		N/A		N/A	
General Fund Exempt	\$0		\$0		N/A		N/A		N/A	
Cash Funds	\$0		\$0		N/A		N/A		N/A	
Cash Funds Exempt /										
Reappropriated Funds	\$0		\$0		N/A		N/A		N/A	
Federal Funds	\$2,738,557	0.7	2,969,998.80	0.9	N/A		N/A		N/A	
nder/(Over) Expenditures			-							
Total Funds	\$0	(0.7)	\$0	(0.9)	N/A	N/A	N/A	N/A	N/A	N/A
General Fund	\$0		\$0		N/A		N/A		N/A	
General Fund Exempt	\$0		\$0		N/A		N/A		N/A	
Cash Funds	\$0		\$0		N/A		N/A		N/A	
Cash Funds Exempt /										
Reappropriated Funds	\$0		\$0		N/A		N/A		N/A	
Federal Funds	\$0	(0.7)	\$0	(0.9)	N/A		N/A		N/A	

(7) Conservation Board; Total

	FY 2007-08	3		FY 2008-0	09	FY 2009-10		FY 2009-	10	FY 2010-	-11
	Actuals	FTE		Actuals	FTE	Appropriated	FTE	Estimate	FTE	Request	FTE
3 09-259, SB 07-239, HB 08-13	275 Drier Veer App	ropriotion	o (I o								
Total Funds	\$1,452,833	5.5		\$1,998,522	5.5	\$1,584,685	5.2	\$1,584,685	5.2	\$1,584,685	5
General Fund	\$952,833	5.5		\$1,048,522	5.5		5.2	\$634,685	5.2	\$634,685	5
General Fund Exempt	\$0	0.0		\$0 \$0	0.0		0.0	\$034,085	0.0	\$034,085	0
Cash Funds	\$0 \$0	0.0		\$450,000	0.0		0.0	\$450,000	0.0	\$450,000	0
Cash Funds Exempt /	ψυ	0.0		ψ+30,000	0.0	φ430,000	0.0	φ+30,000	0.0	ψ+30,000	0
Reappropriated Funds	\$0	0.0		\$0	0.0	\$0	0.0	\$0	0.0	\$0	0
Federal Funds	\$500,000	0.0		\$500,000	0.0		0.0	\$500,000	0.0	\$500,000	0
	ψ000,000	0.0		ψ000,000	0.0	ψ000,000	0.0	\$000,000	0.0	ψ000,000	0
3 08-1281, SB 09-183 (Agency	Supplemental Bill)										
Total Funds	\$0	0.0		(\$200,000)	0.0	N/A	N/A	N/A	N/A	N/A	N
General Fund	\$0	0.0		(\$200,000)	0.0	N/A		N/A		N/A	
General Fund Exempt	\$0	0.0		\$0	0.0	N/A		N/A		N/A	
Cash Funds	\$0	0.0		\$0	0.0	N/A		N/A		N/A	
Cash Funds Exempt /											
Reappropriated Funds	\$0	0.0		\$0	0.0	\$0		\$0		N/A	
Federal Funds	\$0	0.0		\$0	0.0	N/A		N/A		N/A	
	•	•	•				-		••		
pecial Bills and Additional Salir	nity										
Total Funds	\$2,688,557	0.0		\$2,469,999	0.0	\$0	0.0	\$0	0.0	N/A	N
General Fund	\$0	0.0		\$0	0.0	\$0		\$0		N/A	
General Fund Exempt	\$0	0.0		\$0	0.0	\$0		\$0		N/A	
Cash Funds	\$0	0.0		\$0	0.0	\$0		\$0		N/A	
Cash Funds Exempt /											
Reappropriated Funds	\$450,000	0.0		\$0	0.0	\$0		\$0		N/A	
Federal Funds	\$2,238,557	0.0		\$2,469,999	0.0	\$0		\$0		N/A	
							•			•	
otal Appropriation											
Total Funds	\$4,141,390	5.5		\$4,268,521	5.5	\$1,584,685	5.2	\$1,584,685	5.2	\$1,584,685	5
General Fund	\$952,833			\$848,522		\$634,685		\$634,685		\$634,685	5
General Fund Exempt	\$0			\$0		\$0		\$0		\$0	
Cash Funds	\$0			\$450,000		\$450,000		\$450,000		\$450,000	
Cash Funds Exempt /				·							
Reappropriated Funds	\$450,000			\$0		\$0		\$0		\$0	
Federal Funds	\$2,738,557			\$2,969,999		\$500,000		\$500,000		\$500,000	

(7) Conservation Board; Total

	FY 2007-08	}	FY 2008-0	09	FY 2009-10	FY 2009-	10	FY 2010-	11
	Actuals	FTE	Actuals	FTE	Appropriated FTE	Estimate	FTE	Request	FTE
Year-End Transfers								-	
Total Funds	\$0	0.0	\$0	0.0	N/A	N/A		N/A	
General Fund	\$0	0.0	\$0	0.0	N/A	N/A		N/A	
General Fund Exempt	\$0	0.0	\$0	0.0	N/A	N/A		N/A	
Cash Funds	\$0	0.0	\$0	0.0	N/A	N/A		N/A	
Cash Funds Exempt /									
Reappropriated Funds	\$0	0.0	\$0	0.0	N/A	N/A		N/A	
Federal Funds	\$0	0.0	\$0	0.0	N/A	N/A		N/A	
POTS Expenditures / Allocation									
Total Funds	\$24,000	0.0	\$34,500	0.0	N/A	\$27,410		N/A	
General Fund	\$24,000	0.0	\$34,500	0.0	N/A	\$27,410		N/A	
General Fund Exempt	\$0	0.0	\$0	0.0	N/A	\$0		N/A	
Cash Funds	\$0	0.0	\$0	0.0	N/A	\$0		N/A	
Cash Funds Exempt /									
Reappropriated Funds	\$0	0.0	\$0	0.0	N/A	\$0		N/A	
Federal Funds	\$0	0.0	\$0	0.0	N/A	\$0		N/A	
			-						
Request Year Base and Other A	Adjustments (see Red	conciliatio	on for details)						
Total Funds	N/A	N/A	N/A	N/A	N/A N/A	N/A	N/A	(\$442,971)	(5.2)
General Fund	N/A		N/A		N/A	N/A		(\$442,971)	(5.2)
General Fund Exempt	N/A		N/A		N/A	N/A		\$0	
Cash Funds	N/A		N/A		N/A	N/A		\$0	
Cash Funds Exempt /									
Reappropriated Funds	N/A		N/A		N/A	N/A		\$0	
Federal Funds	N/A		N/A		N/A	N/A		\$0	
Total Spending Authority / Re	quest								
Total Funds	\$4,165,390	5.5	\$4,303,021	5.5	\$1,584,685 5.2	\$1,612,095	5.2	\$1,141,714	0.0
General Fund	\$976,833	5.5	\$883,022	5.5	\$634,685	\$662,095		\$191,714	0.0
General Fund Exempt	\$0		\$0		\$0	\$0		\$0	
Cash Funds	\$0		\$450,000		\$450,000	\$450,000		\$450,000	
Cash Funds Exempt /									
Reappropriated Funds	\$450,000		\$0		\$0	\$0		\$0	
Federal Funds	\$2,738,557		\$2,969,999		\$500,000	\$500,000	1 1	\$500,000	

Expenditures

(7) Conservation Board; Total

FY 2007-08	3	FY 2008-	FY 2008-09		FY 2009-10		FY 2009-10		FY 2010-11	
Actuals	FTE	Actuals	FTE		Appropriated FTE	-	Estimate	FTE	Request	FTE
\$4,182,460	5.8	\$3,850,726	6.4		N/A N/A		N/A	N/A	N/A	N/A
\$971,838	5.1	\$880,592	5.5		N/A		N/A		N/A	
\$0	0.0	\$0	0.0		N/A		N/A		N/A	
\$0	0.0	\$135	0.0		N/A		N/A		N/A	
\$472,065	0.0	\$0	0.0		N/A		N/A		N/A	
\$2,738,557	0.7	\$2,969,999	0.9		N/A		N/A		N/A	
	Actuals \$4,182,460 \$971,838 \$0 \$0 \$472,065	\$4,182,460 5.8 \$971,838 5.1 \$0 0.0 \$0 0.0 \$0 0.0 \$0 0.0 \$0 0.0	Actuals FTE Actuals \$4,182,460 5.8 \$3,850,726 \$971,838 5.1 \$880,592 \$0 0.0 \$0 \$0 0.0 \$135 \$472,065 0.0 \$0	Actuals FTE Actuals FTE \$4,182,460 5.8 \$3,850,726 6.4 \$971,838 5.1 \$880,592 5.5 \$0 0.0 \$0 0.0 \$0 0.0 \$135 0.0 \$472,065 0.0 \$0 0.0	Actuals FTE Actuals FTE \$4,182,460 5.8 \$3,850,726 6.4 \$971,838 5.1 \$880,592 5.5 \$0 0.0 \$0 0.0 \$0 0.0 \$135 0.0 \$472,065 0.0 \$0 0.0	Actuals FTE Actuals FTE Appropriated FTE \$4,182,460 5.8 \$3,850,726 6.4 N/A N/A \$971,838 5.1 \$880,592 5.5 N/A \$0 0.0 \$0 0.0 N/A \$0 0.0 \$135 0.0 N/A \$472,065 0.0 \$0 \$0 N/A	Actuals FTE Actuals FTE Appropriated FTE \$4,182,460 5.8 \$3,850,726 6.4 N/A N/A \$971,838 5.1 \$880,592 5.5 N/A Improvementation \$0 0.0 \$0 0.0 N/A Improvementation Improvementation \$0 0.0 \$0.0 \$0.0 N/A Improvementation Improvementation \$0 0.0 \$135 0.0 N/A Improvementation Improvementation \$472,065 0.0 \$0.0 \$0.0 N/A Improvementation Improvementation	Actuals FTE Actuals FTE Appropriated FTE Estimate \$4,182,460 5.8 \$3,850,726 6.4 N/A N/A N/A \$971,838 5.1 \$880,592 5.5 N/A N/A N/A \$0 0.0 \$0 0.0 N/A N/A N/A \$0 0.0 \$135 0.0 N/A N/A N/A \$472,065 0.0 \$0 0.0 \$0 N/A N/A	Actuals FTE Actuals FTE Appropriated FTE Estimate FTE \$4,182,460 5.8 \$3,850,726 6.4 N/A N/A N/A N/A \$971,838 5.1 \$880,592 5.5 N/A N/A N/A \$0 0.0 \$0 0.0 N/A N/A N/A \$0 0.0 \$135 0.0 N/A N/A N/A \$472,065 0.0 \$0 0.0 \$0.0 N/A N/A N/A	Actuals FTE Actuals FTE Appropriated FTE Estimate FTE Request \$4,182,460 5.8 \$3,850,726 6.4 N/A N/A N/A N/A N/A \$971,838 5.1 \$880,592 5.5 N/A N/A N/A N/A \$0 0.0 \$0 0.0 N/A N/A N/A N/A \$0 0.0 \$135 0.0 N/A N/A N/A N/A \$472,065 0.0 \$0.0 0.0 N/A N/A N/A N/A

Under/(Over) Expenditures

Total Funds	(\$17,070)	(0.3)	\$452,295	(0.9)	N/A	N/A	N/A	N/A	N/A	N/A
General Fund	\$4,995	0.4	\$2,430	0.0	N/A		N/A		N/A	
General Fund Exempt	\$0		\$0		N/A		N/A		N/A	
Cash Funds	\$0		\$449,865		N/A		N/A		N/A	
Cash Funds Exempt /										
Reappropriated Funds	(\$22,065)		\$0		N/A		N/A		N/A	
Federal Funds	\$0		\$0	(0.9)	N/A		N/A		N/A	

(1) Commissioner's Office and Administrative Services; Personal Services

			FY 2007-08		FY 2008-09
Position Code	Position Type	FTE	Expenditures	FTE	Expenditures
105400	COMMISSIONER OF AGRICULTURE	1.0	\$140,004	1.0	\$145,537
H6G6XX	GENERAL PROF VI	1.0	\$94,904	1.0	\$99,721
H6G4XX	GENERAL PROF IV	1.0	\$67,295	2.0	\$143,761
H6G5XX	GENERAL PROF V	1.0	\$72,938	1.0	\$76,643
H6G3XX	GENERAL PROF III	1.7	\$98,197	1.7	\$98,197
H6G8XX	MGT PROFILE	1.0	\$124,928	0.0	\$0
G3A3*A	ADMIN ASST II	0.8	\$29,909	0.2	\$11,263
H2I4XX	IT PROF II	1.0	\$52,336	2.0	\$115,627
H2I7XX	IT PROF VI	0.5	\$54,359	0.0	\$0
H2I5XX	IT PROF III	2.7	\$191,851	1.5	\$102,279
B1D1XX	CONTROLLER I	1.0	\$78,486	1.0	\$82,025
B1A2XX	ACCOUNTANT II	1.0	\$60,725	1.0	\$63,727
H6G2TX	GENERAL PROF II	1.5	\$76,139	1.0	\$57,198
H6G7XX	GENERAL PROF VII	1.0	\$99,507	1.0	\$104,561
B1A1TX	ACCOUNTANT I	2.0	\$106,816	2.0	\$112,096
B1C2TX	ACCOUNTING TECH II	1.0	\$35,394	1.0	\$40,863
				0.0	\$0
				0.0	\$0
	rt-time Employee Expenditures	19.2	\$1,383,788		\$1,253,498.33
PERA Contributio	ns	N/A	\$137,469	N/A	#VALUE!
Medicare		N/A	\$16,848	N/A	#VALUE!
State Temporary		N/A	\$0	N/A	\$0
	PORARY SALARIES	N/A	\$0	N/A	
FULL-TEMPORA		N/A	\$5,004	N/A	
CONTRACTUAL	SERVICES	N/A	\$61,755	N/A	#VALUE!
OVERTIME PAY		N/A	\$90	N/A	#VALUE!
ANNUAL LEAVE		N/A	\$7,807	N/A	
SICK LEAVE PAY		N/A	\$0	N/A	
	ANNUAL LEAVE PAYOUTS	N/A	\$0	N/A	
	SICK LEAVE PAYOUTS	N/A	\$0	N/A	#VALUE!
SPS MATCHMAK		N/A	\$0	N/A	#VALUE!
	CONVERSION PAY	N/A	\$0	N/A	#VALUE!
	H INCENTIVE AWARDS	N/A	\$0	N/A	#VALUE!
NON-BASE BUIL		N/A	\$5,253	N/A	
TUITION AND RE		N/A	\$0	N/A	
UNEMPLOYMEN		N/A	\$0	N/A	#VALUE!
DOAG TO DPA ((N/A	\$183	N/A	#VALUE!
Unemployment In		N/A	\$0	N/A	\$0
	es (specify as necessary)	N/A	\$0	N/A	\$0
	, Contract, and Other Expenditures	0.0	\$234,408	0.0	#VALUE!
SHIFT DIFFEREN	ITIAL	N/A	\$0	N/A	#VALUE!
AED		N/A	\$15,759	N/A	#VALUE!
HEALTH/LIFE/DE	NTAL	N/A	\$71,602	N/A	#VALUE!
HLD COMMISSIC					
SHORT TERM DI		N/A N/A	\$6,223 \$1,778	N/A N/A	#VALUE! #VALUE!

(1)	Commissioner's	Office and	Administrative	Services:	Personal Services
	• /	001111100101101 0	onioo unu	/	$\mathbf{C}\mathbf{C}\mathbf{I}$ \mathbf{V}	

SAED	N/A	\$2,769	N/A	#VALUE!
Roll Forwards	N/A	\$0	N/A	\$0
Total Expenditures for Line Item	19.2	\$1,716,327	17.4	#VALUE!
Total Spending Authority for Line Item	19.7	\$1,716,970	18.7	\$1,763,098
Amount Under/(Over) Expended	0.6	\$643	1.3	#VALUE!
Explanation of Reversion / Overexpenditure:				

Approved Adjustments			FTE	Total Funds
Removal of all POTS transfers and Roll-forwards		(\$144,000)	N/A	(\$222,500)
Salary Survey Allocation (100%)		\$41,808	N/A	\$66,548
Performance-based Pay Allocation (80%)		\$14,334	N/A	\$27,568
One time supplemental reduction add back on			0.0	\$88,514
Decision Item #_BA#4 Mgt and Admin OIT			0.0	(\$7,362)
Joint Budget Committee Action for OIT CIO	(1.0)		0.0	
Total Change from FY 2008-09 to FY 2009-10	(1.0)	\$56,142	0.0	\$175,268
FY 2009-10 Appropriation	18.7	\$1,629,112	18.7	\$1,715,866

(1) Commissioner's Office and Administrative Serv	rices; Operating Expenses

	Ohiost Osda Description	FY 2007-08	FY 2008-0
Object Code	Object Code Description	Expenditures	Expenditure
2160	CONTRACTED CUSTODIAL SUPPLIES	396	#VALU
220	BLDG MAINTENANCE/REPAIR SVCS	0	#VALU
230	EQUIPMENT MAINTENANCE & REPAIRS	0	#VALU
231		0	#VALU
232	IT SOFTWARE MAINT.	0	#VALU
240	VEHICLE MAINTENANCE & REPAIRS	36	#VALU
251	RENTAL/LEASE MOTOR POOL	0	#VALU
252		4,010	#VALU
253 254		78	#VALU
	RENTAL OF MOTOR VEHICLES	0	#VALU
255	RENTAL OF BUILDINGS	4,207	#VALU
259		510	#VALU
263		0	#VALU
511	IN-STATE COMMERCIAL CARRIER	0	#VALU
512		4,982	#VALU
513	IN-STATE PERS VEHICLE REIMBURSEMENT	1,739	#VALU
514		0	#VALU
521	IN-STATE TRAVEL BOARD MEMBER	0	#VALU
522		1,170	#VALU
523	IN-STATE NON-EMPLOYEE PERS VEHICLE	6,927	#VALU
531	OUT-OF-STATE COMMERCIAL CARRIER	1,007	#VALU
532	OUT-OF-STATE PER DIEM	6,946	#VALU
2533	OUT-OF-STATE PERS VEHICLE	0	#VALU
2542	OUT-OF-STATE NON-EMP PER DIEM	0	#VALU
2610	ADVERTISING	873	#VALU
611	PUBLIC RELATIONS	1,547	#VALU
612	OTHER MARKETING EXPENSES	0	#VALU
630	COMM/TELEPHONE/FAX	14,695	#VALU
631	OUTSIDE TELEPHONE	6,091	#VALU
640	GGCC BILLINGS-PURCHASED SERVICE	720	#VALU
641	OTHER ADP BILLINGS-PURCH SERV	45	#VALU
660	INSURANCE, OTHER THAN EMP BENE	925	#VALU
680	PRINTING/REPRODUCTION SERVICES	7,676	#VALU
681	PHOTOCOPY REIMB	0	#VALU
690	LEGAL	0	#VALU
810	FREIGHT	0	#VALU
820	OTHER PURCHASED SERVICES	60	#VALU
5110	OTHER SUPPLIES AND MATERIALS	0	#VALU
111	AGRICULTURAL SUPPLIES	258	#VALU
112	AUTO SUPPLIES	15	#VALL
114	CUSTODIAL SUPPLIES	11	#VALU
115	DATA PROCESSING SUPPLIES	1,582	#VALU
116	PURCHASED SOFTWARE	1,270	#VALU
117	EDUCATIONAL SUPPLIES	0	#VALU
119	LAB & MEDICAL SUPPLIES	0	#VALL
120	BOOKS & PERIODICALS	1,385	#VALL
121	OFFICE & SUPPLIES	5,796	#VALU
122	PHOTOGRAPHY EXPENSES	0	#VALU
123	POSTAGE EXPENSES	10,572	#VALL

NCE SUPPL QUIPMENT UPPLIES JILDING MTRL JRNITURE THER URCH SVS SW	(10) 180 0 0 199 4,167 1,184	#VALUE! #VALUE! #VALUE! #VALUE! #VALUE! #VALUE!
UPPLIES JILDING MTRL JRNITURE THER	0 0 199 4,167	#VALUE! #VALUE! #VALUE! #VALUE!
JILDING MTRL JRNITURE THER	0 199 4,167	#VALUE! #VALUE! #VALUE!
JRNITURE	199 4,167	#VALUE! #VALUE!
THER	4,167	#VALUE!
	· · · · · · · · · · · · · · · · · · ·	
	1,184	
URCH SVS SW		#VALUE!
	0	#VALUE!
	3,064	#VALUE!
	0	#VALUE!
NTS, LOSSES	0	#VALUE!
WARDS	0	#VALUE!
PS	135	#VALUE!
ES AND FINES	779	#VALUE!
S	4,649	#VALUE!
8	3,678	#VALUE!
	0	#VALUE!
& EQUIPMENT	0	#VALUE!
		0
last Codes	103 553	#VALUE!
ecicoues	103,352	#VALUE!
		0
	103 552	#VALUE!
	103,332	#VALUL:
tem	103,552	117,137
		#\/ALLIEI
nditure:	0	#VALUE!
	WARDS PS ES AND FINES S & EQUIPMENT ect Codes tem	WARDS 0 PS 135 ES AND FINES 779 S 4,649 S 3,678 0 0 & EQUIPMENT 0 ect Codes 103,552 tem 103,552 0 0

Approved Adjustments		Total Funds
Removal of one-time funding		\$0
Decision Item #1	13585	\$0
Decision Item #_Postage		\$211
Joint Budget Committee Action for		\$0
Total Change from FY 2008-09 to FY 2009-10	13585	\$211
FY 2009-10 Appropriation	. 117137	\$117,348

(2) Agricultural Services Division; Personal Services

Position Code	Position Type	FTE	FY 2007-08 Expenditures	FTF	FY 2008-09 Expenditures
1 USITION CODE				116	
	ANIMAL PROTECTION				
H6G4XX	GEN PROF IV	1.0	\$54,680	1.0	\$57,461
	RODENT CONTROL	1.0	φ0 1,000	1.0	φ07,101
H6G4XX	GENERAL PROF VI	0.5	\$42,095	0.6	\$51,777
	VETERINARY/PET ANIMAL CARE	0.0	¢,000	0.0	\$0 1,111
G3A4*A	ADMIN ASST III	3.6	\$124,929	4.0	\$163,716
C9B1XX	VETERINARIAN I	2.0	\$175,042	3.0	\$256,903
C9B2XX	VETERINARIAN II	3.0	\$268,572	1.0	\$83,384
C2K3XX	VETERINARIAN III	1.0	\$108,145	0.0	\$
H6G8XX	MGT PROFILE	0.0	\$0	1.0	\$114,33
H6G3XX	GENERAL PROF III	1.5	\$73,176	2.0	\$109,30
H6G4XX	GENERAL PROF IV	2.0	\$125,776	2.0	\$135,27
H4R1XX	PROG ASST I	1.0	\$39,052	1.0	\$41,040
H4R2XX	PROG ASST II	1.0	\$55,716	1.0	\$58,334
H6G1TX	GENERAL PROF I	0.6	\$23,558	1.0	\$42,528
I3B5*G	PHYS SCI RES/SCIENTIST IV	1.0	\$75,964	1.0	\$78,52
I3B2TG	PHYS SCI RES/SCIENTIST I	1.7	\$83,784	1.4	\$95,528
I3B3*G	PHYS SCI RES/SCIENTIST II	0.0	+) -	0.0	÷) -
C8D2XX	LAB TECH II	0.0		1.0	\$42,76
				-	÷,
	INSPECTION AND CONSUMER SERVICES	1			
H4R2XX	PROG ASSISTANT II	1.0	\$59,799	1.0	\$62,628
H2I4XX	IT PROF II			1.0	\$54,360
H2I5XX	IT PROF III	1.0	\$85,629	0.0	\$(
H6G7XX	GEN PROF VII	1.0	\$101,435	1.0	\$106,95
D2I1TX	MAINTENANCE MECH I	1.0	\$41,063	1.0	\$42,52
H6G6XX	GENERAL PROF VI	2.0	\$170,006	2.0	\$177,450
H6G4XX	GENERAL PROF IV	1.7	\$86,887	2.0	\$115,392
C2C2TX	CUST SUPPORT CORD	1.0	\$42,442	0.0	\$
H4M3XX	TECH III	0.0	\$0	1.0	\$49,68
H6G5XX	GENERAL PROF V	4.0	\$273,620	4.0	\$294,13
G3A4*A	ADMIN ASST III	4.6	\$236,118	4.0	\$220,98
H6G1IX	GENERAL PROF I	6.8	\$259,032	8.0	\$351,204
H6G2TX	GENERAL PROF II	3.4	\$122,791	4.0	\$169,58
H6G3XX	GENERAL PROF III	7.6	\$413,100	7.0	\$385,67
C8D1TX	LAB TECH I	1.1	\$46,272	1.3	\$66,81
C8D2XX	LAB TECH II	1.0	\$55,452	1.0	\$57,25
I3B3*B	SCIENTIST II	1.0	\$79,140	1.0	\$82,110
I3B4*B	SCIENTIST III	1.0	\$86,192	1.0	\$88,38
I3B5*B	SCIENTIST IV	1.0	\$92,952	1.0	\$95,97
I5D2*A	ENGIN/PHYS SCIENCES TECH II	1.0	\$45,684	1.0	\$47,172
I5D3*A	ENGIN/PHYS SCIENCES TECH III	1.0	\$60,396	1.0	\$62,388
			+ 20,000		÷==,500
	MANDATORY FRUIT & VEG INSPECTION	1			
H4M1IX	TECHI	3.0	\$100,559	5.1	\$188,244

	ces Division; Personal Services		#000 470	00.0	#004.04
H4M2TX		23.0	\$868,479	20.6	\$821,042
H1B4*C		1.8	\$99,250	1.0	\$60,876
H6G6XX	GENERAL PROF VI	1.0	\$80,040	1.0	\$84,144
G3A3XX	ADMIN ASST II	0.5	\$18,270	0.5	\$21,023
	NON-MANDATORY FRUIT & VEG INSI	P			
H4M2TX	TECH II	2.0	\$69,078	1.0	\$31,913
		+			
H6G3XX	PLANT INDUSTRY ADMINISTRATION GENERAL PROF IV	0.8	\$38,887	1.3	\$66,568
G3A4*A	ADMIN ASST III	0.9	\$39,872	0.0	\$00,50
		0			
G3A3*A	BIOLOGICAL CONTROL (INSECTARY ADMIN ASST II	1.0	\$33,666	1.0	\$35,14
H6G3XX	GENERAL PROF III	4.0	\$249,239	1.0 4.0	\$262,56
H6G5XX	GENERAL PROV V	1.0		4.0	
подолл	GENERAL PROV V	1.0	\$66,075	1.0	\$69,42
	GREENHOUSE/SEED/PEST CONTRO	L			
G3A4*A	ADMIN ASST III	1.8	\$68,058	1.4	\$54,27
H6G7XX	GENERAL PROF VII	0.4	\$37,731	0.2	\$23,22
H4R1XX	PROG ASSISTANT I	0.4	\$18,509	0.3	\$14,49
H6G3XX	GENERAL PROF III	0.5	\$26,005	1.0	\$47,47
H6G2TX	GENERAL PROF II			0.0	\$
H6G5XX	GENERAL PROF V			0.8	73,611.
H6G6XX	GENERAL PROF VI	1.4	\$123,785	0.5	40,644.
	COST TRFR MULTIPLE INSPECTOR	S			(\$12,63
	NURSERY				
H6G7XX	GENERAL PROF VII	0.1	\$5,099	0.0	\$1,78
H6G6XX	GENERAL PROF VI	0.1	\$5,098	0.0	\$1,63
H4R1XX	PROG ASSISTANT I	0.1	\$2,922	0.0	\$93
H6G3XX	GENERAL PROF III	1.0	\$47,937	1.0	\$48,16
H6G2TX	GENERAL PROF II	1.0	\$35,950	1.0	\$40,98
	COST TRFR MULTIPLE INSPECTOR	S			(\$18,12
	CHEMIGATION	+ +			
H6G3XX	GENERAL PROF III	1.0	\$49,742	1.5	\$86,22
H4R1XX	PROG ASST I	0.4	\$19,080	0.4	\$7,31
H6G5XX	GENERAL PROF V	0.4	\$34,627	0.4	\$34,12
H4R1XX	PROG ASST I	0.1	\$3,897	0.1	\$22,14
H6G7XX	GEN PROF VII	0.1	\$9,178	0.2	\$11,93
H6G6XX	GEN PROF VI	0.1	\$6,798	0.1	\$7,41
	COST TRFR MULTIPLE INSPECTOR		• •		\$ (51,42
		+			
	PHYTOSANITARY				
G3A4*A	ADMIN ASST III	0.9	\$26,501	0.6	\$22,30
G3A3*A	ADMIN ASST II			0.0	
H6G3XX	GEN PROF III	0.3	\$11,324		
	COST TRFR MULTIPLE INSPECTOR	S		0.0	\$15,09
		+			
			A- · · · ·	- -	A
H6G7XX	GENERAL PROF VII	0.1	\$7,138	0.3	\$34,30

(2) Agricultural Services Division; Personal Services

	ces Division; Personal Services		A- - - -		* ~ ~~
H6G6XX	GENERAL PROF VI	0.1	\$5,098	0.1	\$8,337
H4R1XX	PROG ASST I	0.5	\$22,002	0.4	\$18,433
H6G5XX	GENERAL PROF V	0.4	\$34,627	0.2	\$18,318
H6G3XX	GENERAL PROF III	1.0	\$62,529	1.2	\$74,277
	COST TRANSFER MULTIPLE INSPECTORS	6			\$2,572
		+		0.0	
			* 4.040	0.0	\$0
	COST TRANSFER MULTIPLE INSPECTORS	5 	\$1,318	0.0	
	WEEDFREE				
H6G7XX	GENERAL PROF VII			0.0	\$3,216
	COST TRFR MULTIPLE INSPECTORS			0.1	\$5,600
H4R1XX	PROG ASSISTANT I	0.4	\$9,540	0.0	\$1,024
H4R1XX	PROG ASST I	0.1	\$0,010	0.3	\$18,388
H6G5XX	GENERAL PROF V	0.4	\$13,899	0.3	\$26,544
			<i><i><i></i></i></i>	0.0	¢20,01
	PESTICIDE PROGRAM				
<u>G3A3XX</u>	ADMIN ASST II	0.8	\$24,300	1.0	\$33,840
G3A4*A	ADMIN ASST III	5.0	\$197,621	5.0	\$206,376
H2I4XX	IT PROF II	1.0	\$52,524	1.0	\$55,224
I3B4*B	SCIENTIST III	1.0	\$91,620	1.0	\$94,596
C8D1TX	LAB TECH I			0.6	\$22,776
H6G5XX	GENERAL PROF V	3.0	\$213,432	2.9	\$229,06 ⁻
H6G2TX	GENERAL PROF II			0.8	\$34,640
H6G3XX	GENERAL PROF III	6.0	\$300,329	4.0	\$246,612
H4R2XX	PROG ASST II	0.4	\$18,022	0.4	\$17,239
H6G6XX	GENERAL PROF VI	1.4	\$121,078	1.3	\$125,054
H6G7XX	GENERAL PROF VII	0.4	\$36,696	0.3	\$35,915
H6G2TX	GENERAL PROF I	0.8	\$25,050	2.0	\$76,086
H4M3XX	TECH III	1.0	\$48,899	1.0	\$51,408
H6G4XX	GENERAL PROF IV	1.0	\$54,356	1.0	\$57,144
	COST TRFR MULTIPLE INSPECTORS				\$23,120
	GROUND WATER MANAGEMENT		\$ \$\$\$		A A T F A
13B3*B		1.1	\$80,020	1.1	\$87,595
H6G5XX		1.0	\$76,510	1.0	\$85,152
G3A4XX		1.0	\$37,140	1.0	\$38,78
H6G2TX	GENERAL PROF II	1.0	\$46,980	1.0	\$49,392
	COST TRFR	+	(\$22,669)		
	NOXIOUS WEED				
H6G5XX	GENERAL PROF V	1.0	\$63,708	1.0	\$66,939
H6G7XX	GENERAL PROF VII	1.0	\$97,439	1.0	\$102,386
H6G2TX	GENERAL PROF II	0.4	\$18,680		φ10 <u>2</u> ,000
			. ,		
Total Full and	Part-time Employee Expenditures	143.2	7,542,041	141.6	\$7,924,49 ²
PERA Contribu		N/A	\$761,085	N/A	#VALUE!
	RETIREMENT PLANS	N/A	\$22,569	N/A	#VALUE!
Medicare		N/A	\$100,355	N/A	#VALUE!
	EMPORARY SALARIES	N/A	\$124,253	N/A	#VALUE!

Total Expenditures for Line Item	143.2	\$10,416,607	141.6	#VALUE!
Roll Forwards	N/A		N/A	\$
		. , -		
SHORT TERM DISABILITY	N/A	\$9,992	N/A	#VALUE!
HEALTH/LIFE/DENTAL	N/A	\$590,375	N/A	#VALUE!
SAED	N/A	\$18,218	N/A	#VALUE!
AED	N/A	\$91,590	N/A	#VALUE!
SHIFT DIFFERENTIAL	N/A	\$6,396	N/A	#VALUE!
Total Temporary, Contract, and Other Expenditures	0.0	\$2,157,995	0.0	#VALUE
Other Expenditures (specify as necessary)	N/A		N/A	9
Contract Services (budgeted - not due to vacancy savings)	N/A	· ·	N/A	9
DOAG TO DPA (CSEAP)	N/A	\$2,210	N/A	#VALUE
INTRAFUND TRANSFER	N/A	\$103,500	N/A	#VALUE
UNEMPLOYMENT INSURANCE	N/A	\$5,549	N/A	#VALUE
CONTRACTS ROLLED FWD	N/A	\$0	N/A	
SPS MATCHMAKER	N/A	\$0	N/A	#VALUE
TUITION REIMBURSEMENT	N/A	\$0	N/A	#VALUE
SICK LEAVE CONVERSION	N/A	\$0	N/A	#VALUE
SICK LEAVE PAYOUTS	N/A	\$6,083	N/A	#VALUE
ANNUAL LEAVE PAYOUTS	N/A	\$37,356	N/A	#VALUE
OVERTIME PAY	N/A	\$202,405	N/A	#VALUE
NON-BASE BUILDING PERF	N/A	\$43,694	N/A	#VALUE
EMP CASH INCENTIVE	N/A	\$0	N/A	#VALUE
GRANTS COUNTIES	N/A	\$0	N/A	#VALUE
GRANTS TO OTHER STATE AGENCIES	N/A	\$0	N/A	#VALUE
CONTRACTUAL SERVICES	N/A	\$750,924	N/A	#VALUE

(2)Agricultural Services Division; Personal Services

Total Spending Authority for Line Item

151.4 \$10,622,641 152.3 \$11,392,422

Amount Under/(Over) Expended8.2\$206,03410.7#VALUE!There was a hiring freeze during FY 10 that resulted in savings on personal services and a reversion of FTEand spending authority, primarily in CF positions. Additionally, FF spending has not met spending authority,
thereby resulting in a FY 08 FF reversion of \$137K and a FY 09 FF reversion of \$169K.

Approved Adjustments			FTE	Total Funds
Removal of all POTS transfers and Roll-forwards		(\$961,387)	N/A	(\$1,368,238)
Salary Survey Allocation (100%)		\$361,673	N/A	\$392,521
Performance-based Pay Allocation (80%)		\$116,425	N/A	\$108,169
DI #4 Animal Field Tech	1.0	\$41,443	0.0	\$0
Add One time supplemental reduction			0.0	\$70,888
Budget Amendment to Fund Legal Services		(\$28,652)		
JBC Acton to fix double \$54K reduction Legal Supp and BA		\$54,323		
SB 09-118 PACFA Sunset			1.0	\$39,975
Joint Budget Committee Action for 1.0% 1.8 % Reduction		(\$101,394)	0.0	(\$192,569)
Conference Committee Reduction			(1.0)	(\$91,926)
Total Change from FY 2008-09 to FY 2009-10	1.0	\$443,818	0.0	\$327,058

FY 2009-10 Appropriation	152.4	\$10,105,072	152.3	\$10,351,242

(2) Agricultural Services Division; Operating Expenses

Object Code	Object Code Description	FY 2007-08 Expenditures	FY 2008-09 Expenditures
		A	
1910	PERS SVS TEMP	\$1,473	\$3,000
2110	WATER/SEWAGE	\$2,316	#VALUE!
2160	CUSTODIAL SERVICE	\$7,811	#VALUE!
2170	WASTE DISPOSAL SERVICE	\$600	#VALUE!
2220	BUILDING MAINTENANCE & REPAIRS	\$10,009	#VALUE!
2230	EQUIPMENT MAINTENANCE & REPAIRS	\$19,813	#VALUE!
2231	ADP EQUIP MAINTNENACE & REPAIRS	\$547	#VALUE!
2232	SOFTWARE	\$0	#VALUE!
2240	VEHICLE MAINTENANCE & REPAIRS	\$7,481	#VALUE!
2250	MISCELLANEOUS RENTALS	\$500	#VALUE!
2251	RENTAL/LEASE MOTOR POOL	\$0	#VALUE!
2252	RENTAL/MOTOR POOL MILEAGE CHARGE	\$208,224	#VALUE!
2253	RENTAL OF EQUIPMENT	\$16,981	#VALUE!
2254	RENTAL OF MOTOR VEHICLE	\$0	#VALUE!
2255	RENTAL OF BUILDINGS	\$2,478	#VALUE!
2259	PARKING FEE REIMB	\$2,399	#VALUE!
2263	RENTAL OF IT EQUIP	\$0	#VALUE!
2268	RENTAL OF IT SOFTWARE NETWORK	\$0	#VALUE!
2511	IN-STATE COMMERCIAL CARRIER FARE	\$0	#VALUE!
2512	IN-STATE PER DIEM	\$120,285	#VALUE!
2513	IN-STATE PERS VEHICLE REIMBURSEMENT	\$103,347	#VALUE!
2515	STATE-OWNED VEHICLE	\$0	#VALUE!
2516	EMP OWNED AIRCRAFT REIMB.	\$0	#VALUE!
2521	IN-STATE NON-EMPL COMM CARRIER	\$0	#VALUE!
2522	IN-STATE NON-EMPL PER DIEM	\$756	#VALUE!
2523	IN-STATE NON-EMPL PERS VEHICLE	\$3,200	#VALUE!
2531	OUT-OF-STATE COMMERCIAL CARRIER FARE	\$19,239	#VALUE!
2532	OUT-OF-STATE PER DIEM	\$36,734	#VALUE!
2533	OUT-OF-STATE PERS VEHICLE	\$104	#VALUE!
2541	OUT-OF-STATE TRAVEL NON EMPLOYEE	\$0	#VALUE!
2542	OUT-OF-STATE PER DIEM NON EMPLOYEE	\$0	#VALUE!
2543	OUT-OF-STATE PERS. VEHICLE NON EMPLOYEE	\$0	#VALUE!
2545 2551		\$0	
		÷ -	#VALUE! #VALUE!
2552		\$189	
2610		\$890	#VALUE!
2611		\$2,943	#VALUE!
2612	OTHER MARKETING EXP	\$827	#VALUE!
2631		\$68,173	#VALUE!
2630	COMMUNICATIONS/TELEPHONE/FAX	\$37,996	#VALUE!
2632	MNT	\$0	#VALUE!
2640	GGCC	\$496	#VALUE!
2641	OTHER ADP BIPS	\$0	#VALUE!
2680	PRINTING/REPRODUCTION SERVICES	\$80,383	#VALUE!
2681	PHOTOCOPY REIMB	\$0	#VALUE!
2690	LEGAL	\$0	#VALUE!

2810	PURCH MEDICAL SERV	\$360	#VALUE!
	FREIGHT	\$846	#VALUE!
2820	OTHER PURCHASED SERVICES	\$12,260	#VALUE!
2831	STORAGE	\$0	#VALUE!
3110	OTHER SUPPLIES	\$3	#VALUE!
3111	AGRICULTURAL SUPPLIES	\$139,115	#VALUE!
3112	AUTO SUPPLIES	\$31	#VALUE!
3114	CUSTODIAL & LAUNDRY SUPPLIES	\$618	#VALUE!
3115	DATA PROCESSING SUPPLIES	\$11,064	#VALUE!
3116	PURCH SOFTWARE	\$14,469	#VALUE!
3117	EDUCATIONAL SUPPLIES	\$0	#VALUE!
3119	LAB & MEDICAL SUPPLIES	\$491	#VALUE!
3120	BOOKS & PERIODICALS	\$7,751	#VALUE!
3121	OFFICE & SUPPLIES	\$38,441	#VALUE!
3122	PHOTOGRAPHY EXPENSES	\$125	#VALUE!
3123	POSTAGE EXPENSES	\$121,359	#VALUE!
3124	PRINTING/COPY SUPPLIES	\$0	#VALUE!
3126	REPAIR & MAINTENANCE SUPPLIES	\$17,832	#VALUE!
3128	NON-CAPITALIZED EQUIPMENT	\$4,282	#VALUE!
3129	PHARMACEUTICAL SUPPLIES	\$0	#VALUE!
3130	NON-MEDICAL LAB SUPPLIES	\$77,504	#VALUE!
3132	NON-MEDICAL FURNITURE	\$9,165	#VALUE!
3139	NONCAP OTHER	\$45	#VALUE!
3140	NONCAPITALIZED IT	\$8,180	#VALUE!
3142	NCAP IT NETW	\$0	#VALUE!
3143	NONCAPITALIZED IT OTHER	\$7,031	#VALUE!
3940	ELECTRICITY	\$100	#VALUE!
3950	GASOLINE	\$942	#VALUE!
3970	NATURAL GAS	\$0	#VALUE!
4105	BANK FEE	\$0	#VALUE!
4110	AWARDS, JUDGEMENTS, LOSSES	\$0	#VALUE!
4111	PREMIUMS, PRIZES, AWARDS	\$75	#VALUE!
4113	ACTUAL DAMAGES PROPERTY	\$0	#VALUE!
4140	DUES & MEMBERSHIPS	\$19,075	#VALUE!
4150	INTEREST EXPENSE	\$0	#VALUE!
4170	MISCELLANEOUS FEES AND FINES	\$1,461	#VALUE!
4180	OFFICIAL FUNCTIONS	\$6,862	#VALUE!
4220	REGISTRATION FEES	\$13,978	#VALUE!
4240	EMPLOYEE MOVING EXPENSE	\$0	#VALUE!
6130	LAND IMPROVEMENTS	\$0	#VALUE!
6210	ADP EQUIPMENT	\$0	#VALUE!
6220	OFFICE FURNITURE & EQUIPMENT	\$0	#VALUE!
6230	MOTOR VEHICLES	\$0	#VALUE!
6260	LAB EQUIPMENT	\$18,811	#VALUE!
6280	OTHER CAPITAL EQUIPMENT	\$65,746	#VALUE!
			\$0
			\$0
Total Expendi	itures Denoted in Object Codes	\$1,354,218	#VALUE!
Transfers		\$0	\$0
Roll Forwards	3	\$0	\$0
Total Expende	itures for Line Item	\$1,354,218	#VALUE!
Total Spendir	ng Authority for Line Item	\$1,384,132	\$1,405,552

Amount Under/(Over) Expended

FY 08The Animal's, Plant's, ICS, and Fruit and Veg divisions and programs managed the appropriation to within 2% of spending authority. During FY 09 the hiring freeze minimized staffing and thereby pressure on operating expenses in carrying out program delivery.

\$29,914

Approved Adjustments	Total Funds	Total Funds
Removal of one-time funding		0
Annualization of		0
Decision Item #4 Measurement Standards Truck		100,069
Base Reduction Item #1		(3,528)
Non Priority #5 Postage Increase		14,178
Removal of one-time funding (Metrology Lab, Crane, Weights)	(150,868)	
DI #1 Operating Increase	115,610	
DI #2 Metrology Lab Equipment	45,000	
DI #4 Operating Associated with Animal Tech FTE	11,678	
Total Change	21,420	110,719
FY 2009 and FY 2010 Appropriations	1,405,552	1,516,271

#VALUE!

(3) Agricultural Markets Division; Personal Services

.g	,		FY 2007-08		FY 2008-09
Position Code	Position Type	FTE	Expenditures	FTE	Expenditures
					·
H6G7XX	GENERAL PROF VII	1.0	\$104,722	1.0	\$109,372
H6G4XX	GENERAL PROF V	1.0	\$81,894	1.0	\$86,049
H6G2TX	GENERAL PROF II	0.7	\$37,119	1.0	\$54,031
H6G3XX	GENERAL PROF IV	1.7	\$92,956	1.7	\$104,349
					\$0
					\$0
Total Full and Par	t-time Employee Expenditures	4.4	\$316,691	4.7	\$353,801
PERA Contribution	S	N/A	\$21,534	N/A	#VALUE!
SPS OTHER RETI	REMENT PLANS	N/A	\$10,629	N/A	#VALUE!
Medicare		N/A	\$3,407	N/A	#VALUE!
PART-TIME/TEMPO	RARY	N/A	\$0	N/A	#VALUE!
CONTRACTUAL SE	RVICES	N/A	\$0	N/A	#VALUE!
SPS MATCHMAKER		N/A	\$0	N/A	#VALUE!
OVERTIME		N/A	\$0	N/A	#VALUE!
ANNUAL LEAVE PA	YOUT	N/A	\$1,691	N/A	#VALUE!
SICK LEAVE PAYOU	JT	N/A	\$0	N/A	#VALUE!
SICK LEAVE CONVI	ERSION	N/A	\$0	N/A	#VALUE!
EMP CASH INCENTIVE		N/A	\$0	N/A	#VALUE!
NON-BASE BUILDIN	IG PERF	N/A	\$2,740	N/A	#VALUE!
DOAG TO DPA (CSE	EAP)	N/A	\$0	N/A	#VALUE!
TUITION REIMBURS	SEMENTS	N/A	\$0	N/A	#VALUE!
UNEMPLOYMENT IN		N/A	\$0	N/A	#VALUE!
	(due to vacancy savings)	N/A	\$0	N/A	\$0
Contract Services	(budgeted - not due to vacancy savings)	N/A	\$0	N/A	\$0
Total Temporary,	Contract, and Other Expenditures	0.0	\$40,001	0.0	#VALUE!
HEALTH/LIFE/DEM	NTAL	N/A	\$17,978	N/A	#VALUE!
SAED		N/A	\$683	N/A	#VALUE!
SHORT TERM DIS	SABILITY	N/A	\$407	N/A	#VALUE!
AED		N/A	\$3,715	N/A	#VALUE!
		N/A		N/A	
Roll Forwards		N/A		N/A	\$0
Total Expenditure	es for Line Item	4.4	\$379,476	4.7	#VALUE!
Total Spending A	uthority for Line Item	4.4	\$388,859	4.7	\$433,851
Amount Under/(O	ver) Expended	0.3	\$9,383	0.0	#VALUE!
During FY 08 the N	Market's Division had a vacancy of roughly 2	months.			

Approved Adjustements		FT	Е	Total Funds
Removal of all POTS transfers and Roll-forwards	N/A	(\$9,100) N/	/A	(\$40,500)

(3) Agricultural Markets Division; Personal Services

FY 2009-10 Appropriation	4.7	\$393,351	4.7	\$414,804
Total Change from FY 2008-09 to FY 2009-10	0.0	\$13,592	0.0	\$21,453
Joint Budget Committee Action for	0.0		0.0	\$0
Decision Item #	0.0		0.0	\$0
Annualization of	0.0		0.0	\$0
Performance-based Pay Allocation (80%)	N/A	\$3,470	N/A	\$6,284
Salary Survey Allocation (100%)	N/A	\$10,122	N/A	\$15,169

(3) Agricultural Markets Division; Operating Expenses

Object Code	Object Code Description	FY 2007-08 Expenditures	FY 2008-09 Expenditures
,			'
1920	PURCHASED SERVICES		\$0
2160	CONTRACT SERVICES		#VALUE
2220	BLDG MAINTENANCE/REPAIR SVCS		#VALUE
2230	EQUIPMENT MAINTENANCE & REPAIRS		#VALUE
2231	ADP EQUIP REPAIR & MAINTENANCE		#VALUE
2232	IT SOFTWARE MAINTENANCE		#VALUE
2240	VEHICLE MAINTENANCE & REPAIRS	\$8	#VALUE
2251	RENTAL FLEET LEASED		#VALUE
2252	RENTAL/MOTOR POOL MILEAGE CHARGE	\$2,120	#VALUE
2253	RENTAL OF EQUIPMENT	\$343	#VALUE
2255	RENTAL OF BUILDINGS	\$677	#VALUE
2259	PARKING FEE REIMB	\$273	#VALUE
2511	IN-STATE COMMERCIAL CARRIER FARE		#VALUE
2512	IN-STATE PER DIEM	\$859	#VALUE
2513	IN-STATE PERS VEHICLE REIMBURSEMENT	\$1,178	#VALUE
2521	IN-STATE NON EMPL COMMON CARRIER	<i></i>	#VALUE
2522	IN-STATE NON EMPL PER DIEM		#VALUE
2523	IN STATE TRAVEL BOARD MEMBER		#VALUE
2531	OUT-OF-STATE COMMERCIAL CARRIER FARE	\$423	#VALUE
2532	OUT-OF-STATE PER DIEM	\$2,234	#VALUE
2533	OS PERS VEHICLE REIMBURSEMENT	\$272	#VALUE
2551	OUT OF COUNTRY COMM. CARRIER	\$0	#VALUE
2552	INTERNATIONAL PERS TRAVEL REIMB	\$189	#VALUE
2610	ADVERTISING	\$2,221	#VALUE
2611	PUBLIC RELATIONS	\$2,998	#VALUE
2612	OTHER MARKETING	\$1,485	#VALUE
2630	COMMUNICATIONS/TELEPHONE/FAX	\$4,731	#VALUE
2631	OUTSIDE TELEPHONE	\$3,202	#VALUE
2641	OTHER ADP BILLINGS	\$0	#VALUE
2680	PRINTING/REPRODUCTION SERVICES	\$25,173	#VALUE
2690	LEGAL	\$0	#VALUE
2810	FREIGHT	\$124	#VALUE
2820	OTHER PURCHASED SERVICES	\$20	#VALUE
3110	OTHER SUPPLIES	\$0	#VALUE
3111	AGRICULTURAL SUPPLIES	\$16	#VALUE
3112	AUTO SUPPLIES	\$0	#VALUE
3114	CUSTODIAL AND LAUNDRY SUPPLIES	\$0	#VALUE
3115	DATA PROCESSING SUPPLIES	\$1,493	#VALUE
3116	PURCHASED SOFTWARE	\$0	#VALUE
3120	BOOKS & PERIODICALS	\$3,270	#VALUE
3121	OFFICE & SUPPLIES	\$2,065	#VALUE
3122	PHOTOGRAPHY EXPENSES	\$60	#VALUE
3123	POSTAGE EXPENSES	\$7,141	#VALUE
3126	SUPPLIES	\$7,141	#VALUE
3128	NON-CAPITALIZED EQUIPMENT	\$0	#VALUE

Total Exper	nditures for Line Item	\$64,196	#VALUE!
Roll Forward			\$0
Transfers			\$0
Total Exper	nditures Denoted in Object Codes	\$64,196	#VALUE!
			\$0
6220	OFFICE FURNITURE & EQUIPMENT	\$0	#VALUE!
6210	ADP EQUIPMENT	\$0	#VALUE!
5881	PURCHASE SERVICES NON-GOVT	\$0	#VALUE!
4220	REGISTRATION FEES	\$430	#VALUE!
4181	CUSTOMER WORKSHOPS	\$0	#VALUE!
4180	OFFICIAL FUNCTIONS	\$293	#VALUE!
4170	MISCELLANEOUS FEES AND FINES	\$165	#VALUE!
4140	DUES & MEMBERSHIPS	\$475	#VALUE!
4111	PREMIUMS/PRIZES/AWARDS	\$257	#VALUE!
4110	AWARDS, JUDGEMENTS, LOSSES	\$0	#VALUE!
4105	BANK CARD FEE	\$0	#VALUE!
3950	GASOLINE	\$0	#VALUE!
3143	NON-CAPITALIZED IT OTHER	\$0	#VALUE!

Total Spending Authority for Line Item	\$80,198		\$82,577
--	----------	--	----------

\$16,002	#VALUE!

 Amount Under/(Over) Expended
 \$16,002

 The Markets Division did not earn enough revenue on their cash endeavors to support the total appropriation

FY 2009-10 Appropriation	\$82,577	\$82,577
Total Change from FY 2008-09 to FY 2009-10	\$0	\$0
Joint Budget Committee Action for	\$0	\$0
Decision Item #1 Operating Increase	\$2,379	\$0
Annualization of	\$0	\$0
Removal of one-time funding	\$0	\$0
Approved Adjustments to FY 2008-09 Appropriation		Total Funds

(4) Brand Board; Brand Inspection

bialiu bualu, bialiu	inspection		FY 2007-08		FY 2008-09
Position Code	Position Type	FTE	Expenditures	FTE	Expenditures
				0.0	\$0
H6G7XX	GENERAL PROF. VII	1.0	\$75,412	1.0	\$88,956
G3A3XX	ADMIN ASST II	4.0	\$145,318	3.2	\$117,869
G3A2TX	ADMIN ASST I	1.4	\$37,149	1.4	\$38,742
H6G3XX	GENERAL PROF III	1.0	\$61,452	1.0	\$64,608
H4M4XX	TECH IV	6.3	\$362,248	6.0	\$360,564
H4M3XX	TECH III	38.2	\$1,674,391	38.3	\$1,767,666
B1A2XX	ACCOUNTANT II	1.0	\$61,824	1.0	\$64,956
H4M2TX	TECH II	4.5	\$164,997	5.0	\$189,047
H4M1IX	TECH 1		. ,	0.0	\$0
				0.0	\$0
				0.0	\$0
				0.0	\$0
Total Full and Par	t-time Employee Expenditures	57.4	\$2,582,791	56.9	\$2,692,408
PERA Contribution		N/A	\$254,386	N/A	#VALUE!
SPS OTHER RETI	REMENT PLANS	N/A	\$0	N/A	#VALUE!
Medicare		N/A	\$26,878	N/A	#VALUE!
	TERNATIVE LIVESTOCK	N/A	(\$10,222)	N/A	#VALUE!
PART-TIME/TEMP		N/A	\$6,542	N/A	#VALUE!
	ER CONTRIBUTION	N/A	\$0	N/A	#VALUE!
CONTRACTUAL S		N/A	\$10,000	N/A	#VALUE!
SHIFT DIFFEREN		N/A	\$3,149	N/A	#VALUE!
	SIFIED SVC PYMTS	N/A	\$4,825	N/A	#VALUE!
EMP CASH INCEN		N/A	\$0	N/A	#VALUE!
NON-BASE BUILD		N/A	\$5,043	N/A	#VALUE!
ANNUAL LEAVE F		N/A	\$13,472	N/A	#VALUE!
SICK LEAVE PAY		N/A	\$10,578	N/A	#VALUE!
SICK LEAVE CON		N/A	\$0	N/A	#VALUE!
TUITION REIMBU		N/A	\$0	N/A	#VALUE!
DOAG TO DPA (C		N/A	\$117	N/A	#VALUE!
UNEMPLOYMENT		N/A	\$0	N/A	#VALUE!
Other Expenditures	s (specify as necessary)	N/A	•	N/A	
	Contract, and Other Expenditures	0.0	\$324,767	0.0	#VALUE!
HEALTH/LIFE/DEN		N/A	\$300,890	N/A	#VALUE!
AED		N/A	\$30,024	N/A	#VALUE!
SHORT TERM DIS	SABILITY	N/A	\$3,350	N/A	#VALUE!
SAED		N/A	\$6,196	N/A	#VALUE!
			· /		
Roll Forwards for F	Personal Services	N/A		N/A	\$0
	tures for Personal Services	57.4	\$3,248,018	56.9	#VALUE!
Object Code	Object Code Descriptor			I	
Object Code			FY2008 Exp		FY 2009 Exp
2110	WATER & SEWER/STORM DRAINAGE		\$0		#VALUE!
2230	EQUIPMENT MAINTENANCE & REPAIRS		\$564		#VALUE!
2231			\$0		#VALUE!
2240	VEHICLE MAINTENANCE & REPAIRS		\$28,773		#VALUE!
2253			\$7,888		#VALUE!
2254	RENTAL OF MOTOR VEHICLES		\$0		#VALUE!
2255	RENTAL OF BUILDINGS		\$0		#VALUE!
2259			\$22		#VALUE!
2512	IN-STATE PER DIEM		\$1,875		#VALUE!

 rand Board; Brar	
0540	

		φ3,034,009	50.5	#VALUE!
	· • •	57.4 \$3,694,609	56.9	#VALUE!
	ditures for Operating Expenses	\$446,591		#VALU
Roll Forwards				
Transfers	res Denoted in Object Codes	\$446,591	┟──┟	#VALUE!
Total Expanditu	 uras Danatad in Object Codes	¢AAG EQA	ł	#\/^!!!='
6230	MOTOR VEHICLES	\$73,164		#VALUE!
6224		\$0		#VALUE!
6220	OFFICE FURNITURE & EQUIPMENT	\$0		#VALUE!
210	ADP EQUIPMENT	\$0		#VALUE!
240	EMPLOYEE MOVING EXPENSES	\$0		#VALUE!
220	REGISTRATION FEES	\$895		#VALUE!
200	PURCHASE DISCOUNTS	\$0		#VALUE!
180	OFFICIAL FUNCTIONS	\$1,069		#VALUE!
170	MISCELLANEOUS FEES AND FINES	\$3,465		#VALUE!
140	DUES & MEMBERSHIPS	\$605		#VALUE!
111	PRIZES/AWARDS	\$122		#VALUE!
110	AWARDS, JUDGEMENTS, LOSSES	\$0		#VALUE!
970	NATURAL GAS	\$0		#VALUE!
3950	GASOLINE	\$187,664		#VALUE!
940	ELECTRICITY	\$0		#VALUE!
143	NON-CAPITALIZED OTHER	\$633	┟──╁	#VALUE!
140	NON-CAPITALIZED EQUIPMENT	\$0	<u>├</u>	#VALUE!
128		\$173	├	#VALUE!
126	ROAD MAINT. MATERIALS	\$0 \$0	┞──┼	#VALUE!
126	REPAIR & MAINTENANCE SUPPLIES	\$150	┞──┼	#VALUE!
123	PRINTING/COPY SUPPLIES	\$20,135 \$150	┟──┼	#VALUE!
123	POSTAGE EXPENSES	\$26,135	├	#VALUE!
122	PHOTOGRAPHY EXPENSES	<u>\$13,264</u> \$4		#VALUE!
5120 5121	OFFICE & SUPPLIES	\$126 \$13,284	├──-┼	#VALUE!
116	BOOKS & PERIODICALS	\$0	├	#VALUE! #VALUE!
115	DATA PROCESSING SUPPLIES PURCHASED SOFTWARE	\$93	├	#VALUE!
112		\$14,183	├	#VALUE!
111	AGRICULTURAL SUPPLIES	\$0	┟──┼	#VALUE!
820		\$0	┟──┼	#VALUE!
810		\$0		#VALUE!
681	PHOTOCOPY REIMBURSEMENT	\$0	 	#VALUE!
690		\$0	┝──┤	#VALUE!
2680	PRINTING/REPRODUCTION SERVICES	\$51,126		#VALUE!
2631	OUTSIDE TELEPHONE	\$14,542		#VALUE!
2630	COMMUNICATIONS/TELEPHONE/FAX	\$2,207		#VALUE!
2612	OTHER MARKETING	\$0		#VALUE!
2611	PUBLIC RELATIONS	\$500		#VALUE!
2610	ADVERTISING	\$3,638		#VALUE!
2542	OUT OF STATE NON EMP PER DIEM	\$0		#VALUE!
2533	OUT OF STATE PERSONAL VEHICLE REIMB.	\$0		#VALUE!
2532	OUT-OF-STATE PER DIEM	\$1,828		#VALUE!
2531	OUT-OF-STATE COMMERCIAL CARRIER FARE			#VALUE!
2523	IN-STATE-TRAVEL NON-EMPL PERS VEH	\$1,335		#VALUE!
2522	IN-STATE TRAVEL NON-EMPL PER DIEM	\$1,616		#VALUE!
521	IN-STATE TRAVEL NON-EMPL COM CARRIER	\$0		#VALUE!

(4) Brand Board; Brand Inspection

Amount Under/(Over) Expended	8.9	\$18,486	9.4	#VALUE!
The Brand Inspection Line reverted FTE and as such reverted sp	pending at	uthority.		
Approved Adjustments to FY 2008-09 Appropriation	FTE	Total Funds	FTE	Total Funds
Removal of all POTS transfers and Roll-forwards	N/A	(\$75,000)	N/A	(\$220,000)
Salary Survey Allocation (100%)	N/A	\$98,811	N/A	\$86,914
Performance-based Pay Allocation (80%)	N/A	\$33,770	N/A	\$27,260
Removal of one-time funding Brand Truck DI	N/A	(\$148,993)	N/A	\$0
Removal of one-time funding Brand Book	0	(\$42,141)		
Decision Item #1 Operating Increase	0.0	\$608	0.0	\$0
Decision Item #6 Brand Trucks	0.0	\$140,000	0.0	\$0
Decision Item #_2Fuel Increases	0.0		0.0	\$55,797
Joint Budget Committee Action for _1.8% reduction	0.0		0.0	(\$60,559)
Joint Budget Committee Action for _1% reduction	0.0	(\$31,221)	0.0	
Total Change		(\$24,166)		(\$110,588)
New Fiscal Year Appropriation	66.3	\$3,688,929	66.3	\$3,798,341

(4) Brand Board; Alternative Livestock

			FY 2007-08		FY 2008-09
Position Code	Position Type	FTE	Expenditures	FTE	Expenditures
		0.0		0.0	\$0
	REGULAR FULL TIME WAGE	0.0	\$10,222	0.0	#VALUE!
		0.0		0.0	\$0
		0.0		0.0	\$0
		0.0		0.0	\$0
		0.0		0.0	\$0
Total Full and Par	t-time Employee Expenditures	0.0	\$10,222	0.0	#VALUE!
PERA Contribution	IS	N/A	\$1,186	N/A	#VALUE!
Medicare		N/A		N/A	\$C
State Temporary E	mployees	N/A		N/A	\$C
Sick and Annual Le	eave Payouts	N/A		N/A	\$C
Contract Services	(due to vacancy savings)	N/A		N/A	\$C
Contract Services	(budgeted - not due to vacancy savings)	N/A		N/A	\$C
Unemployment Ins	urance	N/A		N/A	\$C
	s (specify as necessary)	N/A		N/A	\$C
	Contract, and Other Expenditures	0.0	\$1,186	0.0	#VALUE!
	s (excluding Salary Survey and Performance-	N/A		N/A	\$C
Roll Forwards for F		N/A		N/A	\$C
Subtotal Expendit	tures for Personal Services	0.0	\$11,408	0.0	#VALUE!
			· · ·		
Object Code	Object Code Description		FY 08 Exp		FY 09 Exp
	· · · ·		•		
2240	VEHICLE MAINTENANCE & REPAIRS				#VALUE!
2512	IN-STATE PER DIEM				#VALUE!
2513	IN-STATE PERS VEHICLE REIMBURSEMEN	Т	\$1,401		#VALUE!
2522	IN-STATE TRAVEL NON-EMPL PER DIEM		\$438		#VALUE!
2523	IN-STATE-TRAVEL NON-EMPL PERS VEH		\$658		#VALUE!
2532	OUT OF STATE TRAVEL EXPENSE				#VALUE!
2630	TELECOMMUNICATIONS				#VALUE!
2631	OUTSIDE TELEPHONE		\$250		#VALUE!
2681	PHOTOCOPIES				#VALUE!
2810	FREIGHT				#VALUE!
2690	LEGAL SERVICES				#VALUE!
3110	OTHER SUPPLIES				#VALUE!
3111	AGRICULTURE SUPPLIES				#VALUE!
3112	AUTO SUPPLIES				#VALUE!
3121	OFFICE SUPPLIES		\$100		#VALUE!
3123	POSTAGE		\$300		#VALUE!
3128	NON-CAPITALIZED EQUIPMENT		+000		#VALUE!
3143	NON-CAPITALIZED OTHER				#VALUE!
3950	GASOLINE				#VALUE!
4170	MISC FEE				#VALUE!
4180	OFFICIAL FUNCTION				#VALUE!
					#VALUE: \$0
Total Expenditure	es Denoted in Object Codes		\$3,147		#VALUE!
Transfers			\$0		\$0

(4) Brand Board; Alternative Livestock

Subtotal Expenditures for Operating Expenses		\$3,147		#VALUE!
Total FTE and Expenditures for Line Item	0.0	\$14,555	0.0	#VALUE!
Total Spending Authority for Line Item	0.0	\$95,662	0.0	\$95,662
Amount Under/(Over) Expended	0.0	\$81,107	0.0	#VALUE!
There has been a downturn in the elk farm industry and a over the last few years, and as such has reduced revenu			ducec	l license fees

Approved Adjustments	FTE	FY 08	FTE	FY 09
Removal of all POTS transfers and Roll-forwards	N/A	\$0	N/A	\$0
Salary Survey Allocation (100%)	N/A	\$0	N/A	\$0
Performance-based Pay Allocation (80%)	N/A	\$0	N/A	\$0
Removal of one-time funding	N/A	\$0	N/A	\$0
Annualization of	0.0	\$0	0.0	\$0
Decision Item #	0.0	\$0	0.0	\$0
Joint Budget Committee Action for	0.0	\$0	0.0	\$0
Total Change	0.0	\$0	0.0	\$0
New Appropriation	0.0	\$95,662	0.0	\$95,662

(5) Special Purpose; Wine Promotion Board

			FY 2007-08		FY 2008-09
Position Code	Position Type	FTE	Expenditures	FTE	Expenditures
		0.0	\$0	0.0	\$0
H6G5XX	GEN PROF V	1.0	\$85,416	1.0	#VALUE!
		0.0	\$0	0.0	\$0
Total Full and Pa	art-time Employee Expenditures	1.0	\$85,416	1.0	#VALUE!
PERA Contributio		N/A	\$8,015	N/A	#VALUE!
Medicare		N/A	\$1,145	N/A	#VALUE!
PART-TIME/ REG	GULAR	N/A	\$2,745	N/A	#VALUE!
PART-TIME/ TEM	IPORARY	N/A	\$0	N/A	#VALUE!
PURCHASED SE	RVICES	N/A		N/A	#VALUE!
CONTRACTUAL	SERVICES	N/A	\$67,640	N/A	#VALUE!
PURCHASE OF S	SERVICES OTHER ST. AGENCY	N/A	\$196,597	N/A	#VALUE!
OTHER RETIREN	MENT PLANS STATE SHARE	N/A	\$0	N/A	#VALUE!
EMP CASH INCE	NTIVE	N/A	\$0	N/A	#VALUE!
NON-BASE BUIL	DING PERF	N/A	\$0	N/A	#VALUE!
DOAG TO DPA C		N/A	\$0	N/A	#VALUE!
	(budgeted - not due to vacancy savings)	N/A	\$0	N/A	\$0
Unemployment In		N/A	\$0	N/A	\$0
	es (specify as necessary)	N/A	\$0	N/A	\$0
	, Contract, and Other Expenditures	0.0	\$276,142	0.0	#VALUE!
POTS Expenditur	es (excluding Salary Survey and Performance-	N/A	\$0	N/A	\$0
HEALTH/LIFE/DE		N/A	\$8,543	N/A	#VALUE!
SAED		N/A	\$193	N/A	#VALUE!
SHORT TERM DI	SABILITY	N/A	\$111	N/A	#VALUE!
AED		N/A	\$944	N/A	#VALUE!
			4 • • •		
Roll Forwards for	Personal Services	N/A	¢0,	N/A	ድር
Subtotal Expenditures for Personal Services		IN/A	20	IN/A	
		1.0	\$0 \$371,340	1.0	\$0 #VALUE!
Subtotal Expend	litures for Personal Services	1.0	\$371,340	1.0	#VALUE!
Subtotal Expend	litures for Personal Services Object Code Description	1.0	\$371,340 FY 08 Exp	1.0	#VALUE! FY 09 Exp
Subtotal Expend Object Code 2231	Itures for Personal Services Object Code Description ADP EQUIP MAINTNENACE & REPAIRS	1.0	\$371,340 FY 08 Exp \$110	1.0	#VALUE! FY 09 Exp #VALUE!
Subtotal Expend Object Code 2231 2240	Itures for Personal Services Object Code Description ADP EQUIP MAINTNENACE & REPAIRS MAINT. AND REPAIR, VEHICLE	1.0	\$371,340 FY 08 Exp \$110 \$0	1.0	#VALUE! FY 09 Exp #VALUE! #VALUE!
Object Code 2231 2240 2251	Itures for Personal Services Object Code Description ADP EQUIP MAINTNENACE & REPAIRS MAINT. AND REPAIR, VEHICLE RENTAL LEASED FLEET MGT	1.0	\$371,340 FY 08 Exp \$110 \$0 \$0	1.0	#VALUE! FY 09 Exp #VALUE! #VALUE! #VALUE!
Subtotal Expend Object Code 2231 2240 2251 2252	Itures for Personal Services Object Code Description ADP EQUIP MAINTNENACE & REPAIRS MAINT. AND REPAIR, VEHICLE RENTAL LEASED FLEET MGT RENTAL/MOTOR POOL MILEAGE CHARGE	1.0	\$371,340 FY 08 Exp \$110 \$0 \$0 \$2,738	1.0	#VALUE! FY 09 Exp #VALUE! #VALUE! #VALUE! #VALUE!
Subtotal Expend Object Code 2231 2240 2251 2252 2253	Itures for Personal Services Object Code Description ADP EQUIP MAINTNENACE & REPAIRS MAINT. AND REPAIR, VEHICLE RENTAL LEASED FLEET MGT RENTAL/MOTOR POOL MILEAGE CHARGE RENTAL OF EQUIPMENT	1.0	\$371,340 FY 08 Exp \$110 \$0 \$0 \$2,738 \$0	1.0	#VALUE! FY 09 Exp #VALUE! #VALUE! #VALUE! #VALUE! #VALUE!
Subtotal Expend Object Code 2231 2240 2251 2252 2253 2254	Itures for Personal Services Object Code Description ADP EQUIP MAINTNENACE & REPAIRS MAINT. AND REPAIR, VEHICLE RENTAL LEASED FLEET MGT RENTAL/MOTOR POOL MILEAGE CHARGE RENTAL OF EQUIPMENT RENTAL OF MOTOR VEHICLES	1.0	\$371,340 FY 08 Exp \$110 \$0 \$0 \$2,738 \$0 \$0 \$0	1.0	#VALUE! FY 09 Exp #VALUE! #VALUE! #VALUE! #VALUE! #VALUE! #VALUE!
Subtotal Expend Object Code 2231 2240 2251 2252 2253 2254 2255	Itures for Personal Services Object Code Description ADP EQUIP MAINTNENACE & REPAIRS MAINT. AND REPAIR, VEHICLE RENTAL LEASED FLEET MGT RENTAL/MOTOR POOL MILEAGE CHARGE RENTAL OF EQUIPMENT RENTAL OF MOTOR VEHICLES RENTAL OF BUILDINGS	1.0	\$371,340 FY 08 Exp \$110 \$0 \$0 \$2,738 \$0 \$0 \$0 \$1,830	1.0	#VALUE! FY 09 Exp #VALUE! #VALUE! #VALUE! #VALUE! #VALUE! #VALUE! #VALUE!
Subtotal Expend Object Code 2231 2240 2251 2252 2253 2254 2255 2259	Itures for Personal Services Object Code Description ADP EQUIP MAINTNENACE & REPAIRS MAINT. AND REPAIR, VEHICLE RENTAL LEASED FLEET MGT RENTAL/MOTOR POOL MILEAGE CHARGE RENTAL OF EQUIPMENT RENTAL OF MOTOR VEHICLES RENTAL OF BUILDINGS PARKING REIMBURSMENT	1.0	\$371,340 FY 08 Exp \$110 \$0 \$0 \$2,738 \$0 \$0 \$1,830 \$277	1.0	#VALUE! FY 09 Exp #VALUE! #VALUE! #VALUE! #VALUE! #VALUE! #VALUE! #VALUE! #VALUE!
Subtotal Expend Object Code 2231 2240 2251 2252 2253 2253 2254 2255 2259 2511	Itures for Personal Services Object Code Description ADP EQUIP MAINTNENACE & REPAIRS MAINT. AND REPAIR, VEHICLE RENTAL LEASED FLEET MGT RENTAL/MOTOR POOL MILEAGE CHARGE RENTAL OF EQUIPMENT RENTAL OF MOTOR VEHICLES RENTAL OF BUILDINGS PARKING REIMBURSMENT IN-STATE COMMERCIAL CARRIER FARE	1.0	\$371,340 FY 08 Exp \$110 \$0 \$0 \$2,738 \$0 \$0 \$1,830 \$277 \$0	1.0	#VALUE! FY 09 Exp #VALUE! #VALUE! #VALUE! #VALUE! #VALUE! #VALUE! #VALUE! #VALUE! #VALUE!
Subtotal Expend Object Code 2231 2240 2251 2252 2253 2253 2254 2255 2259 2511 2512	Itures for Personal Services Object Code Description ADP EQUIP MAINTNENACE & REPAIRS MAINT. AND REPAIR, VEHICLE RENTAL LEASED FLEET MGT RENTAL OF EQUIPMENT RENTAL OF MOTOR VEHICLES RENTAL OF BUILDINGS PARKING REIMBURSMENT IN-STATE COMMERCIAL CARRIER FARE		\$371,340 FY 08 Exp \$110 \$0 \$0 \$2,738 \$0 \$2,738 \$0 \$1,830 \$277 \$0 \$610	1.0	#VALUE! FY 09 Exp #VALUE! #VALUE! #VALUE! #VALUE! #VALUE! #VALUE! #VALUE! #VALUE! #VALUE! #VALUE!
Subtotal Expend Object Code 2231 2240 2251 2252 2253 2254 2255 2259 2511 2512 2512 2513	Itures for Personal Services Object Code Description ADP EQUIP MAINTNENACE & REPAIRS MAINT. AND REPAIR, VEHICLE RENTAL LEASED FLEET MGT RENTAL OF EQUIPMENT RENTAL OF MOTOR VEHICLES RENTAL OF BUILDINGS PARKING REIMBURSMENT IN-STATE PER DIEM IN-STATE PERS VEHICLE REIMBURSEMEN		\$371,340 FY 08 Exp \$110 \$0 \$0 \$2,738 \$0 \$2,738 \$0 \$1,830 \$277 \$0 \$610 \$29	1.0	#VALUE! FY 09 Exp #VALUE! #VALUE! #VALUE! #VALUE! #VALUE! #VALUE! #VALUE! #VALUE! #VALUE! #VALUE! #VALUE!
Subtotal Expend Object Code 2231 2240 2251 2252 2253 2254 2255 2259 2511 2512 2512 2513 2514	Itures for Personal Services Object Code Description ADP EQUIP MAINTNENACE & REPAIRS MAINT. AND REPAIR, VEHICLE RENTAL LEASED FLEET MGT RENTAL OF EQUIPMENT RENTAL OF MOTOR VEHICLES RENTAL OF BUILDINGS PARKING REIMBURSMENT IN-STATE COMMERCIAL CARRIER FARE IN-STATE PER DIEM STATE-OWNED AIRCRAFT		\$371,340 FY 08 Exp \$110 \$0 \$0 \$2,738 \$0 \$2,738 \$0 \$1,830 \$277 \$0 \$610 \$29 \$0	1.0	#VALUE! FY 09 Exp #VALUE! #VALUE! #VALUE! #VALUE! #VALUE! #VALUE! #VALUE! #VALUE! #VALUE! #VALUE! #VALUE! #VALUE!
Subtotal Expend Object Code 2231 2240 2251 2252 2253 2254 2255 2259 2511 2512 2512 2513 2514 2514 2521	Itures for Personal Services Object Code Description ADP EQUIP MAINTNENACE & REPAIRS MAINT. AND REPAIR, VEHICLE RENTAL LEASED FLEET MGT RENTAL/MOTOR POOL MILEAGE CHARGE RENTAL OF EQUIPMENT RENTAL OF MOTOR VEHICLES RENTAL OF BUILDINGS PARKING REIMBURSMENT IN-STATE COMMERCIAL CARRIER FARE IN-STATE PER DIEM IN-STATE PERS VEHICLE REIMBURSEMEN STATE-OWNED AIRCRAFT IN-STATE TRAVEL/NON-EMPL COMM CAR		\$371,340 FY 08 Exp \$110 \$0 \$0 \$2,738 \$0 \$2,738 \$0 \$0 \$1,830 \$277 \$0 \$1,830 \$277 \$0 \$610 \$29 \$0 \$0 \$2,592	1.0	#VALUE! FY 09 Exp #VALUE! #VALUE! #VALUE! #VALUE! #VALUE! #VALUE! #VALUE! #VALUE! #VALUE! #VALUE! #VALUE! #VALUE! #VALUE!
Subtotal Expend Object Code 2231 2240 2251 2252 2253 2254 2255 2259 2511 2512 2513 2514 2514 2521 2522	Itures for Personal Services Object Code Description ADP EQUIP MAINTNENACE & REPAIRS MAINT. AND REPAIR, VEHICLE RENTAL LEASED FLEET MGT RENTAL OF EQUIPMENT RENTAL OF MOTOR VEHICLES RENTAL OF BUILDINGS PARKING REIMBURSMENT IN-STATE PER DIEM IN-STATE PERS VEHICLE REIMBURSEMEN STATE-OWNED AIRCRAFT IN-STATE TRAVEL/NON-EMPL COMM CAR IN-STATE TRAVEL/NON-EMPL PER DIEM		\$371,340 FY 08 Exp \$110 \$0 \$0 \$2,738 \$0 \$2,738 \$0 \$1,830 \$277 \$0 \$1,830 \$277 \$0 \$610 \$29 \$0 \$2,592 \$12,310	1.0	#VALUE! FY 09 Exp #VALUE! #VALUE! #VALUE! #VALUE! #VALUE! #VALUE! #VALUE! #VALUE! #VALUE! #VALUE! #VALUE! #VALUE! #VALUE! #VALUE!
Subtotal Expend Object Code 2231 2240 2251 2252 2253 2254 2255 2259 2511 2512 2512 2513 2514 2521 2522 2523	Itures for Personal Services Object Code Description ADP EQUIP MAINTNENACE & REPAIRS MAINT. AND REPAIR, VEHICLE RENTAL LEASED FLEET MGT RENTAL OF EQUIPMENT RENTAL OF BUILDINGS PARKING REIMBURSMENT IN-STATE PER DIEM IN-STATE PERS VEHICLE REIMBURSEMEN STATE-OWNED AIRCRAFT IN-STATE TRAVEL/NON-EMPL COMM CAR IN-STATE TRAVEL/NON-EMPL PER DIEM IN-STATE TRAVEL/NON-EMPL PERS VEH		\$371,340 FY 08 Exp \$110 \$0 \$0 \$2,738 \$0 \$0 \$2,738 \$0 \$2,592 \$12,310 \$6,295	1.0	#VALUE! FY 09 Exp #VALUE! #VALUE! #VALUE! #VALUE! #VALUE! #VALUE! #VALUE! #VALUE! #VALUE! #VALUE! #VALUE! #VALUE! #VALUE! #VALUE!
Subtotal Expend Object Code 2231 2240 2251 2252 2253 2254 2255 2259 2511 2512 2512 2513 2514 2521 2522 2523 2523 2531	Itures for Personal Services Object Code Description ADP EQUIP MAINTNENACE & REPAIRS MAINT. AND REPAIR, VEHICLE RENTAL LEASED FLEET MGT RENTAL OF EQUIPMENT RENTAL OF BUILDINGS PARKING REIMBURSMENT IN-STATE PER DIEM IN-STATE TRAVEL/NON-EMPL COMM CAR IN-STATE TRAVEL/NON-EMPL PER DIEM IN-STATE TRAVEL/NON-EMPL PERS VEH OUT-STATE COMMERCIAL CARRIER FARE		\$371,340 FY 08 Exp \$110 \$0 \$0 \$2,738 \$0 \$2,738 \$0 \$2,738 \$0 \$2,738 \$0 \$1,830 \$277 \$0 \$610 \$29 \$0 \$610 \$29 \$0 \$2,592 \$12,310 \$6,295 \$852	1.0	#VALUE! FY 09 Exp #VALUE! #VALUE! #VALUE! #VALUE! #VALUE! #VALUE! #VALUE! #VALUE! #VALUE! #VALUE! #VALUE! #VALUE! #VALUE! #VALUE! #VALUE!
Subtotal Expend Object Code 2231 2240 2251 2252 2253 2254 2255 2259 2511 2512 2512 2513 2514 2521 2521 2522 2523 2531 2531 2532	Itures for Personal Services Object Code Description ADP EQUIP MAINTNENACE & REPAIRS MAINT. AND REPAIR, VEHICLE RENTAL LEASED FLEET MGT RENTAL OF EQUIPMENT RENTAL OF EQUIPMENT RENTAL OF BUILDINGS PARKING REIMBURSMENT IN-STATE COMMERCIAL CARRIER FARE IN-STATE PER DIEM IN-STATE TRAVEL/NON-EMPL COMM CAR IN-STATE TRAVEL/NON-EMPL PER DIEM IN-STATE TRAVEL/NON-EMPL PERS VEH OUT-STATE COMMERCIAL CARRIER FARE OUT OF STATE TRAVEL EXPENSE	T	\$371,340 FY 08 Exp \$110 \$0 \$0 \$2,738 \$0 \$2,738 \$0 \$1,830 \$277 \$0 \$1,830 \$277 \$0 \$610 \$29 \$610 \$29 \$0 \$2,592 \$12,310 \$6,295 \$852 \$3,646	1.0	#VALUE! FY 09 Exp #VALUE! #VALUE! #VALUE! #VALUE! #VALUE! #VALUE! #VALUE! #VALUE! #VALUE! #VALUE! #VALUE! #VALUE! #VALUE! #VALUE! #VALUE! #VALUE! #VALUE!
Subtotal Expend Object Code 2231 2240 2251 2252 2253 2254 2255 2259 2511 2512 2512 2513 2514 2521 2522 2523 2523 2531 2532 2533	Itures for Personal Services Object Code Description ADP EQUIP MAINTNENACE & REPAIRS MAINT. AND REPAIR, VEHICLE RENTAL LEASED FLEET MGT RENTAL OF EQUIPMENT RENTAL OF EQUIPMENT RENTAL OF BUILDINGS PARKING REIMBURSMENT IN-STATE COMMERCIAL CARRIER FARE IN-STATE PER DIEM IN-STATE TRAVEL/NON-EMPL COMM CAR IN-STATE TRAVEL/NON-EMPL PER DIEM IN-STATE TRAVEL/NON-EMPL PERS VEH OUT-STATE COMMERCIAL CARRIER FARE IN-STATE TRAVEL/NON-EMPL PERS VEH OUT-STATE TRAVEL/NON-EMPL PERS VEH OUT OF STATE TRAVEL EXPENSE OUT OF STATE TRAVEL, NON EMP PERS V	T	\$371,340 FY 08 Exp \$110 \$0 \$0 \$0 \$2,738 \$0 \$2,738 \$0 \$1,830 \$277 \$0 \$1,830 \$277 \$0 \$610 \$29 \$0 \$610 \$29 \$0 \$2,592 \$12,310 \$6,295 \$852 \$3,646 \$0	1.0	#VALUE! FY 09 Exp #VALUE! #VALUE! #VALUE! #VALUE! #VALUE! #VALUE! #VALUE! #VALUE! #VALUE! #VALUE! #VALUE! #VALUE! #VALUE! #VALUE! #VALUE! #VALUE! #VALUE! #VALUE!
Subtotal Expend Object Code 2231 2240 2251 2252 2253 2254 2255 2259 2511 2512 2513 2514 2522 2523 2531 2532 2533 2541	Itures for Personal Services Object Code Description ADP EQUIP MAINTNENACE & REPAIRS MAINT. AND REPAIR, VEHICLE RENTAL LEASED FLEET MGT RENTAL OF EQUIPMENT RENTAL OF BUILDINGS PARKING REIMBURSMENT IN-STATE COMMERCIAL CARRIER FARE IN-STATE PERS VEHICLE REIMBURSEMEN STATE-OWNED AIRCRAFT IN-STATE TRAVEL/NON-EMPL COMM CAR IN-STATE TRAVEL/NON-EMPL PER DIEM IN-STATE TRAVEL/NON-EMPL PERS VEH OUT-STATE COMMERCIAL CARRIER FARE OUT OF STATE TRAVEL, NON EMPL PERS VEH OUT OF STATE TRAVEL, NON EMPL PERS VEH OUT OF STATE TRAVEL, NON EMPL PERS VEH OUT OF STATE TRAVEL, NON EMPL PERS V OUT OF STATE TRAVEL, NON EMPL PERS V	T EHICL	\$371,340 FY 08 Exp \$110 \$0 \$0 \$2,738 \$0 \$2,738 \$0 \$1,830 \$2,77 \$0 \$1,830 \$277 \$0 \$610 \$29 \$610 \$229 \$0 \$2,592 \$12,310 \$6,295 \$852 \$852 \$3,646 \$0 \$1,024	1.0	#VALUE! FY 09 Exp #VALUE! #VALUE! #VALUE! #VALUE! #VALUE! #VALUE! #VALUE! #VALUE! #VALUE! #VALUE! #VALUE! #VALUE! #VALUE! #VALUE! #VALUE! #VALUE! #VALUE! #VALUE!
Subtotal Expend Object Code 2231 2240 2251 2252 2253 2254 2255 2259 2511 2512 2512 2513 2514 2521 2522 2523 2531 2532 2533 2533 2533	Itures for Personal Services Object Code Description ADP EQUIP MAINTNENACE & REPAIRS MAINT. AND REPAIR, VEHICLE RENTAL LEASED FLEET MGT RENTAL OF EQUIPMENT RENTAL OF BUILDINGS PARKING REIMBURSMENT IN-STATE COMMERCIAL CARRIER FARE IN-STATE PER DIEM IN-STATE TRAVEL/NON-EMPL COMM CAR IN-STATE TRAVEL/NON-EMPL PER DIEM IN-STATE TRAVEL/NON-EMPL PERS VEH OUT-STATE COMMERCIAL CARRIER FARE OUT OF STATE TRAVEL/NON-EMPL PERS VEH OUT OF STATE TRAVEL/NON-EMPL PERS VEH OUT OF STATE TRAVEL, NON EMP PERS VEH OUT OF STATE TRAVEL, NON EMP PERS V OUT OF STATE TRAVEL, BOARD MEMBER OUT OF STATE TRAVEL, BOARD MEMBER	T EHICL R	\$371,340 FY 08 Exp \$110 \$0 \$0 \$2,738 \$0 \$2,738 \$0 \$2,738 \$0 \$2,738 \$0 \$1,830 \$277 \$0 \$610 \$29 \$0 \$610 \$229 \$0 \$610 \$229 \$0 \$610 \$229 \$0 \$610 \$229 \$0 \$610 \$229 \$0 \$610 \$229 \$0 \$2,592 \$12,310 \$6,295 \$852 \$852 \$3,646 \$0 \$0 \$1,024 \$277	1.0	#VALUE! FY 09 Exp #VALUE! #VALUE! #VALUE! #VALUE! #VALUE! #VALUE! #VALUE! #VALUE! #VALUE! #VALUE! #VALUE! #VALUE! #VALUE! #VALUE! #VALUE! #VALUE! #VALUE! #VALUE! #VALUE!
Subtotal Expend Object Code 2231 2240 2251 2252 2253 2254 2255 2259 2511 2512 2513 2514 2522 2523 2531 2532 2533 2541	Itures for Personal Services Object Code Description ADP EQUIP MAINTNENACE & REPAIRS MAINT. AND REPAIR, VEHICLE RENTAL LEASED FLEET MGT RENTAL OF EQUIPMENT RENTAL OF BUILDINGS PARKING REIMBURSMENT IN-STATE COMMERCIAL CARRIER FARE IN-STATE PERS VEHICLE REIMBURSEMEN STATE-OWNED AIRCRAFT IN-STATE TRAVEL/NON-EMPL COMM CAR IN-STATE TRAVEL/NON-EMPL PER DIEM IN-STATE TRAVEL/NON-EMPL PERS VEH OUT-STATE COMMERCIAL CARRIER FARE OUT OF STATE TRAVEL, NON EMPL PERS VEH OUT OF STATE TRAVEL, NON EMPL PERS VEH OUT OF STATE TRAVEL, NON EMPL PERS VEH OUT OF STATE TRAVEL, NON EMPL PERS V OUT OF STATE TRAVEL, NON EMPL PERS V	T EHICL R	\$371,340 FY 08 Exp \$110 \$0 \$0 \$2,738 \$0 \$2,738 \$0 \$1,830 \$2,77 \$0 \$1,830 \$277 \$0 \$610 \$29 \$610 \$229 \$0 \$2,592 \$12,310 \$6,295 \$852 \$852 \$3,646 \$0 \$1,024	1.0	#VALUE! FY 09 Exp #VALUE! #VALUE! #VALUE! #VALUE! #VALUE! #VALUE! #VALUE! #VALUE! #VALUE! #VALUE! #VALUE! #VALUE! #VALUE! #VALUE! #VALUE! #VALUE! #VALUE! #VALUE!

Amount Un	der/(Over) Expended	0.0	\$0	0.5	#VALUE!
otal Spend	ling Authority for Line Item	1.0	\$575,281	1.5	\$584,77
otal FTE a	nd Expenditures for Line Item	1.0	\$575,281	1.0	#VALUE!
Subtotal Ex	penditures for Operating Expenses		\$203,941		#VALUE!
	ds for Operating Expenses		\$0		\$
ransfers	de fan Oneneting Frances -		\$0		\$
	ditures Denoted in Object Codes		\$203,941		#VALUE
5220	OFFICE FURNITURE & EQUIPMENT		\$0		#VALUE!
5210	ADP EQUIPMENT		\$0		#VALUE!
220	REGISTRATION FEES		\$781		#VALUE
180	OFFICIAL FUNCTIONS		\$20,074		#VALUE
170	MISCELLANEOUS FEES		\$24		#VALUE
140	DUES & MEMBERSHIPS		\$555		#VALUE
111	PRIZES/AWARDS		\$6,870		#VALUE
110	JUDGEMENTS/LOSSES		\$190		#VALUE
950	GASOLINE		\$190		#VALUE
3140 3143	NON-CAPITALIZED IT PC		\$0 \$16		#VALUE
3132 3140	NON-CAPITALIZED FORM		\$0 \$0		#VALUE
3120 3132	NON-CAPITALIZED EQUIPMENT		\$133 \$0		#VALUE
126 128	NON-CAPITALIZED EQUIPMENT		\$133		#VALUE
123 126	BUILDING SUPPLIES		\$3,889		#VALUE
3122 3123	POSTAGE EXPENSES		\$0		#VALUE #VALUE
8121 8122	OFFICE & SUPPLIES PHOTOGRAPHY EXPENSES		\$1,657 \$0		#VALUE #VALUE
120			\$27 \$1 657		#VALUE
3117 120			\$45		#VALUE
<u>116</u>			\$109		#VALUE
<u>115</u>			\$130		#VALUE
8111	AGRICULTURAL SUPPLIES		\$0		#VALUE
8110			\$0		#VALUE
820	OTHER PURCHASED SERVICES		\$3,105		#VALUE
2810	FREIGHT		\$54		#VALUE
2690	LEGAL		\$0		#VALUE
680	PRINTING/REPRODUCTION SERVICES		\$30,863		#VALUE
2641	OTHER ADP BILLING		\$4,380		#VALUE
2640	COMPUTER SVS - PURCH SVS		\$192		#VALUE
2631	OUTSIDE TELEPHONE		\$2,411		#VALUE
630	COMMUNICATIONS/TELEPHONE/FAX		\$1,171		#VALUE
2612	OTHER MARKETING		\$0		#VALUE

(5) S	pecial Pur	pose; Win	e Promotion	Board
	0044			

Approved Adjustments	FTE	Total Funds	FTE	Total Funds
Removal of all POTS transfers and Roll-forwards	N/A	(\$127,936)	N/A	(\$117,448)
Salary Survey Allocation (100%)	N/A	\$2,562	N/A	\$3,913
Performance-based Pay Allocation (80%)	N/A	\$878	N/A	\$926
Removal of one-time funding Continuously Appropriated	N/A	\$0	N/A	\$0
Decision Item #5	0.5	\$20,179	0.0	\$0
Decision Item # DPA Postage	0.0		0.0	\$152

(5) Special Purpose; Wine Promotion Board

Decision Item #_1	0.5	\$1,400	0.0	\$0
Joint Budget Committee Action for		(\$5,038)	0.0	\$0
FY 2009-10 Appropriation	1.5	\$467,326	1.5	\$472,317

(5) Special Purpose; Vaccine and Services Fund

Special Purpose; Va	accine and Services Fund				
			FY 2007-08		FY 2008-09
Object Code	Object Code Description	FTE	Expenditures	FTE	Expenditures
1121	PART-TIME TEMPORARY	NA	\$0	NA	#VALUE!
1910	PURCHASED SERVICE TEMP	NA	\$3,328	NA	#VALUE!
1920	PURCHASED SERVICE PROFESSIONAL	NA	\$0	NA	#VALUE!
1940	PURCHASED SERVICE MEDICAL	NA	\$0	NA	#VALUE!
2110	WATER/SEWAGE	NA	\$0	NA	#VALUE!
2160	CONTRACTED CUSTODIAL	NA	\$357	NA	#VALUE!
2170	WASTE DISPOSAL SERVICES	NA	\$450	NA	#VALUE!
2220	BLDG MAINTENANCE & REPAIRS	NA	\$0	NA	#VALUE!
2230	EQUIPMENT MAINTENANCE & REPAIRS	NA	\$14,126	NA	#VALUE!
2231	ADP EQUIP MAIT	NA	\$0	NA	#VALUE!
2240	VEHICLE MAINT/REPAIR	NA	\$0	NA	#VALUE!
2252	RENTAL/MOTOR POOL MILEAGE	NA		NA	#VALUE!
2253	RENTAL ADP EQUIP	NA	\$716	NA	#VALUE!
2255	RENTAL BLDG	NA	\$0	NA	#VALUE!
2259	PARKING REIMB	NA	\$13	NA	#VALUE!
2312	CONST CONS S	NA		NA	#VALUE!
2512	IN-STATE PER DIEM	NA	\$526	NA	#VALUE!
2513	IN-STATE PERS VEH REIMB	NA	\$996	NA	#VALUE!
2531	OUT-OF-STATE COMMERCIAL CARRIER	NA	\$1,863	NA	#VALUE!
2532	OUT-OF-STATE PER DIEM	NA	\$523	NA	#VALUE!
2610	ADVERTISING	NA	\$0	NA	#VALUE!
2630	COMMUNICATIONS/TELEPHONE/FAX	NA	\$101	NA	#VALUE!
2631	OUTSIDE TELEPHONE	NA	\$1,683	NA	#VALUE!
2641	OTHER ADP PURCH SERVICE	NA	\$0	NA	#VALUE!
2680	PRINTING/REPRODUCTION SERVICES	NA	\$7,323	NA	#VALUE!
2710	PURCHASED MEDICAL SERVICES	NA	\$148	NA	#VALUE!
2810	FREIGHT	NA	\$0	NA	#VALUE!
2820	OTHER PURCHASED SERVICES	NA	\$3,702	NA	#VALUE!
3110	OTHER SUPPLIES	NA	\$0	NA	#VALUE!
3111	AGRICULTURAL SUPPLIES	NA	\$3,605	NA	#VALUE!
3112	EXPENDABLE TOOLS	NA	\$0	NA	#VALUE!
3114	CUSTODIAL & LAUNDRY SUPPLIES	NA	\$0	NA	#VALUE!
3115	DATA PROCESSING SUPPLIES	NA	\$0	NA	#VALUE!
3116	PURCHASED SOFTWARE	NA		NA	#VALUE!
3117	EDUCATIONAL SUPPLIES	NA	\$0	NA	#VALUE!
3119	LAB & MEDICAL SUPPLIES	NA	\$0	NA	#VALUE!
3120	BOOKS,SUBSCRIPTIONS	NA	\$377	NA	#VALUE!
3121	OFFICE & SUPPLIES	NA	\$3,905	NA	#VALUE!
3122	PHOTO SUPPLIES	NA	\$0	NA	#VALUE!
3123	POSTAGE EXPENSES	NA	\$14,033	NA	#VALUE!
3126	REPAIR & MAINTENANCE SUPPLIES	NA	\$4,701		#VALUE!
3128	NON-CAPITALIZED EQUIPMENT	NA		NA	#VALUE!
3130	NON-MEDICAL LAB SUPPLIES	NA	\$226,934		#VALUE!
3131	NON CAPITALIZED BLDG MATERIALS	NA	. ,	NA	#VALUE!
3140	NONCAPITALIZED IT	NA	\$1,400		#VALUE!
3143	NON CAP IT OTHERS	NA		NA	#VALUE!
3950	GASOLINE	NA		NA	#VALUE!
4111	PREMIUMS, PRIZES, AWARDS	NA		NA	#VALUE!
4140	DUES & MEMBERSHIPS	NA	\$749	NA	#VALUE!

4170	MISCELLANEOUS FEES AND FINES	NA	\$4,013	NA	#VALUE!
4180	OFFICIAL FUNCTIONS	NA	\$0	NA	#VALUE!
4220	REGISTRATION FEES	NA	\$0	NA	#VALUE!
6210	ADP EQUIP PURCHASES	NA	\$0	NA	#VALUE!
6220	OFFICE FURNITURE & EQUIPMENT	NA	\$0	NA	#VALUE!
6260	LAB EQUIPMENT	NA	\$0	NA	#VALUE!
6280	OTHER EQUIPMENT	NA	\$0	NA	#VALUE!
Total Expen	ditures Denoted in Object Codes		\$301,600		#VALUE!
Transfers			\$0		\$0
Roll Forward	S		\$0		\$0
Total Expen	ditures for Line Item		\$301,600		#VALUE!
Total Spending Authority for Line Item \$301,600					#VALUE!
	- · ·	• •		•	
The Vet Vaccine Fund is continuously appropriated and as such can spend the revenue earned durin					during the

The Vet Vaccine Fund is continuously appropriated and, as such, can spend the revenue earned during the fiscal year plus any fund balance if appropriate.

Approve Adjustements	FTE	FY 08	FTE	FY 09
Removal of one-time adjustments	0.0	(\$138,887)	0.0	#VALUE!
Annualization of	0.0	\$0	0.0	\$ <i>0</i>
Decision Item #	0.0	\$ <i>0</i>	0.0	\$0
SB 09-154	0.0	\$0	1.0	\$0
Joint Budget Committee Action for	0.0	\$ <i>0</i>	0.0	\$0
Total Change	0.0	(\$138,887)	1.0	#VALUE!
New Appropriation	0.0	\$162,713	1.0	#VALUE!

(6) Colorado State Fair; Program Costs

	C C C C C C C C C C C C C C C C C C C	стс	FY 2007-08	гтг	FY 2008-09
Position Code	Position Type	FTE	Expenditures	FTE	Expenditures
H6G8XX		1.0	\$96,504	1.0	\$103,488
H6G4XX	GEN PROF IV		* 4 7 050	0.3	\$18,159
H4M4XX		1.0	\$47,352	1.0	\$49,776
H6G3XX	GEN PROF III	5.3	\$284,386	5.0	\$261,641
G2C2TX	CUST SUPPORT CORD	1.0	\$45,972	1.0	\$48,012
D6D2TX	STRUCTURAL TRADES II	1.0	\$33,960	1.0	\$35,417
D8D1TX	GEN LABOR I	2.5	\$55,320	4.0	\$112,175
D8D2XX	GEN LABOR II	2.0	\$59,004	2.1	\$62,169
B1A1TX	ACCTI	1.0	\$45,204	1.0	\$47,496
H6G2TX	GENERAL PROF II	2.0	\$82,152	2.0	\$86,376
H6G6XX	GENERAL PROF VI	1.0	\$85,056	1.0	\$89,424
G3A4XX	ADMIN ASSISTANT III	1.0	\$35,017	1.0	\$36,494
G3A3XX	ADMIN ASSISTANT II	1.0	\$30,000	0.9	\$27,292
B1C2XX	ACCT TECH II	2.0	\$71,280	2.0	\$63,668
B1C3XX	ACCT TECH III		÷ ,	1.0	\$43,348
					¢ 10,0 10
Total Full and Par	t-time Employee Expenditures	21.8	\$971,207	24.3	\$1,084,936
PERA/RETIREMEN		N/A	\$123,760	N/A	#VALUE!
MEDICARE	NI FLANS	N/A			#VALUE!
PART-TIME/TEMP			\$17,680	N/A	
		N/A	\$674,405	N/A	#VALUE!
UNEMPLOYMENT		N/A	\$16,809	N/A	#VALUE!
PERA ON TEMPO	RARY	N/A	\$52,319	N/A	#VALUE!
OVERTIME		N/A	\$110,074	N/A	#VALUE!
SHIFT DIFFEREN		N/A	\$1,634	N/A	#VALUE!
ANNUAL LEAVE P	AYMENTS	N/A	\$0	N/A	#VALUE!
CASH AWARDS		N/A	\$0	N/A	#VALUE!
NON BASE BUILD	ING PERF	N/A	\$4,333	N/A	#VALUE!
SICK LEAVE PAY	MENTS	N/A	\$0	N/A	#VALUE!
SPS MATCHMAKE	R	N/A	\$0	N/A	#VALUE!
MEDICARE ON TE	MPORARY	N/A	\$7,314	N/A	#VALUE!
OTHER EMPLOYE	E BENEFITS	N/A	\$0	N/A	#VALUE!
CONTRACTUAL S	ERVICES PROF	N/A	\$1,435,327	N/A	#VALUE!
	ERVICES TEMP SVS.	N/A	\$734,753	N/A	#VALUE!
CONTRACTUAL S		N/A		N/A	#VALUE!
	s (specify as necessary)	N/A	\$0	N/A	\$0
	Contract, and Other Expenditures	0.0	\$3,178,408	0.0	#VALUE!
HLD		N/A	\$85,113	N/A	#VALUE!
STD		N/A	\$1,249	N/A	#VALUE!
SAED		N/A	\$1,249	N/A	#VALUE!
AED		N/A	\$19,804	N/A	#VALUE!
Roll Forwards for F	Dereenal Conviena	N/A		N/A	
			\$0		\$0
Subtotal Expendit	ures for Personal Services	21.8	\$4,258,956	24.3	#VALUE!
Object Code	Object Code Description		FY 08		FY 09
2110	WATER AND SEWER		\$122,037		#VALUE!
2150	OTHER CLEANING SERVICES		\$0 \$0		#VALUE!
2160			\$0		#VALUE!
2170	WASTE DISPOSAL		\$85,997		#VALUE!
2180	GROUND MAINTENANCE		\$46,143		#VALUE!

2210	OTHER MAINT/REPAIR SVS	\$71,321	#VALUE!
2220	BLDG MAINT/REPAIR	\$4,201	#VALUE!
2230	EQUIP MAINT/REPAIR	\$23,677	#VALUE!
2231	ADP EQUIP MAINT/REPAIR	\$2,083	#VALUE!
2232	SOFTWARE MAINT	\$695	#VALUE!
2240	MOTOR VEHICLE MAINT/REPAIR	\$15,449	#VALUE!
2250	MISC RENTAL	\$162,134	#VALUE!
2251	RENTAL/LEASE MOTOR POOL	\$3,782	#VALUE!
2252	RENTAL/MOTOR POOL MILEAGE CHARGE	\$2,339	#VALUE!
2253	RENTAL OF EQUIP	\$70,315	#VALUE!
2254	RENTAL/MOTOR VEHICLES	\$0 \$0	#VALUE!
2255	RENTAL OF BUILDINGS	\$0 \$0	#VALUE!
2256	RENTAL OF LAND	\$0 \$0	#VALUE!
2258	PARKING FEES	\$0 \$0	#VALUE!
2259	PARKING FEE REIMBURSEMENT	\$0 \$0	#VALUE!
2259	RENTAL OF IT EQUIP - PC'S	\$762	#VALUE!
2310	PUR CON SVCS	\$0	#VALUE!
2310	CONSTRUCTION CONTRACT SVS	\$0 \$48,752	#VALUE!
2312	CONSTRUCTION CONTRACT SVS	\$32,019	#VALUE!
2510		\$0 \$0	#VALUE! #VALUE!
2511	IN-STATE COMMON CARRIER FARES		-
2512	IN-STATE PERS TRAVEL PER DIEM	\$13,065	#VALUE!
2513	IN-STATE PERS VEHICLE REIMB.	\$12,546	#VALUE!
2515	STATE OWNED VEHICLE	\$0	#VALUE!
2519		\$0 \$0	#VALUE!
2520		\$0	#VALUE!
2521	IN-STATE TRAVEL NON EMP COMMON CARRIER	\$0	#VALUE!
2522	IN-STATE TRAVEL NON EMP PER DIEM	\$5,524	#VALUE!
2523	IN-STATE NON EMP PER VEHICLE REIMB	\$2,978	#VALUE!
2525	NON-EMPL-STATE OWNED VEHICLE CHG	\$0	#VALUE!
2530	OUT OF STATE TRAVEL	\$0	#VALUE!
2531	OS COMMON CARRIER FARES	\$4,988	#VALUE!
2532	OS PERSONAL TRAVEL PER DIEM	\$17,235	#VALUE!
2533	OS PERS VEHICLE REIMBURSEMENT	\$0	#VALUE!
2540	OS TRAVEL NON-EMPL	\$0	#VALUE!
2541	OS NON-EMPL COMMON CARRIER	\$0	#VALUE!
2542	OS/NE PER DI	\$0	#VALUE!
2610	ADVERTISING	\$505,003	#VALUE!
2611	PUBLIC RELATIONS/MARKETING	\$4,976	#VALUE!
2612	OTHER MARKETING EXPENSES	\$21,520	#VALUE!
2630	COMM SERV TELECOM	\$1,306	#VALUE!
2631	COMM SERV/OUTSIDE SERVICES	\$79,722	#VALUE!
2640	GGCC BILLING	\$0	#VALUE!
2641	OTHER ADP BILLINGS	\$1,264	#VALUE!
2660	INSURANCE	\$5,334	#VALUE!
2680	PRINTING	\$58,180	#VALUE!
2690	LEGAL SERVICES	\$29,785	#VALUE!
2810	FREIGHT	\$330	#VALUE!
2820	OTHER PURCHASED SERVICES	\$206,883	#VALUE!
3110	OTHER SUPPLIES/MATERIALS	\$129,831	#VALUE!
3111	AG SUPPLIES	\$113	#VALUE!
3112	AUTOMOTIVE SUPPLIES	\$8,063	#VALUE!
3114	CUSTODIAL AND LAUNDRY SUPPLIES	\$69,230	#VALUE!
3115	DATA PROCESSING SUPPLIES	\$726	#VALUE!
3116	PURCHASED SOFTWARE	\$167	#VALUE!
3118	FOOD AND FOOD SERV SUPPLIES	\$37,303	#VALUE!
3119	MEDICAL LABORATORY SUPPLIES	\$0	#VALUE!
	BOOKS/PERIODICALS	\$1,840	#VALUE!

	nuthority was not needed, as the revenue was mo				•
Amount Under/(C	over) Expended eived spending authority to pay off the debt on th	5.1	\$1,193,767	2.6	#VALUE!
Total Spending A	uthority for Line Item	26.9	\$9,365,516	26.9	\$9,009,242
Total FTE and Ex	penditures for Line Item	21.8	\$8,171,749	24.3	#VALUE!
Subtotal Expendi	tures for Operating Expenses		\$3,912,793		#VALUE!
Roll Forwards			\$0		\$0
Transfers			\$0		\$0
	es Denoted in Object Codes		\$3,912,793		#VALUE!
					\$0
	DOAG TO DPA (CSEAP)		\$59		#VALUE!
6820	CAPITAL LEASE INTEREST		\$1,342		#VALUE!
6720	BOND/NOTE INTEREST		\$88,516		#VALUE!
6500	GAIN/LOSS OBJECT		<u>\$0</u>		#VALUE!
6280	OTH CAP EQDP		\$0		#VALUE!
6230	MOTER VEHICLE		\$33,854		#VALUE!
6216	IT SERVER SW-DIRECT PURCH		\$0		#VALUE!
6210	ADP EQUIPMENT		<u> </u>		#VALUE!
5993	REFUNDS TO INDIVIDUALS		\$515		#VALUE!
5895	UNEMPLOYMENT BENEFITS		\$0		#VALUE!
4260	NONEMPLOYEE REIMBURSEMENTS		<u>\$600</u>		#VALUE!
4220	REGISTRATION FEES		\$1,425		#VALUE!
4181	CUSTOMER WORKSHOPS		\$0		#VALUE!
4180	OFFICIAL FUNCTIONS		\$59,375		#VALUE!
4170	MISC FEES AND FINES		\$101,083		#VALUE!
4151	INTERST LATE PAYMENTS		\$219		#VALUE!
4150	INTEREST EXPENSE		\$13,304		#VALUE!
4140	DUES AND MEMBERSHIPS		\$16,249		#VALUE!
4130	DEPR EXPENSE		\$0		#VALUE!
4120	BAD DEBT EXPENSES		\$10,463		#VALUE!
4117	REPORTABLE CLAIMS AGAINST STATE		\$0		#VALUE!
4116	JUDGEMENT INTEREST		\$0		#VALUE!
4113	ACTUAL DAMAGES PROPERTY		\$20,561		#VALUE!
4111	PRIZES AWARDS		\$827,793		#VALUE!
4110	LOSSES		\$1,499		#VALUE!
4100	OTHER OPERATING EXPENSES		\$11,141		#VALUE!
3970	NATURAL GAS		\$108,088		#VALUE!
3960	HEATING OIL		\$0		#VALUE!
3950	GASOLINE		\$33,957		#VALUE!
3940	ELECTRICITY		\$459,123		#VALUE!
3920	BOTTLED GAS		\$332		#VALUE!
3216	LEASE SOFTWR		<u> </u>		#VALUE!
3143	NCAP IT OTHR		\$325		#VALUE!
3140	NON CAP IT PC		\$2,110		#VALUE!
3130	NON MEDICAL LAB and SUPPLIES		\$0		#VALUE!
3128	NONCAP EQUIP		\$84,749		#VALUE!
3126	REPAIR AND MAINT SUPPLIES		\$82,276		#VALUE!
3123	POSTAGE		\$26,959		#VALUE!
3122	PHOTOGRAPHIC SUPPLIES		<u>\$0</u>		#VALUE!
3121	OFFICE SUPPLIES		\$17,256		#VALUE!

Approved Adjustments to FY 2008-09 Appropriation F	FTE	Total Funds	FTE	Total Funds
--	-----	-------------	-----	-------------

FY 2009-10 Appropriation	26.9	\$9,009,242	26.9	\$8,329,073
Joint Budget Committee Action for 1.8% reduction and staff red	uction	(\$370,374)	0.0	(\$70,927)
Decision Item #	0.0	\$0	0.0	\$0
Annualization of	0.0	\$0	0.0	\$0
Removal of one-time funding for Bond payoff	N/A	\$0	N/A	(\$646,590)
Performance-based Pay Allocation (80%)	N/A	\$3,600	N/A	\$8,312
Salary Survey Allocation (100%)	N/A	\$10,500	N/A	\$29,036
Removal of all POTS transfers and Roll-forwards	N/A	\$0	N/A	\$0

(7) Conservation Board; Personal Services

			FY 2007-08		FY 2008-09
Position Code	Position Type	FTE	Expenditures	FTE	Expenditures
H6G6XX	GENERAL PROF V	1.0	\$85,541	1.0	\$89,885
H6G4XX	GENERAL PROF IV	0.0	\$0	0.0	\$0
H6G3XX	GENERAL PROF III	3.6	\$190,878	4.0	\$227,036
H4R2XX	PROGRAM ASSISTANT II	0.0	\$0	0.0	\$0
G3A3XX	ADMIN ASST II	0.5	\$16,838	0.5	\$18,152
				0.0	\$0
				0.0	\$0
Total Full and Pa	rt-time Employee Expenditures	5.1	\$293,257	5.5	\$335,073
PERA Contribution	IS	N/A	\$23,022	N/A	#VALUE!
SPS OTHER RET	REMENT PLANS	N/A	\$7,072	N/A	#VALUE!
Medicare		N/A	\$4,213	N/A	#VALUE!
PART-TIME/TEMF	PORARY	N/A	\$3,435	N/A	#VALUE!
CONTRACTUAL S	SERVICES	N/A	\$19,900		#VALUE!
EMPLOYEE INCE	NTIVE AWARDS	N/A	\$0	N/A	#VALUE!
NON-BASE BUILD	DING PERF	N/A	\$2,929	N/A	#VALUE!
SHIFT DIFFEREN	TIAL	N/A	\$0	N/A	#VALUE!
SPS MATCHMAK		N/A	\$0	N/A	#VALUE!
OVERTIME CLAS	SIFIED SVC PYMTS	N/A	\$468	N/A	#VALUE!
ANNUAL LEAVE F	PAYOUTS	N/A	\$0	N/A	#VALUE!
SICK LEAVE PAY	OUTS	N/A	\$0	N/A	#VALUE!
SICK LEAVE CON	VERSION	N/A	\$0	N/A	#VALUE!
TUITION REIMBU	RSEMENTS	N/A	\$0	N/A	#VALUE!
DOAG TO DPA (C	SEAP)	N/A	\$0	N/A	#VALUE!
	ECURITY PAYMENTS	N/A	\$0	N/A	#VALUE!
Contract Services	(due to vacancy savings)	N/A	\$0	N/A	\$0
	(budgeted - not due to vacancy savings)	N/A	\$0	N/A	\$0
Other Expenditure	s (specify as necessary)	N/A	\$0	N/A	\$0
	Contract, and Other Expenditures	0.0	\$61,039	0.0	#VALUE!
HEALTH/LIFE/DEI	NTAL	N/A	\$12,057	N/A	#VALUE!
SHORT TERM DIS	SABILITY	N/A	\$369	N/A	#VALUE!
AED		N/A	\$3,505		#VALUE!
SAED		N/A	\$675	N/A	#VALUE!
Roll Forwards		N/A	\$0	N/A	\$0
Total Expenditure	es for Line Item	5.1	\$370,901	5.5	#VALUE!
Total Spending A	uthority for Line Item	5.5	\$375,896	5.5	\$402,199

Amount Under/(Over) Expended0.4\$4,9950.0#VALUE!For FY 08 3.0 New FTE for the Conservation Board were not on staff until the middle of Aug. As such
there was reverted FTE and spending authority.As such

Approved Adjustments.	FTE	Total Funds	FTE	Total Funds
Removal of all POTS transfers and Roll-forwards	N/A	(\$24,000)	N/A	(\$34,500)
Salary Survey Allocation (100%)	N/A	\$11,768	N/A	\$14,382
Performance-based Pay Allocation (80%)	N/A	\$4,035	N/A	\$5,958
Annualization of	0.0	\$0	0.0	\$0
Decision Item #	0.0	\$0	0.0	\$0
Joint Budget Committee Action for5% reduction	0.0	\$0	(0.3)	(\$9,177)
Total Change	0.0	\$15,803	(0.3)	\$11,163
New Appropriation	0.0	\$367,699	5.2	\$378,862

	(7) Conservation	Board:	Operating	Expenses
--	----	----------------	--------	-----------	----------

		FY 2007-08	FY 2008-0
Object Co	ode Object Code Description	Expenditures	Expenditure
0400		<u> </u>	
2160		\$175	#VALUE!
2230	EQUIPMENT MAINTENANCE & REPAIRS	\$0	#VALUE!
2240	VEHICLE MAINTENANCE & REPAIRS	\$27	#VALUE!
2250	MISC RENTAL	\$0	#VALUE!
2251	RENTAL/LEASE MOTOR POOL	\$0	#VALUE!
2252	LEASED VEHICLE MILEAGE REIMB	\$9,470	#VALUE!
2253	RENTAL ADP EQUIP	\$0	#VALUE!
2255	RENTAL OF BUILDINGS	\$0	#VALUE!
2259	PARKING FEE REIMB	\$220	#VALUE!
2511	IN-STATE COMMERCIAL CARRIER FARE	\$0	#VALUE!
2512	IN-STATE PER DIEM	\$7,844	#VALUE!
2513	IN-STATE PERS VEHICLE REIMBURSEMENT	\$1,755	#VALUE!
2521	IN-STATE TRAVEL NON-EMPL COM CARRIER	\$0	#VALUE!
2522	IN-STATE TRAVEL NON-EMPL PER DIEM	\$6,699	#VALUE!
2523	IN-STATE-TRAVEL NON-EMPL PERS VEH	\$4,302	#VALUE!
2531	OUT-OF-STATE COMMERCIAL CARRIER FARE	\$1,393	#VALUE!
2532	OUT-OF-STATE PER DIEM	\$3,532	#VALUE!
2541	OUT OF STATE TRAVEL NON EMP COMMON CARRIER	\$0	#VALUE!
2542	OUT-OF-STATE NON-EMPL PER DIEM	\$0	#VALUE!
2543	OUT-OF-STATE NON-EMPL PERS VEHICLE REIMB	\$0	#VALUE!
2610	ADVERTISING	\$0	#VALUE!
2611	PUBLIC RELATIONS	\$814	#VALUE!
2630	COMMUNICATIONS/TELEPHONE/FAX	\$2,419	#VALUE!
2631	OUTSIDE TELEPHONE	\$3,239	#VALUE!
2640	GGCC	\$16	#VALUE!
2680	PRINTING/REPRODUCTION SERVICES	\$1,159	#VALUE!
2681	PHOTOCOPY REIMBURSEMENT	\$0	#VALUE!
2810	FREIGHT	\$0	#VALUE!
2820	OTHER PURCHASED SERVICES	\$20	#VALUE!
3111	AGRICULTURAL SUPPLIES	\$272	#VALUE!
3112	EXPENDABLE TOOLS	\$0	#VALUE!
3114	CUSTODIAL & LAUNDRY SUPPLIES	\$0	#VALUE!
3115	DATA PROCESSING SUPPLIES	\$0	#VALUE!
3116	PURCH SOFTWARE	\$50	#VALUE!
3117	EDUCATIOINAL SUPPLIES	\$0	#VALUE!
3120	BOOKS & PERIODICALS	\$5,152	#VALUE!
3121	OFFICE & SUPPLIES	\$1,591	#VALUE!
3122	PHOTOGRAPHY EXPENSES	\$0	#VALUE!
3122	POSTAGE EXPENSES	\$1,254	#VALUE!
3123 3126	BUILDING/GROUND SUPPLIES	\$84	#VALUE!
3126 3128	NON-CAPITALIZED EQUIPMENT	\$04 \$0	#VALUE!
3130	NON-MEDICAL LAB SUPPLIES	\$169	#VALUE!
3140		\$1,415	#VALUE!
3143	NONCAPITALIZED IT OTHER	\$0	#VALUE!
3950	GASOLINE	\$0	#VALUE!

Total Sm	anding Authority for Line Item	\$50,223	\$64 100
Total Exp	penditures for Line Item	\$59,223	#VALUE!
Roll Forw		\$0	\$0
Transfers		\$0	\$0
Total Exp	penditures Denoted in Object Codes	\$59,223	#VALUE!
6280	OTHER CAPITAL EQUIPMENT	\$0	#VALUE!
6210	ADP PURCHASE	\$O	#VALUE!
5781	GRANTS TO NON-GOVT ORGANIZATIONS	\$O	#VALUE!
5430	PURCHASE OF SERVICES FED GOVT	\$O	#VALUE!
5180	GRANTS TO SPECIAL DISTRICTS	\$0	#VALUE!
4220	REGISTRATION FEES	\$1,440	#VALUE!
4180	OFFICIAL FUNCTIONS	\$2,537	#VALUE!
4170	MISC FEE	\$114	#VALUE!
4140	DUES & MEMBERSHIPS	\$2,000	#VALUE!
4111	PRIZES/AWARDS NON-STATE EMP.	\$60	#VALUE!
4100	OTHER OPERATING SUPPLIES	\$0	#VALUE!

Total Spending Authority for Line Item \$59,223 \$64,109

\$0

#VALUE!

Amount Under/(Over) Expended Explanation of Reversion / Overexpenditure:

Approved Adjustments	Total Funds	Total Funds
Removal of one-time funding	\$0	\$0
Annualization of	\$0	\$0
Decision Item #1	\$4,886	\$0
Joint Budget Committee Action for	\$0	\$0
Total Change	\$4,886	\$0
New Appropriation	\$64,109	\$64,109